M-Unit Technical Article

Introduction

What it does

This tool permits a series of tests to be written addressing specific tags or entry points within a project and act to verify that the return results are as expected for that code. The significance of this is that, when run routinely any time that the project is modified, it will act to indicate whether the intended function has been modified inadvertently or whether the modification has had unexpected effects on other functionality within the project. The set of unit tests for a project should run rapidly (usually within a matter of seconds) and with minimal disruption for developers. Another function of unit tests is that they indicate what the intended software was written to do. The latter may be especially useful when new developers start working with the software or a programmer returns to a project after a prolonged period.

The concept of Unit Testing was already in place before Kent Beck created a tool that he used in the language Smalltalk, and then was turned into the tool Junit for Java by Kent Beck and Erich Gamma. This tool for running specific tests on facets of a software project was subsequently referred to as xUnit, since NUnit was developed for .NET developers, DUnit for Delphi developers, etc. MUnit is the equivalent tool for M developers to use and was originally created in 2003.

This version includes a number of improvements and changes.

- A problem identified by Steve Graham occurred with Cache when a computer name began with one or more digits. The code now checks for whether \$SY contains a second '^' piece, and if not identifies it as a Cache system, instead of simply taking the numeric value as it did before, so it will identify a Cache system even if the system name begins with one or more digits.
- Due to comments from Christopher Edwards, the unit tests and coverage analysis will now run in
 an M system which knows nothing about the VA software. Simply load the routines into an account (making
 sure that it identifies the %ut namespace as being in the account).
- Sam Habiel suggested (and in his own version of the code added) the ability to pass by reference the namespace to run coverage on to COV^%ut1. This has been added to the %ut routine as well and also changed the first argument in COVERAGE^%ut to also be passed by reference. This will not affect any current code, but will permit a user to use more than one namespace at the same time (e.g., say passing in the variable NMSP by reference and with NMSP="XUS*",NMSP("XUT*")="" this will result in coverage analysis for both XUS* and XUT* routines, or in the case of the M-Unit routines, NMSP="%ut",NMSP("%ut1")="",NMSP("%utcover")="" will run the coverage on these routines without having coverage also being processed on %utt1, %utt2, etc as a result of NMSP="%ut*" as it has been performed.
- Sam Habiel also added code for GT.M to the verbose mode so that a value for verbosity (the second argument to EN^%ut) of 2 will result in timing of the individual tests in milliseconds while a value of 3 will result in timing in microseconds (shown as fractional milliseconds and in GT.M only available version 6.3 and above). This functionality has also been extended to Cache systems.
- When the BREAK parameter (the third argument to EN^%ut) is set it will actually tell the user what the error encountered was before telling them it broke on an error (but not identifying the error). The messages were also added to code related to BREAK on NOT EQUAL and on FAILURE to indicate why the break occurred.

- The code has been modified so that it will still run tests if the name on the first line of a routine does not match the name of the routine. Also, the code was modified so that it still does not run tests for a routine which does not have ;; on the second line of a routine since it does not appear to be a human written routine, but it now prints a message indicating the routine is being skipped since it doesn't have the standard second line.
- In addition to the @TEST indicator as the first non-space comment to indicate a tag to be used for unit tests, the !TEST indicator has been added, which if present as the first non-space comment will cause any tests not indicated with the !TEST indicator to be ignored. This functionality can be used for one or a few specific tests which need to be run to focus on solving a problem.

Using M-Unit

or

The M-Unit functionality is contained in the %ut, %ut1 and %utcover routines. The code was originally written by Joel Ivey when he was working as a developer for the Department of Veteran Affairs. The code had input as suggestions by several other developers both inside and outside of the VA, including Kevin Meldrum and especially Sam Habiel who made significant contributions to the current status including modifications to the preinstall routine for Cache to improve setting the %ut namespace for routines and globals to the current VistA partition. Current development is being continued as problems or improvements are identified.

```
%ut ;VEN-SMH/JLI - PRIMARY PROGRAM FOR M-UNIT TESTING ;02/11/17 11:07
    ;;1.5;MASH UTILITIES;;Feb 8, 2017;
    ; Submitted to OSEHRA Feb 8, 2017 by Joel L. Ivey under the Apache 2 license
(http://www.apache.org/licenses/LICENSE-2.0.html)
    ; Original routine authored by Joel L. Ivey as XTMUNIT while working for U.S. Department of Veterans
Affairs 2003-2012
    ; Includes addition of %utVERB and %utBREAK arguments and code related to them as well as other
substantial additions authored by Sam Habiel 07/2013-04/2014
    ; Additions and modifications made by Sam H. Habiel and Joel L. Ivey 2013-02/2017;
    ;
    ; This routine and its companion, %ut1, provide the basic functionality for
    ; running unit tests on parts of M programs either at the command line level
    ; or via the M-Unit GUI application for windows operating systems.
    ;
    ; Original by Dr. Joel Ivey (JLI)
    ; Contributions by Dr. Sam Habiel (SMH)
```

From a user's perspective the basic start for unit tests from the command line is the entry point EN^%ut, the first argument is the name of the routine to be tested and is required, but the tag can take up to two additional arguments: a verbose indicator and a BREAK indicator, both of these require a non-zero value to activate them.

```
D EN^%ut("ROUTINE_NAME")
D EN^%ut("ROUTINE_NAME", VERBOSE, BREAK)
```

The command with a single argument will result in the unit tests being run and each successful test is shown by a period ('.') followed by specification of the number of tags entered, the number of tests run, the number of failures, and the number of errors encountered. Instead of the period for successes, failures or errors are indicated by the tag and routine name for the specific test, a description of the test if provided, and a message concerning the failure if provided or the line and routine at which the error occurred. The verbose option will result in a listing of each test that is executed, which may make it more difficult to identify problems if they have occurred. The BREAK option will result in termination of the unit test as soon as a failure or error is encountered, this is not usually recommended, since only a part of the unit tests (and potential problems) will have been examined. The unit tests will normally continue even if errors are encountered.

The code written in a unit test routine has specific entry points that should indicate a specific set of functionality being tested. The tag may have more than one test, but these should all focus on the same aspect being tested. Originally specification of the tags and a description of the functionality being tested by the tag testing were entered following an XTENT tag in the following manner.

```
XTENT ;
;;TEST1;Testing functionality for one feature
;;ANEW1;Testing another piece of functionality
;;ATHIRD;Testing still something else
```

More recently, an alternative method was added similar to the annotation used in C#, thanks to the suggestion of Kevin Meldrum. The indicator @TEST is specified as the first string following the semi-colon on the same line as the tag, and a description can then be added following this indicator.

TEST4; @TEST another test for different functionality

Most recently, an additional indicator was added to identify specific tests which should be run while ignoring others thanks to the suggestion of Sam Habiel. The indicator !TEST is specified as the first string following the semi-colon on the same line as the tag, and a description can then be added following this indicator.

TEST4 ; !TEST ignore other tests not marked like this during run

Since there will frequently be multiple routines with tests created to test a specific project, these can be indicated in a manner similar to the original description of the entry tags, following a XTROU tag. The following could be used to link additional test routines to a ZZUXQA1 test routine.

```
XTROU ;
;;ZZUXQA2
;;ZZUXQA3
;;ZZUXQA4
```

The other routines can also reference these as well, or additional related test routines. Each routine would be included only once, no matter how many of the other routines reference it in this manner.

A test routine can use one of three types of calls for its tests, determining truth, equivalence, or simply indicating failure for the test. In each of these a final argument can be used to specify information about the specific test result.

Truth is tested by the command

DO CHKTF^%ut(TorF,message)

where 'TorF' is a value to be tested for true (passing the test) or false (failing the test).

Equivalence is tested by the command

DO CHKEQ^%ut(expected,result,message)

where 'expected' is the value that is expected from the test, and 'result' is the value that was obtained and should be equal to 'expected' if the test is to pass. If a test fails, the expected value and the observed values are shown along with the 'message' indicating the test that failed.

Failure already determined is specified by the command

DO FAIL^%ut(message)

and is generally used when the processing has reached an area that it shouldn't be expected to reach given the circumstances, and 'message' then describes the situation.

The MUnit functionality is set up to capture information on errors, and to continue processing the remaining tests within the tag as well as additional tags.

There are four other tags that have meaning to the MUnit functionality - STARTUP, SETUP, TEARDOWN, and SHUTDOWN. Frequently, to provide specific data to use for testing, it may be necessary to add data which is totally temporary, either for all tests in one pass, or before each test is run.

The STARTUP tag specifies code that should be run once when the testing of a routine is starting up. If multiple routines should use the same STARTUP code, they can have a STARTUP tag that then runs the code in one of the routines. Its companion is SHUTDOWN, which if present, will be run only after all of the tests have been completed within a routine. Again, if multiple routines should use the same SHUTDOWN code they can each have a SHUTDOWN tag and then run the code in one of the routines. This is a change from the prior version, where STARTUP was run only at the start of a unit test sequence and SHUTDOWN only at the conclusion of all tests. However, this was found to cause problems if a suite of multiple unit tests from different applications were being run (e.g., by creating a primary unit test routine which referred to multiple test routines creating a suite of tests), and more than one of the applications required its own STARTUP and SHUTDOWN code.

The SETUP tag specifies code that should be run before each test tag in a given routine is run, there could be similar SETUP tags in other routines as well. Its companion is TEARDOWN which, if present, will be run immediately after each test tag is processed.

It should be noted that care should be taken in using these four tags, since they may end up hiding significant functionality from testing or result in problems later if changes are made to the tests (which would then be converted into changes in the project related to the tests).

The extrinsic function (\$\$ISUTEST^%ut) can be used to determine whether code is currently running within a unit test or not. The value returned will be true if it is currently in a unit test and false if it is not. This can be used within code that would likely be used under testing to determine whether user interaction might be requested or not, or to set a default value for testing purposes.

An additional tag (CHKLEAKS^%ut) is available for checking for variable leaks as a part of a unit test. This functionality can also be called outside of unit tests as well.

CHKLEAKS(%zuCODE,%zuLOC,%zuINPT); functionality to check for variable leaks on executing a section of code

```
; %zuCODE - A string that specifies the code that is to be XECUTED and checked for leaks.
      this should be a complete piece of code
         (e.g., "S X=$$NEW^XLFDT()" or "D EN^%ut(""ROUNAME"")")
; %zuLOC - A string that is used to indicate the code tested for variable leaks
; %zuINPT - An optional variable which may be passed by reference. This may
      be used to pass any variable values, etc. into the code to be
      XECUTED. In this case, set the subscript to the variable name and the
      value of the subscripted variable to the desired value of the subscript.
        e.g., (using NAME as my current namespace)
          SET CODE="SET %zuINPT=$$ENTRY^ROUTINE(ZZVALUE1,ZZVALUE2)"
          SET NAMELOC="ENTRY^ROUTINE leak test" (or simply "ENTRY^ROUTINE")
          SET NAMEINPT("ZZVALUE1")=ZZVALUE1
          SET NAMEINPT("ZZVALUE2")=ZZVALUE2
          DO CHKLEAKS^%ut(CODE,NAMELOC,.NAMEINPT)
      If part of a unit test, any leaked variables in ENTRY^ROUTINE which result
      from running the code with the variables indicated will be shown as FAILUREs.
      If called outside of a unit test, any leaked variables will be printed to the
      current device.
```

The COV^%ut API can be used to initiate coverage analysis of unit tests. Previously this functionality was limited to the GT.M version of M (MUMPS), but the current release now provides support for coverage analysis in Intersystems Cache as well. In the original release, this functionality was only available by calling COV^%ut1, but the tag has been moved to %ut to make it more convenient to use. A couple of newly added related APIs are described below as well. The COV^%ut API has three arguments

```
DO COV^%ut (.NAMESPACE,CODE,VERBOSITY)
```

where NAMESPACE specifies the routines to be included in the analysis. If the value does not include an asterick at the end, then only the routine matching the specified name would be included (e.g, "KBBPDEB1", would only include the routine KBBPDEB1 in the analysis). If the NAMESPACE value ends in an asterick, then all routines starting with the initial characters will be included in the analysis (e.g., KBBPD* would include all routines with names starting with KBBPD in the analysis). Namespace may also be passed as the arguments of an array (e.g.,

NAMESPACE="KBBPDEB1*","NAMESPACE("KBBPDEB2*")="" will run coverage analysis on both

namespaces. This may also be used to specify all individual routines to be included in the coverage analysis.

CODE specifies the code command that should be run for the analysis. Thus, "DO EN^%ut(""KBBPUDE1"")" would run the routine KBBPUDE1 and any that it might call for the coverage analysis.

VERBOSITY determines the amount of detail to be displayed. A value of 0 or 1 will provide only an analysis of the lines covered out of the total number to be counted (non-code lines are not included in the coverage analysis) for each routine in the analysis, as well as covered and totals for all routines. A value of 2 will also include coverage data for each tag in the routines. A value of 3 will provide the data provided by 1 and 2, but also will list each line for a tag that was not covered during running of the routine(s), so that lines lacking coverage can be determined. A value of -1 will return all data in globals for the calling application to evaluate and present.

The COVERAGE^%ut API has been added to make it easier to analyze the coverage data while having it omit the data on routines that shouldn't be included in the analysis (e.g., those routines which are only unit test routines). It also permits different APIs to be called within the same analysis, so that coverage can be better approximated if different pieces of code need to be called (e.g., an entry point to run unit tests without the verbose flag, and another with the verbose flag, since both count as lines of code). This functionality is available in both Cache and GT.M systems.

DO COVERAGE^%ut(.NAMESPACE,.TESTROUS,.XCLUDE,VERBOSITY)

Where NAMESPACE functions in the same manner as described for COV^%ut (e.g., "%ut*") and is passed by reference as well.

TESTROUS is an array specifying the desired APIs that should be called and is passed by reference. If the subscript is non-numeric, it will be interpreted as a routine specification to be used. The values of the array may also be a comma separated list of APIs to be used during the analysis. If an API includes a '^' (as either TAG^ROU or ^ROU) then it will be run as DO TAG^ROU or DO ^ROU. If the API does not include a '^' then it will be run as DO EN^%ut("ROU"). An array could look like

SET TESTROUS(1)="^%ut,^%ut1"

SET TESTROUS("%utt1")="VERBOSE^%ut1"

which would cause the unit tests DO ^%ut, DO ^%ut1, DO EN^%ut("%utt1"), and DO VERBOSE^%ut1 to be run.

XCLUDE is an array specifying the names of routines that should be excluded from the coverage analysis, and can also be specified as either arguments or as a comma separated list in the value. Thus,

SET XCLUDE("%utt1")="%utt2,%utt3,%utt4,%utt5,%utt6,%uttcovr" would result in only the functioning routines in %ut* being included in the coverage analysis.

The VERBOSITY argument can have the 0 through 3 values as described above.

The MULTAPIS^%ut API has been added to provide capabilities to run multiple sets of unit tests in the same manner as with the COVERAGE^%ut API, but it does not attempt to perform any coverage analyses. It has a single argument is passed by reference and has the same capabilities as TESTROUS above. Usage is as

DO MULTAPIS^%ut(.TESTROUS)

The new GETUTVAL^%ut and LSTUTVAL^%ut APIs can be used to generate cumulative totals If a routine with code to run multiple unit tests is created by calling the GETUTVAL^%ut API after each test passing a variable (which can be undefined initially) by reference to create an array containing a cumulative total for the tests. At the conclusion, the LSTUTVAL^%ut API can then be called to print the cumulative totals.

DO GETUTVAL^%ut(.TESTSUM)

Then

DO LSTUTVAL^%ut(.TESTSUM)

Will present the summary listing of values for the tests.

The GUI MUnit application provides a visually interactive rapid method for running unit tests on M code.

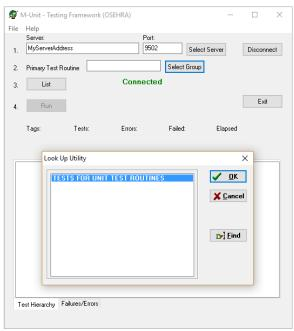


Figure 1. Selection of an M-Unit test

After specifying the server address and port, the user can sign on and then click the Select Group button to select a unit test from the M-UNIT TEST GROUP file (#17.9001) as shown here (Figure 1), or simply enter the name of a unit test routine in the Primary Test Routine field and click on List. This will bring up a list of the routines and tags in the unit test run (Figure 2).

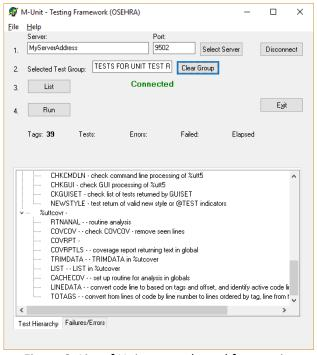


Figure 2. List of Unit tests selected for running

Clicking the Run button will run the unit tests, resulting in a bar which is green if all tests pass or red if any failures or errors are encountered (Figure 3).

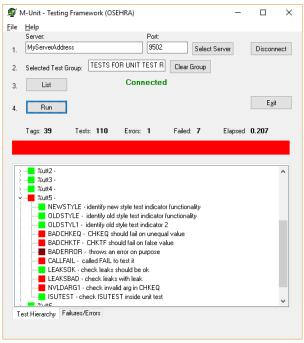


Figure 3. The unit tests run with failures

If failures or errors are encountered, clicking on the Failures/Errors tab at the bottom of the listing opens a display of specific information on the problems.

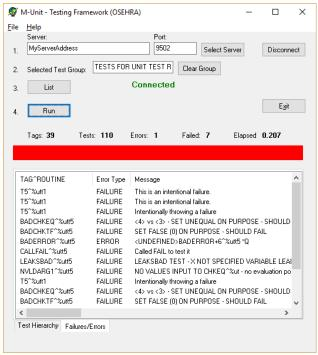


Figure 4. Specifics on failed tests or errors

In the case shown (Figure 4), all of the failures are intentional. Usually, failures and/or errors are not intentional and the user can then edit the routine, and save the changes, then simply click on the Run button again to see the effect of the changes.

To select a new unit test, the user would click on the Clear Group button, then again either select another group or as shown in Figure 5, entering the name of a unit test routine (KBBPUDEO and related routines are not included with the M-Unit Test code and is shown only as an example) and clicking on the List button.

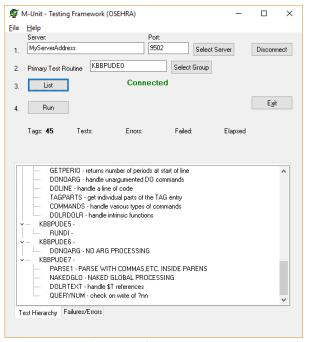


Figure 5. Specification of unit tests by routine name

Again, clicking the Run button will run the unit tests (Figure 6). This figure shows the desired result, a green bar meaning that all tests passed.

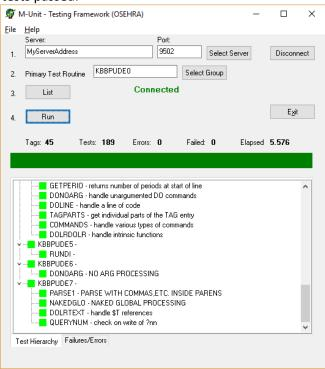


Figure 6. Result from the second group of unit tests

The results of %utt1 and related routines run at the command line without the verbose flag are shown in Figure 7.

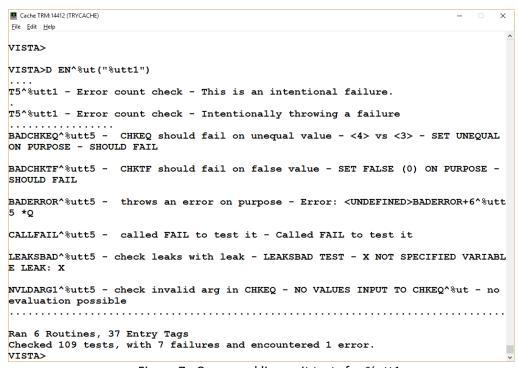


Figure 7. Command line unit tests for %utt1

The results of the single %utt1 unit test routine (and its related routines) run with the VERBOSE option, that some people prefer, specified permits the individual tests and their results to be seen, but makes the results more difficult to interpret (Figure 8).

```
Eache TRM:14412 (TRYCACHE)
Eile Edit Help
VISTA>D EN^%ut("utt1",3)
T1 - Make sure Start-up Ran.----- [OK] .126ms
T2 - Make sure Set-up runs.----- [OK] .045ms
T3 - Make sure Teardown runs.----- [OK] .033ms
T4 - Entry point using XTMENT.----T5 - Error count check
T5^utt1 - Error count check - This is an intentional failure.
T5^utt1 - Error count check - Intentionally throwing a failure
                                                                                                                             [FAIL] .087ms
9.351ms
T8 - If IO starts with another device, write to that device as if it's the prici
T11 - An @TEST Entry point in Another Routine invoked through XTROU offsets.[OK]
   .061ms
T12 - An XTENT offset entry point in Another Routine invoked through XTROU offse.
 File Edit Help
       ----- %utt4 -----
MAIN - - Test coverage calculations----
                        ----- %utt5 -----
NEWSTYLE - identify new style test indicator functionality.---- [OK] .045ms

OLDSTYLE - identify old style test indicator functionality.---- [OK] .042ms

OLDSTYLI - identify old style test indicator 2.---------- [OK] .044ms

BADCHKEQ - CHKEQ should fail on unequal value

BADCHKEQ^*sutt5 - CHKEQ should fail on unequal value - <4> vs <3> - SET UNEQUAL

ON PURPOSE - SHOULD FAIL
                                                  ----- [FAIL] .05ms
BADCHKTF - CHKTF should fail on false value
BADCHKTF-%utt5 - CHKTF should fail on false value - SET FALSE (0) ON PURPOSE -
SHOULD FAIL
BADERROR - throws an error on purpose
BADERROR^%utt5 - throws an error on purpose - Error: <UNDEFINED>BADERROR+6^%utt
                       called FAIL to test it
CALLFAIL^%utt5 - called FAIL to test it - Called FAIL to test it
LEAKSOK - check leaks should be ok-----[OK] .185ms
LEAKSBAD - check leaks with leak
LEAKSBAD^%utt5 - check leaks with leak - LEAKSBAD TEST - X NOT SPECIFIED VARIABL
NVLDARG1 - check invalid arg in CHKEQ
NVLDARG1^%utt5
                                 check invalid arg in CHKEQ - NO VALUES INPUT TO CHKEQ^%ut - no
evaluation possible
ISUTEST - check ISUTEST inside unit test.----- [OK] .034ms
                                      ----- %utt6 -----
SETROUS - - generate array with indices of routines to exclude.....[OK]
                                                                                                                                           .15ms
CHKCMDLN - check command line processing of %utt5------ [OK] .031ms
CHKGUI - check GUI processing of %utt5------ [OK] .017ms
CKGUISET - check list of tests returned by GUISET-----
NEWSTYLE - test return of valid new style or @TEST indicators... [OK] .928ms
| RTMANAL - routine analysis... | [05] | ... | ... | ... | ... | ... | ... | ... | ... | ... | ... | ... | ... | ... | ... | ... | ... | ... | ... | ... | ... | ... | ... | ... | ... | ... | ... | ... | ... | ... | ... | ... | ... | ... | ... | ... | ... | ... | ... | ... | ... | ... | ... | ... | ... | ... | ... | ... | ... | ... | ... | ... | ... | ... | ... | ... | ... | ... | ... | ... | ... | ... | ... | ... | ... | ... | ... | ... | ... | ... | ... | ... | ... | ... | ... | ... | ... | ... | ... | ... | ... | ... | ... | ... | ... | ... | ... | ... | ... | ... | ... | ... | ... | ... | ... | ... | ... | ... | ... | ... | ... | ... | ... | ... | ... | ... | ... | ... | ... | ... | ... | ... | ... | ... | ... | ... | ... | ... | ... | ... | ... | ... | ... | ... | ... | ... | ... | ... | ... | ... | ... | ... | ... | ... | ... | ... | ... | ... | ... | ... | ... | ... | ... | ... | ... | ... | ... | ... | ... | ... | ... | ... | ... | ... | ... | ... | ... | ... | ... | ... | ... | ... | ... | ... | ... | ... | ... | ... | ... | ... | ... | ... | ... | ... | ... | ... | ... | ... | ... | ... | ... | ... | ... | ... | ... | ... | ... | ... | ... | ... | ... | ... | ... | ... | ... | ... | ... | ... | ... | ... | ... | ... | ... | ... | ... | ... | ... | ... | ... | ... | ... | ... | ... | ... | ... | ... | ... | ... | ... | ... | ... | ... | ... | ... | ... | ... | ... | ... | ... | ... | ... | ... | ... | ... | ... | ... | ... | ... | ... | ... | ... | ... | ... | ... | ... | ... | ... | ... | ... | ... | ... | ... | ... | ... | ... | ... | ... | ... | ... | ... | ... | ... | ... | ... | ... | ... | ... | ... | ... | ... | ... | ... | ... | ... | ... | ... | ... | ... | ... | ... | ... | ... | ... | ... | ... | ... | ... | ... | ... | ... | ... | ... | ... | ... | ... | ... | ... | ... | ... | ... | ... | ... | ... | ... | ... | ... | ... | ... | ... | ... | ... | ... | ... | ... | ... | ... | ... | ... | ... | ... | ... | ... | ... | ... | ... | ... | ... | ... | ... | ... | ... | ... | ... | ... | ... | .
```

Figure 8. Command line unit tests for %utt1 with VERBOSE option 3

Running Coverage Analysis of Unit Tests for the M-Unit code

Running the routine ^%uttcovr from the top (I.e., D ^%uttcovr) runs a series of unit tests including from the top of each of the routines ^%ut, ^%ut1, and ^%utcover, which each run unit tests when run from the top, as well as the regular unit tests. As noted earlier, the fourth argument of the COVERAGE^%ut API determines the verbosity of the results, and the ^%uttcovr analysis runs the verbosity 3, which the most detailed level. The results of the COVERAGE^%ut API are presented in the order of most detailed first so that the final output is the summary, and the user can scroll back for details. As the analysis runs, the output lists each set of unit tests preceded by a header indicating (e.g.,

```
"-----" RUNNING %utt1 -----" or 
"-----" RUNNING ^%utt1 -----"
```

where the routine name without the up arrow indicates it was started with the command D EN^%ut(, while those with an up arrow indicate it was started by running the routine from the top or from a specified tag.)

When the coverage is run with a verbosity value of zero or one, it presents only the least detailed item, the coverage by routine and total coverage for the analyzed routines (the coverage on a Cache system is shown)

```
Routine %ut (96.15%) 275 out of 286 lines covered
Routine %ut1 (86.25%) 232 out of 269 lines covered
Routine %utcover (100.00%) 107 out of 107 lines covered
```

Overall Analysis 614 out of 662 lines covered (92% coverage)

When the coverage is run with a verbosity value of two, it presents the coverage by tag within the routines as well. Before presenting the summary by routine and overall. The output for %ut and %ut1 is shown below for a Cache system (the output for %utcover showed 100.00% for all tags).

```
Routine %ut (96.15%) 275 out of 286 lines covered
- Summary
Tag %ut^%ut (100.00%) 2 out of 2 lines covered
Tag CHKEQ^%ut (100.00%) 18 out of 18 lines covered
```

Tag CHKLEAKS^%ut (100.00%) 2 out of 2 lines covered Tag CHKTF^%ut (100.00%) 15 out of 15 lines covered Tag COV^%ut (100.00%) 2 out of 2 lines covered Tag COVERAGE^%ut (100.00%) 2 out of 2 lines covered Tag DOSET^%ut (100.00%) 6 out of 6 lines covered Tag EN^%ut (100.00%) 6 out of 6 lines covered (100.00%) 65 out of 65 lines covered Tag EN1[^]ut Tag ERROR^%ut (100.00%) 9 out of 9 lines covered Tag ERROR1^%ut (100.00%) 9 out of 9 lines covered Tag FAIL^%ut (100.00%) 2 out of 2 lines covered Tag GETLIST^%ut (100.00%) 11 out of 11 lines covered Tag GETSET^%ut (100.00%) 4 out of 4 lines covered Tag GETSYS^%ut (100.00%) 3 out of 3 lines covered Tag GETUTVAL^%ut (100.00%) 5 out of 5 lines covered Tag GTMVER^%ut (0.00%) 0 out of 1 lines covered Tag GUILOAD^%ut (100.00%) 8 out of 8 lines covered Tag GUINEXT^%ut (100.00%) 43 out of 43 lines covered Tag GUISET^%ut (100.00%) 8 out of 8 lines covered (100.00%) 1 out of 1 lines covered Tag ISUTEST^%ut Tag LOAD^%ut (100.00%) 10 out of 10 lines covered Tag LSTUTVAL^%ut (100.00%) 4 out of 4 lines covered Tag MULTAPIS^%ut (100.00%) 2 out of 2 lines covered Tag PICKSET^%ut (100.00%) 3 out of 3 lines covered Tag RUNSET^%ut (100.00%) 9 out of 9 lines covered Tag SETUT^%ut (100.00%) 6 out of 6 lines covered Tag SUCCEED^%ut (100.00%) 6 out of 6 lines covered Tag VERBOSE^%ut (100.00%) 10 out of 10 lines covered Tag VERBOSE1[^]ut (100.00%) 4 out of 4 lines covered Tag ZHDIF^%ut (0.00%) 0 out of 10 lines covered Routine %ut1 (86.25%) 232 out of 269 lines covered - Summary Tag %ut1^%ut1 (100.00%) 2 out of 2 lines covered (100.00%) 8 out of 8 lines covered Tag ACTLINES^%ut1 Tag CACHECOV^%ut1 (88.24%) 15 out of 17 lines covered Tag CHECKTAG^%ut1 (100.00%) 10 out of 10 lines covered (100.00%) 9 out of 9 lines covered Tag CHEKTEST^%ut1 Tag COV^%ut1 (51.39%) 37 out of 72 lines covered Tag COVCOV^%ut1 (100.00%) 9 out of 9 lines covered Tag COVRPT^%ut1 (100.00%) 5 out of 5 lines covered (100.00%) 31 out of 31 lines covered Tag COVRPTLS^%ut1 Tag FAIL^%ut1 (100.00%) 12 out of 12 lines covered (100.00%) 4 out of 4 lines covered Tag GETTAG^%ut1 Tag GETTREE^%ut1 (100.00%) 7 out of 7 lines covered Tag GETVALS^%ut1 (100.00%) 11 out of 11 lines covered Tag ISUTEST^%ut1 (100.00%) 1 out of 1 lines covered Tag LINEDATA^%ut1 (100.00%) 9 out of 9 lines covered

(100.00%) 4 out of 4 lines covered

Tag NEWSTYLE^%ut1

```
Tag NVLDARG^%ut1 (100.00%) 11 out of 11 lines covered
Tag RESETIO^%ut1 (100.00%) 2 out of 2 lines covered
Tag SETIO^%ut1 (100.00%) 29 out of 29 lines covered
Tag SETIO^%ut1 (100.00%) 2 out of 2 lines covered
Tag TOTAGS^%ut1 (100.00%) 13 out of 13 lines covered
Tag UP^%ut1 (100.00%) 1 out of 1 lines covered
```

When the same analysis is run with a verbosity value of 3 (the value used when the ^%uttcovr routine is run from the top) the output for %ut1 (the tags following COVRPT^%ut1 all showed 100.00% coverage as before) also shows the lines that were NOT covered in the COV^%ut1 tag (and the 19 lines marked with an 'x' indicate those which were not covered in either system).

```
Routine %ut
                  (96.15%) 275 out of 286 lines covered
- Detailed Breakdown
                    (100.00%) 2 out of 2 lines covered
Tag %ut^%ut
Tag CHKEQ^%ut
                      (100.00%) 18 out of 18 lines covered
Tag CHKLEAKS^%ut
                       (100.00%) 2 out of 2 lines covered
Tag CHKTF^%ut
                     (100.00%) 15 out of 15 lines covered
                     (100.00%) 2 out of 2 lines covered
Tag COV^%ut
Tag COVERAGE^%ut
                        (100.00%) 2 out of 2 lines covered
Tag DOSET^%ut
                      (100.00%) 6 out of 6 lines covered
Tag EN^%ut
                   (100.00%) 6 out of 6 lines covered
Tag EN1<sup>^</sup>ut
                    (100.00%) 65 out of 65 lines covered
Tag ERROR^%ut
                      (100.00%) 9 out of 9 lines covered
Tag ERROR1<sup>^</sup>%ut
                      (100.00%) 9 out of 9 lines covered
                    (100.00%) 2 out of 2 lines covered
Tag FAIL<sup>^</sup>ut
                      (100.00%) 11 out of 11 lines covered
Tag GETLIST^%ut
Tag GETSET^%ut
                      (100.00%) 4 out of 4 lines covered
Tag GETSYS^%ut
                      (100.00%) 3 out of 3 lines covered
Tag GETUTVAL^%ut
                        (100.00%) 5 out of 5 lines covered
Tag GTMVER^%ut
                        (0.00%) 0 out of 1 lines covered
 the following is a list of the lines **NOT** covered
  GTMVER+1 Q $$($G(X):$P($ZV," ",3,99),1:$P($P($ZV," V",2)," "))
                       (100.00%) 8 out of 8 lines covered
Tag GUILOAD^%ut
Tag GUINEXT^%ut
                       (100.00%) 43 out of 43 lines covered
Tag GUISET^%ut
                      (100.00%) 8 out of 8 lines covered
Tag ISUTEST^%ut
                      (100.00%) 1 out of 1 lines covered
Tag LOAD^%ut
                     (100.00%) 10 out of 10 lines covered
Tag LSTUTVAL^%ut
                       (100.00%) 4 out of 4 lines covered
Tag MULTAPIS^%ut
                        (100.00%) 2 out of 2 lines covered
                      (100.00%) 3 out of 3 lines covered
Tag PICKSET^%ut
Tag RUNSET^%ut
                      (100.00%) 9 out of 9 lines covered
Tag SETUT^%ut
                     (100.00%) 6 out of 6 lines covered
Tag SUCCEED^%ut
                       (100.00%) 6 out of 6 lines covered
Tag VERBOSE^%ut
                       (100.00%) 10 out of 10 lines covered
Tag VERBOSE1<sup>^</sup>ut
                        (100.00%) 4 out of 4 lines covered
Tag ZHDIF^%ut
                      (0.00%) 0 out of 10 lines covered
 the following is a list of the lines **NOT** covered
```

```
ZHDIF+1 N SC0 S SC0=$P(%ZH0,",",2)
  ZHDIF+2 N SC1 S SC1=$P(%ZH1,",",2)
  ZHDIF+3 N DC0 S DC0=$P(%ZH0,",")*86400
  ZHDIF+4 N DC1 S DC1=$P(%ZH1,",")*86400
  ZHDIF+5 N MCS0 S MCS0=$P(%ZH0,",",3)/1000000
  ZHDIF+6 N MCS1 S MCS1=$P(%ZH1,",",3)/1000000
  ZHDIF+8 N T0 S T0=SC0+DC0+MCS0
  ZHDIF+9 N T1 S T1=SC1+DC1+MCS1
  ZHDIF+11 N %ZH2 S %ZH2=T1-T0*1000
  ZHDIF+12 QUIT %ZH2 "ms"
Routine %ut1
                 (86.25%) 232 out of 269 lines covered
 - Detailed Breakdown
Tag %ut1^%ut1
                   (100.00%) 2 out of 2 lines covered
Tag ACTLINES^%ut1 (100.00%) 8 out of 8 lines covered
Tag CACHECOV^%ut1 (88.24%) 15 out of 17 lines covered
 the following is a list of the lines **NOT** covered
  CACHECOV+17 .. N % S %N=0 F XCNP=XCNP+1:1 S %N=%N+1,%=$T(+%N^@X) Q:$L(%)
=0 S @(DIF_XCNP_",0)")=%
  CACHECOV+18 ..Q
Tag CHECKTAG^%ut1 (100.00%) 10 out of 10 lines covered
Tag CHEKTEST^%ut1 (100.00%) 9 out of 9 lines covered
Tag COV^%ut1
                 (51.39%) 37 out of 72 lines covered
 the following is a list of the lines **NOT** covered
  COV+18 . N NMSP S NMSP=$G(NMSPS)
  COV+19 . D:NMSP]"" S NMSP="" F S NMSP=$O(NMSPS(NMSP)) Q:NMSP="" D
  COV+20 .. N %ZR; GT.M specific
  COV+21 .. D SILENT^%RSEL(NMSP, "SRC"); GT.M specific. On Cache use $O(^$R
(RTN)).
  COV+22 .. N RN S RN=""
  COV+23 .. F S RN=$O(%ZR(RN)) Q:RN="" W RN," " D
  COV+24 ... N L2 S L2=$T(+2^@RN)
  COV+26 ... S L2=$TR(L2,$C(9)," "); change tabs to spaces; JLI 160316
inserted to replace above
  COV+29 ... I $E($P(L2," ",2),1,2)'=";;" K %ZR(RN) W !,"Routine "_RN_" r
emoved from analysis, since it doesn't have the standard second line",!; JLI 16
0316 inserted to replace above
  COV+30 .. M RTNS=%ZR
  COV+31 .. K %ZR
  COV+32 . Q
x COV+36 . D:NMSP]"" S NMSP="" F S NMSP=$O(NMSPS(NMSP)) Q:NMSP="" D
x COV+52 . K ^TMP("%utCOVCOHORTSAV",$J)
x COV+53 . M ^TMP("%utCOVCOHORTSAV",$J)=^TMP("%utCOVCOHORT",$J)
x COV+54 . K ^TMP("%utCOVRESULT",$J)
x COV+55 . S ^TMP("%utcovrunning",$J)=1,%utcovxx=1
x COV+57 . I ($$GETSYS^%ut()=47) VIEW "TRACE":1:$NA(^TMP("%utCOVRESULT",$J)
); GT.M START PROFILING
```

```
COV+59 . I ($$GETSYS^%ut()=0) D ; CACHE CODE TO START PROFILING
x COV+60 ... N NMSP,NMSPV S NMSP="",NMSPV="" F S NMSPV=$O(RTNS(NMSPV)) Q:N
MSPV="" S NMSP=NMSP NMSPV ","
\times COV+61 ... S NMSP=$E(NMSP,1,$L(NMSP)-1)
x COV+62 ... S STATUS=##class(%Monitor.System.LineByLine).Start($lb(NMSP),$
lb("RtnLine"),$lb($j))
  COV+70 .. SET $ETRAP="Q:($ES&$Q) -9 Q:$ES W ""CTRL-C ENTERED"""
  COV+71 .. USE $PRINCIPAL:(CTRAP=$C(3))
  COV+72 ...Q
x COV+88 .. D TOTAGS(COVERSAV,0),TOTAGS(COVER,1)
x COV+89 ... D ##class(%Monitor.System.LineByLine).Stop()
x COV+90 .. Q
x COV+91 . D COVCOV($NA(^TMP("%utCOVCOHORT",$J)),$NA(^TMP("%utCOVRESULT",$J
))); Venn diagram matching between globals
x COV+93 . I VERBOSITY=-1 D
x COV+94 ..K ^TMP("%utCOVREPORT",$J)
x COV+95 ... D COVRPTGL^%utcover($NA(^TMP("%utCOVCOHORTSAV",$J)),$NA(^TMP("
%utCOVCOHORT",$J)),$NA(^TMP("%utCOVRESULT",$J)),$NA(^TMP("%utCOVREPORT",$J)))
x COV+96 .. Q
x COV+97 . E D COVRPT($NA(^TMP("%utCOVCOHORTSAV",$J)),$NA(^TMP("%utCOVCOHO
RT",$J)),$NA(^TMP("%utCOVRESULT",$J)),VERBOSITY)
x COV+98 . Q
Tag COVCOV^%ut1
                      (100.00%) 9 out of 9 lines covered
Tag COVRPT^%ut1
                      (100.00%) 5 out of 5 lines covered
Tag COVRPTLS^%ut1
                       (100.00%) 31 out of 31 lines covered
Tag FAIL^%ut1
                   (100.00%) 12 out of 12 lines covered
                      (100.00%) 4 out of 4 lines covered
Tag GETTAG^%ut1
Tag GETTREE^%ut1
                      (100.00%) 7 out of 7 lines covered
Tag GETVALS^%ut1
                      (100.00%) 11 out of 11 lines covered
Tag ISUTEST^%ut1
                     (100.00%) 1 out of 1 lines covered
                      (100.00%) 9 out of 9 lines covered
Tag LINEDATA<sup>^</sup>ut1
                       (100.00%) 4 out of 4 lines covered
Tag NEWSTYLE^%ut1
Tag NVLDARG^%ut1
                       (100.00%) 11 out of 11 lines covered
                     (100.00%) 2 out of 2 lines covered
Tag RESETIO<sup>^</sup>ut1
Tag RTNANAL^%ut1
                      (100.00%) 29 out of 29 lines covered
Tag SETIO^%ut1
                    (100.00%) 2 out of 2 lines covered
Tag TOTAGS^%ut1
                      (100.00%) 13 out of 13 lines covered
Tag UP^%ut1
                   (100.00%) 1 out of 1 lines covered
```

On a GT.M system the summary output shows

```
Routine %ut (95.10%) 272 out of 286 lines covered
Routine %ut1 (82.16%) 221 out of 269 lines covered
Routine %utcover (100.00%) 107 out of 107 lines covered
```

Overall Analysis 600 out of 662 lines covered (90% coverage)

The output from a GT.M system and shows the following output for %ut1 and lines that were also listed in the Cache system output as not being covered have been marked by adding a 'x' at the beginning of the line.

```
Routine %ut1
                 (82.16%) 221 out of 269 lines covered
 - Detailed Breakdown
                   (100.00%) 2 out of 2 lines covered
Tag %ut1^%ut1
Tag ACTLINES^%ut1
                     (100.00%) 8 out of 8 lines covered
                       (88.24%) 15 out of 17 lines covered
Tag CACHECOV^%ut1
 the following is a list of the lines **NOT** covered
  CACHECOV+14 ... X "N %,%N S %N=0 X ""ZL @X F XCNP=XCNP+1:1 S %N=%N+1,%=$T
(+%N) Q:$L(%)=0 S @(DIF_XCNP_"""",0)"""")=%"""; JLI see 160701 note in comment
s at top
  CACHECOV+15 ..Q
                      (100.00%) 10 out of 10 lines covered
Tag CHECKTAG^%ut1
Tag CHEKTEST^%ut1
                      (100.00%) 9 out of 9 lines covered
Tag COV^%ut1
                    (51.39%) 37 out of 72 lines covered
 the following is a list of the lines **NOT** covered
  COV+35 . N NMSP S NMSP=$G(NMSPS)
x COV+36 . D:NMSP]"" S NMSP="" F S NMSP=$O(NMSPS(NMSP)) Q:NMSP="" D
  COV+37 ... S NMSP1=NMSP | NMSP["*" S NMSP1=$P(NMSP,"*")
  COV+38 ... | $D(^$R(NMSP1)) S RTNS(NMSP1)=""
  COV+39 ...I NMSP["*" S RTN=NMSP1 F S RTN=$O(^$R(RTN)) Q:RTN'[NMSP1 S R
TNS(RTN)=""
  COV+40 ..Q
  COV+41 . Q
x COV+52 . K ^TMP("%utCOVCOHORTSAV",$J)
x COV+53 . M ^TMP("%utCOVCOHORTSAV",$J)=^TMP("%utCOVCOHORT",$J)
x COV+54 . K ^TMP("%utCOVRESULT",$J)
x COV+55 . S ^TMP("%utcovrunning",$J)=1,%utcovxx=1
x COV+57 . I ($$GETSYS^%ut()=47) VIEW "TRACE":1:$NA(^TMP("%utCOVRESULT",$J)
); GT.M START PROFILING
x COV+60 ... N NMSP,NMSPV S NMSP="",NMSPV="" F S NMSPV=$O(RTNS(NMSPV)) Q:N
MSPV="" S NMSP=NMSP NMSPV ","
\times COV+61 ... S NMSP=$E(NMSP,1,$L(NMSP)-1)
x COV+62 ... S STATUS=##class(%Monitor.System.LineByLine).Start($lb(NMSP),$
lb("RtnLine"),$lb($j))
  COV+63 ... I +STATUS'=1 D DecomposeStatus^%apiOBJ(STATUS,.ERR,"-d") F I=1
:1:ERR W ERR(I),!
  COV+64 ... I +STATUS'=1 K ERR S EXIT=1
  COV+65 ...Q
  COV+79 . I ($$GETSYS^%ut()=0); CACHE SPECIFIC
  COV+80 . K %utcovxx,^TMP("%utcovrunning",$J)
  COV+81 . Q
  COV+84 . I ($$GETSYS^%ut()=0) D ; CACHE SPECIFIC CODE
  COV+85 ... S COVERSAV=$NA(^TMP("%utCOVCOHORTSAV",$J)) K @COVERSAV
  COV+86 ... S COVER=$NA(^TMP("%utCOVCOHORT",$J)) K @COVER
```

```
COV+87 .. D CACHECOV(COVERSAV, COVER)
x COV+88 ... D TOTAGS(COVERSAV,0),TOTAGS(COVER,1)
x COV+89 ... D ##class(%Monitor.System.LineByLine).Stop()
x COV+90 ..Q
x COV+91 . D COVCOV($NA(^TMP("%utCOVCOHORT",$J)),$NA(^TMP("%utCOVRESULT",$J
))); Venn diagram matching between globals
x COV+93 . I VERBOSITY=-1 D
x COV+94 .. K ^TMP("%utCOVREPORT",$J)
x COV+95 ... D COVRPTGL^%utcover($NA(^TMP("%utCOVCOHORTSAV",$J)),$NA(^TMP("
%utCOVCOHORT",$J)),$NA(^TMP("%utCOVRESULT",$J)),$NA(^TMP("%utCOVREPORT",$J)))
x COV+96 ..Q
x COV+97 . E D COVRPT($NA(^TMP("%utCOVCOHORTSAV",$J)),$NA(^TMP("%utCOVCOHO
RT",$J)),$NA(^TMP("%utCOVRESULT",$J)),VERBOSITY)
x COV+98 . Q
Tag COVCOV^%ut1
                      (100.00%) 9 out of 9 lines covered
Tag COVRPT^%ut1
                      (100.00%) 5 out of 5 lines covered
Tag COVRPTLS^%ut1 (100.00%) 31 out of 31 lines covered
Tag FAIL^%ut1
                 (100.00%) 12 out of 12 lines covered
Tag GETTAG^%ut1 (100.00%) 4 out of 4 lines covered
Tag GETTREE^%ut1
                      (100.00%) 7 out of 7 lines covered
Tag GETVALS^%ut1
                       (0.00%) 0 out of 11 lines covered
 the following is a list of the lines **NOT** covered
  GETVALS+2 N LINE, MORE, ROUNAME, RSET, VAL, X
  GETVALS+4 S RSET=##class(%ResultSet).%New("%Monitor.System.LineByLine:Res
ult")
  GETVALS+5 S ROUNAME=##class(%Monitor.System.LineByLine).GetRoutineName(RO
UNUM)
  GETVALS+6 S LINE=RSET.Execute(ROUNAME)
  GETVALS+7 F LINE=1:1 S MORE=RSET.Next() Q:'MORE D
  GETVALS+8 . S X=RSET.GetData(1)
  GETVALS+9 . S VAL=$LI(X,MTRICNUM)
  GETVALS+10 . S @GLOB@(ROUNAME,LINE,"C")=+VAL; values are 0 if not seen,
otherwises positive number
  GETVALS+11 . Q
  GETVALS+12 D RSET.Close()
  GETVALS+13 Q
Tag ISUTEST^%ut1
                     (100.00%) 1 out of 1 lines covered
Tag LINEDATA<sup>^</sup>ut1
                      (100.00%) 9 out of 9 lines covered
Tag NEWSTYLE^%ut1
                       (100.00%) 4 out of 4 lines covered
Tag NVLDARG^%ut1
                       (100.00%) 11 out of 11 lines covered
Tag RESETIO<sup>^</sup>ut1
                      (100.00%) 2 out of 2 lines covered
Tag RTNANAL^%ut1
                      (100.00%) 29 out of 29 lines covered
                    (100.00%) 2 out of 2 lines covered
Tag SETIO<sup>^</sup>ut1
Tag TOTAGS^%ut1
                      (100.00%) 13 out of 13 lines covered
Tag UP<sup>^</sup>%ut1
                   (100.00%) 1 out of 1 lines covered
```

```
- Detailed Breakdown
Tag %ut1^%ut1
                   (100.00%) 2 out of 2 lines covered
Tag ACTLINES^%ut1 (100.00%) 8 out of 8 lines covered
Tag CACHECOV^%ut1
                       (88.24%) 15 out of 17 lines covered
 the following is a list of the lines **NOT** covered
  CACHECOV+14 ... X "N %,%N S %N=0 X ""ZL @X F XCNP=XCNP+1:1 S %N=%N+1,%=$T
(+%N) Q:$L(%)=0 S @(DIF_XCNP_"""",0)"""")=%"""; JLI see 160701 note in comment
s at top
  CACHECOV+15 ...Q
Tag CHECKTAG^%ut1 (100.00%) 10 out of 10 lines covered
Tag CHEKTEST^%ut1
                      (100.00%) 9 out of 9 lines covered
                    (51.39%) 37 out of 72 lines covered
Tag COV^%ut1
 the following is a list of the lines **NOT** covered
  COV+35 . N NMSP S NMSP=$G(NMSPS)
x COV+36 . D:NMSP]"" S NMSP="" F S NMSP=$O(NMSPS(NMSP)) Q:NMSP="" D
  COV+37 ... S NMSP1=NMSP | NMSP["*" S NMSP1=$P(NMSP,"*")
  COV+38 ... | $D(^$R(NMSP1)) S RTNS(NMSP1)=""
  COV+39 ...I NMSP["*" S RTN=NMSP1 F S RTN=$O(^$R(RTN)) Q:RTN'[NMSP1 S R
TNS(RTN)=""
  COV+40 ..Q
  COV+41 . Q
x COV+52 . K ^TMP("%utCOVCOHORTSAV",$J)
x COV+53 . M ^TMP("%utCOVCOHORTSAV",$J)=^TMP("%utCOVCOHORT",$J)
x COV+54 . K ^TMP("%utCOVRESULT",$J)
x COV+55 . S ^TMP("%utcovrunning",$J)=1,%utcovxx=1
x COV+57 . I ($$GETSYS^%ut()=47) VIEW "TRACE":1:$NA(^TMP("%utCOVRESULT",$J)
); GT.M START PROFILING
x COV+60 ... N NMSP,NMSPV S NMSP="",NMSPV="" F S NMSPV=$O(RTNS(NMSPV)) Q:N
MSPV="" S NMSP=NMSP NMSPV ","
\times COV+61 ... S NMSP=$E(NMSP,1,$L(NMSP)-1)
x COV+62 ... S STATUS=##class(%Monitor.System.LineByLine).Start($lb(NMSP),$
lb("RtnLine"),$lb($j))
  COV+63 ... I +STATUS'=1 D DecomposeStatus^%apiOBJ(STATUS,.ERR,"-d") F I=1
:1:ERR W ERR(I),!
  COV+64 ...I +STATUS'=1 K ERR S EXIT=1
  COV+65 ..Q
  COV+79 . I ($$GETSYS^%ut()=0) ; CACHE SPECIFIC
  COV+80 . K %utcovxx,^TMP("%utcovrunning",$J)
  COV+81 . Q
  COV+84 . I ($$GETSYS^%ut()=0) D ; CACHE SPECIFIC CODE
  COV+85 ... S COVERSAV=$NA(^TMP("%utCOVCOHORTSAV",$J)) K @COVERSAV
  COV+86 ... S COVER=$NA(^TMP("%utCOVCOHORT",$J)) K @COVER
  COV+87 ... D CACHECOV(COVERSAV,COVER)
x COV+88 .. D TOTAGS(COVERSAV,0),TOTAGS(COVER,1)
x COV+89 ... D ##class(%Monitor.System.LineByLine).Stop()
x COV+90 ..Q
x COV+91 . D COVCOV($NA(^TMP("%utCOVCOHORT",$J)),$NA(^TMP("%utCOVRESULT",$J
))); Venn diagram matching between globals
```

```
x COV+93 . I VERBOSITY=-1 D
x COV+94 ..K ^TMP("%utCOVREPORT",$J)
x COV+95 ... D COVRPTGL($NA(^TMP("%utCOVCOHORTSAV",$J)),$NA(^TMP("%utCOVCOH
ORT",$J)),$NA(^TMP("%utCOVRESULT",$J)),$NA(^TMP("%utCOVREPORT",$J)))
x COV+96 ..Q
x COV+97 . E D COVRPT($NA(^TMP("%utCOVCOHORTSAV",$J)),$NA(^TMP("%utCOVCOHO
RT",$J)),$NA(^TMP("%utCOVRESULT",$J)),VERBOSITY)
x COV+98 . Q
Tag COVCOV^%ut1
                      (100.00%) 9 out of 9 lines covered
                      (100.00%) 5 out of 5 lines covered
Tag COVRPT^%ut1
Tag COVRPTGL^%ut1
                       (100.00%) 14 out of 14 lines covered
                       (100.00%) 31 out of 31 lines covered
Tag COVRPTLS^%ut1
Tag FAIL^%ut1
                   (100.00%) 12 out of 12 lines covered
Tag GETTAG^%ut1
                      (100.00%) 4 out of 4 lines covered
Tag GETTREE^%ut1
                      (100.00%) 7 out of 7 lines covered
Tag GETVALS^%ut1
                       (0.00%) 0 out of 11 lines covered
 the following is a list of the lines **NOT** covered
  GETVALS+2 N LINE, MORE, ROUNAME, RSET, VAL, X
  GETVALS+4 S RSET=##class(%ResultSet).%New("%Monitor.System.LineByLine:Res
ult")
  GETVALS+5 S ROUNAME=##class(%Monitor.System.LineByLine).GetRoutineName(RO
UNUM)
  GETVALS+6 S LINE=RSET.Execute(ROUNAME)
  GETVALS+7 F LINE=1:1 S MORE=RSET.Next() Q:'MORE D
  GETVALS+8 . S X=RSET.GetData(1)
  GETVALS+9 . S VAL=$LI(X,MTRICNUM)
  GETVALS+10 . S @GLOB@(ROUNAME,LINE,"C")=+VAL; values are 0 if not seen,
otherwises positive number
  GETVALS+11 . Q
  GETVALS+12 D RSET.Close()
  GETVALS+13 Q
                     (100.00%) 1 out of 1 lines covered
Tag ISUTEST^%ut1
                      (100.00%) 9 out of 9 lines covered
Tag LINEDATA<sup>^</sup>ut1
                       (100.00%) 4 out of 4 lines covered
Tag NEWSTYLE^%ut1
Tag NVLDARG^%ut1
                       (100.00%) 11 out of 11 lines covered
Tag RESETIO^%ut1
                      (100.00%) 2 out of 2 lines covered
Tag RTNANAL^%ut1
                      (100.00%) 29 out of 29 lines covered
Tag SETIO^%ut1
                    (100.00%) 2 out of 2 lines covered
Tag TOTAGS^%ut1
                      (100.00%) 13 out of 13 lines covered
Tag UP<sup>^</sup>%ut1
                   (100.00%) 1 out of 1 lines covered
```

Coverage on the GT.M and Cache systems varies due to sections that are system specific. When the output for the %ut1 routines are compared there were 22 lines that are not executed in both Cache and GT.M systems so a combined coverage across both systems for the %ut1 routine is 92.31% [Actually, 15 lines of the code not covered in both systems is related to the code that is starting the coverage analysis and code that turns off the coverage and performs the analyses, so really only 7 lines of code were not used in both systems]. In %ut there are 10 lines which were not covered in the above analyses in both systems (all in the tag ZHDIF which is GT.M specific and related to the determination of fractional

milliseconds for execution times and is only available in GT.M systems version 6.3 and above), but these lines were covered in the analysis of coverage in the GT.M system on a GT.M version 6.3 system without VistA support, so across all three systems, coverage was 100% for %ut. In %utcover the coverage was 100% in all three systems.

On-going/Future plans for M-Unit functionality:

As a unique program in the realm of M[UMPS] code testing but following in the footsteps of other well established unit test frameworks, the M-Unit software will continue to move forward and improve (as the @TEST indicator was added based on changes in NUnit and Junit and coverage analysis for both GT.M and Intersystems). So far this is the sixth release of M-Unit to the open source community working to improve the functionality for the community. M-Unit will likely branch out and expand the types of checks that are available, matching the functions of other established test beds.

Summary

M-Unit provides a tool which can assist in writing and modifying routines in M projects with an aim to minimizing flaws in development and in the ongoing life of the software.