

# INPATIENT MEDICATIONS

## PHARMACIST'S USER MANUAL

Version 5.0 December 1997

(Revised April 2013)

Department of Veterans Affairs
 Product Development

## **Revision History**

Each time this manual is updated, the Title Page lists the new revised date and this page describes the changes. If the Revised Pages column lists "All," replace the existing manual with the reissued manual. If the Revised Pages column lists individual entries (e.g., 25, 32), either update the existing manual with the Change Pages Document or print the entire new manual.

Date	Revised	Patch	Description
Date	Pages	Number	Description
04/2013	i-ix, <u>11</u> , <u>12-</u>	PSJ*5*275	Updated Revision History
04/2013	12a, 13, 17,	153 5 275	Updated Table of Contents
	63, 64-64a,		Added Clinic Order functionality
	<u>65-66, 117-</u>		
	118, 124cc-		(R. Singer, PM; B. Thomas, Tech Writer)
	<u>124pp</u> , <u>153-</u>		
	<u>154, 174,</u>		
	<u>176, 244-245</u>		
01/2013	i	PSJ*5*260	Updated Revision History
	vii	PSJ*5*268	Updated Table of Contents
	xi, xii		Update Menu Trees
	9		Added DA & CK menu option to table
	10, 21		Corrected label for OCI
	11, 63		Added Check Drug Interaction to the Unit Dose & IV menus.
	15, 15a, 16,		Updated screens for Creatinine Clearance (CrCl) and Body Surface
	17b, 27-28b,		Area (BSA), when available, to the header area of Patient and
	35, 36b, 37-38,		Medication Profile displays
	40, 45, 53, 59, 62, 62b, 65,		
	73, 81-84, 96,		
	98, 103, 113,		
	120, 120b,		
	122, 124a,		
	124d, 124i,		
	136, 137, 149, 153, 158-161,		
	175, 180, 187,		
	190, 195,		
	196b, 203,		
	206, 210		
	124f-124f2		Added information regarding clinic orders
	124f2,		Drug Allergy updates
	124k-124q		Added new section for Check Drug Interaction
	124z-124bb		Added Hidden Action DA & CK, and updated OCI
	224		Updated Glossary
	225-238		Updated Index
	239-246		(G. Tucker, PM; S. Heiress, Tech Writer)
09/2012	i-vii, 12, 12a-	PSJ*5*267	Added No Allergy Assessment logic
	12b, 14, 14a-		
	14b,		

Date	Revised Pages	Patch Number	Description
	17, 17a-17b, 25b-25d, 27, 28, 28a-28b, 29, 55, 64, 64a-64b, 66, 66a-66b, 71, 71a-71b, 119, 119a-119b, 231		Updated Special Instructions/Other Print Info (R. Singer, PM; B. Thomas, Tech Writer)
01/2012	i, v-vii, 10, 21 25 29 42a, 49, 56, 56a, 75, 89, 99, 106-106b 124c 124f-124g 124k-124l 124x 124y-124z 224, 228, 232, 233, 234 239-244	PSJ*5*254	Updated Table of Contents Added Order Checks/Interventions (OCI) to "Hidden Actions" section Defined OCI Indicator Updated Schedule Type text Updated text under Interventions Menu Updated Pharmacy Interventions for Edit, Renew, and Finish orders for Unit dose and IV  Added note to Drug-Drug Interactions Added note to Drug-Allergy Interactions Updated Allergy/ADR Example Order Checks Added "Display Pharmacist Intervention" section Defined Historical Overrides/Interventions Updated Glossary
09/2011	58	PSJ*5*235	Updated Index (R. Singer PM, C Bernier Tech Writer)  Updated 'Note' section regarding Expected First Dose
			Scott PM, G. Werner Tech Writer)
07/2011	i, 16 246	PSJ*5*243	Update Revision History Update Index Revised the existing display in the <i>Non-Verified/Pending</i> Orders [PSJU VBW] option from a pure alphabetic listing of patient names, to a categorized listing by priority. Added
			"priority" to Index.  (N. Goyal, PM; E. Phelps/John Owczarzak, Tech Writers)
04/2011	i v-vii 9 15-15b 17 19 20 21	PSJ*5*181	Updated Revision History Updated Table of Contents New: Intervention Menu New: Example: Ward Group Sort option ^OTHER for Patient and Example: Ward Group Sort option ^OTHER for Order Updated: Example: Patient Information Screen Update: "Select DRUG" Note was updated Updated: Example: Dispense Drug with Possible Dosages and Example: Dispense Drug with Local Possible Dosages Updated: Example: New Order Entry

Date	Revised Pages	Patch Number	Description
	30		Updated: Example: New Intervention
	31		Updated: Example: Edit an Intervention
	32		Updated: Example: Delete an Intervention
	33		Updated: Example: View an Intervention
	34		Updated: Example: Print an Intervention
	35-36b		New: Discontinued Codes and Example of Inpatient Order
			Entry
	37		New: Example: Patient Information
	40		Updated: 4.1.5.1 Discontinue
	41		Updated: Example: Discontinue an Order (continued)
	46		Updated: Example: Verify an Order (continued)
	61-62b		Updated: 4.1.8 Inpatient Profile, Discontinued Codes, &
			example
	65		Updated: Example: Patient Information
	66		Updated: Example: Patient Record
	67		Updated: Example: Patient Information
	73-74		Updated: Example: New Order Entry
	76		Updated: Example: New Intervention
	77		Updated: Example: Edit an Intervention
	78		Updated: Example: Delete an Intervention
	79		Updated: Example: View an Intervention
	80		Updated: Example: Print an Intervention
	81		Updated: 4.2.3.5 View Profile
	83		Updated: Example: Patient Information
	98		Updated: 4.1.5.4 Hold
	118		Updated text
	120-120b		Updated: 4.2.7. Inpatient Profile, Discontinued Codes, &
	122		example Updated: Example: Inpatient Profile
	123-124v		Updated: 4.3. Order Checks
	125		Added Note
	136		Updated: Example: Extra Units Dispensed Report
	137		Updated: Example: Reporting Medication Returns
	153		Updated: Example: Patient Profile
	190		Updated: Example: Extended Patient Profile Report
	192a-192b		Updated: 8.1.5. Patients on Specific Drug(s)
	194-195		Updated: Example: IV Individual Labels
	196-196d		New: Example: IV Individual Labels (Print New Labels)
	219-220		New: 10. CPRS Order Checks – How They Work
	221-222		New: 11. Error Messages
	223-238		Updated: Glossary page numbering
	239-246		Updated: Index & page numbering
	237-240		(C. Flegel, developer; S. Heiress, Tech Writer)
9/2010	i-ii, 174	PSJ*5*232	Deleted paragraph referring to Start/Stop date prompts of
2,2010	, - / 1	120 2 202	Action Profile #1 option as this is not how the option works.
			(A. Scott, PM; G. Werner, Tech Writer)

Date	Revised Pages	Patch Number	Description
06/2010	i-v, 33-34,	PSJ*5*113	Added new Order Validation Requirements.
	25a-25d, 124a-124b,		Removed Duplicate Order Check Enhancement functionality, (removed in a prior patch).
	124e-124f, 239-241		(R. Singer, DM, B. Thomas, Tech Writer)
02/2010	i-ii, iv-v, 192a-b, 214a- b, 239-241	PSJ*5*214	Updated Table of Contents to include new sections. Added new sections 8.1.5 and 8.2.4 to reference <i>Patients on Specific Drug(s)</i> option that is now commonly used by pharmacists who may have been assigned this option directly and not as part of the Supervisor's Menu. Added <i>Patients on Specific Drug(s)</i> option to the Index.  (C. Willette, DM; R. Silverman/D. Dertien, Tech Writer)
12/2009	56, 56a, 56b iii	PSJ*5*222	Added description of warning displayed when finishing a Complex Unit Dose Order with overlapping admin times. Corrected page numbers in Table of Contents. (E. Wright, PM; R. Sutton, Tech Writer)
07/2009	43	PSJ*5*215	When Dispense Drug is edited for an active Unit Dose, an entry is added to the activity log.  (G. Tucker, PM; S. B. Scudder, Tech Writer)
02/2009	226	PSJ*5*196	Update to IV Duration (A. Scott, PM; G. Werner, Tech Writer)
0829 /2008	iii, 20-27, 54, 68-76, 94-95, 104-106, 236, 240-241	PSJ*5*134	Inpatient Medication Route changes added, plus details on IV type changes for infusion orders from CPRS, pending renewal functions, and expected first dose changes.  (S. Templeton, PM; G. O'Connor, Tech Writer)
10/2007	iii, 124 a-d 5, 17-18, 27-	PSJ*5*175	Modified outpatient header text for display of duplicate orders.  Added new functionality to Duplicate Drug and Duplicate  Class Order Check definitions.
	28, 30-34, 37-38, 65-68, 76-80, 83-84, 119- 120, 123- 124, 149- 150, 195- 196, 209-210	PSJ*5*160	Modifications for remote allergies, to ensure all allergies are included when doing order checks using VA Drug Class; Analgesic order checks match against specific class only; check for remote data interoperability performed when entering patient's chart; and list of remote allergies added to Patient Information screen.  (R. Singer, PM; E. Phelps/C. Varney, Tech Writer)
07/2007	155a-155b, 162a-162b, 168a-168b	PSJ*5*145	On 24-Hour, 7-Day, and 14-Day MAR Reports, added prompt to include Clinic Orders when printing by Ward or Ward Group. Also added prompt to include Ward Orders when printing by Clinic or Clinic Group.  (R. Singer, PM; E. Phelps, Tech. Writer)

Date	Revised Pages	Patch Number	Description
05/2007	25	PSJ*5*120	Modified Inpatient Medications V. 5.0 to consider the duration the same way as all other stop date parameters, rather than as an override.  (R. Singer, PM, E. Phelps, Tech. Writer)
12/2005	1, 124-124b	PSJ*5*146	Remote Data Interoperability (RDI) Project: Removed document revision dates in Section 1. Introduction. Updated Section 4.3. Order Checks to include new functionality for checking allergies, drug reactions, and interactions. (E. Williamson, PM; M. Newman, Tech. Writer)
03/2005	iv-vii, 114-116, 223, 236-241	PSJ*5*112	Updated TOC to correct Index page number. (p. iv) In Unit Dose Menu Tree, changed Clinic Stop Dates to Clinic Definition. (p. v) In Section 1., Introduction, updated revision dates and added reference to Release Notes. (p. 1) In Sections 4.2.5.1., 4.2.5.3., and 4.2.5.3., added a sentence that refers to the IMO parameter NUMBER OF DAYS UNTIL STOP from the CLINIC DEFINITION file. (p.114-116) Updated Glossary; added definition for CLINIC DEFINITION File. (p. 223) Updated Index; added CLINIC DEFINITION file and Inpatient Medication Orders for Outpatients page number references; reflowed all following Index pages. (p. 236-241) (S. Templeton, PM, R. Singer, PM, M. Newman, Tech. Writer)
01/2005	All	PSJ*5*111	Reissued entire document to include updates for Inpatient Medication Orders for Outpatients and Non-Standard Schedules.  (S. Templeton, PM, R. Singer, PM, M. Newman, Tech. Writer)

(This page included for two-sided copying.)

## **Table of Contents**

1.	Introduction	1
2.	Orientation	3
3.	List Manager	5
	3.1. Using List Manager	7
	3.2. Hidden Actions	7
4.	Order Options	11
	4.1. Unit Dose Medications Option	11
	4.1.1. Order Entry	12
	4.1.2. Non-Verified/Pending Orders	13
	4.1.3. Inpatient Order Entry	17
	4.1.4. Patient Actions	18
	4.1.5. Order Actions	40
	4.1.6. Discontinue All of a Patient's Orders	60
	4.1.7. Hold All of a Patient's Orders	60
	4.1.8. Inpatient Profile	61
	4.2. IV Menu Option	63
	4.2.1. Order Entry (IV)	
	4.2.2. Inpatient Order Entry	65
	4.2.3. Patient Actions	66b
	4.2.4. Order Actions	86
	4.2.5. IV Types	114
	4.2.6. Profile (IV)	117
	4.2.7. Inpatient Profile	120a
	4.3. Order Checks	123
	4.3.1. Clinic Orders	124f
	4.3.2. Inpatient Duplicate Therapy	124h
	4.3.3. Discontinuing Duplicate Inpatient Orders	124i
	4.3.4. Allergy/ADR Example Order Checks	124k
	4.3.5. Sample Drug/Drug Interactions	124q
	4.3.6. Sample Therapeutic Order Check Displays	_
	4.3.7. Display of Provider Overrides and Pharmacist Interventions	124x
	4.4. Check Drug Interactions	124z
	4.5. Pharmacy - Edit Clinic Med Orders Start Date/Time	124cc

	4.5.1. Search Med Orders Date Entry	124cc
	4.5.2. Search by Clinic, Clinic Group or Patient	124dc
	4.5.3. Select Patient from Clinic	124dd
	4.5.4. View Patient Clinic Order Entry Profile	124ee
	4.5.5. Entering a New Start Date/Time	124i
	4.5.6. Order Entry View with New Start Date	124i
	4.5.7. New Start Date Update Confirmation	124 <u>j</u>
	4.5.8. Conditional Messages Displaying after New Start Date	124kk
	4.5.9. Conditional Messages Displaying after Selection of Orders	1241
5.	Maintenance Options	125
	5.1. Unit Dose	
	5.1.1. Edit Inpatient User Parameters	
	5.1.2. Edit Patient's Default Stop Date	126
	5.2. IV	126
	5.2.1. Change Report/Label Devices (IV)	
	5.2.2. Change to Another IV Room (IV)	
6.	PIck List Menu	129
	6.1. PIck List	
	6.2. ENter Units Dispensed	134
	6.3. EXtra Units Dispensed	
	6.4. Report Returns	
	6.5. Reprint Pick List	
	6.6. Send Pick List To ATC	140
	6.7. Update Pick List	141
7.	Production Options	143
•	7.1. Ward List (IV)	
	7.2. Update Daily Ward List (IV)	
	7.3. Manufacturing List (IV)	
	7.4. RETurns and Destroyed Entry (IV)	
	7.5. Barcode ID – Return and Destroy (IV)	
8.	Output Options	
	8.1. Unit Dose	
	8 1 1 PAtient Profile (Unit Dose)	153

	8.1.2. Reports Menu	154
	8.1.3. Align Labels (Unit Dose)	192
	8.1.4. Label Print/Reprint	192
	8.1.5. Patients on Specific Drug(s)	192a
	8.2. IV	193
	8.2.1. Label Menu (IV)	193
	8.2.2. REPorts (IV)	200
	8.2.3. SUSpense Functions (IV)	208
9.	Inquiries Option	215
	9.1. Unit Dose	215
	9.1.1. INQuiries Menu	215
	9.1.2. Dispense Drug Look-Up	215
	9.2. IV	217
	9.2.1. Drug Inquiry (IV)	217
10.	CPRS Order Checks – How They Work	219
	10.1. Order Check Data Caching	219
11.	Error Messages	221
	11.1. Error Information	222
12.	Glossary	223
	* 1	220

(This page included for two-sided copying.)

Since the documentation is arranged in a topic oriented format and the screen options are not, a menu tree is provided below for the newer users who may need help finding the explanations to the options.

### **Unit Dose Menu Tree Topic-Oriented Section**

	Align Labels (Unit Dose) Clinic Definition	Output Options Maintenance Options
	Discontinue All of a Patient's Orders	Order Options
EUP	Edit Inpatient User Parameters	Maintenance Options
ESD	Edit Patient's Default Stop Date	Maintenance Options
222	Hold All of a Patient's Orders	Order Options
IOE	Inpatient Order Entry	Order Options
IPF	Inpatient Profile	Order Options
	Check Drug Interaction	Order Options
	INQuiries Menu	1
	Dispense Drug Look-Up	<b>Inquiries Options</b>
	Standard Schedules	Inquiries Options
	Label Print/Reprint	Output Options
	Non-Verified/Pending Orders	Order Options
	Order Entry	Order Options
	PAtient Profile (Unit Dose)	Output Options
	PIck List Menu	Pick List Menu
	ENter Units Dispensed	Pick List Menu
	EXtra Units Dispensed	Pick List Menu
	PIck List	Pick List Menu
	Report Returns	Pick List Menu
	Reprint Pick List	Pick List Menu
	Send Pick List to ATC	Pick List Menu
	Update Pick List	Pick List Menu
	Reports Menu	Output Options
	7 Day MAR	Output Options
	14 Day MAR	Output Options
	24 Hour MAR	Output Options
	Action Profile #1	Output Options
	Action Profile #2	Output Options
	AUthorized Absence/Discharge Summary	Output Options
	Extra Units Dispensed Report	Output Options
	Free Text Dosage Report	Output Options
	INpatient Stop Order Notices	Output Options
	Medications Due Worksheet	Output Options
	Patient Profile (Extended)	Output Options

## IV Menu Tree Topic Oriented Section

CRL	Change Report/Label Devices (IV)	Maintenance Options
CIR	Change to Another IV Room (IV)	Maintenance Options
	Drug Inquiry (IV)	Inquiries Options
IOE	Inpatient Order Entry	Order Options
IPF	Inpatient Profile	Order Options
	Check Drug Interaction	Order Options
	Barcode ID – Return and Destroy (IV)	<b>Production Options</b>
	Label Menu (IV)	Output Options
	Align Labels (IV)	Output Options
	Individual Labels (IV)	Output Options
	Scheduled Labels (IV)	Output Options
	Reprint Scheduled Labels (IV)	<b>Output Options</b>
	Test Control Codes (IV)	Output Options
	Manufacturing List (IV)	<b>Production Options</b>
	Order Entry (IV)	Order Options
	Profile (IV)	Order Options
	REPorts (IV)	Output Options
	Active Order List (IV)	Output Options
	Inpatient Stop Order Notices	Output Options
	IV Drug Formulary Report (IV)	Output Options
	Patient Profile Report (IV)	Output Options
	Renewal List (IV)	Output Options
	RETurns and Destroyed Entry (IV)	<b>Production Options</b>
	SUSpense Functions (IV)	Output Options
	Delete Labels From Suspense (IV)	Output Options
	Individual Order Suspension (IV)	Output Options
	Labels from Suspense (IV)	Output Options
	Manufacturing Record for Suspense (IV)	Output Options
	Reprint Labels from Suspense (IV)	Output Options
	Suspense List (IV)	Output Options
	Update Daily Ward List (IV)	<b>Production Options</b>
	Ward List (IV)	<b>Production Options</b>

#### 1. Introduction

The Inpatient Medications package provides a method of management, dispensing, and administration of inpatient drugs within the hospital. Inpatient Medications combines clinical and patient information that allows each medical center to enter orders for patients, dispense medications by means of Pick Lists, print labels, create Medication Administration Records (MARs), and create Management Reports. Inpatient Medications also interacts with the Computerized Patient Record System (CPRS) and the Bar Code Medication Administration (BCMA) packages to provide more comprehensive patient care.

This user manual is written for the Pharmacy Staff, the Automated Data Processing Application Coordinator (ADPAC), and other healthcare staff for managing, dispensing, and administering medications to the patients within the hospital. The main text of the manual outlines patients' ordering options for new and existing orders, editing options, output options, and inquiry options. It also outlines options available under the Pick List actions.

The Inpatient Medications documentation is comprised of several manuals. These manuals are written as modular components and can be distributed independently and are listed below.

Nurse's User Manual V. 5.0 Pharmacist's User Manual V. 5.0 Supervisor's User Manual V. 5.0 Technical Manual/Security Guide V. 5.0 Pharmacy Ordering Enhancements (POE) Phase 2 Release Notes V. 1.0 Pharmacy Ordering Enhancements (POE) Phase 2 Installation Guide V. 1.0 (This page included for two-sided copying.)

## 2. Orientation

Within this documentation, several notations need to be outlined.

• Menu options will be italicized.

**Example:** *Inpatient Order Entry* indicates a menu option.

• Screen prompts will be denoted with quotation marks around them.

**Example:** "Select DRUG:" indicates a screen prompt.

• Responses in bold face indicate what the user is to type in.

**Example:** Printing a MAR report by group (**G**), by ward (**W**), clinic (**C**), or patient (**P**).

• Text centered between epresents a keyboard key that needs to be pressed in order for the system to capture a user response or move the cursor to another field. **Enter>** indicates that the Enter key (or Return key on some keyboards) must be pressed. **Tab>** indicates that the Tab key must be pressed.

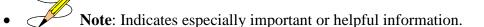
**Example:** Press **<Tab>** to move the cursor to the next field.

Press **<Enter>** to select the default.

• Text depicted with a black background, displayed in a screen capture, designates reverse video or blinking text on the screen.

#### **Example:**

(9) Admin Times: 01-09-15-20
\*(10) Provider: PSJPROVIDER, ONE



• Options are locked with a particular security key. The user must hold the particular security key to be able to perform the menu option.

**Example:** All options under the *PIck List Menu* option are locked with the PSJU PL key.

• Some of the menu options have several letters that are capitalized. By entering in the letters and pressing **Enter**>, the user can go directly to that menu option (the letters do not have to be entered as capital letters).

**Example:** From the *Unit Dose Medications* option: the user can enter **INQ** and proceed directly into the *INQuiries Menu* option.

- ?, ??? One, two, or three question marks can be entered at any of the prompts for on-line help. One question mark elicits a brief statement of what information is appropriate for the prompt. Two question marks provide more help, plus the hidden actions and three question marks will provide more detailed help, including a list of possible answers, if appropriate.
- ^ Caret (arrow or a circumflex) and pressing **<Enter>** can be used to exit the current option.

## 3. List Manager

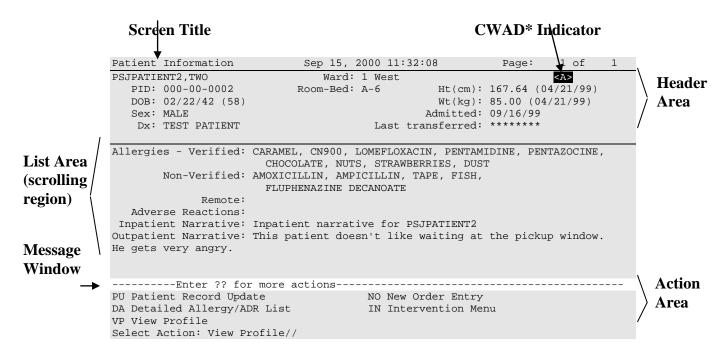
The new screen, which was designed using List Manager, has dramatically changed from the previous release.

This new screen will give the user:

- More pertinent information
- Easier accessibility to vital reports and areas of a patient's chart the user may wish to see.

Please take the time to read over the explanation of the screen and the actions that can now be executed at the touch of a button. This type of preparation before using List Manager is effective in saving time and effort.

## **Inpatient List Manager**



<sup>\*</sup> Crises, Warnings, Allergies, and Directives (CWAD)

**Screen Title:** The screen title changes according to what type of information List Manager is displaying (e.g., Patient Information, Non-Verified Order, Inpatient Order Entry, etc).

**CWAD Indicator:** This indicator will display when the crises, warnings, allergies, and directives information has been entered for the patient. (This information is entered via the Text Integration Utilities (TIU) package.) When the patient has Allergy/Adverse Drug Reaction (ADR) data defined, an "<A>" is displayed to the right of the ward location to alert the user of the existence of this information.

**Note:** This data may be displayed using the Detailed Allergy/ADR List action). Crises, warnings, and directives are displayed respectively, "<C>","<W>","<D>". This data may be displayed using the CWAD hidden action). Any combination of the four indicators can display.

**Header Area:** The header area is a "fixed" (non-scrollable) area that displays the patient's demographic information. This also includes information about the patient's current admission. The status and type of order are displayed in the top left corner of the heading, and will include the priority (if defined) for pending orders.

**List Area:** (scrolling region): This is the section that will scroll (like the previous version) and display the information that an action can be taken on. The Allergies/Reactions line includes non-verified and verified Allergy/ADR information as defined in the Allergy package. The allergy data is sorted by type (DRUG, OTHER, FOOD). If no data is found for a category, the heading for that category is not displayed. The Inpatient and Outpatient Narrative lines may be used by the inpatient pharmacy staff to display information specific to the current admission for the patient.

**Message Window:** This section displays a plus sign (+), if the list is longer than one screen, and informational text (e.g., Enter ?? for more actions). If the plus sign is entered at the action prompt, List Manager will "jump" forward to the next screen. The plus sign is only a valid action if it is displayed in the message window.

**Action Area:** The list of valid actions available to the user display in this area of the screen. If a double question mark (??) is entered at the "Select Action:" prompt, a "hidden" list of additional actions that are available will be displayed.

### 3.1. Using List Manager

List Manager is a tool designed so that a list of items can be presented to the user for an action.

For Inpatient Pharmacy, the List Manager gives the user the following:

- Capability to browse through a list of orders
- Capability to take action(s) against those items
- Capability to print MARs, labels, and profiles from within the *Inpatient Order Entry* option.
- Capability to select a different option than the one being displayed.

#### 3.2. Hidden Actions

A double question mark (??) can be entered at the "Select Action:" prompt for a list of all actions available. Typing the name(s) or synonym(s) at the "Select Action:" prompt enters the actions.

The following is a list of generic List Manager actions with a brief description. The synonym for each action is shown, followed by the action name and description.

<b>Synonym</b>	<u>Action</u>	<b>Description</b>
+	Next Screen	Move to the next screen
-	Previous Screen	Move to the previous screen
UP	Up a Line	Move up one line
DN	Down a line	Move down one line
FS	First Screen	Move to the first screen
LS	Last Screen	Move to the last screen
GO	Go to Page	Move to any selected page in the list
RD	Re Display Screen	Redisplay the current screen
PS	Print Screen	Prints the header and the portion of the list currently displayed
PT	Print List	Prints the list of entries currently displayed
SL	Search List	Finds selected text in list of entries
Q	Quit	Exits the screen
ADPL	Auto Display (On/Off)	Toggles the menu of actions to be displayed/not displayed automatically
~		

<b>Synonym</b>	<u>Action</u>	<u>Description</u>
>	Shift View to Right	Shifts the view on the screen to the right
<	Shift View to Left	Shifts the view on the screen to the left

The following is a list of Inpatient Medications specific hidden actions with a brief description. The synonym for each action is shown followed by the action name and description.

<b>Synonym</b>	<b>Action</b>	<u>Description</u>
MAR	MAR Menu	Displays the MAR Menu
24	24 Hour MAR	Shows the 24 Hour MAR
7	7 Day MAR	Shows the 7 Day MAR
14	14 Day MAR	Shows the 14 Day MAR
MD	Medications Due Worksheet	Shows the Worksheet
LBL	Label Print/Reprint	Displays the Label Print/Reprint Menu
ALUD	Align Labels (Unit Dose)	Aligns the MAR label stock on a printer
LPUD	Label Print/Reprint	Allows print or reprint of a MAR label
ALIV	Align Labels (IV)	Aligns the IV bag label stock on a printer
ILIV	Individual Labels (IV)	Allows print or reprint of an IV bag label
SLIV	Scheduled Labels (IV)	Allows print of the scheduled IV bag label
RSIV	Reprint Scheduled Labels (IV)	Allows reprint of scheduled IV bag labels
OTH	Other Pharmacy Options	Displays more pharmacy options
PIC	Pick List Menu	Displays the Pick List Menu
EN	Enter Units Dispensed	Allows entry of the units actually dispensed for a Unit Dose order
EX	Extra Units Dispensed	Allows entry of extra units dispensed for a
LA	Extra Offits Dispensed	Unit Dose order
PL	Pick List	Creates the Pick List report
RRS	Report Returns	Allows the entry of units returned for a Unit
KKS	Report Returns	Dose order
RPL	Reprint Pick List	Allows reprint of a pick list
SND	Send Pick list to ATC	Allows a pick list to be sent to the ATC
		(Automated Tablet Counter)
UP	Update Pick List	Allows an update to a pick list
RET	Returns/Destroyed Menu	Displays the Returns/Destroyed options
RR	Report Returns (UD)	Allows entry of units returned for a Unit
	1	Dose order
RD	Returns/Destroyed Entry (IV)	Allows entry of units returned or destroyed for an order

<b>Synonym</b>	<u>Action</u>	<u>Description</u>
ĪN	Intervention Menu	Displays, allows actions to be taken on
		orders where interventions are required or
		suggested.
PRO	Patient Profiles	Displays the Patient Profile Menu
IP	Inpatient Medications Profile	Generates an Inpatient Profile for a patient
IV	IV Medications Profile	Generates an IV Profile for a patient
UD	Unit Dose Medications Profile	Generates a Unit Dose Profile for a patient
OP	Outpatient Prescriptions	Generates an Outpatient Profile for a patient
AP1	Action Profile #1	Generates an Action Profile #1
AP2	Action Profile #2	Generates an Action Profile #2
EX	Patient Profile (Extended)	Generates an Extended Patient Profile
CWAD	CWAD Information	Displays the crises, warnings, allergies, and
		directives information on a patient
DA	Display Drug Allergies	displays signs/symptoms of an allergy
		associated to a med order
CK	Check Interaction	Allows a user to perform order checks
		against the patient's active medication
		profile with or without a prospective drug.

The Intervention menu hidden action is available to the Medication Profile and Detailed Order List Manager screens when utilizing the following options:

- Inpatient Order Entry [PSJ OE]
- Non-Verified/Pending Orders [PSJU VBW]
- Order Entry [PSJU NE]
- Order Entry (IV) [PSJI ORDER]

The following actions are available while in the Unit Dose Order Entry Profile.

<b>Synonym</b>	<u>Action</u>	<u>Description</u>
DC	Speed Discontinue	Speed discontinue one or more orders
		(This is also available in the <i>Inpatient</i>
		Order Entry and Order Entry (IV) options.)
RN	Speed Renew	Speed renewal of one or more orders
SF	Speed Finish	Speed finish one or more orders
SV	Speed Verify	Speed verify one or more orders

The following actions are available while viewing an order.

<b>Synonym</b>	<u>Action</u>	<u>Description</u>
CO	Copy an order	Allows the user to copy an active,
		discontinued, or expired Unit Dose order
DIN	Drug Restriction/Guideline	Displays the Drug Restriction/Guideline
	Information	Information for both the Orderable Item and
		Dispense Drug
I	Mark Incomplete	Allows the user to mark a Non-Verified
		Pending order incomplete

<b>Synonym</b>	<u>Action</u>	<u>Description</u>
JP	Jump to a Patient	Allows the user to begin processing another patient
N	Mark Not to be Given	Allows the user to mark a discontinued or expired order as not to be given
OCI	Overrides/Interventions	Indicates there are associated CPRS Overrides and/or Pharmacist Interventions. When the OCI indicator displays on the Order Detail screen, the user can type "OCI" to display associated CPRS Provider Overrides and/or Pharmacist Interventions.

## 4. Order Options

### 4.1. Unit Dose Medications Option

The *Unit Dose Medications* option is used to access the order entry, patient profiles, and various reports, and is the main starting point for the Unit Dose system.

#### **Example: Unit Dose Menu**

```
Select Unit Dose Medications Option: ?
         Align Labels (Unit Dose)
         Discontinue All of a Patient's Orders
  ECO
         Edit Clinic Med Orders Start Date/Time
  EUP
         Edit Inpatient User Parameters
  ESD
         Edit Patient's Default Stop Date
         Hold All of a Patient's Orders
         Inpatient Order Entry
  IOE
  IPF
         Inpatient Profile
         Act On Existing Orders
         Check Drug Interaction
         INQuiries Menu ...
         Label Print/Reprint
         Non-Verified/Pending Orders
         Order Entry
         PAtient Profile (Unit Dose)
         PIck List Menu ...
         Reports Menu ...
```

Within the Inpatient Medications package there are three different paths the pharmacist can take to enter a new Unit Dose order or take action on an existing order. They are (1) *Order Entry*, (2) *Non-Verified/Pending Orders*, and (3) *Inpatient Order Entry*. Each of these paths differs by the prompts that are presented. Once the pharmacist has reached the point of entering a new order or selecting an existing order, the process becomes the same for each path.



When the selected order type (non-verified or pending) does not exist (for that patient) while the user is in the *Non-Verified/Pending Orders* option, the user can not enter a new order or take action on an existing order for that patient.

Patient locks and order locks are incorporated within the Inpatient Medications package. When a user (User 1) selects a patient through any of the three paths, *Order Entry*, *Non-Verified/Pending Orders*, or *Inpatient Order Entry*, and this patient has already been selected by another user (User 2), the user (User 1) will see a message that another user (User 2) is processing orders for this patient. This will be a lock at the patient level within the Pharmacy packages. When the other user (User 2) is entering a new order for the patient, the user (User 1) will not be able to access the patient due to a patient lock within the VistA packages. A lock at the order level is issued when an order is selected through Inpatient Medications for any action other than new order entry. Any users attempting to access this patient's order will receive a message that another user is working on this order. This order level lock is within the VistA packages.

The three different paths for entering a new order or taking an action on an existing order are summarized in the following sections.

# 4.1.1. Order Entry [PSJU NE]

The *Order Entry* [PSJU NE] option allows the pharmacist to create, edit, renew, hold, and discontinue Unit Dose orders while remaining in the Unit Dose Medications module.

The *Order Entry* [PSJU NE] option also allows for processing of clinic orders. New clinic orders cannot be created. Clinic orders are displayed separately from non-clinic orders.

This option functions almost identically to the *Inpatient Order Entry* option, but does not include IV orders on the profile and only Unit Dose orders may be entered or processed.

After selecting the *Order Entry* option from the *Unit Dose Medications* option, the pharmacist will be prompted to select the patient. At the "Select PATIENT:" prompt, the user can enter the patient's name or enter the first letter of the patient's last name and the last four digits of the patient's social security number (e.g., P0001).

Before the Patient Information screen displays, if the patient selected has no allergy assessment on file, the following prompt displays to the pharmacist/user:

"NO ALLERGY ASSESSMENT exists for this patient! Would you like to enter one now?"

- If the pharmacist/user enters 'YES,' he/she is prompted to enter the allergy information.
- If the pharmacist/user enters 'NO,' a pharmacist intervention is created, with a type of 'NO ALLERGY ASSESSMENT.' The pharmacist/user is then prompted for Provider and Recommendation information.

**Note:** If the selected patient is Sensitive, Discharged, both Sensitive and Discharged, or Deceased, there are minor variations in the Order Entry process and in the prompts that display to the pharmacist/user.

#### Example: Pharmacist Answers 'Yes' and Enters Allergy Information

```
Select PATIENT: PSJPATIENT1, ONE

NO ALLERGY ASSESSMENT exists for this patient!

Would you like to enter one now? No// YES (Yes)

Does this patient have any known allergies or adverse reactions? : Yes

This patient has no allergy/adverse reaction data.

Enter Causative Agent: LATEX

Checking existing PATIENT ALLERGIES (#120.8) file for matches...

Now checking GMR ALLERGIES (#120.82) file for matches...
```

```
Now checking the National Drug File - Trade Names (#50.67)

Now checking the INGREDIENTS (#50.416) file for matches...

...OK? Yes// Y (Yes)

LATEX OK? Yes// (Yes)
```

#### Example: Pharmacist Answers 'No' and Intervention is Created

```
Select PATIENT: PSJPATIENT1, ONE

NO ALLERGY ASSESSMENT exists for this patient!

Would you like to enter one now? No// N (No)

Now creating Pharmacy Intervention

PROVIDER:

Select one of the following:

1 UNABLE TO ASSESS
2 OTHER

RECOMMENDATION: ^

See 'Pharmacy Intervention Menu' if you want to delete this intervention or for more options.

Press Return to continue...
```

#### The Patient Information Screen is displayed:

#### **Example: Patient Information Screen**

```
Patient Information
                            Sep 11, 2000 16:09:05
                                                          Page:
                                                                  1 of
PSJPATIENT1,ONE
                              Ward: 1 EAST
  PID: 000-00-0001
                           Room-Bed: B-12
                                                Ht(cm): _
  DOB: 08/18/20 (80)
                                                Wt(kg): _
                                              Admitted: 05/03/00
  Sex: MALE
   Dx: TESTING
                                      Last transferred: ******
Allergies/Reactions: No Allergy Assessment
Inpatient Narrative: INP NARR...
Outpatient Narrative:
         Enter ?? for more actions
PU Patient Record Update
DA Detailed Allergy/ADR List
                                     NO New Order Entry
                                    IN Intervention Menu
VP View Profile
Select Action: View Profile//
```

The pharmacist can now enter a Patient Action at the "Select Action: View Profile//" prompt in the Action Area of the screen.

(This page included for two-sided copying.)

# **4.1.2.** Non-Verified/Pending Orders [PSJU VBW]

The *Non-Verified/Pending Orders* [PSJU VBW] option allows easy identification and processing of non-verified and/or pending orders. This option will also show pending and pending renewal orders, which are orders from CPRS that have not been finished by Pharmacy Service. Unit Dose and IV orders are displayed using this option.

The *Non-Verified/Pending Orders* [PSJU VBW] option also allows for processing of clinic orders. New clinic orders cannot be created. Clinic orders are displayed separately from non-clinic orders.

The first prompt is "Display an Order Summary? NO//." A **YES** answer will allow the pharmacist to view an Order Summary of Pending/Non-Verified Order Totals by Ward Group, Clinic Group, and Clinic. The Pending IV, Pending Unit Dose, Non-Verified IV, and Non-Verified Unit Dose totals are then listed by Ward Group, Clinic Group, and Clinic. The pharmacist can then specify whether to display Non-Verified Orders, Pending Orders, or both.

A ward group indicates inpatient nursing units (wards) that have been defined as a group within Inpatient Medications to facilitate processing of orders. A clinic group is a combination of outpatient clinics that have been defined as a group within Inpatient Medications to facilitate processing of orders.

#### **Example: Non-Verified/Pending Orders**

Pending/Non	-Verifi	ied Order Tota	als by Ward Grou	p/Clinic Loc	ation
	Pe	ending	Non-Ver	ified	
Ward Group/Clinic Location	IV	UD	IV	UD	
Ward Groups					
SOUTH WING	0	25	6	25	
NORTH WING	5	9	18	11	
GENERAL MEDICINE	2	4	0	0	
ICU	1	26	0	3	
PSYCH / DEPENDENCY	0	3	0	2	
^OTHER	29	16	125	52	
Clinic Groups					
SHOT CLINIC GROUP	10	25	16	15	
CHEMO CLINIC GROUP	13	5	11	3	
ALLERGY CLINIC GROUP	6	10	28	9	
Clinics					
ORTHO CLINIC	0	30	4	28	
DENTAL CLINIC	0	6	0	2	
1) Non-Verified Orders 2) Pending Orders					

**Note**: The Ward Group of ^OTHER includes all orders from wards that do not belong to a ward group. Use the *Ward Group Sort* option to select ^OTHER.

The next prompt allows the pharmacist to select non-verified and/or pending orders for a group (G), ward (W), clinic (C), patient (P), or priority (PR). When group is selected, a prompt to select by ward group (W) or clinic group (C) displays.

If ward or ward groups is selected, patients will be listed by wards, then by priority, then by teams, and then by patient name. Patients that have one or more STAT pending orders will be listed first, followed by patients with one or more ASAP pending orders, and then all other patients that have only ROUTINE pending orders. Within each priority, the patient listing is sorted alphabetically by team and then by patient name.

When priority is selected, only patients with the selected priority will display, listed by team and then by patient name.

After the list of matching patients has been displayed, the pharmacist will then select a patient from the list.

Before the Patient Information screen displays, if the patient selected has no allergy assessment on file, the following prompt displays to the pharmacist/user:

"NO ALLERGY ASSESSMENT exists for this patient! Would you like to enter one now?"

- If the pharmacist/user enters 'YES,' he/she is prompted to enter the allergy information.
- If the pharmacist/user enters 'NO,' a pharmacist intervention is created, with a type of 'NO ALLERGY ASSESSMENT.' The pharmacist/user is then prompted for Provider and Recommendation information.

**Note:** If the selected patient is Sensitive, Discharged, both Sensitive and Discharged, or Deceased, there are variations in the process and in the prompts that display to the pharmacist/user.

#### Example: Pharmacist Answers 'Yes' and Enters Allergy Information

```
Now checking the National Drug File - Generic Names (#50.6)

Now checking the National Drug File - Trade Names (#50.67)

Now checking the INGREDIENTS (#50.416) file for matches...

...OK? Yes// Y (Yes)

LATEX OK? Yes// (Yes)
```

#### Example: Pharmacist Answers 'No' and Intervention is Created

```
Select PATIENT: PSJPATIENT1, ONE
NO ALLERGY ASSESSMENT exists for this patient!
Would you like to enter one now? No// N (No)
Now creating Pharmacy Intervention
PROVIDER:
     Select one of the following:
        1 UNABLE TO ASSESS
                  OTHER
RECOMMENDATION: ^
See 'Pharmacy Intervention Menu' if you want to delete this
intervention or for more options.
Press Return to continue...
1) Unit Dose Orders
2) IV Orders
Select Package(s) (1-2): 1-2
Select by GROUP (G), WARD (W), CLINIC (C), or PATIENT (P): GROUP <Enter>
Select by WARD GROUP (W) or CLINIC GROUP (C): WARD <Enter>
Select WARD GROUP: SOUTH WING <Enter>
PHARMACY
           HOME
...a few moments, please.....
```

```
ORDERS NOT VERIFIED BY A PHARMACIST - 1 EAST

No. TEAM PATIENT

1 TEAM A PSJPATIENT1,ONE (0001)
2 TEAM A PSJPATIENT2,TWO (0002)
3 TEAM B PSJPATIENT3,THREE (0003)
4 TEAM B PSJPATIENT4,FOUR (0004)

Select 1 - 4:

ORDERS NOT VERIFIED BY A PHARMACIST - 2 EAST

No. TEAM PATIENT

1 Not Found PSJPATIENT7,SEVEN (0007)
2 Not Found PSJPATIENT8,EIGHT (0008)
3 Not Found PSJPATIENT9,NINE (0009)
```

Select 1 - 3: 1

Do you want to print a profile for the patient? NO// YES <Enter>

SHORT, LONG, or NO Profile? SHORT// <Enter> SHORT

The next example shows the *Ward Group Sort* option ^OTHER that lists patients for whom orders are available for processing.

#### **Example: Ward Group Sort option ^OTHER**

```
1) Unit Dose Orders
2) IV Orders

Select Package(s) (1-2): 1-2

Select by GROUP (G), WARD (W), CLINIC (C), or PATIENT (P): GROUP <Enter>

Select by WARD GROUP (W) or CLINIC GROUP (C): WARD <Enter>

Select WARD GROUP: ^OTHER <Enter>

ORDERS NOT VERIFIED BY A PHARMACIST - ^OTHER

No. TEAM PATIENT

1 Not Found PSJPATIENT10, TEN (0010)
2 Not Found PSJPATIENT12, TWELVE (0012)
3 Not Found PSJPATIENT15, FIFTEN (0015)
4 Not Found PSJPATIENT20, TWENTY (0020)

Select 1 - 4: 1

Do you want to print a profile for the patient? NO// YES <Enter>

SHORT, LONG, or NO Profile? SHORT// <Enter>
```

#### **Example: After selecting a patient:**

```
INPATIENT MEDICATIONS 03/05/10 13:56
             VAMC: CAMP MASTER (500)
EIGHT, INPATIENT Ward: 7A GEN MED PID: 666-00-0808 Room-Bed: 726-B DOB: 03/09/45 (64)
                                    Ht(cm): ____(__
                                    Wt(kg):
                                   Admitted: 01/05/09
  Sex: MALE
  Dx: stress
 CrCL: <Not Found>
                                   BSA (m2): ___
Allergies: No Allergy Assessment
          in 0.9% SODIUM CHLORIDE 100 ML QID
 1 MULTIVITAMINS 2 ML
Give: 1GM/1VIAL IVPB 3ID
View ORDERS (1-2):
```

#### **Example: After selection, an order (if selected):**

```
Patient: EIGHT,INPATIENT

*(1) Additives: Order number: 1 Type: PIGGYBACK
MULTIVITAMINS 2 ML

(2) Solutions:
0.9% SODIUM CHLORIDE 100 ML
Duration: *(4) Start: 02/25/10 18:51

(3) Infusion Rate: INFUSE OVER 125 MINUTES
```

```
*(5) Med Route: IV
                                                     Stop: 03/27/10 23:59
                                                Last Fill: 02/25/10 19:03
         Schedule: QID
*(7)
(8)
      Admin Times: 09-13-17-21
                                                  Quantity: 1
        Provider: PROVIDER, ONE [w]
*(9)
                                                Cum. Doses: 1
*(10)Orderable Item: MULTIVITAMINS INJ
Instructions: MULTIVITAMIN INJ (11) Other Print:
 (12) Remarks:
       IV Room: ALBANY IV ROOM
      Entry By: NURSE, EIGHTEEN
                                                Entry Date: 02/25/10 18:51
Enter RETURN to continue or '^' to exit:
Select profile type for order processing.
SHORT, LONG, or NO Profile? SHORT// SHORT
```

After selecting a patient or an order, a profile prompt is displayed asking the pharmacist to choose a profile for the patient. The pharmacist can choose a short, long, or no profile. If **NO** profile is chosen, the orders for the patient selected will be displayed, for finishing or verification, by login date with the earliest date showing first. When a Unit Dose order has a STAT priority, this order will always be displayed first in the order view and will be displayed in blinking reverse video. If a profile is chosen, the orders will be selected from this list for processing (any order may be selected). The following example displays a short profile.

#### **Example: Short Profile**

```
Non-Verified/Pending Orders Feb 28, 2002@13:41:21 Page: 1 of
  PID: 000-00-1001 POOP PAGE 1 EAST
PSJPATIENT1, ONE
  PID: 000-00-1001 Room-Bed: B-12

DOB: 08/18/20 (81)

Sex: MALE

Dx: TESTING Last
                                          Ht(cm): _
                                         Wt(kg):
                                       Admitted: 05/03/00
                                 Last transferred: ******
 CrCL: <Not Found>
                                        BSA (m2): _
 ----ACTIVE----
      HEPARIN 10000 UNITS
                                           C 02/27 02/27 E
      in 5% DEXTROSE 1000 ML 125 ml/hr
    HEPARIN INJ, SOLN
                                           O 02/27 02/27 E
       Give: 1000UNT/1ML IV NOW
      MORPHINE SULFATE 250 MG
                                            O 02/27 02/27 E
      in DEXTROSE 5% 250 ML STAT
      MULTIVITAMIN INJ 10 ML
                                           O 02/27 02/27 E
      in 5% DEXTROSE 1000 ML 125 ml/hr
        Enter ?? for more actions
PI Patient Information
                                SO Select Order
                               NO New Order Entry
PU Patient Record Update
Select Action: Next Screen// <Enter> NEXT SCREEN
-----report continues-----
```

(This page included for two-sided copying.)

#### **Example: Short Profile (continued)**

```
Non-Verified/Pending Orders Feb 28, 2002@13:42:56 Page: 2 of
  JPATIENT1,ONE Ward: 1 EAST
PID: 000-00-1001 Room-Bed: B-12
PSTPATTENT1.ONE
                                       Ht(cm): ____(__
  DOB: 08/18/20 (81)
                                        Wt(kg):
  Sex: MALE
                                      Admitted: 05/03/00
                               Last transferred: ******
  Dx: TESTING
 CrCL: <Not Found>
                                       BSA (m2): _
   5 THEOPHYLLINE TAB, SA
       Give: 500MG PO STAT
                                      O 02/27 02/27 E
    WARFARIN TAB
                                       O 02/27 02/27 E
  6
       Give: 2 MG PO NOW
    WARFARIN TAB
                                      O 02/27 02/27 E
       Give: 2 MG PO NOW
      WARFARIN TAB
                                       O 02/28 02/28 E
       Give: 4 MG PO NOW
                      SO Select Order
       Enter ?? for more actions
PI Patient Information
                              NO New Order Entry
PU Patient Record Update
Select Action: Next Screen// <Enter> NEXT SCREEN
Non-Verified/Pending Orders Feb 28, 2002@13:43:11 Page: 3 of 3
  JPATIENT1,ONE Ward: 1 EAST
PID: 000-00-1001 Room-Bed: B-12
DOB: 08/18/20 (81)
Sex: MALE
PSJPATIENT1,ONE
                                       Ht(cm): ____(____(kg): ____(_____(
                                     Admitted: 05/03/00
  Sex: MALE
  Dx: TESTING
                               Last transferred: ******
 CrCL: <Not Found>
                                      BSA (m2): _
     ? **** **** N
  9 CEFTAZIDIME 1000 MG
      in 5% DEXTROSE 100 ML Q12H
    HALOPERIDOL TAB
 1.0
                                       C 10/31 01/29 N
      Give: 10MG PO QID
 11 WARFARIN TAB
                                       C 11/01 01/29 N
      Give: 5MG PO QDAILY-WARF
 ? **** **** P
 12 POTASSIUM CHLORIDE 40 MEO
     in DEXTROSE 5% IN N. SALINE 1000 ML 125
        ml/hr
       Enter ?? for more actions
                               SO Select Order
PI Patient Information
PU Patient Record Update
                               NO New Order Entry
Select Action: Quit//
```

The pharmacist can enter a Patient Action at the "Select Action: Quit//" prompt in the Action Area of the screen or choose a specific order or orders.

When the pharmacist holds the PSJ RPHARM key, it will be possible to take any available actions on selected Unit Dose or IV orders.

# **4.1.3. Inpatient Order Entry** [PSJ OE]

The *Inpatient Order Entry* [PSJ OE] option allows the pharmacist to create, edit, renew, hold, and discontinue Unit Dose and IV orders, as well as put existing IV orders on call for any patient, while remaining in the Unit Dose Medications module.

The *Inpatient Order Entry* [PSJ OE] option also allows for processing of clinic orders. New clinic orders cannot be created. Clinic orders are displayed separately from non-clinic orders.

When the user accesses the *Inpatient Order Entry* option from the Unit Dose Medications module for the first time within a session, a prompt is displayed to select the IV room in which to enter orders. When only one active IV room exists, the system will automatically select that IV room. The user is then given the label and report devices defined for the IV room chosen. If no devices have been defined, the user will be given the opportunity to choose them. If this option is exited and then re-entered within the same session, the current label and report devices are shown. The following example shows the option re-entered during the same session.

## **Example: Inpatient Order Entry**

```
Select Unit Dose Medications Option: IOE Inpatient Order Entry

You are signed on under the BIRMINGHAM ISC IV ROOM

Current IV LABEL device is: NT TELNET TERMINAL

Current IV REPORT device is: NT TELNET TERMINAL

Select PATIENT: PSJPATIENT1
```

At the "Select PATIENT:" prompt, the user can enter the patient's name or enter the first letter of the patient's last name and the last four digits of the patient's social security number (e.g., P0001).

Before the Patient Information screen displays, if the patient selected has no allergy assessment on file, the following prompt displays to the pharmacist/user:

"NO ALLERGY ASSESSMENT exists for this patient! Would you like to enter one now?"

- If the pharmacist/user enters 'YES,' he/she is prompted to enter the allergy information.
- If the pharmacist/user enters 'NO,' a pharmacist intervention is created, with a type of 'NO ALLERGY ASSESSMENT.' The pharmacist/user is then prompted for Provider and Recommendation information.

**Note:** If the selected patient is Sensitive, Discharged, both Sensitive and Discharged, or Deceased, there are variations in the Order Entry process and in the prompts that display to the pharmacist/user.

## Example: Pharmacist Answers 'Yes' and Enters Allergy Information

#### Example: Pharmacist Answers 'No' and Intervention is Created

```
Select PATIENT: PSJPATIENT1, ONE

NO ALLERGY ASSESSMENT exists for this patient!

Would you like to enter one now? No// N (No)

Now creating Pharmacy Intervention

PROVIDER:

Select one of the following:

1 UNABLE TO ASSESS
2 OTHER

RECOMMENDATION: ^

See 'Pharmacy Intervention Menu' if you want to delete this intervention or for more options.

Press Return to continue...
```

## The Patient Information Screen is displayed:

**Example: Patient Information Screen** 

```
Patient Information Screen

Patient Information Oct 20, 2010@11:46:54 Page: 1 of 1

PSOPATIENT, TWO Ward: W5BI A

PID: 666-66-0968 Room-Bed: Ht(cm): _____ (_____)

DOB: 01/06/47 (63) Wt(kg): _____ (_____)

Sex: FEMALE Admitted: 10/14/09
  Dx: CHEST PAIN

CrCL: <Not Found>

Admitted: 10/14/09

Last transferred: ********

BSA /m2):
Allergies - Verified: ASPIRIN
          Non-Verified:
                     Remote:
    Adverse Reactions:
 Inpatient Narrative:
Outpatient Narrative:
              Enter ?? for more actions
PU Patient Record Update NO New Order Entry
DA Detailed Allergy/ADR List IN Intervention Menu
VP View Profile
Select Action: Quit//
```

The pharmacist can now enter a Patient Action at the "Select Action: View Profile//" prompt in the Action Area of the screen.

#### 4.1.4. Patient Actions

The Patient Actions are the actions available in the Action Area of the List Manager Screen. These actions pertain to the patient information and include editing, viewing, and new order entry.

# 4.1.4.1. Patient Record Update

The Patient Record Update action allows editing of the Inpatient Narrative and the Patient's Default Stop Date and Time for Unit Dose Order entry.

**Example: Patient Record Update** 

```
Patient Information
                             Sep 12, 2000 14:39:07
                                                               Page: 1 of 1
                               Ward: 1 EAST
PSJPATIENT1.ONE
   PID: 000-00-0001
                                                    Ht(cm): _
                             Room-Bed: B-12
   DOB: 08/18/20 (80)
                                                   Wt(kg): _
   Sex: MALE
                                                  Admitted: 05/03/00
   Dx: TESTING
                                         Last transferred: ******
Allergies/Reactions: No Allergy Assessment
Remote:
Adverse Reactions:
Inpatient Narrative: INP NARR ...
Outpatient Narrative:
          Enter ?? for more actions
Enter ?? for more actions
PU Patient Record Update
NO New Order Entry
No Detailed Allergy/ADP List
No Intervention Me
DA Detailed Allergy/ADR List
                                        IN Intervention Menu
VP View Profile
Select Action: View Profile// PU
INPATIENT NARRATIVE: INP NARR...// Narrative for Patient PSJPATIENT1
UD DEFAULT STOP DATE/TIME: SEP 21,2000@24:00//
```

The "INPATIENT NARRATIVE: INP NARR.../" prompt allows the pharmacist to enter information in a free text format, up to 250 characters.

The "UD DEFAULT STOP DATE/TIME:" prompt is the date and time entry to be used as the default value for the STOP DATE/TIME of the Unit Dose orders during order entry and renewal processes. This value is used only if the corresponding ward parameter is enabled. The order entry and renewal processes will sometimes change this date and time.

**Note**: If the Unit Dose order, being finished by the pharmacist, is received from CPRS and has a duration assigned, the UD DEFAULT STOP DATE/TIME is displayed as the Calc Stop Date/Time.

When the SAME STOP DATE ON ALL ORDERS parameter is set to Yes, the module will assign the same default stop date for each patient. This date is initially set when the first order is entered for the patient, and can change when an order for the patient is renewed. This date is shown as the default value for the stop date of each of the orders entered for the patient.



Note: If this parameter is not enabled, the user can still edit a patient's default stop date. Unless the parameter is enabled, the default stop date will not be seen or used by the module.

## Examples of Valid Dates and Times:

- JAN 20 1957 or 20 JAN 57 or 1/20/57 or 012057
- T (for TODAY), T+1 (for TOMORROW), T+2, T+7, etc.
- T-1 (for YESTERDAY), T-3W (for 3 WEEKS AGO), etc.
- If the year is omitted, the computer uses CURRENT YEAR. Two-digit year assumes no more than 20 years in the future, or 80 years in the past.
- If only the time is entered, the current date is assumed.
- Follow the date with a time, such as JAN 20@10, T@10AM, 10:30, etc.
- The pharmacist may enter a time, such as NOON, MIDNIGHT, or NOW.
- The pharmacist may enter NOW+3' (for current date and time Plus 3 minutes \*Note--the Apostrophe following the number of minutes)
- Time is REQUIRED in this response.

# 4.1.4.2. New Order Entry

The New Order Entry action allows the pharmacist to enter new Unit Dose or IV orders for the patient, depending upon the order option selected (*Order Entry*, *Non-Verified/Pending Orders*, or *Inpatient Order Entry*). Only one user is able to enter new orders on a selected patient due to the patient lock within the VistA applications. This minimizes the chance of duplicate orders.

For Unit Dose order entry, a response must be entered at the "Select DRUG:" prompt. The pharmacist can select a particular drug or enter a pre-defined order set.

Depending on the entry in the "Order Entry Process:" prompt in the *Inpatient User Parameters Edit* option, the pharmacist will enter a regular or abbreviated order entry process. The abbreviated order entry process requires entry into fewer fields than regular order entry. Beside each of the prompts listed below, in parentheses, will be the word regular, for regular order entry and/or abbreviated, for abbreviated order entry.

## • "Select DRUG:" (Regular and Abbreviated)

Pharmacists select Unit Dose medications directly from the DRUG file. The Orderable Item for the selected drug will automatically be added to the order, and all Dispense Drugs entered for the order must be linked to that Orderable Item. If the Orderable Item is edited, data in the DOSAGE ORDERED field and the DISPENSE DRUG field will be deleted. If multiple Dispense Drugs are needed in an order, they may be entered by selecting the DISPENSE DRUG field from the edit list before accepting the new order. After Dispense Drugs are selected and the order is accepted, they will be checked against the patient's current medications for duplicate therapy, drug-drug/drug-allergy interactions, and the three CPRS order checks that are new. (See Section 4.3 Order Checks for more information.)



**Note**: No special order checks are performed for specific drugs (e.g., Clozapine). Orders for Clozapine or similar special medications entered through Inpatient Medications will not yield the same results that currently occur when the same order is entered through Outpatient Pharmacy (including eligibility checks and national rollup to National Clozapine Coordinating Center (NCCC) package). Any patients requiring special monitoring should also have an order entered through Outpatient Pharmacy at this time

The pharmacist can enter an order set at this prompt. An order set is a group of pre-written orders. The maximum number of orders is unlimited. Order sets are created and edited using the *Order Set Enter/Edit* option found under the *Supervisor's Menu*.

Order sets are used to expedite order entry for drugs that are dispensed to all patients in certain medical practices or for certain procedures. Order sets are designed to be used when a recognized pattern for the administration of drugs can be identified. For example:

- A pre-operative series of drugs administered to all patients undergoing a certain surgical procedure.
- A certain series of drugs to be dispensed to all patients prior to undergoing a particular radiographic procedure.
- A certain group of drugs, prescribed by a physician for all patients, that is used for treatment on a certain medical ailment or emergency.

Order sets allow rapid entering of this repetitive information, expediting the whole order entry process. Experienced users might want to set up most of their common orders as order sets.

Order set entry begins like other types of order entry. At the "Select DRUG:" prompt, **S.NAME** should be entered. The **NAME** represents the name of a predefined order set. The characters **S.** tell the software that this will not be a single new order entry for a single drug, but a set of orders for multiple drugs. The **S.** is a required prefix to the name of the order set. When the user types the characters **S.?**, a list of the names of the order sets that are currently available will be displayed. If **S.** (**Spacebar**> and **Enter>**) is typed, the previous order set is entered.

After the entry of the order set, the software will prompt for the Provider's name and Nature of Order. After entry of this information, the first order of the set will be entered automatically. The options available are different depending on the type of order entry process that is enabled—regular, abbreviated, or ward. If regular or abbreviated order entry is enabled, the user will be shown one order at a time, all fields for each order of the order set and then the "Select Item(s): Next Screen//" prompt. The user can then choose to take an action on the order. Once an action is taken or bypassed, the next order of the order set will automatically be entered. After entry of all the orders in the order set, the software will prompt for more orders for the patient. At this point, the user can proceed exactly as in new order entry, and respond accordingly. When a drug is chosen, if an active drug text entry for the Dispense Drug and/or Orderable Item linked to this drug exists, then the prompt, "Restriction/Guideline(s) exist. Display?:" will be displayed along with the corresponding defaults. The drug text indicator will be <DIN> and will be displayed on the right hand corner on the same line as the Orderable Item. This indicator will be highlighted.

If the Dispense Drug or Orderable Item has a non-formulary status, this status will be displayed on the screen as "\*N/F\*" beside the Dispense Drug or Orderable Item.

## **Overrides/Interventions (OCI):**

When the OCI indicator displays on the Order Detail screen, it indicates there are associated CPRS Provider Overrides and/or Pharmacist Interventions for this order. The Overrides/Interventions **<OCI>** will display on the same line as the Orderable Item field, to the left of the drug text indicator **<DIN>** (if it exists).

```
*(1)Orderable Item: METRONIDAZOLE TAB
                                                                 <OCI><DIN>
     Instructions: 250MG
*(2)Dosage Ordered: 250MG
                                                  (3)Start: 07/11/11 15:33
        Duration:
                                          REQUESTED START: 07/11/11 16:00
       Med Route: ORAL
                                            (5) Stop: 07/25/11 15:33
 (6) Schedule Type: CONTINUOUS
*(8) Schedule: Q36H
(9) Admin Times:
*(10)
      Provider: PSJPROVIDER,ONE[es]
 (11) Special Instructions:
 (12) Dispense Drug
                                                 U/D
                                                           Inactive Date
     METRONIDAZOLE 250MG TAB
                                                 1
     Enter ?? for more actions
        Enter ?? for more actions
                                   AC ACCEPT
ED Edit
Select Item(s): Next Screen// AC ACCEPT
```

If the OCI indicator displays on the Order Detail screen, the user can type "OCI" to display the current CPRS Provider Overrides and/or Pharmacist Interventions associated with the order, as well as any historical overrides and interventions, if applicable.

## • "DOSAGE ORDERED:" (Regular and Abbreviated)

To allow pharmacy greater control over the order display shown for Unit Dose orders on profiles, labels, MARs, etc., the DOSAGE ORDERED field is not required if only one Dispense Drug exists in the order. If more than one Dispense Drug exists for the order, then this field is required.

When a Dispense Drug is selected, the selection list/default will be displayed based on the Possible Dosages and Local Possible Dosages.

#### **Example: Dispense Drug with Possible Dosages**

```
Select DRUG: BACLOFEN 10MG TABS MS200
...OK? Yes// <Enter> (Yes)

Now Processing Enhanced Order Checks! Please wait...

Press Return to continue...

Available Dosage(s)

1. 10MG
2. 20MG

Select from list of Available Dosages or Enter Free Text Dose: 1 10MG

You entered 10MG is this correct? Yes// <Enter>
```

All Local Possible Dosages will be displayed within the selection list/default.

## **Example: Dispense Drug with Local Possible Dosages**

```
Select DRUG: GENTAMICIN CREAM 15GM DE101 DERM CLINIC ONLY
...OK? Yes// <Enter> (Yes)

Now Processing Enhanced Order Checks! Please wait...

Press Return to continue...

Available Dosage(s)

1. SMALL AMOUNT
2. THIN FILM

Select from list of Available Dosages or Enter Free Text Dose: 2 THIN FILM

You entered THIN FILM is this correct? Yes// <Enter>
```

**Note:** If an order contains multiple Dispense Drugs, Dosage Ordered should contain the total dosage of the medication to be administered.

(This page included for two-sided copying.)

The user has the flexibility of how to display the order view on the screen. When the user has chosen the drug and when no Dosage Ordered is defined for an order, the order will be displayed as:

#### **Example: Order View Information when Dosage Ordered is not Defined**

```
DISPENSE DRUG NAME
Give: UNITS PER DOSE MEDICATION ROUTE SCHEDULE
```

When the user has chosen the drug and Dosage Ordered <u>is</u> defined for the order, it will be displayed as:

#### **Example: Order View Information when Dosage Ordered is Defined**

```
ORDERABLE ITEM NAME DOSE FORM
Give: DOSAGE ORDERED MEDICATION ROUTE SCHEDULE
```

The DOSAGE ORDERED and the UNITS PER DOSE fields are modified to perform the following functionality:

- Entering a new backdoor order:
  - 1. If the Dosage Ordered entered is selected from the Possible Dosages or the Local Possible Dosages, the user will not be prompted for the Units Per Dose. Either the BCMA Units Per Dose or the Dispense Units Per Dose, defined under the Dispense Drug, will be used as the default for the Units Per Dose.
  - If a free text dose is entered for the Dosage Order, the user will be prompted for the Units Per Dose. A warning message will display when the entered Units Per Dose does not seem to be compatible with the Dosage Ordered. The user will continue with the next prompt.
- Finishing a pending order:
  - 1. If the Dosage Ordered was selected from the Possible Dosages or the Local Possible Dosages, either the BCMA Units Per Dose or the Dispense Units Per Dose, defined under the Dispense Drug, will be used as the default for the Units Per Dose.
  - 2. If a free text dose was entered for the pending order, the UNITS PER DOSE field will default to 1. A warning message will display when the Units Per Dose does not seem to be compatible with the Dosage Ordered when the user is finishing/verifying the order.
- Editing an order:
  - 1. Any time the DOSAGE ORDERED or the UNITS PER DOSE field is edited, a check will be performed and a warning message will display when the Units Per Dose does not seem to be compatible with the Dosage Ordered. Neither field will be automatically updated.



**Note:** There will be no Dosage Ordered check against the Units Per Dose if a Local Possible Dosage is selected.

# • "UNITS PER DOSE:" (Regular)

This is the number of units (tablets, capsules, etc.) of the Dispense Drug selected to be given when the order is administered.

When a selection is made from the dosage list provided at the "DOSAGE ORDERED:" prompt, then this "UNITS PER DOSE:" prompt will not be displayed unless the selection list/default contains Local Possible Dosages. If a numeric dosage is entered at the "DOSAGE ORDERED:" prompt, but not from the selection list, then the default for "UNITS PER DOSE:" will be calculated as follows: DOSAGE ORDERED/STRENGTH = UNITS PER DOSE and will not be displayed.

If free text or no value is entered at the "DOSAGE ORDERED:" prompt, the "UNITS PER DOSE:" prompt will be displayed. When the user presses **Enter**> past the "UNITS PER DOSE:" prompt, without entering a value, a "1" will be stored. A warning message will be generated when free text is entered at the "DOSAGE ORDERED:" prompt and no value or an incorrect value is entered at the "UNITS PER DOSE:" prompt.

# • "MED ROUTE:" (Regular and Abbreviated)

Inpatient Medications uses the medication route provided by CPRS as the default when finishing an IV order, and transmits any updates to an order's medication route to CPRS.

Inpatient Medications determines the default medication route for a new order entered through Inpatient Medications, and sends the full Medication Route name for display on the BCMA VDL.

This is the administration route to be used for the order. If a Medication Route is identified for the selected Orderable Item, it will be used as the default for the order. Inpatient Medications applies the Medication Route provided by CPRS as the default when finishing an IV order.

- If no medication route is specified, Inpatient Medications will use the Medication Route provided by CPRS as the default when finishing an IV order.
- If updates are made to the medication route, Inpatient Medications will transmit any updates to an order's Medication Route to CPRS.
- Inpatient Medications determines the default Medication Route for a new order.
- Inpatient Medications sends the full Medication Route name for display on the BCMA VDL

# • Sequence of Schedule Type and Schedule Prompts

Prior to PSJ\*5\*113, the order of the prompts in Inpatient Medications order entry was Schedule Type followed by Schedule. The sequence of the prompts was changed so that the Schedule prompt falls before the Schedule Type prompt.

• Schedule Validation Requirement One

When a schedule is selected at the Schedule Field, the system shall default the Schedule Type for the schedule entered from the Administration Schedule File into the order.

Schedule Validation Requirement Two

If the user changes the schedule, a warning message will be generated stating that the administration times and the schedule type for the order will be changed to reflect the defaults for the new schedule selected. The warning message: "This change in schedule also changes the ADMIN TIMES and SCHEDULE TYPE of this order" shall appear.

• Schedule Validation Check Three

If the schedule type is changed from Continuous to PRN during an edit, the system shall automatically remove any administration times that were associated with the schedule so that the order will not include administration times.

## • "SCHEDULE:" (Regular and Abbreviated)

This defines the frequency the order is to be administered. Schedules must be selected from the ADMINISTRATION SCHEDULE file, with the following exceptions:

- Schedule containing PRN: (Ex. TID PC PRN). If the schedule contains PRN, the base schedule must be in the ADMINISTRATION SCHEDULE file.
- Day of week schedules (Ex. MO-FR or MO-FR@0900)
- Admin time only schedules (Ex. 09-13)

While entering a new order, if a Schedule is defined for the selected Orderable Item, that Schedule is displayed as the default for the order.



**Note**: Order entry will permit the entry of a Day-of-Week schedule in the following format: days@schedule name (e.g. MO-WE-FR@BID, TU@Q6H).



**Note:** Inpatient Medications will translate a Day of Week schedule into appropriate administration times. For example: "MO-WE-FR@BID" is translated to "MO-WE-FR@10-22". The schedule after the "@" will be a valid schedule from the ADMINISTRATION SCHEDULE file (#51.1).

## • "SCHEDULE TYPE:" (Regular)

This defines the type of schedule to be used when administering the order. If the Schedule Type entered is One-time, the ward parameter, DAYS UNTIL STOP FOR ONE-TIME, is accessed to determine the stop date. When the ward parameter is not available, the system parameter, DAYS UNTIL STOP FOR ONE-TIME, will be used to determine the stop date. When neither parameter has been set, one-time orders will use the ward parameter, DAYS UNTIL STOP DATE/TIME, to determine the stop date instead of the start and stop date being equal. When a new order is entered or an order entered through CPRS is finished by pharmacy, the default Schedule Type is determined as described below:

- If no Schedule Type has been found and a Schedule Type is defined for the selected Orderable Item, that Schedule Type is used for the order.
- If no Schedule Type has been found and the schedule contains PRN, the Schedule Type is PRN.
- Schedules meant to cause orders to display as ON CALL in BCMA must be defined in the ADMINISTRATION SCHEDULE (#51.1) file with a schedule type equal to "ON CALL."
- For all others, the Schedule Type is CONTINUOUS.



**Note:** During backdoor order entry, the Schedule Type entered is used unless the schedule is considered a ONE-TIME schedule. If so, the Schedule Type is changed to ONE TIME.

## • "ADMINISTRATION TIME:" (Regular)

This defines the time(s) of day the order is to be given. Administration times must be entered in a two or four digit format. If multiple administration times are needed, they must be separated by a dash (e.g., 09-13 or 0900-1300). This field must be left blank for odd schedules, e.g., Q16H. If the schedule for the order contains "PRN", all Administration Times for the order will be ignored. In new order entry, the default Administration Times are determined as described below:

- If Administration Times are defined for the selected Orderable Item, they will be shown as the default for the order.
- If Administration Times are defined in the INPATIENT WARD PARAMETERS file for the patient's ward and the order's schedule, they will be shown as the default for the order.
- If Administration Times are defined for the Schedule, they will be shown as the default for the order.

## • Order Validation Checks:

The following order validation checks will apply to Unit Dose orders and to intermittent IV orders.

**Note:** IV orders do not have Schedule Type.

#### • Order Validation Check One

For intermittent IV orders, references to an order's Schedule Type will refer to either the TYPE OF SCHEDULE from the Administration Schedule file (#51.1), or PRN for schedule names in PRN format, or CONTINUOUS for schedule names in Day of Week format.

## • Order Validation Check Two

The system shall use the schedule type of the schedule from the Administration Schedule file independent of the schedule name when processing an order to determine if administration times are required for a particular order.

## • Order Validation Check Three

If an order has the Schedule Type of Continuous, the Schedule entered is NOT in Day of Week (Ex. MO-FR) or PRN (Ex. TID PC PRN) format, and the frequency associated with the schedule is one day (1440 minutes) or less, the system will not allow the number of administration times associated with the order to be greater than the number of administration times calculated for that frequency. The system will allow for the number of administration times to be LESS than the calculated administration times for that frequency but not less than one administration time. (For example, an order with a schedule of BID is associated with a frequency of 720 minutes. The frequency is divided into 1440 minutes (24 hours) and the resulting calculated administration time is two. For this order, the number of administration times allowed may be no greater than two, but no less than one. Similarly, a schedule frequency of 360 minutes must have at least one administration time but cannot exceed four administration times.)

If an order has the Schedule Type of Continuous, the Schedule entered is NOT in Day of Week (Ex. MO-FR) or PRN (Ex. TID PC PRN) format, and the frequency associated with the schedule is **greater than one day** (1440 minutes) and evenly divisible by 1440, only one administration time is permitted. (For example, an order with a schedule frequency of 2880 minutes must have ONLY one administration time. If the frequency is greater than 1440 minutes and not evenly divisible by 1440, no administration times will be permitted.)

The system shall present warning/error messages to the user if the number of administration times is less than or greater than the maximum admin times calculated for the schedule or if no administration times are entered. If the number of administration times entered is less than the maximum admin times calculated for the schedule, the warning message: "The number of admin times entered is fewer than indicated by the schedule." shall appear. In this case, the user will be allowed to continue after the warning. If the number of administration times entered is greater than the maximum admin times calculated for the schedule, the error message: "The number of admin times entered is greater than indicated by the schedule." shall appear. In this case, the user will not be allowed to continue after the warning. If no admin times are entered, the error message: "This order requires at least one administration time." shall appear. The user will not be allowed to accept the order until at least one admin time is entered.

#### Order Validation Check Four

If an order has a Schedule Type of Continuous and is an Odd Schedule {a schedule whose frequency is not evenly divisible by or into 1440 minutes (1 day)}, the system shall prevent the entry of administration times. For example, Q5H, Q17H – these are not evenly divisible by 1440. In these cases, the system shall prevent access to the administration times field. No warning message is presented.

#### • Order Validation Check Five

If an order has a Schedule Type of Continuous with a non-odd frequency of greater than one day, (1440 minutes) the system shall prevent more than one administration time, for example, schedules of Q72H, Q3Day, and Q5Day.

If the number of administration times entered exceeds one, the error message: "This order requires one admin time" shall appear. If no administration times are entered, the error message: "This order requires at least one administration time." shall appear. The user will not be allowed to accept the order until at least one admin time is entered.

#### Order Validation Check Six

If an order has a Schedule Type of One Time, or if an order is entered with a schedule that is defined in the schedule file as One Time, the system shall prevent the user from entering more than one administration time.

If more than one administration time is entered, the error message: "This is a One Time Order - only one administration time is permitted." shall appear. No administration times are required.

#### Order Validation Check Seven

For an order with a Schedule Type of Continuous where no doses/administration times are scheduled between the order's Start Date/Time and the Stop Date/Time, the system shall present a warning message to the user and not allow the order to be accepted or verified until the Start/Stop Date Times, schedule, and/or administration times are adjusted so that at least one dose is scheduled to be given.

If the stop time will result in no administration time between the start time and stop time, the error message: "There must be an admin time that falls between the Start Date/Time and Stop Date/Time." shall appear.

# • "SPECIAL INSTRUCTIONS:" (Regular and Abbreviated)

These are the Special Instructions (using abbreviations whenever possible) needed for the administration of this order. This field allows unlimited characters. For new order entry, when Special Instructions are added, the user is prompted whether to flag this field for display in a BCMA message box. Should the pharmacist choose to copy and flag these comments for display in a BCMA message box on the Virtual Due List (VDL), an exclamation mark "!" will appear in the order next to this field.

The following menu choices regarding copying of provider comments are available:

- Y Yes (copy) This will copy Provider Comments into the Special Instructions field.
- N No (don't copy) This will bypass copying Provider Comments
- ! Copy and flag for display in a BCMA Message Box This will copy Provider Comments into the Special Instructions field and flag for display in a BCMA Message Box
- E Copy and Edit This will copy Provider Comments into the Special Instructions field and open in a word processing window for editing.

#### **Example: Special Instructions**

```
PROVIDER COMMENTS:
This text is Provider Comments.
    Select one of the following:
                 Yes (copy)
                 No (don't copy)
                 Copy and flag for display in a BCMA Message Box
                 Copy and Edit
Copy the Provider Comments into Special Instructions (Yes/No/!/E): e Copy and Edit
SPECIAL INSTRUCTIONS:
This text is Provider Comments.
 EDIT? NO// y YES
==[ WRAP ]==[ INSERT ]======< SPECIAL INSTRUCTIONS >=====[ <PF1>H=Help ]====
For Low Magnesium***Magnesium <2.4 give 11gm; Mag <2.2 give 2 gm: mag < 2
give 3 gm; Mag < 1.8 give 2 x 2gm** Then Recheck Magnesium
Would you like to flag the Special Instructions field for display in a BCMA
Message box?
    Select one of the following:
                 Yes
Flag the Special Instructions (Yes/No):
```

**Note:** For "DONE" Orders (CPRS Med Order) <u>only</u>, the Provider Comments are automatically placed in the Special Instructions. If the Provider Comments are greater than 180 characters, Special Instructions will display "REFERENCE PROVIDER COMMENTS IN CPRS FOR INSTRUCTIONS."

**Note:** The up arrow character "^" is not allowed in Special Instructions. If detected, the following prompts appear:

# Example: Prompts when "A" is detected in Special Instructions

## "START DATE/TIME:" (Regular and Abbreviated)

This is the date and time the order is to begin. For Inpatient Medications orders, the Start Date/Time is initially assigned to the CLOSEST ADMINISTRATION TIME, NEXT ADMINISTRATION TIME or NOW (which is the login date/time of the order), depending on the value of the DEFAULT START DATE CALCULATION field in the INPATIENT WARD PARAMETERS file. Start Date/Time may not be entered prior to 7 days from the order's Login Date.

# • "STOP DATE/TIME:" (Regular)

This is the date and time the order will automatically expire. The system calculates the default Stop Date/Time for order administration based on the STOP TIME FOR ORDER site parameter.

The default date shown is the least of (1) the <IV TYPE> GOOD FOR HOW MANY DAYS site parameter (where <IV TYPE> is LVPs, PBs, etc.), (2) the NUMBER OF DAYS FOR IV ORDER field (found in the IV ADDITIVES file) for all additives in this order, (3) the DAY (nD) or DOSE (nL) LIMIT field (found in the PHARMACY ORDERABLE ITEM file) for the orderable item associated with this order or (4) the duration received from CPRS (if applicable). The Site Manager or Application Coordinator can change any field except duration.

For a one-time order, the ward parameter, DAYS UNTIL STOP FOR ONE-TIME, is accessed. When this parameter is not available, the system parameter, DAYS UNTIL STOP FOR ONE-TIME, will be used to determine the stop date. When neither parameter has been set, the ward parameter, DAYS UNTIL STOP DATE/TIME, will be used instead of the start and stop date being equal.

# • "PROVIDER:" (Regular and Abbreviated)

This identifies the provider who authorized the order. Only users identified as active Providers, who are authorized to write medication orders, may be selected.

# • "SELF MED:" (Regular and Abbreviated)

Identifies the order as one whose medication is to be given for administration by the patient. This prompt is only shown if the 'SELF MED' IN ORDER ENTRY field of the INPATIENT WARD PARAMETERS file is set to On.

## • "NATURE OF ORDER:"

This is the method the provider used to communicate the order to the user who entered or took action on the order. Nature of Orders is defined in CPRS. Written will be the default for new orders entered. When a new order is created due to an edit, the default will be Service Correction. The following table shows some Nature of Order examples.

Nature of Order	Description	Prompted for Signature in CPRS?	Chart Copy Printed?	
Written	The source of the order is a written doctor's order	No	No	
Verbal	A doctor verbally requested the order	Yes	Yes	
Telephoned	A doctor telephoned the service to request the order	Yes	Yes	
Service Correction	The service is discontinuing or adding new orders to carry out the intent of an order already received	No	No	
Duplicate	This applies to orders that are discontinued because they are a duplicate of another order	No	Yes	

Nature of Order	Description	Prompted for Signature in CPRS?	Chart Copy Printed?	
Policy	These are orders that are created as a matter of hospital policy	No	Yes	

The Nature of Order abbreviation will display on the order next to the Provider's Name. The abbreviations will be in lowercase and enclosed in brackets. Written will display as [w], telephoned as [p], verbal as [v], policy as [i], electronically entered as [e], and service correction as [s]. If the order is electronically signed through the CPRS package <u>AND</u> the CPRS patch OR\*3\*141 is installed on the user's system, then [es] will appear next to the Provider's Name instead of the Nature of Order abbreviation.

#### **Example: New Order Entry**

```
Patient Information Dec 11, 2012@15:30:31 Page: 1 of 1
Ward: ICU-M
                                                                                                             Ht(cm): 182.88 (10/10/12)
                                                                                                              Wt(kg): 86.36 (10/10/12)
                                                                                       Admitted: 10/28/09
      Sex: MALE
        Dx: UNKNOWN OBJECT IN ARM Last transferred: *******
 Allergies/Reactions: NKA
 Inpatient Narrative:
Outpatient Narrative:
                    Enter ?? for more actions
                    Enter ?? for more actions
PU Patient Record Update NO New Order Entry
DA Detailed Allergy/ADR List IN Intervention Menu
VP View Profile
Select Action: View Profile// View Profile
Inpatient Order Entry Dec 11, 2012@15:31:18
| Dec 11, 2012@15:31 | IPDCHLDTESTA, ANGUS | Ward: ICU-M | PID: 666-11-0022 | Room-Bed: 2114-1 | Dec 11, 2012@15:31 | Room-Bed: 2114-1 | Room-Bed: 21
                                                                                                                         Page: 1 of 2
                                                                                                         Ht(cm): 182.88 (10/10/12)
                                                                                                            Wt(kg): 86.36 (10/10/12)
                                                                                        Wt(kg).
Admitted: 10/28/09
     Sex: MALE
       Dx: UNKNOWN OBJECT IN ARM
                                                                                   Last transferred: ******
    CrCL: 114.2(est.) (CREAT:1.0mg/dL 10/10/12)
                                                                                                BSA (m2): 2.09
                   ----- A C T I V E ----
      1 THEOPHYLLINE (INWOOD) TAB, SA C 11/26 12/26 A
                Give: 100mg PO TID
  C 12/11 01/10 N
      2 DUODERM GEL
                  Give: SMALL AMOUNT TOP BID
      3 MASTISOL LIQUID, TOP
                                                                                                   C 12/10 01/09 N NF
                  Give: ONE VIAL TOP QD-(EVERY DAY)
           ACETAMINOPHEN TAB
                                                                                                 P 10/24 11/23 N
                Give: 325MG PO Q4H PRN
                 Enter ?? for more actions
```

#### **Example: New Order Entry (continued)**

```
----- P E N D I N G ----------
     Enter ?? for more actions
PI Patient Information SO Select Order
PU Patient Record Update NO New Order Entry
Select Action: Next Screen// no New Order Entry
Select DRUG: insulin
     Lookup: VA DRUG CLASS CLASSIFICATION
INSULIN HS501
   INSULIN
     Lookup: DRUG NATIONAL DRUG CLASS

1 HS501 INSULIN HUMULIN 50/50 (NPH/REG) INJ LILY HS501

2 HS501 INSULIN LISPRO HUMAN 100 UNIT/ML HUMALOG HS501 N/F

NOVEL TO BEG HUMAN 100 UNIT/ML NOVOLIN R HS501 N
    Lookup: DRUG NATIONAL DRUG CLASS
    3 HS501 INSULIN REG HUMAN 100 UNIT/ML NOVOLIN R
4 HS501 INSULIN,ASPART,HUMAN 100 UNIT/ML INJ
5 HS501 INSULIN,GLARGINE,HUMAN 100 UNIT/ML INJ
                                                                                    N
                                                                HS501 VI
HS501 N/F
                                                                                 VISN
Press <RETURN> to see more, '^' to exit this list, '^^' to exit all lists, OR
CHOOSE 1-5: 4 INSULIN, ASPART, HUMAN 100 UNIT/ML INJ HS501 VISN
 Restriction/Guideline(s) exist. Display? : (N/D): No// NO
Enter RETURN to continue or '^' to exit:
Now Processing Enhanced Order Checks! Please wait...
Enhanced Order Checks cannot be performed for Local Drug: THEOPHYLLINE
(INWOOD) 100MG SA TAB
 Reason: Drug not matched to NDF
Press Return to continue...
DOSAGE ORDERED: sliding scale
You entered sliding scale is this correct? Yes// YES
UNITS PER DOSE: 1//
MED ROUTE: SUBCUTANEOUS// SQ
                                       SO
SCHEDULE: tid
  (TID)
     1 TID 09-13-17
     2 TID PRN
3 TID-AC
                    07-11-16
    4 TID-PC 09-13-18
5 TID-SS 07-11-16
Press <RETURN> to see more, '^{\ \ \prime} to exit this list, OR
CHOOSE 1-5: 1 09-13-17
SCHEDULE TYPE: CONTINUOUS// CONTINUOUS
ADMIN TIMES: 09-13-17//
SPECIAL INSTRUCTIONS:
 1>
START DATE/TIME: DEC 11,2012@15:34// DEC 11,2012@15:34
STOP DATE/TIME: JAN 10,2013@18:00// JAN 10,2013@18:00
Expected First Dose: DEC 11,2012@17:00
PROVIDER: YARBER, KIM// 3232323
                               Dec 11, 2012@15:34:21
NON-VERIFIED UNIT DOSE
                                                                 Page: 1 of 2
IPDCHLDTESTA, ANGUS
                                    Ward: ICU-M
  PID: 666-11-0022
                               Room-Bed: 2114-1
                                                          Ht(cm): 182.88 (10/10/12)
   DOB: 03/05/78 (34)
                                                           Wt(kg): 86.36 (10/10/12)
 (1)Orderable Item: INSULIN ASPART (NOVOLOG) INJ
                                                                                  <DIN>
    Instructions:
 (2)Dosage Ordered: sliding scale
                                                  (3)Start: 12/11/12 15:34
         Duration:
```

#### **Example: New Order Entry (continued)**

```
(4)
          Med Route: SUBCUTANEOUS
                                                           (5) Stop: 01/10/13 18:00
 (6) Schedule Type: CONTINUOUS
         Schedule: TID
 (9) Admin Times: 09-13-17
(10) Provider: YARBER,KIM
  (11) Special Instructions:
                                                          U/D
 (12) Dispense Drug
                                                                     Inactive Date
      INSULIN, ASPART, HUMAN 100 UNIT/ML INJ
           Enter ?? for more actions
          Enter ?? for more actions
ED Edit
                                          AC ACCEPT
Select Item(s): Next Screen// ac   ACCEPT
NATURE OF ORDER: WRITTEN//
NON-VERIFIED UNIT DOSE Dec 11, 2012@15:34:27 Page: 1 of 2
IPDCHLDTESTA,ANGUS Ward: ICU-M
PID: 666-11-0022 Room-Bed: 2114-1 Ht(cm): 182.88 (10/10/12)
DOB: 03/05/78 (34) Wt(kg): 86.36 (10/10/12)
*(1)Orderable Item: INSULIN ASPART (NOVOLOG) INJ
                                                                                 <DIN>
      Instructions:
*(2)Dosage Ordered: sliding scale
                                                         (3)Start: 12/11/12 15:34
          Duration:
        Med Route: SUBCUTANEOUS
                                                          (5) Stop: 01/10/13 18:00
 (6) Schedule Type: CONTINUOUS
*(8) Schedule: TID
      Admin Times: 09-13-17
(9)
       Provider: YARBER, KIM [w]
*(10)
  (11) Special Instructions:
                                                          U/D
 (12) Dispense Drug
                                                                    Inactive Date
      INSULIN, ASPART, HUMAN 100 UNIT/ML INJ
         Enter ?? for more actions
      INSULIN, ASPART, HUMAN 100 UNIT/ML INJ
         Enter ?? for more actions
DC Discontinue ED Edit
HD (Hold) RN (Renew)
                                                       AL Activity Logs
FL Flag
                           VF Verify
Select Item(s): Next Screen// vf Verify
...a few moments, please.....
Pre-Exchange DOSES:
ORDER VERIFIED.
Enter RETURN to continue or '^' to exit:
```

(This page included for two-sided copying.)

# 4.1.4.3. Detailed Allergy/ADR List

The Detailed Allergy/ADR List action displays a detailed listing of the selected item from the patient's Allergy/ADR List. Entry to the *Edit Allergy/ADR Data* option is provided with this list also.

## Enter/Edit Allergy/ADR Data

Provides access to the Adverse Reaction Tracking (ART) package to allow entry and/or edit of allergy adverse reaction data for the patient. See the Allergy package documentation for more information on Allergy/ADR processing.

## Select Allergy

Allows the user to view a specific allergy.

## 4.1.4.4. Intervention Menu

This option is only available to those users who hold the PSJ RPHARM key.

The Intervention Menu action allows entry of new interventions and existing interventions to be edited, deleted, viewed, or printed. Each kind of intervention will be discussed and an example will follow.

**Note**: Interventions can also be dynamically created in response to Order Checks for critical drug-drug interactions and allergy/ADRs. Refer to Section 4.3 Order Checks.

If a change is made to an intervention associated to an inpatient order made in response to critical drug-drug and/or allergy/ADR, the changes are reflected and displayed whenever interventions display.

New interventions entered via the Intervention Menu are at the patient level and are not associated with a particular order. Consequently, new entries made through this menu are not reflected in the OCI listing, the BCMA Display Order detail report, and do not cause highlighting in BCMA.

New: This option is used to add an entry into the APSP INTERVENTION file.

#### **Example: New Intervention**

```
Patient Information
                            Sep 22, 2000 08:03:07
                                                          Page:
PSJPATIENT2, TWO
                               Ward: 1 West
                                                                 <A>
   PID: 000-00-0002
                            Room-Bed: A-6
                                                 Ht(cm): 167.64 (04/21/99)
   DOB: 02/22/42 (58)
                                                 Wt(kg): 85.00 (04/21/99)
   Sex: MALE
                                               Admitted: 09/16/99
   Dx: TEST PATIENT
                                       Last transferred: ******
Allergies - Verified: CARAMEL, CN900, LOMEFLOXACIN, PENTAMIDINE, PENTAZOCINE,
                       CHOCOLATE, NUTS, STRAWBERRIES, DUST
       Non-Verified: AMOXICILLIN, AMPICILLIN, TAPE, FISH,
                       FLUPHENAZINE DECANOATE
             Remote:
  Adverse Reactions:
Inpatient Narrative: Inpatient narrative
Outpatient Narrative: This is the Outpatient Narrative. This patient doesn't
like waiting at the pickup window. He gets very angry.
Enter ?? for more actions
PU Patient Record Update
                                      NO New Order Entry
DA Detailed Allergy/ADR List
                                      IN Intervention Menu
VP View Profile
Select Action: View Profile// IN Intervention Menu
                          --- Intervention Menu ---
   Delete Pharmacy Intervention
                                      PO Print Pharmacy Intervention
                                      VP View Pharmacy Intervention
    Edit Pharmacy Intervention
ED
    Enter Pharmacy Intervention
Select Item(s): NE Enter Pharmacy Intervention
Select APSP INTERVENTION INTERVENTION DATE: T SEP 22, 2000
 Are you adding 'SEP 22, 2000' as a new APSP INTERVENTION (the 155TH)? No// {f x}
  APSP INTERVENTION PATIENT: PSJPATIENT2, TWO
                                               02-22-42
                                                            000000002
                                                                         N
SC VETERAN
  APSP INTERVENTION DRUG: WAR
        WARFARIN 10MG
                               BL100
    1
        WARFARIN 10MG U/D
                                BL100
                                              TAB **AUTO STOP 2D**
        WARFARIN 2.5MG
                                BL100
                                              TAB
       WARFARIN 2.5MG U/D
                                                 TAB **AUTO STOP 2D**
       WARFARIN 2MG
     5
                              BL100 TAB
Press <RETURN> to see more, '^' to exit this list, OR
CHOOSE 1-5: 1 WARFARIN 10MG PROVIDER: PSJPROVIDER, ONE PROV
                                  BL100
INSTITUTED BY: PHARMACY// <Enter> PHARMACY
INTERVENTION:
                ALLERGY
RECOMMENDATION: NO CHANGE
WAS PROVIDER CONTACTED: N NO
RECOMMENDATION ACCEPTED: Y YES
FINANCIAL COST:
REASON FOR INTERVENTION:
 1>
ACTION TAKEN:
CLINICAL IMPACT:
FINANCIAL IMPACT:
 1>
Select Item(s):
```

• Edit: This option is used to edit an existing entry in the APSP INTERVENTION file.

#### **Example: Edit an Intervention**

```
Patient Information
                             Sep 22, 2000 08:03:07
                                                             Page: 1 of
PSJPATIENT2, TWO
                                Ward: 1 West
                                                                   <A>
                                                   Ht(cm): 167.64 (04/21/99)
   PID: 000-00-0002
                             Room-Bed: A-6
   DOB: 02/22/42 (58)
                                                   Wt(kg): 85.00 (04/21/99)
                                                 Admitted: 09/16/99
  Sex: MALE
   Dx: TEST PATIENT
                                         Last transferred: *****
Allergies - Verified: CARAMEL, CN900, LOMEFLOXACIN, PENTAMIDINE, PENTAZOCINE,
                        CHOCOLATE, NUTS, STRAWBERRIES, DUST
        Non-Verified: AMOXICILLIN, AMPICILLIN, TAPE, FISH,
                       FLUPHENAZINE DECANOATE
              Remote:
  Adverse Reactions:
Inpatient Narrative: Inpatient narrative
Outpatient Narrative: This is the Outpatient Narrative. This patient doesn't
like waiting at the pickup window. He gets very angry.
          Enter ?? for more actions
PU Patient Record Update
DA Detailed Allergy/ADR List
                                       NO New Order Entry
                                       IN Intervention Menu
VP View Profile
Select Action: View Profile// IN Intervention Menu
                            --- Intervention Menu ---
DI
                                       PO
    Delete Pharmacy Intervention
                                            Print Pharmacy Intervention
ED
    Edit Pharmacy Intervention
                                       VP View Pharmacy Intervention
NE Enter Pharmacy Intervention
Select Item(s): ED Edit Pharmacy Intervention
Select INTERVENTION: T
                       SEP 22, 2000
                                           PSJPATIENT2, TWO WARFARIN 10MG
INTERVENTION DATE: SEP 22,2000// <Enter>
PATIENT: PSJPATIENT2, TWO// <Enter>
PROVIDER: PSJPROVIDER, ONE // <Enter>
PHARMACIST: PSJPHARMACIST, ONE // <Enter>
DRUG: WARFARIN 10MG// <Enter>
INSTITUTED BY: PHARMACY// <Enter>
INTERVENTION: ALLERGY// <Enter>
OTHER FOR INTERVENTION:
RECOMMENDATION: NO CHANGE// <Enter>
OTHER FOR RECOMMENDATION:
 1 >
WAS PROVIDER CONTACTED: NO// <Enter>
PROVIDER CONTACTED:
RECOMMENDATION ACCEPTED: YES// <Enter>
AGREE WITH PROVIDER: <Enter>
FINANCIAL COST:
REASON FOR INTERVENTION:
 1>
ACTION TAKEN:
 1>
CLINICAL IMPACT:
 1>
FINANCIAL IMPACT:
```

• **Delete:** This option is used to delete an entry from the APSP INTERVENTION file. The pharmacist may only delete an entry that was entered on the same day.

## **Example: Delete an Intervention**

```
Patient Information Sep 22, 2000 08:03:07
                                                           Page:
                                                                   1 of 1
PSJPATIENT2,TWO
                            Ward: 1 West
                                                                 <A>
  PID: 000-00-0002
                                                 Ht(cm): 167.64 (04/21/99)
                            Room-Bed: A-6
                                                 Wt(kg): 85.00 (04/21/99)
  DOB: 02/22/42 (58)
                                               Admitted: 09/16/99
  Sex: MALE
                                       Last transferred: ******
   Dx: TEST PATIENT
Allergies - Verified: CARAMEL, CN900, LOMEFLOXACIN, PENTAMIDINE, PENTAZOCINE,
                      CHOCOLATE, NUTS, STRAWBERRIES, DUST
       Non-Verified: AMOXICILLIN, AMPICILLIN, TAPE, FISH,
                      FLUPHENAZINE DECANOATE
             Remote:
  Adverse Reactions:
Inpatient Narrative: Inpatient narrative
Outpatient Narrative: This is the Outpatient Narrative. This patient doesn't
like waiting at the pickup window. He gets very angry.
         Enter ?? for more actions
PU Patient Record Update
                                      NO New Order Entry
                                  IN Intervention Menu
DA Detailed Allergy/ADR List
VP View Profile
Select Action: View Profile// IN Intervention Menu
                          --- Intervention Menu ---
DI Delete Pharmacy Intervention
                                      PO Print Pharmacy Intervention
ED Edit Pharmacy Intervention
                                      VP View Pharmacy Intervention
NE Enter Pharmacy Intervention
Select Item(s): DI Delete Pharmacy Intervention
You may only delete entries entered on the current day.
Select APSP INTERVENTION INTERVENTION DATE: T SEP 22, 2000
                                                                 PSJPATIENT2, TWO
  WARFARIN 10MG
SURE YOU WANT TO DELETE THE ENTIRE ENTRY? YES
```

• View: This option is used to display Pharmacy Interventions in a captioned format.

#### **Example: View an Intervention**

```
Patient Information
                              Sep 22, 2000 08:03:07
                                                             Page:
                                                                      1 of
PSJPATIENT2.TWO
                                Ward: 1 West
                                                                   <A>
  PID: 000-00-0002
                             Room-Bed: A-6
                                                   Ht(cm): 167.64 (\overline{04/21/99})
  DOB: 02/22/42 (58)
                                                   Wt(kg): 85.00 (04/21/99)
   Sex: MALE
                                                 Admitted: 09/16/99
                                         Last transferred: ****
   Dx: TEST PATIENT
Allergies - Verified: CARAMEL, CN900, LOMEFLOXACIN, PENTAMIDINE, PENTAZOCINE,
                        CHOCOLATE, NUTS, STRAWBERRIES, DUST
        Non-Verified: AMOXICILLIN, AMPICILLIN, TAPE, FISH,
                       FLUPHENAZINE DECANOATE
              Remote:
   Adverse Reactions:
Inpatient Narrative: Inpatient narrative
Outpatient Narrative: This is the Outpatient Narrative. This patient doesn't
like waiting at the pickup window. He gets very angry.
          Enter ?? for more actions
PU Patient Record Update
                                        NO New Order Entry
DA Detailed Allergy/ADR List
                                        IN Intervention Menu
VP View Profile
Select Action: View Profile// IN Intervention Menu
                           --- Intervention Menu ---
    Delete Pharmacy Intervention
                                        PO
DI
                                            Print Pharmacy Intervention
    Edit Pharmacy Intervention
                                        VP View Pharmacy Intervention
NE Enter Pharmacy Intervention
Select Item(s):VP View Pharmacy Intervention
Select APSP INTERVENTION INTERVENTION DATE: {f T}
                                               SEP 22, 2000
                                                                   PSJPATIENT2, TWO
  WARFARIN 10MG
ANOTHER ONE: <Enter>
INTERVENTION DATE: SEP 22, 2000
                                        PATIENT: PSJPATIENT2, TWO
  PROVIDER: PSJPROVIDER, ONE
                                        PHARMACIST: PSJPHARMACIST, ONE
  DRUG: WARFARIN 10MG
                                       INSTITUTED BY: PHARMACY
  INTERVENTION: ALLERGY
                                        RECOMMENDATION: NO CHANGE
  WAS PROVIDER CONTACTED: NO
                                        RECOMMENDATION ACCEPTED: YES
```

• **Print:** This option is used to obtain a captioned printout of Pharmacy Interventions for a certain date range. It will print out on normal width paper and can be queued to print at a later time.

#### **Example: Print an Intervention**

```
Patient Information Sep 22, 2000 08:03:07 Page: 1 of 1
  PID: 000-00-0002 Room-Bed: A-6 Ht(cm): 167.64 (04/21/99)
DOB: 02/22/42 (58) Wt(kg): 85.00 (04/21/00)
PSJPATIENT2, TWO
                                                Admitted: 09/16/99
   Sex: MALE
                                          Last transferred: ******
    Dx: TEST PATIENT
Allergies - Verified: CARAMEL, CN900, LOMEFLOXACIN, PENTAMIDINE, PENTAZOCINE,
                        CHOCOLATE, NUTS, STRAWBERRIES, DUST
        Non-Verified: AMOXICILLIN, AMPICILLIN, TAPE, FISH,
                        FLUPHENAZINE DECANOATE
             Remote:
   Adverse Reactions:
Inpatient Narrative: Inpatient narrative
Outpatient Narrative: This is the Outpatient Narrative. This patient doesn't
like waiting at the pickup window. He gets very angry.
          Enter ?? for more actions
PU Patient Record Update NO New Order Entry
DA Detailed Allergy/ADR List
                                         IN Intervention Menu
VP View Profile
Select Action: View Profile// IN Intervention Menu
                            --- Intervention Menu ---
                                        PO Print Pharmacy Intervention
VP View Pharmacy Intervention
DI Delete Pharmacy Intervention
ED Edit Pharmacy Intervention
NE Enter Pharmacy Intervention
Select Item(s): PO Print Pharmacy Intervention
  * Previous selection: INTERVENTION DATE equals 7/2/96
 START WITH INTERVENTION DATE: FIRST// T (SEP 22, 2000)
 GO TO INTERVENTION DATE: LAST// T (SEP 22, 2000)
DEVICE: <Enter> NT/Cache virtual TELNET terminal
                                                      Right Margin: 80//
PHARMACY INTERVENTION LISTING
                                              SEP 22,2000 09:20 PAGE 1
INTERVENTION: ALLERGY
INTERVENTION DATE: SEP 22,2000 PATIENT: PSJPATIENT2,TWO
PROVIDER: PSJPROVIDER,ONE PHARMACIST: PSJPHARMACIST,ONE
TNOTTOTIONED RY: PHARMACY
DRUG: WARFARIN 10MG
                                       INSTITUTED BY: PHARMACY
RECOMMENDATION: NO CHANGE
WAS PROVIDER CONTACTED: NO
                                  RECOMMENDATION ACCEPTED: YES
PROVIDER CONTACTED:
SUBTOTAL
SUBCOUNT
TOTAL
                                                                    1
COUNT
```

## 4.1.4.5. View Profile

The View Profile action allows selection of a Long, Short, or NO profile for the patient. The profile displayed in the *Inpatient Order Entry* and *Non-Verified/Pending Orders* options will include IV and Unit Dose orders. The long profile shows all orders, including discontinued and expired orders. The short profile displays recently discontinued/expired orders based on HOURS OF RECENTLY DC/EXPIRED parameter values found in the system and ward parameter files.

## **Example: Profile View**

Inpatien	t Order Entry	Jun 12. 2006@	23:12:54		Page	: 1	of	1	
PSJPATIE	NT11, ONE	Ward: 2ASM			5 -				
	000-55-3421	Ward: 2ASM Room-Bed: 102	2-1	Ht(c	m):	(		_)	
	12/02/23 (82)			Wt(k	g):	(		_)	
	MALE	_			12/11/				
	HE IS A PAIN. <not found=""></not>		st trans						
CrcL.	<not found=""></not>		BS	A (IIIZ)•		_			
		A C T I	V E						
	CEFAZOLIN 1 GM				06/22	H			
	in 5% DEXTROSE 50 ML	Q8H							
2	CIMETIDINE TAB		C	06/12	07/12	A			
	Give: 300MG PO BID								
	FUROSEMIDE TAB		С	06/01	06/15	HP			
	Give: 40MG PO QAM	0 M - V F B T	. ם ד ם ט						
	N	ON-VEKI	. г т в D						
4	CAPTOPRIL TAB		С	06/14	06/28	N			
	Give: 25MG PO BID								
		- PENDI	N G					-	
_			_			_			
	HEPARIN/DEXTROSE INJ,	SOLN	?	****	****	Р			
	Give: IV LACTULOSE SYRUP		2	****	****	ים או די			
	Give: 10GM/15ML PO		•			E INI			
	LACTULOSE SYRUP	212 114.	?	****	****	P NF			
	Give: 10GM/15ML PO	BID PRN							
	RECENTL	Y DISCONTINUED							
8	FOLIC ACID TAB		С	06/14	06/16	D			
9	Give: 1MG PO QAM GENTAMICIN 80 MG		C	06/12	06/12	DE			
	in 5% DEXTROSE 100 ML	08н	C	00/12	00/12	בוע			
	ISONIAZID TAB	2011	С	04/03	04/17	DF			
	Give: 300MG PO QD								
11	POTASSIUM CHLORIDE 10	MEQ	C	06/12	06/12	DA			
	in 5% DEXTROSE 1000 M								
	POTASSIUM CHLORIDE 40		С	06/12	06/12	DD			
	in 5% DEXTROSE 250 ML	120 ml/hr	~	06/15	06/00				
	PROPRANOLOL TAB		C	06/15	06/20	אמ			
	Give: 40MG PO Q6H THIAMINE TAB		C	04/03	04/17	E.			
	Give: 100MG PO BID		C	01/03	01/1/				
Enter ?? for more actions									
PI Pati	ent Information	SO	Select	Order					
PU Pati	ent Record Update	NO	New Ord	er Entr	У				

The HOURS OF RECENTLY DC/EXPIRED field (#7) has been created in the INPATIENT WARD PARAMETERS file (#59.6). The Inpatient Medications profiles will display the recently discontinued/expired orders that fall within the number of hours specified in this field. The value defined in this field will take precedence over the Inpatient System parameter. The inpatient ward parameter allows for a minimum value of one (1) hour and a maximum value of one hundred twenty (120) hours. The Inpatient Ward Parameters Edit [PSJ IWP EDIT] option allows the user to edit this new ward parameter. If this parameter is not set the software will use the value in the HOURS OF RECENTLY DC/EXPIRED field (#26.8) in the PHARMACY SYSTEM file (#59.7). If neither parameter is set the software will default to twenty-four (24) hours.

The HOURS OF RECENTLY DC/EXPIRED field (#26.8) has been created in the PHARMACY SYSTEM file (#59.7). The Inpatient Medications profiles will display the recently discontinued/expired orders that fall within the number of hours specified in this field. This parameter allows for a minimum value of one (1) hour and a maximum value of one hundred twenty (120) hours. The Systems Parameters Edit [PSJ SYS EDIT] option includes the ability for a user to edit this inpatient site parameter. If neither parameter is set the software will default to twenty-four (24) hours.

On the medication profile in the status column, the codes and the action they represent are as follows:

Order Status: The current status of the order. These statuses include:

- A Active
- N Non-Verified
- O On Call (IV orders only)
- I Incomplete
- HP Placed on hold by provider through CPRS
- H Placed on hold via backdoor Pharmacy
- E Expired
- DP Discontinued by provider through CPRS
- DE Discontinued due to edit via backdoor Pharmacy (Unit Dose orders only)
- D Discontinued via backdoor Pharmacy (IV & UD); discontinued due to edit via backdoor Pharmacy (IV)

The Status column will also display some additional discontinue type actions performed on the order. The codes and the action they represent are as follows:

- DF Discontinued due to edit by a provider through CPRS
- DD Auto discontinued due to death
- DA Auto discontinued due to patient movements

Sets of Complex Orders with a status of "Pending" or "Non-Verified" will be grouped together in the Profile View. They appear as one numbered list item, as shown in the following examples. Once these orders are made active, they will appear individually in the Profile View, with a status of "Active".

If a Unit Dose order has been verified by nursing but has not been verified by pharmacy, it will be listed under the ACTIVE heading with an arrow (->) to the right of its number. A CPRS Med Order will have a "DONE" priority and will display a "d" to the right of the number on all profiles. These orders will display with active orders under the Active header until the pharmacist verifies them.

Orders may be selected by choosing the Select Order action, or directly from the profile using the number displayed to the left of the order. Multiple orders may be chosen by entering the numbers for each order to be included, separated by commas (e.g., 1,2,3), or a range of numbers using the dash (e.g., 1-3).



**Note:** The START DATE and DRUG sort may be reversed using the INPATIENT PROFILE ORDER SORT field in the INPATIENT USER PARAMETERS file.

# **Example: Pending Complex Order in Profile View**

Inpatient Order Entry	Mar 07, 2004@13:03:55	Page: 1 of 1
PSJPATIENT1, ONE	Ward: 1 EAST	
PID: 000-00-0001	Room-Bed: B-12 Ht(cm):	
DOB: 08/18/20 (81)		)
Sex: MALE	Admitted:	
Dx: TESTING	Last transferred:	*****
CrCL: <not found=""></not>	BSA (m2):	
	ENDING COMPLEX -	
1 CAPTOPRIL TAB	? ****	***** P
Give: 25MG PO QDAII		=
CAPTOPRIL TAB	? ****	**** P
Give: 50MG PO BID		
CAPTOPRIL TAB	? ****	**** P
Give: 100MG PO TID		
Enter ?? for more a	actions	
PI Patient Information	SO Select Order	
PU Patient Record Update		V
Select Action: Next Screen//	110 New Order Eller	1
Delege Heelon, Mext Delecti//		

# **Example: Non-Verified Complex Order in Profile View**

Inpatient Order Entry	Mar 07, 2004@13:03:55 Page: 1 of 1
PSJPATIENT1, ONE	Ward: 1 EAST
PID: 000-00-0001	Room-Bed: B-12 Ht(cm):()
DOB: 08/18/20 (81)	Wt(kg):()
Sex: MALE	Admitted: 03/03/04
Dx: TESTING	Last transferred: *******
CrCL: <not found=""></not>	BSA (m2):
N O	N - V E R I F I E D C O M P L E X
1 CAPTOPRIL TAB	C 03/26 03/27 N
Give: 25MG PO QDAI	LY
CAPTOPRIL TAB	C 03/28 03/29 N
Give: 50MG PO BID	
CAPTOPRIL TAB	C 03/30 03/31 N
Give: 100MG PO TID	
Enter ?? for more	
PI Patient Information	SO Select Order
PU Patient Record Update	
Select Action: Next Screen//	

#### **Example: Active Complex Order in Profile View**

Inpatie	nt Order Entry	Mar 07,	2004@15	:00:05		Page:		1 of	1	
PSJPATI	ENT1,ONE	Ward:	1 EAST	i						
PID:	000-00-0001	Room-Bed:	B-12							
DOB:	08/18/20 (81)							)		
Sex:	MALE					03/03/0				
Dx:	TESTING		Last	trans	ferred:	*****	*			
CrCL:	<not found=""></not>			BS.	A (m2):					
		A (	CTIV	E					. – – .	
1	CAPTOPRIL TAB			C	03/26	03/27	A			
	Give: 25MG PO QDAI	LY								
2	CAPTOPRIL TAB			C	03/28	03/29	A			
	Give: 50MG PO BID									
3	CAPTOPRIL TAB			С	03/30	03/31	A			
	Give: 100MG PO TID									
	Enter ?? for more									
DT Date		actions	ao a	-1	O					
	ient Information			elect						
	ient Record Update Action: Next Screen//		NO N	ew Ora	er Entr	Y				
perect 1	ACCION: Next Screen//									

## 4.1.4.5. Patient Information

The Patient Information screen is displayed for the selected patient. This header contains the patient's demographic data, while the list area contains the Allergy/Adverse Reaction data, and Pharmacy Narratives. If an outpatient is selected, all future appointments in clinics that allow Inpatient Medications unit dose orders will display in the list area, too.

## **Example: Patient Information**

```
Patient Information Feb 28, 2011@09:15:52 Page: 1 of 1 BCMA, EIGHTYNINE-PATIENT Ward: BCMA A

PID: 666-33-0089 Room-Bed: 13-A Ht(cm): _____ (____)

DOB: 04/07/35 (75) Wt(kg): _____ (____)

Sex: FEMALE Admitted: 02/08/02
                                                  Last transferred: ******
    Dx: BROKEN LEG
Allergies - Verified: STRAWBERRIES
         Non-Verified:
                 Remote: No remote data available
   Adverse Reactions:
 Inpatient Narrative:
Outpatient Narrative:
            Enter ?? for more actions
                                 NO New Order Entry
PU Patient Record Update
DA Detailed Allergy/ADR List
                                                  IN Intervention Menu
VP View Profile
Select Action: View Profile//
```

### 4.1.4.6. Select Order

The Select Order action is used to take action on a previously entered order by selecting it from the profile, after the patient is selected and length of profile is chosen.

# **Example: Selecting and Displaying an Order**

Inpatient Order Entry	Mar 07, 2002@13:10	:28	Page:	1 of	1
PSJPATIENT1, ONE	Ward: 1 EAST				
PID: 000-00-0001	Room-Bed: B-12				
DOB: 08/18/20 (81)			(_	)	
Sex: MALE		Admitted:			
Dx: TESTING	Last tra	ansferred:			
CrCL: <not found=""></not>		BSA (m2):			
	A C T I V E -				
1 d->in 5% DEXTROSE 50 MI	125 ml/hr				
2 ASPIRIN CAP,ORAL		C 03/07	03/08 A		
Give: 325MG PO QII	)				
3 CEPHAPIRIN 1 GM		C 03/04	03/09 A		
in DEXTROSE 5% IN N.					
	PENDING				
4 in DEXTROSE 10% 1000	ML 125 ml/hr	? ****	**** P		
Took and OO face was a					
Enter ?? for more					
PI Patient Information	SO Selec				
PU Patient Record Update	NO New (	Order Entry	4		
Select Action: Quit// 2					

-----report continues-----

## **Example: Selecting and Displaying an Order (continued)**

ACTIVE UNIT DOSE Mar 07, 20	02@13:10:46 Page: 1 of 2
PSJPATIENT1,ONE Ward: 1	EAST
PID: 000-00-0001 Room-Bed: B	
DOB: 08/18/20 (81)	Wt(kg):()
*(1)Orderable Item: ASPIRIN CAP,ORAL	<din></din>
Instructions:	
*(2)Dosage Ordered: 325MG	
Duration:	*(3)Start: 03/07/02 13:10
*(4) Med Route: ORAL	
BCMA ORDER LAST ACTION: 03/07/02 13:09 G	iven* *(5) Stop: 03/08/02 24:00
(6) Schedule Type: CONTINUOUS	
*(8) Schedule: QID	
(9) Admin Times: 09-13-17-21	
*(10) Provider: PSJPROVIDER,ONE [es]	
(11) Special Instructions:	
(10) Birman Brown	II/D Incombine Date
(12) Dispense Drug	U/D Inactive Date
ASPIRIN BUFFERED 325MG TAB	1
+ Enter ?? for more actions	
DC Discontinue ED Edit	AL Activity Logs
HD Hold RN Renew	
FL Flag VF (Verify)	
Select Item(s): Next Screen//	

## **Example: Order View For An Outpatient With Inpatient Orders**

ACTIVE UNIT DOSE Nov 28, 2003@10:55:47	Page: 1 of 2
PSJPATIENT3, THREE Clinic: CLINIC (PAT)	
PID: 000-00-0003 Clinic Date: 10/31/03 08:0	
DOB: 02/01/55 (48)	Wt(kg):()
*(1)Orderable Item: CAPTOPRIL TAB	<din></din>
Instructions:	
*(2)Dosage Ordered: 25MG	
	*(3)Start: 10/31/03 08:00
*(4) Med Route: ORAL (BY MOUTH)	
	*(5) Stop: 11/29/03 12:56
(6) Schedule Type: CONTINUOUS	
*(8) Schedule: BID	
(9) Admin Times: 08-20	
*(10) Provider: PSJPROVIDER,ONE [s]	DURATION:
(11) Special Instructions:	
(12) Dignongo Daya	U/D Inactive Date
(12) Dispense Drug	
CAPTOPRIL 25MG TABS	1
+ Enter ?? for more actions	
DC Discontinue ED Edit	AL Activity Logs
HD Hold RN Renew	
FL Flag VF (Verify)	
Select Item(s): Next Screen//	

The list area displays detailed order information and allows actions to be taken on the selected Unit Dose order. A number displayed to the left of the field name identifies fields that may be edited. If a field, marked with an asterisk (\*) next to its number, is edited, it will cause this order to be discontinued and a new one created. If a pending order is selected, the system will determine any default values for fields not entered through CPRS and display them along with the data entered by the provider.

The BCMA ORDER LAST ACTION field will only display when an action has been performed through BCMA on this order. This information includes the date and time of the action and the BCMA action status. If an asterisk (\*) appears after the BCMA status, this indicates an action was taken on the prior order that is linked to this order. Actions, displayed in the Action Area, enclosed in parenthesis are not available to the user. In the example above, the action Verify is not available to the user since it was previously verified. If an order was placed for an Outpatient for a clinic appointment date/time for an appropriate clinic, the Order View screen will display the Clinic Date and Time.

Only users with the appropriate keys will be allowed to take any available actions on the Unit Dose or IV order. (See p. 69 under IV.)

## 4.1.5. Order Actions

The Order Actions are the actions available in the Action Area of the List Manager Screen. These actions pertain to the patient's orders and include editing, discontinuing, verifying, etc.

#### 4.1.5.1. Discontinue

When an order is discontinued, the order's Stop Date/Time is changed to the date/time the action is taken. An entry is placed in the order's Activity Log recording who discontinued the order and when the action was taken. Pending and Non-verified orders are deleted when discontinued and will no longer appear on the patient's profile. Please see the Patient Profile section of this document for more discussion about the discontinued statuses available and screen captures of how they appear.

Note: Any orders placed through the Med Order Button cannot be discontinued.

#### **Example: Discontinue an Order**

```
Sep 28, 2000 13:32:18 Page: 1 of
Inpatient Order Entry
PSJPATIENT1,ONE Ward: 1 EAST PID: 000-00-0001 Room-Bed: B-12 DOB: 08/18/20 (80)
                                          Ht(cm): ____ (___
Wt(kg): ____ (___
                                        Admitted: 05/03/00
  Sex: MALE
  Dx: TESTING
                                   Last transferred: ******
 CrCL: <Not Found>
                                          BSA (m2): _
                       - - - - A C T I V E - -
  1 MULTIVITAMINS 1 ML
                                          C 09/27 10/02 A
     in 0.9% NACL 500 ML QID PRN
  ? **** **** P
       Give: 500MG PO QID
                                          2 ***** **** D
  3 AMPICILLIN INJ
        Give: 1MG IVPB QID
    PROPRANOLOL TAB
       Give: 10MG PO TID
        Enter ?? for more actions
PU Patient Record Update
                                  NO New Order Entry
Select Action: Quit// 2
```

#### **Example: Discontinue an Order (continued)**

```
PENDING UNIT DOSE (ROUTINE) Sep 28, 2000 13:33:17 Page: 1 of 2
                               Ward: 1 EAST
PSJPATIENT1, ONE
                                                 Ht(cm):
   PID: 000-00-0001
                           Room-Bed: B-12
  DOB: 08/18/20 (80)
                                                 Wt(kg): _
   Sex: MALE
                                               Admitted: 05/03/00
   Dx: TESTING
                                       Last transferred: ******
*(1)Orderable Item: AMPICILLIN CAP
      Instructions:
 *(2)Dosage Ordered: 500MG
         Duration:
                                                   (3)Start: 09/27/00 15:00
 *(4)
         Med Route: ORAL
                                            REQUESTED START: 09/27/00 09:00
                                                   (5) Stop: 10/11/00 24:00
  (6) Schedule Type: CONTINUOUS
         Schedule: QID
 (9)
       Admin Times: 01-09-15-20
*(10)
       Provider: PSJPROVIDER,ONE [w]
(11) Special Instructions:
(12) Dispense Drug
                                                  U/D
                                                            Inactive Date
     AMPICILLIN 500MG CAP
         Enter ?? for more actions
               ED Edit
DC Discontinue
                                                  AL Activity Logs
HD (Hold)
FL Flag
                         RN (Renew)
                        VF Verify
Select Item(s): Next Screen// DC Discontinue
Do you want to discontinue this order? Yes// <Enter> (Yes)
NATURE OF ORDER: WRITTEN// <Enter>
Requesting PROVIDER: PSJPROVIDER, ONE // <Enter> PROV
                                                       ...ORDER DISCONTINUED!
Select DRUG:
```

When an action of DC (Discontinue) is taken on one child order that is part of a Complex Order, a message will display informing the user that the order is part of a Complex Order, and the user is prompted to confirm that the action will be taken on all of the associated child orders.

#### **Example: Discontinue a Complex Order**

```
Feb 25, 2004@21:25:50
ACTIVE UNIT DOSE
                                                          Page:
                                                                   1 of
PSJPATIENT1,ONE
                              Ward: 1 EAST
  PID: 000-00-0001
                           Room-Bed: B-12
                                                 Ht(cm):
  DOB: 08/18/20 (80)
                                                 Wt(kg):
*(1)Orderable Item: ASPIRIN TAB
                                                                       <DTN>
      Instructions:
 *(2)Dosage Ordered: 650MG
         Duration:
                                                   *(3)Start: 03/26/01 14:40
 *(4) Med Route: ORAL
                                                   *(5) Stop: 03/28/01 24:00
  (6) Schedule Type: CONTINUOUS
 *(8)
        Schedule: QDAILY
 (9)
       Admin Times: 1440
       Provider: PSJPROVIDER,ONE [es]
 (10)
(11) Special Instructions:
 (12) Dispense Drug
                                                   U/D
                                                             Inactive Date
   ASPIRIN BUFFERED 325MG TAB
                                                   2
        Enter ?? for more actions
DC Discontinue
                        ED (Edit)
                                                   AL Activity Logs
HD Hold
                         RN Renew
FL Flag
                        VF (Verify)
Select Item(s): Next Screen//
Select Item(s): Next Screen// DC Discontinue
```

-----report continues-----

## **Example: Discontinue a Complex Order (continued)**

```
This order is part of a complex order. If you discontinue this order the following orders will be discontinued too (unless the stop date has already been reached).

Press Return to continue... <Enter>

CAPTOPRIL TAB
Give: 25MG PO QDAILY

CAPTOPRIL TAB
Give: 100MG PO TID

Press Return to continue... <Enter>

Do you want to discontinue this series of complex orders? Yes//
```

### 4.1.5.2. Edit

This action allows modification of any field shown on the order view that is preceded by a number in parenthesis (#).

#### Example: Edit an Order

ACTIVE UNIT DOSE Ser	0 13, 2000 15:20:42	Page: 1 of 2
		rage: 1 01 Z
PSJPATIENT1, ONE	Ward: 1 EAST	,
	m-Bed: B-12 Ht(cm):	
DOB: 08/18/20 (80)	Wt(kg):	
*(1)Orderable Item: AMPICILLIN CA	AP	
Instructions:		
*(2)Dosage Ordered: 500MG		
Duration:	*(3)S	tart: 09/07/00 15:00
*(4) Med Route: ORAL		
	*(5)	Stop: 09/21/00 24:00
(6) Schedule Type: CONTINUOUS		
*(8) Schedule: QID		
(9) Admin Times: 01-09-15-20		
*(10) Provider: PSJPROVIDER	,ONE [es]	
(11) Special Instructions:		
(12) Dispense Drug	U/D	Inactive Date
AMPICILLIN 500MG CAP	1	
+ Enter ?? for more action	ons	
DC Discontinue ED Ed:	it AL Ac	tivity Logs
HD Hold RN Rei	new	
FL Flag VF Ve:	rify	
Select Item(s): Next Screen//		

If a field marked with an asterisk (\*) to the left of the number is changed, the original order will be discontinued, and a new order containing the edited data will be created. The Stop Date/Time of the original order will be changed to the date/time the new edit order is accepted. The old and new orders are linked and may be viewed using the History Log function. When the screen is refreshed, the field(s) that was changed will now be shown in **blinking reverse video** and "This change will cause a new order to be created" will be displayed in the message window.

**Note:** The first time a field marked with an asterisk (\*) is selected for editing, if CPRS Provider Overrides and/or Pharmacist Interventions exist for the order, entering Y (Yes) at the prompt: "Order Check Overrides/Interventions exist for this order. Display? (Y/N)? Y//" displays the following

Heading information first, followed by a summary of the Current CPRS Order Checks overridden by the Provider, as well as the Overriding Provider, plus title, Override Entered By, plus title, Date/Time Entered, and the Override Reason.

#### Example: Edit an Order with Provider Overrides/Interventions

```
______
     ** Current Provider Overrides for this order **
______
Overriding Provider: PSJPROVIDER, ONE (PROVIDER)
Override Entered By: PSJPROVIDER, ONE (PROVIDER)
 Date/Time Entered: 07/11/11 09:45
   Override Reason: testing functionality of PO & PI
 CRITICAL drug-drug interaction: TAMOXIFEN CITRATE 10MG TAB and WARFARIN NA
 (GOLDEN STATE) 1MG TAB [ACTIVE] - The concurrent use of tamoxifen or
 toremifene may increase the effects of anticoagulants. - Monograph Available
 SIGNIFICANT drug-drug interaction: TAMOXIFEN CITRATE 10MG TAB and
 THIORIDAZINE HCL 10MG TAB [UNRELEASED] - Concurrent use of inhibitors of CYP
 P-450-2D6 may decrease the effectiveness of tamoxifen in preventing breast
 cancer recurrence. Concurrent use of amiodarone or thioridazine may increase
 the risk of potentially life-threatening cardiac arrhythmias, including
 torsades de pointes. - Monograph Available
Press RETURN to Continue or '^' to Exit:
______
     ** Current Pharmacist Interventions for this order **
Intervention Date/Time: 07/11/11 09:50
Pharmacist: PSJPHARMACIST, ONE
                                      Drug: TAMOXIFEN CITRATE 10MG TAB
Instituted By: PHARMACY
Intervention: CRITICAL DRUG INTERACTION
Originating Package: INPATIENT
```

(This page included for two-sided copying.)

Once a Complex Order is made active, the following fields may not be edited:

- ADMINISTRATION TIME
- Any field where an edit would cause a new order to be created. These fields are denoted with an asterisk in the Detailed View of a Complex Order.

If a change to one of these fields is necessary, the Complex Order must be discontinued and a new Complex Order must be created.

#### **Example: Edit an Order**

```
NON-VERIFIED UNIT DOSE
                         Sep 13, 2000 15:26:46 Page: 1 of 2
PSJPATIENT1, ONE
  PID: 000-00-0001
                           Ward: 1 EAST
                          Room-Bed: B-12
                                               Ht(cm): ____
  DOB: 08/18/20 (80)
                                               Wt(kg): ____
 *(1)Orderable Item: AMPICILLIN CAP
      Instructions:
 *(2)Dosage Ordered: 500MG
                                                 *(3)Start: 09/13/00 20:00
         Duration:
       Med Route: ORAL
                                                 *(5) Stop: 09/27/00 24:00
 (6) Schedule Type: CONTINUOUS
 *(8) Schedule: QID
     Admin Times: 01-09-15-20
 (9)
        Provider: PSJPROVIDER,ONE
*(10)
(11) Special Instructions:
(12) Dispense Drug
                                                           Inactive Date
     AMPICILLIN 500MG CAP
                                                 1
         This change will cause a new order to be created.
ED Edit
                                    AC ACCEPT
Select Item(s): Next Screen//
```

If the ORDERABLE ITEM or DOSAGE ORDERED fields are edited, the Dispense Drug data will not be transferred to the new order. If the Orderable Item is changed, data in the DOSAGE ORDERED field will not be transferred. New Start Date/Time, Stop Date/Time, Login Date/Time, and Entry Code will be determined for the new order. Changes to other fields (those without the asterisk) will be recorded in the order's activity log.

If the Dispense Drug or Orderable Item has a non-formulary status, this status will be displayed on the screen as "\*N/F\*" beside the Dispense Drug or Orderable Item.

If the DISPENSE DRUG is edited, an entry in the order's activity log is made to record the change.

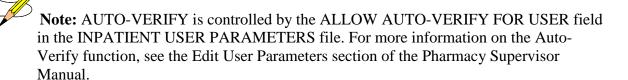
## 4.1.5.3. Verify

Orders must be accepted and verified before they can become active and are included on the pick list, BCMA VDL, etc. If AUTO-VERIFY is enabled for the pharmacist, new orders immediately become active after entry or finish (pending orders entered through CPRS). Orders verified by nursing prior to pharmacy verification are displayed on the profile under the active header marked with an arrow (->) to the right of the order number.

When an action of VF (Verify) is taken on one child order that is part of a Complex Order, a message will display informing the user that the order is part of a Complex Order, and the user is prompted to confirm that the action will be taken on all of the associated child orders.



**Note:** Orders that have been accepted by the pharmacist will appear on the BCMA VDL if verified by a nurse.



**Note:** The user will not be allowed to finish an order that contains a schedule that is considered to be non-standard. Schedules must be selected from the ADMINISTRATION SCHEDULE file, with the following exceptions:

- a. Schedule containing PRN: (Ex. TID PC PRN). If the schedule contains PRN, the base schedule must be in the ADMINISTRATION SCHEDULE file.
- b. Day of week schedules (Ex. MO-FR or MO-FR@0900)
- c. Admin time only schedules (Ex. 09-13)

If the Dispense Drug or Orderable Item has a non-formulary status, this status will be displayed on the screen as "\*N/F\*" beside the Dispense Drug or Orderable Item.

# Example: Verify an Order

Inpatient Order Entry	Mar 07, 2002@13:03	3:55	Page:	1 of	1
PSJPATIENT1, ONE	Ward: 1 EAST				
PID: 000-00-0001	Room-Bed: B-12				
DOB: 08/18/20 (81)		Wt(kg):	(_	)	
Sex: MALE		Admitted:			
Dx: TESTING	Last tr	ansferred:	*****		
CrCL: <not found=""></not>		BSA (m2):			
	A C T I V E -				
1 d->in 5% DEXTROSE 50 ML	125 ml/hr	C 03/06	03/06 E		
2 CEPHAPIRIN 1 GM		C 03/04	03/09 A		
in DEXTROSE 5% IN N.	SALINE 1000 ML QID				
3 d->ASPIRIN CAP,ORAL		0 03/07	03/07 E		
Give: 650MG PO NOW					
	PENDING				
4 in DEXTROSE 10% 1000	ML 125 ml/hr	? ****	**** P		
Enter ?? for more		_			
PI Patient Information	SO Sele				
PU Patient Record Update	NO New	Order Entry	Y		
Select Action: Quit// 3					

-----report continues-----

## **Example: Verify an Order (continued)**

```
EXPIRED UNIT DOSE (DONE) Mar 07, 2002@13:05:07 Page: 1 of 2
                   Ward: 1 EAST
PSJPATIENT1, ONE
                                                 Ht(cm): _
  PID: 000-00-0001
                            Room-Bed: B-12
  DOB: 08/18/20 (81)
                                                 Wt(kg): _
*(1)Orderable Item: ASPIRIN CAP,ORAL
                                                                        <DIN>
     Instructions: 650MG
*(2)Dosage Ordered: 650MG
                                                   *(3)Start: 03/07/02 12:57
         Duration:
       Med Route: ORAL (BY MOUTH)
BCMA ORDER LAST ACTION: 03/07/02 12:59 Given
                                                   *(5) Stop: 03/07/02 12:57
(6) Schedule Type: ONE TIME
*(8) Schedule: NOW
(9) Admin Times:
*(10) Provider: PSJPROVIDER,ONE [es]
(11) Special Instructions:
(12) Dispense Drug
                                                   U/D
                                                              Inactive Date
ASPIRIN BUFFERED 325MG TAB
         Enter ?? for more actions
HD (Hold) ED (Edit)
FL Flag VF Verify
                                                  AL Activity Logs
Select Item(s): Next Screen// VF Verify
WARNING: Dosage Ordered and Dispense Units do not match.
        Please verify Dosage.
Would you like to continue verifying the order? Yes// <Enter> YES
...a few moments, please....
Pre-Exchange DOSES: 0// <Enter>
ORDER VERIFIED.
Enter RETURN to continue or '^' to exit: <Enter>
```

When orders have been verified, the pharmacist must provide information for the Pre-Exchange Units Report. After verifying an order, the user is prompted to identify the number of units required before the next cart exchange (pre-exchange units). Information will be requested for each order that has been verified. When the user finishes entering new orders, a Pre-Exchange Report will be printed. The report lists the patients' name, ward location, room and bed, Orderable Item, Dispense Drug, and pre-exchange needs for each order. This report can be printed to the screen or queued to print on a printer. It is advisable that the user prints a copy on the printer. The default device for the Pre-Exchange Units Report is the PRE-EXCHANGE REPORT DEVICE field in the INPATIENT WARD PARAMETER file. If the pharmacist enters an output device that is different from the device in this file, an option to override the field and define a temporary device for the remainder of this session is displayed. Once the user exits this option, the report cannot be reprinted.



**Note**: The user will have the ability to enter a Progress Note for a "DONE" priority order.

## 4.1.5.4. Hold

Only active orders may be placed on hold. Orders placed on hold will continue to show under the ACTIVE heading on the profiles until removed from hold. Any orders placed on hold through the pharmacy options cannot be released from hold using any of the CPRS options. An entry is placed in the order's Activity Log recording the user who placed/removed the order from hold and when the action was taken.

If the Dispense Drug or Orderable Item has a non-formulary status, this status will be displayed on the screen as "\*N/F\*" beside the Dispense Drug or Orderable Item.

### **Example: Place an Order on Hold**

ACTIVE UNIT DOSE Feb 25,	2001@21:25:50 Page: 1 of 2
PSJPATIENT1,ONE Ward	1 EAST
PID: 000-00-0001 Room-Bed	B-12 Ht(cm):()
DOB: 08/18/20 (80)	Wt(kg):()
*(1)Orderable Item: ASPIRIN TAB	<din></din>
Instructions:	
*(2)Dosage Ordered: 650MG	
Duration:	*(3)Start: 02/26/01 14:40
*(4) Med Route: ORAL	*/F)
(6) Gabadula Maras GONETNIJOUG	*(5) Stop: 02/28/01 24:00
(6) Schedule Type: CONTINUOUS *(8) Schedule: ODAILY	
(9) Admin Times: 1440	
*(10) Provider: PSJPROVIDER, ONE	esl
(11) Special Instructions:	(CD)
(,,,,,,,,,,	
(12) Dispense Drug	U/D Inactive Date
ASPIRIN BUFFERED 325MG TAB	2
+ Enter ?? for more actions	
DC Discontinue ED Edit	AL Activity Logs
HD Hold RN Renew	
FL Flag VF (Verify)	
Select Item(s): Next Screen// HD Hol	La
5 11 1 1 1 1 1 1 1 1 1 1 1 1 1 1 1 1 1	NTD10 TT // /TT \
Do you wish to place this order 'ON HO NATURE OF ORDER: WRITTEN// <b><enter></enter></b>	
COMMENTS:	W
1>TESTING	
2>	
EDIT Option: . <enter></enter>	
Enter RETURN to continue or '^' to ext	t: <enter></enter>

-----report continues-----

Notice that the order shows a status of "H" for hold in the right side of the Aspirin Tablet order below.

#### **Example: Place an Order on Hold (continued)**

```
Feb 25, 2001@21:27:57 Page: 1 of 2
PSJPATIENT1.ONE Ward: 1 EAST
  PID: 000-00-0001
                         Room-Bed: B-12
                                            Ht(cm): _
  DOB: 08/18/20 (80)
                                            Wt(kg): _
 *(1)Orderable Item: ASPIRIN TAB
                                                               <DIN>
     Instructions:
 *(2)Dosage Ordered: 650MG
         Duration:
                                             *(3)Start: 02/26/01 14:40
        Med Route: ORAL
                                             *(5) Stop: 02/28/01 24:00
 (6) Schedule Type: CONTINUOUS
 *(8)
      Schedule: QDAILY
 (9)
     Admin Times: 1440
      Provider: PSJPROVIDER,ONE [es]
*(10)
 (11) Special Instructions:
 (12) Dispense Drug
                                                       Inactive Date
ASPIRIN BUFFERED 325MG TAB
                                             2
        Enter ?? for more actions
DC Discontinue
                 ED (Edit)
                                            AL Activity Logs
HD Hold
                     RN (Renew)
                     VF (Verify)
FL Flag
Select Item(s): Next Screen// <Enter>
HOLD UNIT DOSE Feb 25, 2001@21:28:20 Page: 2 of 2
PSJPATIENT1,ONE Ward: 1 EAST
PID: 000-00-0001 Room-Bed: B-12
                                            Ht(cm): ____
  DOB: 08/18/20 (80)
                                            Wt(kg): _
(7)Self Med: NO
Entry By: PSJPROVIDER, ONE
                                        Entry Date: 02/25/01 21:25
(13) Comments:
TESTING
        Enter ?? for more actions
                 ED (Edit)
DC Discontinue
                                            AL Activity Logs
HD Hold
                      RN (Renew)
FL Flag
                      VF (Verify)
Select Item(s): Quit// <Enter>
Unit Dose Order Entry
                         Feb 25, 2001@21:30:15
                                                    Page: 1 of
  PATIENT1,ONE
PID: 000-00-0001
PSJPATIENT1,ONE
                          Ward: 1 EAST
                        Room-Bed: B-12
                                           Ht(cm): _
  DOB: 08/18/20 (80)
                                           Wt(kg): __
  Sex: MALE
                                         Admitted: 05/03/00
   Dx: TESTING
                                   Last transferred: ******
 1 ASPIRIN TAB
                                          C 02/26 02/28 H
        Give: 650MG ORAL QDAILY
        Enter ?? for more actions
PI Patient Information
                                SO Select Order
PU Patient Record Update
                                 NO New Order Entry
Select Action: Quit//
```

## 4.1.5.5. Renew

Medication orders (referred to in this section as orders) that may be renewed include the following:

- All non-complex active Unit Dose and IV orders.
- Orders that have been discontinued due to ward transfer or treating specialty change.
- Expired orders containing an administration schedule (Unit Dose and scheduled IV orders) that have not had a scheduled administration time since the last BCMA action was taken.
- Expired orders not containing an administration schedule (continuous IV orders) that
  have had an expired status less than the time limit defined in the EXPIRED IV TIME
  LIMIT field in the PHARMACY SYSTEM file.

Note: Complex Orders may only be renewed if all associated child orders are renewable.

# Renewing Orders with CPRS Overrides/Pharmacist Interventions

When renewing an order, if CPRS Provider Overrides and/or Pharmacy Interventions exist for the order, entering Y (Yes) at the prompt: "Order Check Overrides/Interventions exist for this order. Display? (Y/N)? Y//" displays the heading information first, followed by a summary of the Current CPRS Order Checks overridden by the Provider.

If current Pharmacist Interventions exist, they will display with the following fields (if populated), Heading, Intervention Date/Time, Provider, Pharmacist, Drug, Instituted By, Intervention, Recommendation, and Originating Package.

#### Example: Renew an Order with Provider Overrides/Interventions

```
torsades de pointes. - Monograph Available

Press RETURN to Continue or '^' to Exit :

** Current Pharmacist Interventions for this order **

Intervention Date/Time: 07/11/11 09:50

Pharmacist: PSJPHARMACIST,ONE Drug: TAMOXIFEN CITRATE 10MG TAB
Instituted By: PHARMACY
Intervention: CRITICAL DRUG INTERACTION
Originating Package: INPATIENT
```

**Note:** When Renewing an Order in Inpatient Medications, if Current CPRS Provider Overrides do not exist and Pharmacist Interventions do exist for the order, the following displays:

```
** Current Provider Overrides for this order **

No Provider Overrides to display
```

```
** Current Pharmacist Interventions for this order **

Intervention Date: 07/11/11 14:55

Provider: PSJPROVIDER,ONE Pharmacist: PSJPHARMACIST,ONE

Drug: WARFARIN NA (GOLDEN STATE) 1MG TAB

Instituted By: PHARMACY
Intervention: CRITICAL DRUG INTERACTION
Recommendation: OTHER Originating Package: INPATIENT

Other For Recommendation:
TEST INTERVENTION FOR CRITICAL DRUG-DRUG
```

## **Renewing Active Orders**

The following applies when the RN (Renew) action is taken on any order with a status of "Active":

- A new Default Stop Date/Time is calculated for the order using the same calculation applied to new orders. The starting point of the Default Stop Date/Time calculation is the date and time that the order was signed in CPRS or the date and time that the RN (Renew) action was taken in Inpatient Medications.
- The RN (Renew) action does not create a new order.
- The Start Date/Time is not available for editing when an order is renewed.

**Note**: Orders having a schedule type of One-Time or On Call must have a status of "Active" in order to be renewed.

(This page included for two-sided copying.)

## **Renewing Discontinued Orders**

IV and Unit Dose orders that have been discontinued, either through the (DC) Discontinue action or discontinued due to edit, cannot be renewed.

IV and Unit Dose medication orders that have been discontinued due to ward transfer or treating specialty change will allow the (RN) Renew action.

## **Renewing Expired Unit Dose Orders**

The following applies to expired Unit Dose orders having a schedule type of Continuous or PRN.

- 1. The RN (Renew) action will not be available on an order with a status of "Expired" if either of the following two conditions exist:
  - a. If the difference between the current system date and time and the last scheduled administration time is greater than the frequency of the schedule. This logic will be used for schedules with standard intervals (for example, Q7H).
  - b. If the current system date and time is greater than the time that the next dose is due. This logic is used for schedules with non-standard intervals (for example, Q6H 0600-1200-1800-2400).
- 2. A new Default Stop Date/Time is calculated for the order using the same calculation applied to new orders. The starting point of the Default Stop Date/Time calculation is the date and time that the order was signed in CPRS or the date and time that the RN (Renew) action was taken in Inpatient Medications.
- 3. The (RN) Renew action does not create a new order.
- 4. The Start Date/Time is not available for editing when an order is renewed.
- 5. The renewed order has a status of "Active."

## **Renewing Expired Scheduled IV Orders**

The following applies to only IV orders that have a scheduled administration time.

- 1. The RN (Renew) action is not available on a scheduled IV order with a status of "Expired" if either of the following two conditions exist:
  - a. If the difference between the current system date and time and the last scheduled administration time is greater than the frequency of the schedule. This logic is used for schedules with standard intervals (for example, Q7H).
  - b. If the current system date and time is greater than the time that the next dose is due. This logic is used for schedules with non-standard intervals (for example, Q6H 0600-1200-1800).
- 2. A new Default Stop Date/Time is calculated for the order using the same calculation applied to new orders. The starting point of the Default Stop Date/Time calculation is the date and time that the order was signed in CPRS or the date and time that the RN (Renew) action was taken in Inpatient Medications.
- 3. The RN (Renew) action does not create a new order.
- 4. The Start Date/Time is not available for editing when an order is renewed.
- 5. The renewed order has a status of "Active."

# **Renewing Expired Continuous IV Orders**

The following applies to IV orders that do not have a scheduled administration time.

- 1. For Continuous IV orders having a status of "Expired," the "Expired IV Time Limit" system parameter controls whether or not the RN (Renew) action is available. If the number of hours between the expiration date/time and the current system date and time is less than this parameter, the RN (Renew) action is allowed. This parameter has a range of 0 to 24 hours, and may be changed using the *PARameters Edit Menu* option.
- 2. If the RN (Renew) action is taken on a continuous IV order, a new Default Stop Date/Time is calculated using existing Default Stop Date/Time calculations. The starting point of the Default Stop Date/Time calculation is the date and time that the order was signed in CPRS or the date and time that the RN (Renew) action was taken in Inpatient Medications.
- 3. The RN (Renew) action does not create a new order.
- 4. The Start Date/Time is not available for editing when an order is renewed.
- 5. The renewed order has a status of "Active."

## **Renewing Complex Orders**

When an action of RN (Renew) is taken on one child order that is part of a Complex Order, a message will display informing the user that the order is part of a Complex Order, and the user is prompted to confirm that the action will be taken on all of the associated child orders.



52

#### Notes:

- 1. Only Complex Orders created with the conjunction AND will be available for renewal.
- 2. Orders created by checking the "Give additional dose now" box in CPRS, when ordered in conjunction with a Complex Order, will not be available for renewal.

## **Example: Renew a Complex Order**

ACTIVE UNIT DOSE	Feb 25, 2004@21:2	25:50 I	Page: 1 of	2
PSJPATIENT1, ONE	Ward: 1 EAST			
PID: 000-00-0001	Room-Bed: B-12	Ht(cm):	()	
DOB: 08/18/20 (80)		Wt(kg):	()	
*(1)Orderable Item: ASPIR	RIN TAB		<di< td=""><td>IN&gt;</td></di<>	IN>
Instructions:				
*(2)Dosage Ordered: 650M	/IG			
Duration:		*(3)Start	t: 03/26/01 14:	40
*(4) Med Route: ORAL	J	*/E) C+or	p: 03/28/01 24:	.00
(6) Schedule Type: CONT	TNUOUS	. (5) SCOF	p. 03/20/01 24.	. 00
*(8) Schedule: ODAI				
(9) Admin Times: 1440				
*(10) Provider: PSJE	PROVIDER,ONE [es]			
(11) Special Instruction	ns:			
(12) Dispense Drug		U/D	Inactive Date	
+ Enter ?? for mo		2		
+ Enter ?? for mo		AT Acti	ivity Logs	
HD Hold	RN Renew	ALI ACCI	IVILY LOGS	
FL Flag VF (Veri				
Select Item(s): Next Scre				
This order is part of a c		RENEW this order	r the	
following orders will be	RENEWED too.			
Press Return to continue.	/Enter>			
riess Recuiii to continue.	\Encer>			
DIGOXIN TAB		C 03/26 03	3/29 A	
Give: 200MG PO BI	ID			
DIGOXIN TAB		C 03/26 03	3/28 A	
Give: 100MG PO TI	ID			
Press Return to continue.	<enter></enter>			
RENEW THIS COMPLEX ORDER	SERIES? YES//			

## **Viewing Renewed Orders**

The following outlines what the user may expect following the renewal process:

- 1. The patient profile will contain the most recent renewal date in the Renewed field.
- 2. The patient detail will contain the most recent renewal date and time in the Renewed field.
- 3. The Activity Log will display the following:
  - ORDER EDITED activity, including the previous Stop Date/Time and the previous Provider (if a new Provider is entered at the time the order is renewed).
  - ORDER RENEWED BY PHARMACIST activity, including the pharmacist that renewed the order and the date and time that the RN (Renew) action was taken.

### **Example: Renewed Order in Profile View**

Inpatient Order Entry	Feb 25, 2004@21:25:50	Page: 1 of 1
PSJPATIENT1, ONE	Ward: 1 EAST	
PID: 000-00-0001	Room-Bed: B-12 Ht(cm):	)
DOB: 08/18/20 (83)		)
Sex: MALE	Admitted:	
Dx: TESTING	Last transferred:	*****
CrCL: <not found=""></not>	BSA (m2):	
	ACTIVE	
1 ASPIRIN TAB 650 Give: 650MG PO ODAI		03/28 A 03/27
GIVE: 650MG PO QDAI	ILL	
Enter ?? for more a	ctions	
PI Patient Information	SO Select Order	
PU Patient Record Update	NO New Order Entr	У
Select Action: Quit// 1		

## **Example: Renewed Order in Detailed Order View**

ACTIVE UNIT DOSE	Feb 25, 2004@21:25	:50 Page: 1 of 2	
PSJPATIENT1, ONE	Ward: 1 EAST		
PID: 000-00-0001	Room-Bed: B-12		
DOB: 08/18/20 (80)		Wt(kg):()	
+/1\0.1.11		2.11	
*(1)Orderable Item: ASPIRIN 'Instructions:	TAB	<din></din>	
*(2)Dosage Ordered: 650MG			
Duration:		*(3)Start: 03/26/04 14:40	
*(4) Med Route: ORAL		Renewed: 03/27/04 11:00	
, ,		*(5) Stop: 03/28/04 24:00	
(6) Schedule Type: CONTINU	OUS		
*(8) Schedule: QDAILY			
(9) Admin Times: 1440			
*(10) Provider: PSJPROV	IDER,ONE [es]		
(11) Special Instructions:			
(12) Dispense Drug		U/D Inactive Date	
ASPIRIN BUFFERED 325MG	TAB	2	
+ Enter ?? for more	actions		
DC Discontinue ED	, ,	AL Activity Logs	
	Renew		
FL Flag VF			
Select Item(s): Next Screen/	/		
ACTIVE UNIT DOSE	Feb 25, 2004@21:	28:20 Page: 2 of 2	
PSJPATIENT1, ONE	Ward: 1 EAST		
PID: 000-00-0001	Room-Bed: B-12	Ht(cm):()	
DOB: 08/18/20 (80)		Wt(kg):()	
+ (7) 0-15 M-1. NO			
(7)Self Med: NO			
Entry By: PSJPROVIDER, ONE		Entry Date: 03/25/04 21:25	
Renewed By: PSJPROVIDER, ONE		Energ Bacc 03/23/01 21-23	
(13) Comments:			
TESTING			
Fig. 1. 22. 5			
Enter ?? for more DC Discontinue ED	actions (Edit)	AL Activity Logs	
	(Renew)	AD ACCIVICY DOGS	
FL (Flag) VF	(Verify)		
Select Item(s): Quit// <ent< td=""><td></td><td></td><td></td></ent<>			
-			

## **Discontinuing a Pending Renewal**

When a pharmacist attempts to discontinue a pending renewal, the following message displays.

This order has a pending status. If this pending order is discontinued, the original order will still be active.

If this occurs, a pharmacist may discontinue a pending order, both orders, or exit the discontinue function. When a pending renewal is discontinued, the order will return to its previous status.

## **Orders That Change Status During Process of Renew**

Orders that are active during the renewal process but become expired during the pharmacy finishing process follow the logic described in Renewing Expired Unit Dose Orders, Renewing Expired Scheduled IV Orders, and Renewing Expired Continuous IV Orders.

## 4.1.5.6. Activity Log

This action allows viewing of a long or short activity log, dispense log, history log, or instructions history of the order. A short activity log only shows actions taken on orders and does not include field changes. The long activity log shows actions taken on orders and does include the requested Start and Stop Date/Time values. If a history log is selected, it will find the first order, linked to the order where the history log was invoked from, then show an order view of each order associated with it, in the order that they were created. If an instructions history log is selected, it will find the first order linked to the order where the history log was invoked from, then show each incremental change to the instructions in the order they were created. When a dispense log is selected, it shows the dispensing information for the order.

#### **Example: Activity Log**

```
ACTIVE UNIT DOSE
                            Sep 21, 2000 12:44:25
                                                           Page:
                                                                   1 of
PSJPATIENT1, ONE
                               Ward: 1 EAST
  PID: 000-00-0001
                                                 Ht(cm): ___
                            Room-Bed: B-12
   DOB: 08/18/20 (80)
                                                 Wt(kg): _
*(1)Orderable Item: AMPICILLIN CAP
      Instructions:
 *(2)Dosage Ordered: 500MG
          Duration:
                                                   *(3)Start: 09/07/00 15:00
 *(4) Med Route: ORAL
                                                   *(5) Stop: 09/21/00 24:00
 (6) Schedule Type: CONTINUOUS
 *(8)
      Schedule: QID
 (9) Admin Times: 01-09-15-20
       Provider: PSJPROVIDER,ONE [es]
*(10)
 (11) Special Instructions:
 (12) Dispense Drug
                                                   U/D
                                                              Inactive Date
AMPICILLIN 500MG CAP
                                                   1
         Enter ?? for more actions
DC Discontinue
                  ED Edit
                                                  AL Activity Logs
HD Hold
                       RN Renew
                        VF Verify
Select Item(s): Next Screen// AL Activity Logs
  1 - Short Activity Log
   2 - Long Activity Log
  3 - Dispense Log
   4 - History Log
   5 - Instructions History
Select LOG to display: 2 Long Activity Log
   Date: 09/07/00 14:07 User: PSJPHARMACIST,ONE
Activity: ORDER VERIFIED BY PHARMACIST
   Date: 09/07/00 14:07
                            User: PSJPHARMACIST, ONE
Activity: ORDER VERIFIED
   Field: Requested Start Date
Old Data: 09/07/00 09:00
   Date: 09/07/00 14:07
                            User: PSJPHARMACIST, ONE
Activity: ORDER VERIFIED
  Field: Requested Stop Date
Old Data: 09/07/00 24:00
Enter RETURN to continue or '^' to exit:
```

#### 4.1.5.7. Finish

When an order is placed or renewed by a provider through CPRS, the nurse or pharmacist needs to accept, finish, and/or verify this order. The same procedures are followed to finish the renewed order as to finish a new order with the following exceptions:

The PENDING RENEWAL orders may be speed finished. The user may enter an **F**, for finish, at the "Select ACTION or ORDERS:" prompt and then select the pending renewals to be finished. A prompt is issued for the Stop Date/Time. This value is used as the Stop Date/Time for the pending renewals selected. All other fields will retain the values from the renewed order.

**Note:** Order Checks happen during the finish process – refer to the <u>Notes and Screen Example</u> below.

When an action of FN (Finish) is taken on one child order that is part of a Complex Order, a message will display informing the user that the order is part of a Complex Order, and the user is prompted to confirm that the action will be taken on all of the associated child orders.

**Note:** Complex orders cannot be speed finished because it may not be appropriate to assign the same stop date to all components of a complex order.

#### **Example: Complex Unit Dose Orders with Overlapping Administration Times**

When finishing (FN) a complex unit dose drug order with overlapping admin times, after you select the order, a warning message is displayed with the warning and the overlapping admin times.

```
**WARNING**

The highlighted admin times for these portions of this complex order overlap.

Part 1 has a schedule of BID and admin time(s) of 10-22.

AND

Part 2 has a schedule of QDAY and admin time(s) of 10.

Please ensure the schedules and administration times are appropriate.

Press Return to continue...

Enter ?? for more actions

PI Patient Information SO Select Order

PU Patient Record Update NO New Order Entry
```

To finish the order, you must correct the order so that there are no overlapping admin times.

Select Action: Next Screen//

#### Example: Finish an Order

PENDING UNIT DOSE (ROUTINE) Feb 25, 2001@21:	37:08 Page: 1 of 2
PSJPATIENT1,ONE Ward: 1 EAST	
PID: 000-00-0001 Room-Bed: B-12	
DOB: 08/18/20 (80)	Wt(kg):()
*(1)Orderable Item: MULTIVITAMINS TAB	
Instructions: 1 TABLET	
*(2)Dosage Ordered: 1 TABLET	
Duration:	(3)Start: 02/26/01 14:40
*(4) Med Route: PO	REQUESTED START: 02/26/01 14:40
	(5) Stop: 02/28/01 24:00
(6) Schedule Type: FILL on REQUEST	
*(8) Schedule: QDAILY	
(9) Admin Times: 1440	
*(10) Provider: PSJPROVIDER,ONE [es]	
(11) Special Instructions:	
(12) Dispense Drug	U/D Inactive Date
	· · · · · · · · · · · · · · · · · · ·
MULTIVITAMIN TABLETS	1
+ Enter ?? for more actions	
BY Bypass FL Flag DC Discontinue FN Finish	
Select Item(s): Next Screen// FN Finish	
COMPLETE THIS ORDER AS IV OR UNIT DOSE? UNIT D	OSE // <enter></enter>
CONTESTS THIS ONDER AS IV OR UNIT DOSE: UNIT D	ODE// CHICCIP

------report continues------

Note: When finishing an order, if CPRS Order Checks/Provider Overrides and Pharmacist Interventions exist, they will display during the finish process. Heading information displays first, followed by a summary of the Current CPRS Order Checks overridden by the Provider, as well as the Overriding Provider, plus title, Override Entered By, plus title, Date/Time Entered, and the Override Reason.

#### Example: Finish an Order with Provider Overrides/Interventions

**Note:** If no Current CPRS Provider Overrides were entered at the time the order was created in CPRS, they will NOT display during finishing, and no heading or messages will display when finishing the Pending order in Inpatient Medications.

(This page included for two-sided copying.)

#### **Example: Finish an Order (continued)**

```
NON-VERIFIED UNIT DOSE
                            Feb 25, 2001@21:38:29 Page: 1 of 2
PSJPATIENT1,ONE
                               Ward: 1 EAST
   PID: 000-00-0001
                            Room-Bed: B-12
                                                 Ht(cm):
   DOB: 08/18/20 (80)
                                                 Wt(kg): _
 *(1)Orderable Item: MULTIVITAMINS TAB
      Instructions: 1 TABLET
 *(2)Dosage Ordered: 1 TABLET
                                                    (3)Start: 02/26/01 14:40
         Duration:
 *(4)
         Med Route: PO
                                             REQUESTED START: 02/26/01 14:40
                                                  (5) Stop: 02/28/01 24:00
 (6) Schedule Type: FILL on REQUEST
 *(8)
         Schedule: QDAILY
 (9)
       Admin Times: 1440
*(10)
         Provider: PSJPROVIDER, ONE [es]
 (11) Special Instructions:
(12) Dispense Drug
                                                   U/D
                                                              Inactive Date
     MULTIVITAMIN TABLETS
         Enter ?? for more actions
ED Edit
                                      AC ACCEPT
Select Item(s): Next Screen// AC ACCEPT
...accepting order.....
NON-VERIFIED UNIT DOSE Feb 25, 2001@21:38:45
                                                          Page:
                                                                   1 of
PSJPATIENT1,ONE
                            Ward: 1 EAST
   PID: 000-00-0001
                            Room-Bed: B-12
                                                 Ht(cm): _
  DOB: 08/18/20 (80)
                                                 Wt(kg):
 *(1)Orderable Item: MULTIVITAMINS TAB
      Instructions: 1 TABLET
 *(2)Dosage Ordered: 1 TABLET
                                                    (3)Start: 02/26/01 14:40
         Duration:
 *(4)
         Med Route: PO
                                             REQUESTED START: 02/26/01 14:40
                                                   (5) Stop: 02/28/01 24:00
 (6) Schedule Type: FILL on REQUEST
 *(8)
         Schedule: QDAILY
 (9)
       Admin Times: 1440
        Provider: PSJPROVIDER,ONE [es]
*(10)
(11) Special Instructions:
 (12) Dispense Drug
                                                              Inactive Date
   MULTIVITAMIN TABLETS
                                                   1
         Enter ?? for more actions
DC Discontinue
                   ED Edit
                                                  AL Activity Logs
HD (Hold)
FL Flag
                        RN (Renew)
VF Verify
Select Item(s): Next Screen// VF Verify
...a few moments, please.....
Pre-Exchange DOSES: <Enter>
ORDER VERIFIED.
Enter RETURN to continue or '^' to exit:
```

The requested Start date/time is added to the order view to indicate the date/time requested by the provider to start the order. This date/time is the CPRS Expected First Dose when no duration is received from CPRS.



**Note**: When an order is placed through CPRS prior to the next administration time for today, the <u>Expected First Dose</u> will be today at the next administration time. However, if the order is placed after the <u>last</u> administration time of the schedule for today, the Expected First Dose will be at the next administration time. The Expected First Dose displayed in CPRS displays as Requested Start Date/Time on the order view if no duration is received from CPRS. The Expected First Dose displays as the default Start Date/Time on the order view when a duration is received.

If the Dispense Drug or Orderable Item has a non-formulary status, this status will be displayed on the screen as "\*N/F\*" beside the Dispense Drug or Orderable Item.



**Note**: When the CPRS patch, OR\*3\*141, is installed on the user's system <u>AND</u> the order is electronically signed through the CPRS package, the electronically signed abbreviation, [es], will appear next to the Provider's Name on the order.

A prompt has been added to the finishing process, "COMPLETE THIS ORDER AS IV OR UNIT DOSE?" to determine if the user should complete the order as either an IV or Unit Dose order. The prompt will be displayed only if the user selected the *Inpatient Order Entry* option to finish the order. Also, the prompt will appear only if the correct combination of the entry in the IV FLAG in the

MEDICATION ROUTES file and the entry in the APPLICATION PACKAGES' USE field in the DRUG file for the order's Dispense Drug are found. The following table will help explain the different scenarios:

IV FLAG in the MEDICATION ROUTES file	Dispense Drug's Application	Which Order View screen will be displayed to the user	Special Processing
	Use		
IV	IV	IV	None
IV	Unit Dose	Unit Dose	Prompt user to finish order
			as IV or Unit Dose
IV	IV and	IV	Prompt user to finish order
	Unit Dose		as IV or Unit Dose
Non-IV	IV	IV	Prompt user to finish order
			as IV or Unit Dose
Non-IV	Unit Dose	Unit Dose	None
Non-IV	IV and	Unit Dose	Prompt user to finish order
	Unit Dose		as IV or Unit Dose

## 4.1.5.8. Flag



This option is only available to those users who hold the PSJ RPHARM key.

The flag action is available to alert the users that the order is incomplete or needs clarification. Flagging is applied to any orders that need more information or corrections from the clinician. When the user flags the order, an alert is sent to the specified user defining the information that is needed to process the medication order. The specified user can send a return alert with the needed information. The Activity Log will record the flagging activities including acknowledgement that the alert was viewed. The flag action can be performed in either CPRS or in Inpatient Medications.

When a flagged order appears on the order view, the order number on the left hand side will be highlighted using reverse video. The nurse, or any user without the PSJ RPHARM key, does not have the ability to flag or un-flag orders; however, they can view the flagged or un-flagged comments via the Activity Log.

#### **Example: Flagged Order**

Unit Dose Order Entry	Aug 22, 2002@07:44:06	Page: 1 of 1
PSJPATIENT1,ONE	Ward: 1 EAST	
		)
DOB: 02/14/54 (48)		()
Sex: MALE	Admitted:	
Dx: Sick	Last transferred:	
CrCL: <not found=""></not>	BSA (m2):	
	2 0 0 7 17 0	
	A C T I V E C 08/09	11/05 7
1 DOXEPIN CAP,ORAL Give: 200MG PO 08H	C 08/09	11/05 A
2 WARFARIN TAB	C 08/07	11/05 A
Give: 4MG PO TU-TH@	2000	
3 WARFARIN TAB	C 08/14	11/05 A
Give: 7MG PO QPM		
Enter 22 feet mans		
Enter ?? for more a		
PI Patient Information	SO Select Order	
PU Patient Record Update Select Action: Ouit//	NO New Order Entr	У
DCICCC MCCIOII, Ouic/		

# 4.1.5.9. Speed Actions

From the list of orders in the patient's profile, the pharmacist can select one or more of the orders on which to take action. The pharmacist can quickly discontinue this patient's orders by selecting Speed Discontinue, or quickly renewing an order by selecting Speed Renew. Other "quick" selections include Speed Finish and Speed Verify.



Note: Any orders placed through the Med Order Button cannot be Speed Discontinued.



**Note**: Complex orders cannot be speed finished because it may not be appropriate to assign the same stop date to all components of a complex order

# **4.1.6.** Discontinue All of a Patient's Orders [PSJU CA]

The *Discontinue All of a Patient's Orders* option allows a pharmacist or nurse to discontinue all of a patient's orders. Also, it allows a ward clerk to mark all of a patient's orders for discontinuation. If the ALLOW USER TO D/C ORDERS parameter is turned on to take action on active orders, then the ward clerk will also be able to discontinue orders. This ALLOW USER TO D/C ORDERS parameter is set using the *Inpatient User Parameter's Edit* option under the *PARameter's Edit Menu* option, which is under the *Supervisor's Menu*.

This option is then used to discontinue the selected orders. If a non-verified or pending order is discontinued, it is deleted completely from the system.

# **4.1.7.** Hold All of a Patient's Orders [PSJU HOLD ALL]

The *Hold All of a Patient's Orders* option allows a pharmacist to place all of a patient's active orders on hold in order to temporarily stop the medication from being dispensed, or take all of the patient's orders off of hold to restart the dispensing of the medication.

The option will not take action on individual orders that it finds already on hold. When this option is used to put all orders on hold, the system will print labels, for each medication order newly put on hold, indicating on the label that the medication is on hold. Also, the profile will notify the user that the patient's orders have been placed on hold; the letter **H** will be placed in the Status/Info column on the profile for each formerly active order.

When the option is used to take all orders off of hold, the system will reprint labels for the medication orders that were taken off hold and indicate on the label that the medication is off hold. Again, this option will take no action on individual orders that it finds were not on hold. The profile will display to the user that the patient's orders have been taken off hold.

#### Example 1: Hold All of a Patient's Orders

To take the orders off of hold, choose this same option and the following will be displayed:

#### Example 2: Take All of a Patient's Orders Off of Hold

```
Select Unit Dose Medications Option: HOld All of a Patient's Orders

Select PATIENT: PSJPATIENT2,TWO 000-00-0002 02/22/42 A-6

THIS PATIENT'S ORDERS ARE ON HOLD.

DO YOU WANT TO TAKE THIS PATIENT'S ORDERS OFF OF HOLD? Yes// <Enter> (Yes)......DONE!
```

**Note**: Individual orders can be placed on hold or taken off of hold through the *Order Entry* and *Non–Verified/Pending Orders* options.

# 4.1.8. Inpatient Profile [PSJ PR]

The *Inpatient Profile* option allows the user to view the Unit Dose and IV orders of a patient simultaneously. The user can conduct the Inpatient Profile search by ward group, ward, or patient. If the selection to sort is by ward, the administration teams may be specified. The default for the administration team is ALL and multiple teams may be entered. If selecting by ward or ward group, the profile may be sorted by patient name or room-bed. To print Outpatients, the user should select the ward group ^OTHER or print by Patient.

When the user accesses this option from the Unit Dose Medications module for the first time within a session, a prompt is displayed to select the IV room. When only one active IV room exists, it will be selected automatically. The user is then given the label and report devices defined for the IV room chosen. If no devices have been defined, the user will be given the opportunity to choose them. If this option is exited and then re-entered within the same session, the current label and report devices are shown.

In the following description, viewing a profile by patient is discussed; however, ward and ward group are handled similarly. The orders on the profile are sorted first by status (ACTIVE, NON-VERIFIED, NON-VERIFIED COMPLEX, PENDING RENEWALS, PENDING COMPLEX, PENDING, RECENTLY DISCONTINUED/EXPIRED)then alphabetically by SCHEDULE TYPE.

The HOURS OF RECENTLY DC/EXPIRED field (#7) has been created in the INPATIENT WARD PARAMETERS file (#59.6). The Inpatient Medications profiles will display the recently discontinued/expired orders that fall within the number of hours specified in this field. The value defined in this field will take precedence over the Inpatient System parameter. The inpatient ward parameter allows for a minimum value of one (1) hour and a maximum value of one hundred twenty (120) hours. The Inpatient Ward Parameters Edit [PSJ IWP EDIT] option allows the user to edit this new ward parameter. If this parameter is not set the software will use the value in the HOURS OF RECENTLY DC/EXPIRED field (#26.8) in the PHARMACY SYSTEM file (#59.7). If neither parameter is set the software will default to twenty-four (24) hours.

The HOURS OF RECENTLY DC/EXPIRED field (#26.8) has been created in the PHARMACY SYSTEM file (#59.7). The Inpatient Medications profiles will display the recently discontinued/expired orders that fall within the number of hours specified in this field. This parameter allows for a minimum value of one (1) hour and a maximum value of one hundred twenty (120) hours. The Systems Parameters Edit [PSJ SYS EDIT] option includes the ability for a user to edit this inpatient site parameter. If neither parameter is set the software will default to twenty-four (24) hours.

On the medication profile in the status column, the codes and the action they represent are as follows:

Order Status: The current status of the order. These statuses include:

- A Active
- N Non-Verified
  - O On Call (IV orders only)
- I Incomplete
- HP Placed on hold by provider through CPRS
- H Placed on hold via backdoor Pharmacy
- E Expired
- DP Discontinued by provider through CPRS
- DE Discontinued due to edit via backdoor Pharmacy (Unit Dose orders only)
- D Discontinued via backdoor Pharmacy (IV & UD); discontinued due to edit via backdoor Pharmacy (IV)

The Status column will also display some additional discontinue type actions performed on the order. The codes and the action they represent are as follows:

- DF Discontinued due to edit by a provider through CPRS
- DD Auto discontinued due to death
- DA Auto discontinued due to patient movements

```
Wt(kg). 2011/01
Admitted: 12/11/01
  Sex: MALE
  Dx: HE IS A PAIN.
                          Last transferred: 12/11/01
 CrCL: <Not Found>
                                BSA (m2):
  ----ACTIVE----
 1 CEFAZOLIN 1 GM
                                C 06/12 06/22 H
     in 5% DEXTROSE 50 ML Q8H
   CIMETIDINE TAB
                                C 06/12 07/12 A
      Give: 300MG PO BID
     FUROSEMIDE TAB
                                C 06/01 06/15 HP
     Give: 40MG PO OAM
       -----NON-VERIFIED-------
   CAPTOPRIL TAB
                                C 06/14 06/28 N
      Give: 25MG PO BID
```

```
HEPARIN/DEXTROSE INJ, SOLN
       Give: IV
                                                 **** P NF
    LACTULOSE SYRUP
        Give: 10GM/15ML PO BID PRN
        Give: IV
      LACTULOSE SYRUP
        Give: 10GM/15ML PO BID PRN
       ---- RECENTLY DISCONTINUED/EXPIRED (LAST 8 HOURS) -----
  8 FOLIC ACID TAB C 06/14 06/16 D
        Give: 1MG PO QAM
    GENTAMICIN 80 MG
                                         C 06/12 06/12 DE
      in 5% DEXTROSE 100 ML Q8H
 10
      ISONIAZID TAB
                                         C 04/03 04/17 DF
       Give: 300MG PO OD
 11 POTASSIUM CHLORIDE 10MEQ
                                        C 06/12 06/12 DA
      in 5% DEXTROSE 1000 ML Q8H
 12 POTASSIUM CHLORIDE 40 MEQ
                                         C 06/12 06/12 DD
      in 5% DEXTROSE 250 ML 120 ml/hr
 13 PROPRANOLOL TAB
                                         C 06/15 06/20 DP
        Give: 40MG PO Q6H
 14
    THIAMINE TAB
                                         C 04/03 04/17 E
       Give: 100MG PO BID
Enter ?? for more actions
PI Patient Information SO Select Order
PU Patient Record Update NO New Order Entry
```

After the user selects the patient for whom a profile view is needed, the length of profile is chosen. The user can choose to view a long or short profile or, if the user decides not to view a profile for the chosen patient, "**NO Profile**" can be selected. When "**NO Profile**" is chosen, the system will return to the "Select PATIENT:" prompt and the user may choose a new patient.

Once the length of profile is chosen, the user can print the patient profile (by accepting the default or typing **P** at the "SHOW PROFILE only, EXPANDED VIEWS only, or BOTH: Profile//" prompt), an expanded view of the patient profile (by typing **E**), or both (by typing **B**). The expanded view lists the details of each order for the patient. The activity logs of the orders can also be printed when the expanded view or both, the expanded view and profile, are chosen.

The advantage of this option is that by viewing the combined Unit Dose/IV profile of a patient, the user can quickly determine if any corrections or modifications need to be made for existing or future orders based on Unit Dose or IV medications already being received by the patient. Sometimes the pharmacist must revise a prospective order for a patient based on the Unit Dose or IV medications already prescribed for the patient.



**Note**: For Unit Dose orders, the long activity log shows all activities of an order, while the short activity log excludes the field changes, and shows only the major activities.

#### **Example: Inpatient Profile**

```
Select Unit Dose Medications Option: IPF Inpatient Profile
Select by WARD GROUP (G), WARD (W), or PATIENT (P): Patient <Enter>
Select PATIENT: PSJPATIENT1, ONE
                                        000-00-0001 08/18/20 1 EAST
Select another PATIENT: <Enter>
SHORT, LONG, or NO Profile? SHORT// <Enter> SHORT
Show PROFILE only, EXPANDED VIEWS only, or BOTH: PROFILE// BOTH
Show SHORT, LONG, or NO activity log? NO// SHORT
Select PRINT DEVICE: 0;80 NT/Cache virtual TELNET terminal
             INPATIENT MEDICATIONS 09/21/00 12:33
                SAMPLE HEALTHCARE SYSTEM
PSJPATIENT1,ONE Ward: 1 EAST PID: 000-00-0001 Room-Bed: B-12
                        Ward: 1 EAST
                                            Ht(cm): ____(___
   DOB: 08/18/20 (80)
                                             Wt(kg): .
   Sex: MALE
                                           Admitted: 05/03/00
   Dx: TESTING
 CrCL: <Not Found>
                                          BSA (m2):
Allergies:
  ADR:
  ---- A C T I V E --
                                          C 09/07 09/21 A
  Give: 500MG PO QID
     Give: 100MG PO Q24H
Patient: PSJPATIENT1,ONE
                                   Status: ACTIVE
Orderable Item: AMPICILLIN CAP
 Instructions:
Dosage Ordered: 500MG
                                       Start: 09/07/00 15:00
Stop: 09/21/00 24:00
     Duration:
    Med Route: ORAL (PO)
Schedule Type: CONTINUOUS
    Schedule: QID
  Admin Times: 01-09-15-20
    Provider: PSJPROVIDER,ONE [es]
                           [es]
Units Units Inde
                                                      Inactive
Dispense Drugs
AMPICILLIN 500MG CAP
ORDER NOT VERIFIED
Entry By: PSJPROVIDER, ONE
                                            Entry Date: 09/07/00 13:37
Enter RETURN to continue or '^' to exit:
   Date: 09/07/00 14:07 User: PSJPHARMACIST,ONE
Activity: ORDER VERIFIED BY PHARMACIST
```

-----report continues------

# **Example: Inpatient Profile (continued)**

```
Patient: PSJPATIENT1, ONE
                                                Status: NON-VERIFIED
Orderable Item: DOXEPIN CAP, ORAL
 Instructions:
Dosage Ordered: 100MG
     Duration:
                                                 Start: 09/20/00 09:00
    Med Route: ORAL (PO)
                                                  Stop: 10/04/00 24:00
Schedule Type: NOT FOUND
     Schedule: Q24H
   (No Admin Times)
     Provider: PSJPROVIDER, ONE [es]
Special Instructions: special for DOXEPIN
                                            Units Units InactU/D Disp'd Ret'd Date
                                                                 Inactive
Dispense Drugs
DOXEPIN 100MG U/D
DOXEPIN 25MG U/D
                                            1
ORDER NOT VERIFIED
Self Med: NO
Entry By: PSJPROVIDER, ONE
                                                  Entry Date: 09/19/00 09:55
```

# 4.2. IV Menu Option [PSJI MGR]

The *IV Menu* option is used to access the order entry, patient profiles, and various reports and is the main starting point for the IV system.

#### **Example: IV Menu**

```
Select IV Menu Option: ?
  CRL
         Change Report/Label Devices (IV)
  CIR Change to Another IV Room (IV)
         Drug Inquiry (IV)
  ECO
         Edit Clinic Med Orders Start Date/Time
  IOE Inpatient Order Entry
  IPF Inpatient Profile
         Barcode ID - Return and Destroy (IV)
         Check Drug Interaction
         Label Menu (IV) ...
         Manufacturing List (IV)
         Order Entry (IV)
         Profile (TV)
         REPorts (IV) ...
         RETurns and Destroyed Entry (IV)
         SUPervisor's Menu (IV) ...
         SUSpense Functions (IV) ..
         Update Daily Ward List (IV)
```

Within the Inpatient Medications package, there are two different paths that the pharmacist can take to enter a new IV order or take action on an existing order. They are (1) *Order Entry (IV)* and (2) *Inpatient Order Entry*. Each of these paths differs by the prompts that are presented. Once the pharmacist has reached the point of entering a new order or selecting an existing order, the process becomes the same for each path.

Patient locks and order locks are incorporated within the Inpatient Medications package. When a user (User 1) selects a patient through either of the two paths, *Order Entry (IV) or Inpatient Order Entry*, and this patient has already been selected by another user (User 2), the user (User 1) will see a message that another user (User 2) is processing orders for this patient. This will be a lock at the patient level within the Pharmacy packages. When the other user (User 2) is entering a new order for the patient, the user (User 1) will not be able to access the patient due to a patient lock within the VistA packages. A lock at the order level is issued when an order is selected through Inpatient Medications for any action other than new order entry. Any users attempting to access this patient's order will receive a message that another user is working on this order. This order level lock is within the VistA packages.

The two different paths for entering a new order or taking an action on an existing order are summarized below.

# 4.2.1. Order Entry (IV) [PSJI ORDER]

The *Order Entry (IV)* [PSJI ORDER] option allows the pharmacist to complete, edit, renew, and discontinue orders and to place existing orders on hold or on call. This option also allows the user to create new orders and new labels. A long profile can be chosen to review all of the patient's IV orders, or the user can bypass the profile by selecting NO Profile, and proceed directly to order entry. The profile is essentially the same as that generated by the *Profile (IV)* option. The long profile shows all orders, including discontinued and expired orders. The short profile omits the discontinued and expired orders.

The *Order Entry (IV)* [PSJI ORDER] option also allows for processing of clinic orders. New clinic orders cannot be created. Clinic orders are displayed separately from non-clinic orders.

After selecting the *Order Entry (IV)* option from the *IV Menu* option, the pharmacist will be prompted to select the patient. At the "Select PATIENT:" prompt, the user can enter the patient's name or enter the first letter of the patient's last name and the last four digits of the patient's social security number (e.g., P0001). The Patient Information Screen is displayed, as shown in the following example.

Before the Patient Information screen displays, if the patient selected has no allergy assessment on file, the following prompt displays to the pharmacist/user:

"NO ALLERGY ASSESSMENT exists for this patient! Would you like to enter one now?"

- If the pharmacist/user enters 'YES,' he/she is prompted to enter the allergy information.
- If the pharmacist/user enters 'NO,' a pharmacist intervention is created, with a type of 'NO ALLERGY ASSESSMENT.' The pharmacist/user is then prompted for Provider and Recommendation information.

**Note:** If the selected patient is Sensitive, Discharged, both Sensitive and Discharged, or Deceased, there are variations in the Order Entry process and in the prompts that display to the pharmacist/user.

#### Example: Pharmacist Answers 'Yes' and Enters Allergy Information

#### Example: Pharmacist Answers 'No' and Intervention is Created

```
Select PATIENT: PSJPATIENT1, ONE

NO ALLERGY ASSESSMENT exists for this patient!

Would you like to enter one now? No// N (No)

Now creating Pharmacy Intervention

PROVIDER:

Select one of the following:

1 UNABLE TO ASSESS
2 OTHER

RECOMMENDATION: ^

See 'Pharmacy Intervention Menu' if you want to delete this intervention or for more options.

Press Return to continue...
```

(This page included for two-sided copying.)

#### **Example: Patient Information**

Patient Information	Feb 28, 2011@09:15:52	Page: 1 of	1
BCMA, EIGHTYNINE-PATIENT	Ward: BCMA	A	
PID: 666-33-0089	Room-Bed: 13-A	Ht(cm):(	)
DOB: 04/07/35 (75)		Wt(kg): (	)
Sex: FEMALE		tted: 02/08/02	
Dx: BROKEN LEG		rred: ******	
CrCL: <not found=""></not>	BSA	(m2):	
Allergies - Verified: STRAW	BERRIES		
Non-Verified:			
Remote: No rem	note data available		
Adverse Reactions:			
Inpatient Narrative:			
Outpatient Narrative:			
Enter ?? for more	actions		
PU Patient Record Update	NO New Order	Entry	
DA Detailed Allergy/ADR List		-	
VP View Profile	IN Interventi	on nena	
Select Action: View Profile	//		
Defect Meeton. View Hollie,			

The pharmacist can now enter a Patient Action at the "Select Action: View Profile//" prompt in the Action Area of the screen.

# **4.2.2.** Inpatient Order Entry [PSJ OE]

The *Inpatient Order Entry* [PSJ OE] option allows the pharmacist to complete, create, edit, renew, and discontinue IV and Unit Dose orders, as well as put existing IV and Unit Dose orders on hold for any patient, while remaining in the IV module. The IV orders can also be put on call. This option expedites order entry since the pharmacist is not required to change modules to enter IV and Unit Dose orders.

The *Inpatient Order Entry* [PSJ OE] option also allows for processing of clinic orders. New clinic orders cannot be created. Clinic orders are displayed separately from non-clinic orders.

When the user accesses the *Inpatient Order Entry* [PSJ OE] option for the first time within a session, a prompt is displayed to select the IV room in which to enter orders. When only one active IV room exists, the system will automatically select that IV room. The user is then given the label and report devices defined for the IV room chosen. If no devices have been defined, the user will be given the opportunity to choose them. If this option is exited and then re-entered within the same session, the current label and report devices are shown. The following example shows the option re-entered during the same session.

# **Example: Inpatient Order Entry**

```
Select IV MENU Option: IOE Inpatient Order Entry

You are signed on under the BIRMINGHAM ISC IV ROOM

Current IV LABEL device is: NT TELNET TERMINAL
```

```
Current IV REPORT device is: NT TELNET TERMINAL
Select PATIENT: PSJPATIENT1, ONE
```

At the "Select PATIENT:" prompt, the user can enter the patient's name or enter the first letter of the patient's last name and the last four digits of the patient's social security number (e.g., P0001).

Before the Patient Information screen displays, if the patient selected has no allergy assessment on file, the following prompt displays to the pharmacist/user:

"NO ALLERGY ASSESSMENT exists for this patient! Would you like to enter one now?"

- If the pharmacist/user enters 'YES,' he/she is prompted to enter the allergy information.
- If the pharmacist/user enters 'NO,' a pharmacist intervention is created, with a type of 'NO ALLERGY ASSESSMENT.' The pharmacist/user is then prompted for Provider and Recommendation information.

**Note:** If the selected patient is Sensitive, Discharged, both Sensitive and Discharged, or Deceased, there are variations in the Order Entry process and in the prompts that display to the pharmacist/user.

# Example: Pharmacist Answers 'Yes' and Enters Allergy Information

#### Example: Pharmacist Answers 'No' and Intervention is Created

```
Select PATIENT: PSJPATIENT1, ONE

NO ALLERGY ASSESSMENT exists for this patient!

Would you like to enter one now? No// N (No)

Now creating Pharmacy Intervention

PROVIDER:

Select one of the following:

1 UNABLE TO ASSESS
2 OTHER

RECOMMENDATION: ^

See 'Pharmacy Intervention Menu' if you want to delete this intervention or for more options.

Press Return to continue...
```

# The Patient Information Screen is displayed:

#### **Example: Patient Information**

```
Patient Information
                              Feb 28, 2011@09:15:52
                                                                        1 of 1
#ED 28, 2011@09:15:52 Pag

BCMA,EIGHTYNINE-PATIENT Ward: BCMA

PID: 666-33-0089 Room-Bed: 13-A Ht(cm): ___

DOB: 04/07/35 (75) Wt(kg):
                                                                        Α
                                           Sex: FEMALE
   Dx: BROKEN LEG
                                          Last transferred: ******
Allergies - Verified: STRAWBERRIES
       Non-Verified:
              Remote: No remote data available
  Adverse Reactions:
Inpatient Narrative:
Outpatient Narrative:
          Enter ?? for more actions
                              NO New Order Entry
IN Intervention More
PU Patient Record Update
DA Detailed Allergy/ADR List
                                         IN Intervention Menu
VP View Profile
Select Action: View Profile//
```

The pharmacist can now enter a Patient Action at the "Select Action: View Profile//" prompt in the Action Area of the screen.

# 4.2.3. Patient Actions

The Patient Actions are the actions available in the Action Area of the List Manager Screen. These actions pertain to the patient information and include editing, viewing, and new order entry.

# 4.2.3.1. Patient Record Update

The Patient Record Update action allows editing of the Inpatient Narrative and the Patient's Default Stop Date and Time for Unit Dose Order entry.

# **Example: Patient Record Update**

```
Feb 28, 2011@09:15:52 Page: 1 of 1
Patient Information
Last transferred: ******
   Dx: BROKEN LEG
Allergies - Verified: STRAWBERRIES
      Non-Verified:
           Remote: No remote data available
  Adverse Reactions:
Inpatient Narrative:
Outpatient Narrative:
        Enter ?? for more actions
PU Patient Record Update NO New Order Entry
DA Detailed Allergy/ADR List IN Intervention Me:
                                  IN Intervention Menu
VP View Profile
Select Action: View Profile//
```

The "INPATIENT NARRATIVE: INP NARR.../" prompt allows the pharmacist to enter information in a free text format, up to 250 characters.

The "UD DEFAULT STOP DATE/TIME:" prompt accepts the date and time entry to be used as the default value for the STOP DATE/TIME of the Unit Dose orders during order entry and renewal processes. This value is used only if the corresponding ward parameter is enabled. The order entry and renewal processes will sometimes change this date and time.



**Note**: If the Unit Dose order, being finished by the pharmacist, is received from CPRS and has a duration assigned, the UD DEFAULT STOP DATE/TIME is displayed as the Calc Stop Date/Time.

When the SAME STOP DATE ON ALL ORDERS parameter is set to Yes, the module will assign the same default stop date for each patient. This date is initially set when the first order is entered for the patient, and can change when an order for the patient is renewed. This date is shown as the default value for the stop date of each of the orders entered for the patient.

**Note**: If this parameter is not enabled, the user can still edit a patient's default stop date. Unless the parameter is enabled, the default stop date will not be seen or used by the module.

Examples of Valid Dates and Times:

- JAN 20 1957 or 20 JAN 57 or 1/20/57 or 012057
- T (for TODAY), T+1 (for TOMORROW), T+2, T+7, etc.
- T-1 (for YESTERDAY), T-3W (for 3 WEEKS AGO), etc.
- If the year is omitted, the computer uses CURRENT YEAR. Two-digit year assumes no more than 20 years in the future, or 80 years in the past.
- If only the time is entered, the current date is assumed.
- Follow the date with a time, such as JAN 20@10, T@10AM, 10:30, etc.
- The pharmacist may enter a time, such as NOON, MIDNIGHT, or NOW.
- The pharmacist may enter NOW+3' (for current date and time Plus 3 minutes \*Note--the Apostrophe following the number of minutes)
- <u>Time is REQUIRED in this response.</u>

# 4.2.3.2. New Order Entry

The New Order Entry action, from the *Inpatient Order Entry* option, allows the pharmacist to enter new Unit Dose and IV orders for the patient. Only one user is able to enter new orders on a selected patient due to the patient lock within the VistA applications. This minimizes the chance of duplicate orders.

For IV order entry, the pharmacist must bypass the "Select DRUG:" prompt (by pressing **<Enter>**) and then choosing the IV Type at the "Select IV TYPE:" prompt. The following are the prompts that the pharmacist can expect to encounter while entering a new IV order for the patient.

# • "Select IV TYPE:"

IV types are admixture, piggyback, hyperal, syringe, and chemotherapy. An admixture is a Large Volume Parenteral (LVP) solution intended for continuous parenteral infusion. A piggyback is a small volume parenteral solution used for intermittent infusion. Hyperalimentation (hyperal) is long-term feeding of a protein-carbohydrate solution. A syringe IV type order uses a syringe rather than a bottle or a bag. Chemotherapy is the treatment and prevention of cancer with chemical agents.

When an order is received from CPRS, Inpatient Medications will accept and send updates to IV Types from CPRS. When an IV type of Continuous is received, Inpatient Medications defaults to an IV type of Admixture. However, when an IV type of Intermittent is received, Inpatient Medications defaults to an IV type of piggyback.

# • "Select ADDITIVE:"

There can be any number of additives for an order, including zero. An additive or additive synonym can be entered. If the Information Resources Management Service (IRMS) Chief/Site Manager or Application Coordinator has defined it in the IV ADDITIVES file, the pharmacist may enter a quick code for an additive. The quick code allows the user to pre-define certain fields, thus speeding up the order entry process. The **entire** quick code name must be entered to receive all pre-defined fields in the order.



**Note:** Drug inquiry is allowed during order entry by entering two question marks (??) at the STRENGTH prompt for information on an additive or solution.

When an additive is chosen, if an active drug text entry for the Dispense Drug and/or Orderable Item linked to this additive exists, then the prompt, "Restriction/Guideline(s) exist. Display?:" will be displayed along with the corresponding defaults. The drug text indicator will be <**DIN**> and will be displayed on the right side of the IV Type on the same line. This indicator will be highlighted.

If the Dispense Drug tied to the Additive or the Orderable Item has a non-formulary status, this status will be displayed on the screen as "\*N/F\*" beside the Additive or Orderable Item.

# • "Select SOLUTION:"

There can be any number of solutions in any order, depending on the type. It is even possible to require zero solutions when an additive is pre-mixed with a solution. If no solutions are chosen, the system will display a warning message, in case it is an oversight, and gives an opportunity to add one. The pharmacist may enter an IV solution or IV solution synonym.

When a solution is chosen, if an active drug text entry for the Dispense Drug and/or Orderable Item linked to this solution exists, then the prompt, "Restriction/Guideline(s) exist. Display?:" will be displayed along with the corresponding defaults. The drug text indicator will be <**DIN**> and will be displayed on the right side of the IV Type on the same line. This indicator will be highlighted.

If the Dispense Drug tied to the Solution or the Orderable Item has a non-formulary status, this status will be displayed on the screen as "\*N/F\*" beside the Solution or Orderable Item.

### • "INFUSION RATE:"

The infusion rate is the rate at which the IV is to be administered. This value, in conjunction with the total volume of the hyperal or the admixture type, is used to determine the time covered by one bag; hence, the system can predict the bags needed during a specified time of coverage. This field is free text for piggybacks. For admixtures, a number that will represent the infusion rate must be entered. The pharmacist can also specify the # of bags per day that will be needed. **Example:** 125 = 125 ml/hour (IV system will calculate bags needed per day), 125@2 = 125 ml/hour with 2 labels per day, Titrate@1 = Titrate with 1 label per day. The format of this field is either a number only or <FREE TEXT > @ <NUMBER OF LABELS PER DAY > (e.g., Titrate @ 1).

When an order is received from CPRS, Inpatient Medications accepts infusion rates in both ml/hour and as "infuse over time." In the Order View screen, for orders with an IV Type considered Intermittent, the infusion rate will display as "infuse over" followed by the time. For example, infuse over 30 minutes.

**Note:** If an administration time(s) is defined, the number of labels will reflect the administration time(s) for the IVPB type orders. **Example:** one administration time of 12:00 is specified. The infusion rate is entered as 125@3. Only 1 label will print.

# • "MED ROUTE:"

Inpatient Medications uses the medication route provided by CPRS as the default when finishing an IV order, and transmits any updates to an order's medication route to CPRS.

Inpatient Medications determines the default medication route for a new order entered through Inpatient Medications and sends the full Medication Route name for display on the BCMA VDL.

This is the administration route to be used for the order. If a Medication Route is identified for the selected Orderable Item, it will be used as the default for the order. Inpatient Medications applies the Medication Route provided by CPRS as the default when finishing an IV order.

- If no medication route is specified, Inpatient Medications will use the Medication Route provided by CPRS as the default when finishing an IV order.
- If updates are made to the medication route, Inpatient Medications will transmit any updates to an order's Medication Route to CPRS.
- Inpatient Medications determines the default Medication Route for a new order.
- Inpatient Medications sends the full Medication Route name for display on the BCMA VDL.

#### "SCHEDULE:"

This prompt occurs on piggyback and intermittent syringe orders. Schedules must be selected from the ADMINISTRATION SCHEDULE file, with the following exceptions:

- Schedule containing PRN: (Ex. TID PC PRN). If the schedule contains PRN, the base schedule must be in the ADMINISTRATION SCHEDULE file.
- Day of Week schedules (Ex. MO-FR or MO-FR@0900)
- Admin Time Only schedules (Ex. 09-13)



**Note**: Order entry will permit the entry of a Day-of-Week schedule in the following format: days@schedule name (e.g. MO-WE-FR@BID, TU@Q6H).

**Note:** Inpatient Medications will translate a Day of Week schedule into appropriate administration times. For example: "MO-WE-FR@BID" is translated to "MO-WE-FR@BID"

FR@10-22". The schedule after the "@" will be a valid schedule from the ADMINISTRATION SCHEDULE file (#51.1).

# • "ADMINISTRATION TIME:"

This is free text. The pharmacist might want to enter the times of dose administration using military time such as 03-09-15-21. Administration times must be entered in a two or four digit format. If multiple administration times are needed, they must be separated by a dash (e.g., 09-13 or 0900-1300). This field must be left blank for odd schedules (e.g., Q16H).

# • "OTHER PRINT INFO:"

The system allows a word processing entry of unlimited free text. For new order entry, when Other Print Info is added, the pharmacist is prompted whether to flag this field for display in a BCMA message box. When finishing orders placed through CPRS, where the Provider Comments are not too long to be placed in this field, the pharmacist is given the option to copy the comments into this field. Should the pharmacist choose to copy and flag these comments for display in a BCMA message box on the VDL, an exclamation mark "!" will appear in the order next to this field.

The following menu choices regarding copying of provider comments are available:

- Y Yes (copy) This will copy Provider Comments into the Other Print Info field.
- N No (don't copy) This will bypass copying Provider Comments.
- ! Copy and flag for display in a BCMA Message Box This will copy Provider Comments into the Other Print Info field and flag for display in a BCMA Message Box.
- E Copy and Edit This will copy Provider Comments into the Other Print Info field and open in a word processing window for editing.

The system enables the pharmacist to review the provider comments received from CPRS during the finishing of an IV order. A maximum of 60 characters of text is printed on the IV label from Other Print Info. When Other Print Info exceeds 60 characters, the message: "Instructions too long. See Order View or BCMA for full text." appears on the IV label.

Before the pharmacist enters Other Print Info information, the message: "WARNING, IF OTHER PRINT INFO exceeds one line of 60 characters, 'Instructions too long. See Order View or BCMA for full text.' prints on the IV label instead of the full text."

After the pharmacist enters Other Print Info information, if the entry exceeds one line of 60 characers, the message: "WARNING OTHR PRINT INFO exceeds one line of 60 characers, 'Instructions too long. See Order View or BCMA for full text.' prints on the IV label instead of the full text."

#### **Example: Other Print Info**

```
OTHER PRINT INFO
This text is Other Print Info

Would you like to flag the Other Print Info field for display in a BCMA

Message box?

Select one of the following:

Y Yes

N No

Flag the Other Print Info (Yes/No): y Yes
```

**Note:** For "DONE" Orders (CPRS Med Order) <u>only</u>, the Provider Comments are automatically placed in the Other Print Info. If the Provider Comments are greater than 60 characters, Other Print Info will display "REFERENCE PROVIDER COMMENTS IN CPRS FOR INSTRUCTIONS."

#### • "START DATE / TIME:"

The system calculates the default start date/time for order administration based on the DEFAULT START DATE CALCULATION field in the INPATIENT WARD PARAMETERS file. This field allows the site to use the NEXT or CLOSEST administration or delivery time, or NOW, which is the order's login date/time as the default start date. When NOW is selected for this parameter, it will <u>always</u> be the default start date/time for IVs. This may be overridden by entering the desired date/time at the prompt.

When NEXT or CLOSEST is used in this parameter and the IV is a continuous-type IV order, the default answer for this prompt is based on the delivery times for the IV room specified for that order entry session. For intermittent type IV orders, if the order has administration times, the start date/time will be the NEXT or CLOSEST administration time depending on the parameter. If the intermittent type IV order does not have administration times, the start date/time will round up or down to the closest hour. The Site Manager or Application Coordinator can change this field.

# "STOP DATE / TIME:"

The system calculates the default Stop Date/Time for order administration based on the STOP TIME FOR ORDER site parameter. The default date shown is the least of (1) the <IV TYPE> GOOD FOR HOW MANY DAYS site parameter (where <IV TYPE> is LVPs, PBs, etc.), (2) the NUMBER OF DAYS FOR IV ORDER field (found in the IV ADDITIVES file) for all additives in this order, or (3) the DAY (nD) or DOSE (nL) LIMIT field (found in the PHARMACY ORDERABLE ITEM file) for the orderable item associated with this order. The Site Manager or Application Coordinator can change these fields.

(This page included for two-sided copying.).

#### • "NATURE OF ORDER:"

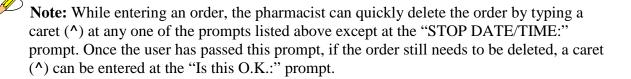
This is the method the provider used to communicate the order to the user who entered or took action on the order. Nature of Order is defined in CPRS. "Written" will be the default for new orders entered. When a new order is created due to an edit, the default will be Service Correction. The following table shows some Nature of Order examples.

Nature of Order	Description	Prompted for Signature in CPRS?	Chart Copy Printed?
Written	The source of the order is a written doctor's order	No	No
Verbal	A doctor verbally requested the order	Yes	Yes
Telephoned	A doctor telephoned the service to request the order	Yes	Yes
Service Correction	The service is discontinuing or adding new orders to carry out the intent of an order already received	No	No
Duplicate	This applies to orders that are discontinued because they are a duplicate of another order	No	Yes
Policy	These are orders that are created as a matter of hospital policy	No	Yes

The Nature of Order abbreviation will display on the order next to the Provider's Name. The abbreviations will be in lowercase and enclosed in brackets. Written will display as [w], telephoned as [p], verbal as [v], policy as [i], electronically entered as [e], and service correction as [s]. If the order is electronically signed through the CPRS package <u>AND</u> the CPRS patch OR\*3\*141 is installed on the user's system, then [es] will appear next to the Provider's Name instead of the Nature of Order abbreviation.

# • "Select CLINIC LOCATION:"

This prompt is only displayed for Outpatient IV orders entered through the Inpatient Medications package. The user will enter the hospital location name when prompted.



#### **Example: New Order Entry**

```
Inpatient Order Entry Feb 28, 2002@13:48:47 Page: 1 of 3
PSJPATIENT1,ONE
PID: 000-00-0001
DOB: 08/18/20 (81)
                            Ward: 1 EAST
                                                  Ht(cm): _
                           Room-Bed: B-12
                                                 Wt(kg):
                                               Admitted: 05/03/00
   Sex: MALE
   Dx: TESTING
                                       Last transferred: ******
  CrCL: <Not Found>
                                                BSA (m2):
 BACLOFEN TAB
                                                C 02/20 03/06 A
         Give: 10MG PO ODAILY
         PATIENT SPITS OUT MEDICINE
   2 PREDNISONE TAB
                                               C 02/25 03/11 A
         Give: 5MG PO TU-TH-SA@09
     RESERPTNE TAB
                                                C 02/20 03/06 A
         Give: 1MG PO QDAILY
   4 d->FUROSEMIDE 1 MG
                                                O 02/11 02/11 E
       in 5% DEXTROSE 50 ML NOW
   5 d->FUROSEMIDE 10 MG
                                                O 02/11 02/11 E
       in 5% DEXTROSE 50 ML STAT
         Enter ?? for more actions
PI Patient Information SO Select Order PU Patient Record Update NO New Order Entry
Select Action: Next Screen// NO New Order Entry
Select Drug:
Select IV TYPE: P PIGGYBACK.
Select ADDITIVE: MULTI
        MULTIVITAMIN INJ
     2 MULTIVITAMINS
CHOOSE 1-2: 2 MULTIVITAMINS
(The units of strength for this additive are in ML)
Strength: 2 ML
Select ADDITIVE: <Enter>
Select SOLUTION: 0.9
1 0.9% SODIUM CHLORIDE 100 ML
2 0.9% SODIUM CHLORIDE 50 ML
CHOOSE 1-2: 1 0.9% SODIUM CHLORIDE 100 ML
Now Processing Enhanced Order Checks! Please wait.
Enhanced Order Checks cannot be performed for Local Drug: MULTIVITAMINS 2 ML
 Reason: Drug not matched to NDF
Press Return to continue...
INFUSION RATE: 125 INFUSE OVER 125 MIN.
MED ROUTE: IV// <Enter>
SCHEDULE: QID
    1 QID 09-13-17-21
2 QID AC 0600-1100-1630-2000
CHOOSE 1-2: 1 09-13-17-21
ADMINISTRATION TIMES: 09-13-17-21// <Enter>
REMARKS: <Enter>
OTHER PRINT INFO: <Enter>
START DATE/TIME: FEB 28,2002@13:56// <Enter> (FEB 28, 2002@13:56)
STOP DATE/TIME: MAR 30,2002@24:00// <Enter>
PROVIDER: PSJPROVIDER, ONE // <Enter>
```

-----report continues-----

After entering the data for the order, the system will prompt the pharmacist to confirm that the order is correct. The IV module contains an integrity checker to ensure the necessary fields are answered for each type of order. The pharmacist must edit the order to make corrections if all of these fields are not answered correctly. If the order contains no errors, but has a warning, the user will be allowed to proceed.

#### **Example: New Order Entry (continued)**

```
Orderable Item: MULTIVITAMINS INJ
Give: IV QID
[29]0001 1 EAST 02/28/02
PSJPATIENT1, ONE B-12
MULTIVITAMINS 2 ML
0.9% SODIUM CHLORIDE 100 ML
INFUSE OVER 125 MIN.
09-13-17-21
Fld by:___
           _Chkd by:_
1[1]
Start date: FEB 28,2002 13:56 Stop date: MAR 30,2002 24:00
Is this O.K.: YES//<Enter>
NATURE OF ORDER: WRITTEN// <Enter>
...transcribing this non-verified order....
                 Feb 28, 2002@13:56:44
NON-VERIFIED IV
                                                         Page:
PSJPATIENT1.ONE
                            Ward: 1 EAST
  JPATIENT1,ONE Ward: 1 EAS'
PID: 000-00-0001 Room-Bed: B-12
DOB: 08/18/20 (81)
                                               Ht(cm): _
                                               Wt(kg): ___
  Sex: MALE
                                             Admitted: 05/03/00
                                      Last transferred: ******
   Dx: TESTING
*(1) Additives:
                                                    Type: PIGGYBACK
      MULTIVITAMINS 2 ML
 (2) Solutions:
     0.9% SODIUM CHLORIDE 100 ML
                                            (4)
         Duration:
                                                   Start: 02/28/02 13:56
(3) Infusion Rate: INFUSE OVER 125 MIN.
     Med Route: IV
Schedule: QID
                                            (6) Stop: 03/30/02 24:00
*(5)
                                            Last Fill: ******
*(7)
(8) Admin Times: 09-13-17-21
                                               Quantity: 0
*(9)
       Provider: PSJPROVIDER,ONE [w]
                                               Cum. Doses:
*(10)Orderable Item: MULTIVITAMINS INJ
     Instructions:
(11) Other Print:
        Enter ?? for more actions
    Discontinue RN (Renew) (Hold) OC (On Cal
                                                VF
                                                     Verify
                             (On Call)
                       AL Activity Logs
Select Item(s): Next Screen// VF Verify
                       9
                              12
                                      15
                                                18
                                                        21
Ν
Next delivery time is 1330 ***
Action (PB) B// <Enter> BYPASS
```

When the order is correct and verified, and the Activity Ruler site parameter is turned on, the system will display a time line. The time line is a visual representation of the relationship between start of coverage times, doses due, and order start times. The letters **P**, **A**, **H**, **S**, or **C** show the start of coverage times for each IV type. If there is an asterisk (\*) after the letter, this means that the Ward List has been run for this start of coverage type. The caret (^) shows when the doses are due, and the **N** indicates current time in relation to the order. The next delivery time will also be listed.

The "Action (PBS)" prompt will appear next, with all of the valid actions listed in parentheses. The following are the codes for the possible actions:

- **P** Print specified number of labels now.
- **B** Bypass any more action (entering a caret (^) will also do this).
- S Suspend a specified number of labels for the IV room to print on demand.

The **S** will only appear as a valid action if the USE SUSPENSE FUNCTIONS site parameter is answered with **1** or **YES**. The user can perform more than one action, but each action must be done one at a time. As each action is taken, those that operate on labels will reduce the total labels by that amount (e.g., eight labels are needed, three are suspended, then five are available to print).

# 4.2.3.3. Detailed Allergy/ADR List

The Detailed Allergy/ADR List action displays a detailed listing of the selected item from the patient's Allergy/ADR List. Entry to the *Edit Allergy/ADR Data* option is provided with this list also.

# • Enter/Edit Allergy/ADR Data

Provides access to the Adverse Reaction Tracking (ART) package to allow entry and/or edit of allergy adverse reaction data for the patient. See the Allergy package documentation for more information on Allergy/ADR processing.

# • Select Allergy

Allows the user to view a specific allergy.

# 4.2.3.4. Intervention Menu

This option is only available to those users who hold the PSJ RPHARM key.

The Intervention Menu action allows entry of new interventions and edit, delete, view, or printing of an existing intervention. Each kind of intervention will be discussed and an example will follow.

**Note**: Interventions can also be dynamically created in response to Order Checks for critical drug-drug interactions and allergy/ADRs. Refer to Section 4.3 Order Checks.

If a change is made to an intervention associated to an inpatient order made in response to Critical Drug-Drug and/or Allergy/ADR, the changes are reflected and displayed whenever interventions display.

New interventions entered via the Intervention Menu are at the patient level and are not associated with a particular order. Consequently, new entries made through this menu are not reflected in the OCI listing, the BCMA Display Order detail report, and do not cause highlighting in BCMA.

**New**: This option is used to add an entry into the APSP INTERVENTION file.

## **Example: New Intervention**

```
Patient Information Sep 22, 2000 08:03:07
                                                                 1 of 1
PSJPATIENT2,TWO
                            Ward: 1 West
                                                               <A>
  PID: 000-00-0002
                           Room-Bed: A-6
                                                Ht(cm): 167.64 (\overline{04/21/99})
  DOB: 02/22/42 (58)
                                                Wt(kg): 85.00 (04/21/99)
  Sex: MALE
                                              Admitted: 09/16/99
                                      Last transferred: ****
   Dx: TEST PATTENT
Allergies - Verified: CARAMEL, CN900, LOMEFLOXACIN, PENTAMIDINE, PENTAZOCINE,
                      CHOCOLATE, NUTS, STRAWBERRIES, DUST
       Non-Verified: AMOXICILLIN, AMPICILLIN, TAPE, FISH,
                      FLUPHENAZINE DECANOATE
             Remote:
  Adverse Reactions:
Inpatient Narrative: Inpatient narrative
Outpatient Narrative: This is the Outpatient Narrative. This patient doesn't
like waiting at the pickup window. He gets very angry.
         Enter ?? for more actions
PU Patient Record Update
                                     NO New Order Entry
DA Detailed Allergy/ADR List
                                     IN Intervention Menu
VP View Profile
Select Action: View Profile// IN Intervention Menu
                         --- Intervention Menu ---
DI Delete Pharmacy Intervention
                                     PO Print Pharmacy Intervention
ED
    Edit Pharmacy Intervention
                                     VP View Pharmacy Intervention
    Enter Pharmacy Intervention
Select Item(s): NE Enter Pharmacy Intervention
Select APSP INTERVENTION INTERVENTION DATE: T SEP 22, 2000
 Are you adding 'SEP 22, 2000' as a new APSP INTERVENTION (the 155TH)? No// Y
  (Yes)
  APSP INTERVENTION PATIENT: PSJPATIENT2, TWO
                                              02-22-42
                                                          000000002
SC VETERAN
  APSP INTERVENTION DRUG: WAR
                               BL100
        WARFARIN 10MG
        WARFARIN 10MG U/D
                               BL100
                                             TAB **AUTO STOP 2D**
    2
    3
        WARFARIN 2.5MG
                               BL100
                                             TAB
       WARFARIN 2.5MG U/D
                               BL100
                                             TAB **AUTO STOP 2D**
    5 WARFARIN 2MG
                             BL100 TAB
Press <RETURN> to see more, '^' to exit this list, OR
CHOOSE 1-5: 1 WARFARIN 10MG
                              BL100
PROVIDER:
          PSJPROVIDER, ONE
                              PROV
INSTITUTED BY: PHARMACY// <Enter> PHARMACY
INTERVENTION:
               ALLERGY
RECOMMENDATION: NO CHANGE
WAS PROVIDER CONTACTED: N NO
RECOMMENDATION ACCEPTED: Y YES
FINANCIAL COST: <Enter>
REASON FOR INTERVENTION:
 1>
ACTION TAKEN:
 1>
CLINICAL IMPACT:
 1>
FINANCIAL IMPACT:
 1>
```

• Edit: This option is used to edit an existing entry in the APSP INTERVENTION file.

#### **Example: Edit an Intervention**

```
Patient Information
                              Sep 22, 2000 08:03:07
                                                                      1 of
                                                             Page:
                                 Ward: 1 West
PSTPATTENT2.TWO
                                                                    <A>
   PID: 000-00-0002
                             Room-Bed: A-6
                                                   Ht(cm): 167.64 (\overline{04/21/99})
   DOB: 02/22/42 (58)
                                                   Wt(kg): 85.00 (04/21/99)
   Sex: MALE
                                                 Admitted: 09/16/99
                                         Last transferred: ****
   Dx: TEST PATIENT
Allergies - Verified: CARAMEL, CN900, LOMEFLOXACIN, PENTAMIDINE, PENTAZOCINE,
                        CHOCOLATE, NUTS, STRAWBERRIES, DUST
        Non-Verified: AMOXICILLIN, AMPICILLIN, TAPE, FISH,
                        FLUPHENAZINE DECANOATE
              Remote:
   Adverse Reactions:
Inpatient Narrative: Inpatient narrative
Outpatient Narrative: This is the Outpatient Narrative. This patient doesn't
like waiting at the pickup window. He gets very angry.
          Enter ?? for more actions
PU Patient Record Update
                                        NO New Order Entry
DA Detailed Allergy/ADR List
                                        IN Intervention Menu
VP View Profile
Select Action: View Profile// IN Intervention Menu
                           --- Intervention Menu ---
DI
    Delete Pharmacy Intervention
                                        PO
                                             Print Pharmacy Intervention
    Edit Pharmacy Intervention
ED
                                        VP View Pharmacy Intervention
NE Enter Pharmacy Intervention
Select Item(s): ED Edit Pharmacy Intervention
Select INTERVENTION: T SEP 22, 2000
                                          PSJPATIENT2, TWO
                                                              WARFARIN 10MG
INTERVENTION DATE: SEP 22,2000// <Enter>
PATIENT: PSJPATIENT2, TWO// <Enter>
PROVIDER: PSJPROVIDER, ONE // <Enter>
PHARMACIST: PSJPHARMACIST, ONE // <Enter>
DRUG: WARFARIN 10MG// <Enter>
INSTITUTED BY: PHARMACY// <Enter>
INTERVENTION: ALLERGY// <Enter>
OTHER FOR INTERVENTION:
RECOMMENDATION: NO CHANGE// <Enter>
OTHER FOR RECOMMENDATION:
 1>
WAS PROVIDER CONTACTED: NO// <Enter>
PROVIDER CONTACTED:
RECOMMENDATION ACCEPTED: YES// <Enter>
FINANCIAL COST: <Enter>
AGREE WITH PROVIDER: <Enter>
REASON FOR INTERVENTION:
 1>
ACTION TAKEN:
CLINICAL IMPACT:
FINANCIAL IMPACT:
1>
```

• **Delete:** This option is used to delete an entry from the APSP INTERVENTION file. The pharmacist may only delete an entry that was entered on the same day.

# **Example: Delete an Intervention**

```
Patient Information Sep 22, 2000 08:03:07 Page: 1 of 1
  PSJPATIENT2,TWO
                                                                 <A>
                                                 Ht(cm): 167.64 (04/21/99)
                                                 Wt(kg): 85.00 (04/21/99)
  DOB: 02/22/42 (58)
                                               Admitted: 09/16/99
  Sex: MALE
   Dx: TEST PATIENT
                                       Last transferred: ******
Allergies - Verified: CARAMEL, CN900, LOMEFLOXACIN, PENTAMIDINE, PENTAZOCINE,
                      CHOCOLATE, NUTS, STRAWBERRIES, DUST
       Non-Verified: AMOXICILLIN, AMPICILLIN, TAPE, FISH,
                      FLUPHENAZINE DECANOATE
             Remote:
  Adverse Reactions:
Inpatient Narrative: Inpatient narrative
Outpatient Narrative: This is the Outpatient Narrative. This patient doesn't
like waiting at the pickup window. He gets very angry.
         Enter ?? for more actions
PU Patient Record Update NO New Order Entry
DA Detailed Allergy/ADR List IN Intervention Menu
VP View Profile
Select Action: View Profile// IN Intervention Menu
                          --- Intervention Menu ---
DI Delete Pharmacy Intervention
ED Edit Pharmacy Intervention
                                     PO Print Pharmacy Intervention
                                     VP View Pharmacy Intervention
    Enter Pharmacy Intervention
Select Item(s): DEL Delete Pharmacy Intervention
You may only delete entries entered on the current day.
Select APSP INTERVENTION INTERVENTION DATE: T SEP 22, 2000
                                                                 PSJPATIENT2, TWO
  WARFARIN 10MG
SURE YOU WANT TO DELETE THE ENTIRE ENTRY? YES
```

• View: This option is used to display Pharmacy Interventions in a captioned format.

#### **Example: View an Intervention**

```
Patient Information
                              Sep 22, 2000 08:03:07
                                                                      1 of
                                                             Page:
PSTPATTENT2.TWO
                                Ward: 1 West
                                                                   <A>
  PID: 000-00-0002
                             Room-Bed: A-6
                                                   Ht(cm): 167.64 (\overline{04/21/99})
  DOB: 02/22/42 (58)
                                                  Wt(kg): 85.00 (04/21/99)
   Sex: MALE
                                                 Admitted: 09/16/99
                                        Last transferred: ****
   Dx: TEST PATIENT
Allergies - Verified: CARAMEL, CN900, LOMEFLOXACIN, PENTAMIDINE, PENTAZOCINE,
                       CHOCOLATE, NUTS, STRAWBERRIES, DUST
        Non-Verified: AMOXICILLIN, AMPICILLIN, TAPE, FISH,
                       FLUPHENAZINE DECANOATE
              Remote:
   Adverse Reactions:
Inpatient Narrative: Inpatient narrative
Outpatient Narrative: This is the Outpatient Narrative. This patient doesn't
like waiting at the pickup window. He gets very angry.
          Enter ?? for more actions
PU Patient Record Update
                                        NO New Order Entry
DA Detailed Allergy/ADR List
                                       IN Intervention Menu
VP View Profile
Select Action: View Profile// IN Intervention Menu
                           --- Intervention Menu ---
                                       PO
                                            Print Pharmacy Intervention
DI
    Delete Pharmacy Intervention
    Edit Pharmacy Intervention
                                       VP View Pharmacy Intervention
ED
NE Enter Pharmacy Intervention
Select Item(s): VW View Pharmacy Intervention
Select APSP INTERVENTION INTERVENTION DATE: T
                                               SEP 22, 2000
                                                                  PSJPATIENT2, TWO
   WARFARIN 10MG
ANOTHER ONE: <Enter>
INTERVENTION DATE: SEP 22, 2000
                                      PATIENT: PSJPATIENT2, TWO
PROVIDER: PROVIDER, ONE
                                     PHARMACIST: NURSE, EIGHTEEN
  DRUG: WARFARIN (COUMADIN) NA 10MG TAB
                            INTERVENTION: ALLERGY
  INSTITUTED BY: PHARMACY
  RECOMMENDATION: NO CHANGE
                                       WAS PROVIDER CONTACTED: NO
 RECOMMENDATION ACCEPTED: YES
```

• **Print:** This option is used to obtain a captioned printout of Pharmacy Interventions for a certain date range. It will print out on normal width paper and can be queued to print at a later time.

#### **Example: Print an Intervention**

```
Patient Information Sep 22, 2000 08:03:07 Page: 1 of 1
  PID: 000-00-0002 Room-Bed: A-6 Ht(cm): 167.64 (04/21/99)
DOB: 02/22/42 (58) Wt(kq): 85.00 (04/21/99)
PSJPATIENT2, TWO
                                               Admitted: 09/16/99
   Sex: MALE
   Dx: TEST PATIENT
                                        Last transferred: *****
Allergies - Verified: CARAMEL, CN900, LOMEFLOXACIN, PENTAMIDINE, PENTAZOCINE,
                       CHOCOLATE, NUTS, STRAWBERRIES, DUST
        Non-Verified: AMOXICILLIN, AMPICILLIN, TAPE, FISH,
                       FLUPHENAZINE DECANOATE
             Remote:
   Adverse Reactions:
Inpatient Narrative: Inpatient narrative
Outpatient Narrative: This is the Outpatient Narrative. This patient doesn't
like waiting at the pickup window. He gets very angry.
         Enter ?? for more actions
PU Patient Record Update NO New Order Entry
DA Detailed Allergy/ADR List
                                       IN Intervention Menu
VP View Profile
Select Action: View Profile// IN Intervention Menu
                            --- Intervention Menu ---
   Delete Pharmacy Intervention PO Print Pharmacy Intervention
Edit Pharmacy Intervention VP View Pharmacy Intervention
Enter Pharmacy Intervention
DI
NE Enter Pharmacy Intervention
Select Item(s): PRT Print Pharmacy Intervention
  * Previous selection: INTERVENTION DATE equals 7/2/96
  START WITH INTERVENTION DATE: FIRST// T (SEP 22, 2000)
 GO TO INTERVENTION DATE: LAST// T (SEP 22, 2000)
DEVICE: <Enter> NT/Cache virtual TELNET terminal
                                                     Right Margin: 80//
PHARMACY INTERVENTION LISTING
                                          SEP 22,2000 09:20 PAGE 1
INTERVENTION: ALLERGY
INTERVENTION DATE: FEB 24,2010 PATIENT: EIGHT, INPATIENT
PROVIDER: PROVIDER, ONE
                                      PHARMACIST: NURSE, EIGHTEEN
DRUG: WARFARIN (COUMADIN) NA 10MG TA INSTITUTED BY: PHARMACY
                              RECOMMENDATION ACCEPTED: YES
RECOMMENDATION: NO CHANGE
WAS PROVIDER CONTACTED: NO
PROVIDER CONTACTED:
REASON FOR
ACTION TAKEN:
CLINICAL IMPACT:
FINANCIAL IMPACT:
SUBTOTAL
SUBCOUNT
TOTAL.
                                                                 1
COUNT
                                                 1
```

# 4.2.3.5. View Profile

The View Profile action allows selection of a Long, Short, or NO profile for the patient. The profile displayed in the *Inpatient Order Entry* and *Non-Verified/Pending Orders* options will include IV and Unit Dose orders. The long profile shows all orders, including discontinued and expired orders. Please see the Patient Profile section of this document for more discussion about the discontinued or expired statuses available and screen captures of how they appear.

## **Example: Profile View**

Inpatient Order Entry Feb 28, 2	002@14:06:01 Page: 1 of 3
PSJPATIENT1,ONE Ward: 1	
PID: 000-00-0001 Room-Bed: B DOB: 08/18/20 (81)	-12 Ht(cm): () Wt(kg): ()
Sex: MALE	Admitted: 05/03/00
Dx: TESTING	Last transferred: ******
CrCL: <not found=""></not>	BSA (m2):
2.0	m
1 BACLOFEN TAB	T I V E
Give: 10MG PO QDAILY	02/20 03/00 11
PATIENT SPITS OUT MEDICINE	
2 MULTIVITAMINS 2 ML	C 02/28 03/30 A
in 0.9% SODIUM CHLORIDE 100 ML (	C 02/25 03/11 A
Give: 5MG PO TU-TH-SA@09	C 02/23 03/11 A
4 RESERPINE TAB	C 02/20 03/06 A
Give: 1MG PO QDAILY	0 00/11 00/11 7
5 d->FUROSEMIDE 1 MG in 5% DEXTROSE 50 ML NOW	O 02/11 02/11 E
+ Enter ?? for more actions	
PI Patient Information	SO Select Order
PU Patient Record Update	NO New Order Entry
Select Action: Next Screen//	

The orders on the profile are sorted first by status (ACTIVE, NON-VERIFIED, NON-VERIFIED COMPLEX, PENDING RENEWALS, PENDING COMPLEX, PENDING, RECENTLY DISCONTINUED/EXPIRED) then alphabetically by SCHEDULE TYPE. Pending orders with a priority of STAT are listed first and are displayed in a bold and blinking text for easy identification. After SCHEDULE TYPE, orders are sorted alphabetically by DRUG (the drug name listed on the profile), and then in descending order by START DATE.

Sets of Complex Orders with a status of "Pending" or "Non-Verified" will be grouped together in the Profile View. They appear as one numbered list item, as shown in the following examples. Once these orders are made active, they will appear individually in the Profile View, with a status of "Active".

If an IV order has been verified by nursing but has not been verified by pharmacy, it will be listed under the ACTIVE heading with an arrow (->) to the right of its number. A CPRS Med Order will have a "DONE" priority and will display a "d" to the right of the number on all profiles. These orders will display with active orders under the Active header until the pharmacist verifies them.

Orders may be selected by choosing the Select Order action, or directly from the profile using the number displayed to the left of the order. Multiple orders may be chosen by entering the numbers for each order to be included, separated by commas (e.g., 1,2,3), or a range of numbers using the dash (e.g., 1-3).



**Note:** The START DATE and DRUG sort may be reversed using the INPATIENT PROFILE ORDER SORT field in the INPATIENT USER PARAMETERS file.

# **Example: Pending Complex Order in Profile View**

Inpatier	nt Order Entry	Mar 07, 2	2004@13	:03:55		Page	:	1 of	1		
PSJPATI	ENT1,ONE	Ward:	1 EAST								
PID:	000-00-0001	Room-Bed:	B-12								
DOB:	08/18/20 (81)			Wt	(kg):		(	)			
Sex:	MALE			Admit	ted:	03/03/0	)4				
Dx:	TESTING		Last	transfer	red:	*****	* *				
CrCL:	<not found=""></not>			BSA	(m2):		_				
	P	ENDIN	G C O	M P L E	Х -					 -	
1	CAPTOPRIL TAB			? *:	****	****	P				
	Give: 25MG PO QDAI	LY									
	CAPTOPRIL TAB			? *:	****	****	P				
	Give: 50MG PO BID										
	CAPTOPRIL TAB			? *:	***	****	P				
	Give: 100MG PO TID										
	Enter ?? for more	actions									
PI Pati	ient Information		SO S	elect Ord	der						
PU Pati	ient Record Update		NO N	ew Order	Entry	7					
Select A	Action: Next Screen//										

# **Example: Non-Verified Complex Order in Profile View**

Inpatient Order Entry	Mar 07, 2004@13:03:55	Page: 1 of 1
PSJPATIENT1, ONE PID: 000-00-0001 DOB: 08/18/20 (81) Sex: MALE Dx: TESTING		g):() ed: 03/03/04
CrCL: <not found=""></not>		2):
N C  CAPTOPRIL TAB Give: 25MG PO QDAI CAPTOPRIL TAB Give: 50MG PO BID CAPTOPRIL TAB Give: 100MG PO TID	C 03/2	PLEX
Enter ?? for more PI Patient Information PU Patient Record Update	actions SO Select Order NO New Order En	
Select Action: Next Screen//	NO NEW ORDER BIL	

#### **Example: Active Complex Order in Profile View**

Inpatier	nt Order Entry	Mar 07, 2	2004@15	:00:05		Page	:	1 of	1	
PSJPATIE	ENT1,ONE	Ward:	1 EAST	i						
PID:	000-00-0001	Room-Bed:	B-12							
DOB:	08/18/20 (81)							)		
Sex:	MALE					03/03/0				
	TESTING		Last			*****				
CrCL:	<not found=""></not>			BS	A (m2):		_			
		A (	CTIV	E						
1	CAPTOPRIL TAB			C	03/26	03/27	Α			
	Give: 25MG PO Q	DAILY								
2	CAPTOPRIL TAB			C	03/28	03/29	A			
	Give: 50MG PO B	ID								
3	CAPTOPRIL TAB			С	03/30	03/31	A			
	Give: 100MG PO	TID								
	Enter ?? for mo:	a agtions								
PI Pati	ient Information	le actions	CO C	elect (	2202020					
	ient Record Update				order er Entr	. ,				
	Action: Next Scree		INO IN	ew Ora	er FIICE	Y				
Select F	ACCIOIL NEXT POLEE	1//								

#### 4.2.3.6. Patient Information

The Patient Information screen is displayed for the selected patient. The header contains the patient's demographic data, while the list area contains Allergy/Adverse Reaction data, and Pharmacy Narratives. If an outpatient is selected, all future appointments in clinics that allow Inpatient Medications orders will display in the list area, too.

#### **Example: Patient Information**

```
Feb 28, 2011@09:15:52
                                                      1 of
                                                     Α
                                  Sex: FEMALE
  Dx: BROKEN LEG
                               Last transferred: ******
Allergies - Verified: STRAWBERRIES
     Non-Verified:
          Remote: No remote data available
  Adverse Reactions:
Inpatient Narrative:
Outpatient Narrative:
       Enter ?? for more actions
PU Patient Record Update
                              NO New Order Entry
DA Detailed Allergy/ADR List
                               IN Intervention Menu
VP View Profile
Select Action: View Profile//
```

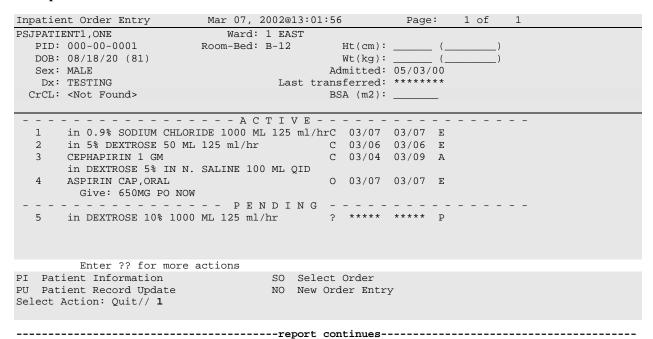
# **Example: Patient Information Screen for Outpatient Receiving Inpatient Medications**

```
Patient Information
                               May 12, 2003 14:27:13
                                                                   Page:
                                                                             1 of 1
PSJPATIENT3, THREE PID: 000-00-0003
                            Last Ward: 1 West
                                                        Ht(cm): ___
                         Last Room-Bed:
   DOB: 02/01/55 (48)
                                                       Wt(kg): _
   Sex: FEMALE
                                                Last Admitted: 01/13/98
                                                  Discharged: 01/13/98
    Dx: TESTING
Allergies/Reactions: No Allergy Assessment
Remote:
Adverse Reactions:
Inpatient Narrative:
Outpatient Narrative:
                   Date/Time of Appointment:
May 23, 2003/9:00 am
June 6, 2003/10:00 am
Clinic:
Clinic A
Flu Time Clinic
          Enter ?? for more actions
PU Patient Record Update NO New Order Entry
DA Detailed Allergy/ADR List IN Intervention Menu
VP View Profile
Select Action: View Profile//
```

#### 4.2.3.7. Select Order

The Select Order action is used to take action on a previously entered order by selecting it from the profile, after the patient is selected and length of profile is chosen (i.e., short or long).

# **Example: Select an Order**



Inpatient Medications V. 5.0 Pharmacist's User Manual

#### **Example: Select an Order (continued)**

EXPIRED IV (DONE)	Mar 07, 2002@13:02	:26 Page: 1 of 2
PSJPATIENT1,ONE	Ward: 1 EAST	
PID: 000-00-0001	Room-Bed: B-12	Ht(cm):()
DOB: 08/18/20 (81)		Wt(kg):()
	Order number: 483	Type: ADMIXTURE
*(2) Solutions:		
0.9% SODIUM CHLORIDE		
Duration:		4) Start: 03/07/02 12:59
*(3) Infusion Rate: 125 ml		
*(5) Med Route: IV		6) Stop: 03/07/02 12:59
BCMA ORDER LAST ACTION: 03/	07/02 12:59 Infusing	
*(7) Schedule:		Last Fill: ******
(8) Admin Times:		Quantity: 0
*(9) Provider: PSJPRC	VIDER,ONE	Cum. Doses:
(10) Other Print:		
Provider Comments: TESTIN	rG	
(11) Remarks:		
+ Enter ?? for more	actions	
DC (Discontinue) R	N (Renew)	VF (Verify)
HD (Hold) C	C (On Call)	FL Flag
ED (Edit) A	L Activity Logs	
Select Item(s): Quit// <en< td=""><td>ter&gt; QUIT</td><td></td></en<>	ter> QUIT	

The list area displays detailed order information and allow actions to be taken on the selected IV order. A number displayed to the left of the field name identifies fields that may be edited. If a field, marked with an asterisk (\*) next to its number, is edited, it will cause this order to be discontinued and a new one created. If a pending order is selected, the system will determine any default values for fields not entered through CPRS and display them along with the data entered by the provider.

The BCMA ORDER LAST ACTION field will only display when an action has been performed through BCMA on this order. This information includes the date and time of the action and the BCMA action status. If an asterisk (\*) appears after the BCMA status, this indicates an action was taken on the prior order that is linked to this order.

Actions, displayed in the Action Area, enclosed in parenthesis are not available to the user. In the example above, the action Verify is not available to the user since it was previously verified.

In the order display for an outpatient with inpatient orders, the clinic location and the appointment date and time will display in the screen header area in the same location that the ward and room-bed information displays for an admitted patient.

Only users with the appropriate keys will be allowed to take any available actions on the Unit Dose or IV order.

#### **Example: Order View For An Outpatient With Inpatient Orders**

```
ACTIVE UNIT DOSE
                           Nov 28, 2003@10:55:47
                                                       Page: 1 of 2
  PSJPATIENT3, THREE
  DOB: 02/01/55 (48)
                                                 Wt(kg): ____ (_
*(1)Orderable Item: CAPTOPRIL TAB
                                                                   <DIN>
    Instructions:
*(2)Dosage Ordered: 25MG
                                                *(3)Start: 10/31/03 08:00
      Med Route: ORAL (BY MOUTH)
                                                *(5) Stop: 11/29/03 12:56
(6) Schedule Type: CONTINUOUS
*(8)
      Schedule: BID
     Admin Times: 08-20
(9)
*(10) Provider: PSJPROVIDER,ONE [s]
                                                DURATION:
(11) Special Instructions:
(12) Dispense Drug
                                                U/D
                                                         Inactive Date
    CAPTOPRIL 25MG TABS
        Enter ?? for more actions
DC Discontinue ED Edit
HD Hold RN Renew
FL Flag VF (Verify)
                                               AL Activity Logs
Select Item(s): Next Screen//
```

# 4.2.4. Order Actions

The Order Actions are the actions available in the Action Area of the List Manager Screen. These actions pertain to the patient's orders and include editing, discontinuing, verifying, etc.

# 4.2.4.1. Discontinue

When an order is discontinued, the order's Stop Date/Time is changed to the date/time the action is taken. An entry is placed in the order's Activity Log recording who discontinued the order and when the action was taken. Pending and Non-verified orders are deleted when discontinued and will no longer appear on the patient's profile.



**Note:** Any orders placed through the Med Order Button cannot be discontinued.

# **Example: Discontinue an Order**

ACTIVE IV	Mar 20, 2001@16:	37:49 Page: 1 o:	f 1
PSJPATIENT1, ONE	Ward: 1 EAST		
PID: 000-00-0001	Room-Bed: B-12	Ht(cm): (	)
DOB: 08/18/20 (80)		Ht(cm): ( Wt(kg): (	)
*(1) Additives:	Order number: 65	Type: ADMIXTURE	<din></din>
POTASSIUM CHLORIDE	40 MEQ		
*(2) Solutions:			
0.9% SODIUM CHLORII	DE 1000 ML		
Duration:		*(4) Start: 03/19/01 1	1:30
*(3) Infusion Rate: 100 m	ml/hr		
*(5) Med Route: IV		*(6) Stop: 03/26/01 2	
*(7) Schedule: (8) Admin Times:		Last Fill: 03/19/01 1	4:57
(8) Admin Times:		Quantity: 2	
*(9) Provider: PSJPI	ROVIDER, ONE	w] Cum. Doses: 43	
(10) Other Print:			
(11)			
(11) Remarks:		T . T . 02/10/01 1	1 - 20
		Entry Date: 03/19/01 1	1:30
Enter ?? for mon	RN Renew	FL Flag	
	OC On Call	FL Flag	
HD Hold	AT Agtivity Logg		
Select Item(s): Quit// DC			
NATURE OF ORDER: WRITTEN/			
Requesting PROVIDER: PSJPH		er> PROV	
REASON FOR ACTIVITY: TEST		PROV	
REASON FOR ACTIVITY: TEST		PROV	
REASON FOR ACTIVITY: TEST: DISCONTINUED IV	ING		f 1
	Mar 20, 2001@16: Ward: 1 EAST	38:28 Page: 1 o	
DISCONTINUED IV	Mar 20, 2001@16: Ward: 1 EAST	38:28 Page: 1 o	
DISCONTINUED IV PSJPATIENT1, ONE	Mar 20, 2001@16: Ward: 1 EAST	38:28 Page: 1 o	
DISCONTINUED IV PSJPATIENT1, ONE PID: 000-00-0001 DOB: 08/18/20 (80)	Mar 20, 2001@16: Ward: 1 EAST Room-Bed: B-12	38:28 Page: 1 o.  Ht(cm): (	_)
DISCONTINUED IV PSJPATIENT1, ONE PID: 000-00-0001 DOB: 08/18/20 (80)	Mar 20, 2001@16: Ward: 1 EAST Room-Bed: B-12	38:28 Page: 1 o.  Ht(cm): (	_)
DISCONTINUED IV PSJPATIENT1, ONE PID: 000-00-0001 DOB: 08/18/20 (80)	Mar 20, 2001@16: Ward: 1 EAST Room-Bed: B-12  Order number: 65	38:28 Page: 1 o	_)
DISCONTINUED IV PSJPATIENT1, ONE PID: 000-00-0001 DOB: 08/18/20 (80) *(1) Additives:	Mar 20, 2001@16: Ward: 1 EAST Room-Bed: B-12  Order number: 65	38:28 Page: 1 o.  Ht(cm): (	_)
DISCONTINUED IV PSJPATIENT1, ONE PID: 000-00-0001 DOB: 08/18/20 (80)  *(1) Additives: POTASSIUM CHLORIDE	Mar 20, 2001@16: Ward: 1 EAST Room-Bed: B-12  Order number: 65 40 MEQ	38:28 Page: 1 o.  Ht(cm): (	_)
DISCONTINUED IV  PSJPATIENT1, ONE PID: 000-00-0001 DOB: 08/18/20 (80)  *(1) Additives: POTASSIUM CHLORIDE *(2) Solutions:	Mar 20, 2001@16: Ward: 1 EAST Room-Bed: B-12  Order number: 65 40 MEQ	38:28 Page: 1 o.  Ht(cm): (	) ) <din></din>
DISCONTINUED IV  PSJPATIENT1,ONE PID: 000-00-0001 DOB: 08/18/20 (80)  *(1) Additives: POTASSIUM CHLORIDE *(2) Solutions: 0.9% SODIUM CHLORID	Mar 20, 2001@16: Ward: 1 EAST Room-Bed: B-12  Order number: 65 40 MEQ DE 1000 ML	38:28 Page: 1 o.  Ht(cm): ( Wt(kg): ( Type: ADMIXTURE	) ) <din></din>
DISCONTINUED IV  PSJPATIENT1, ONE PID: 000-00-0001 DOB: 08/18/20 (80)  *(1) Additives: POTASSIUM CHLORIDE *(2) Solutions: 0.9% SODIUM CHLORID Duration: *(3) Infusion Rate: 100 m *(5) Med Route: IV	Mar 20, 2001@16: Ward: 1 EAST Room-Bed: B-12  Order number: 65 40 MEQ DE 1000 ML	38:28 Page: 1 o.  Ht(cm): ( Wt(kg): ( Type: ADMIXTURE	) ) <din></din>
DISCONTINUED IV  PSJPATIENT1, ONE PID: 000-00-0001 DOB: 08/18/20 (80)  *(1) Additives: POTASSIUM CHLORIDE *(2) Solutions: 0.9% SODIUM CHLORID Duration: *(3) Infusion Rate: 100 m *(5) Med Route: IV	Mar 20, 2001@16: Ward: 1 EAST Room-Bed: B-12  Order number: 65 40 MEQ DE 1000 ML	38:28 Page: 1 or  Ht(cm): (	) ) <din> 1:30</din>
DISCONTINUED IV  PSJPATIENT1, ONE PID: 000-00-0001 DOB: 08/18/20 (80)  *(1) Additives: POTASSIUM CHLORIDE *(2) Solutions: 0.9% SODIUM CHLORID Duration: *(3) Infusion Rate: 100 m *(5) Med Route: IV *(7) Schedule: (8) Admin Times:	Mar 20, 2001@16:  Ward: 1 EAST Room-Bed: B-12  Order number: 65 40 MEQ DE 1000 ML	38:28 Page: 1 of  Ht(cm): (	) ) <din> 1:30</din>
DISCONTINUED IV  PSJPATIENT1, ONE PID: 000-00-0001 DOB: 08/18/20 (80)  *(1) Additives: POTASSIUM CHLORIDE *(2) Solutions: 0.9% SODIUM CHLORID Duration: *(3) Infusion Rate: 100 m *(5) Med Route: IV *(7) Schedule: (8) Admin Times: *(9) Provider: PSJPE	Mar 20, 2001@16:  Ward: 1 EAST Room-Bed: B-12  Order number: 65 40 MEQ DE 1000 ML	38:28 Page: 1 of  Ht(cm): (	) ) <din> 1:30</din>
DISCONTINUED IV  PSJPATIENT1, ONE PID: 000-00-0001 DOB: 08/18/20 (80)  *(1) Additives: POTASSIUM CHLORIDE *(2) Solutions: 0.9% SODIUM CHLORID Duration: *(3) Infusion Rate: 100 m *(5) Med Route: IV *(7) Schedule: (8) Admin Times:	Mar 20, 2001@16:  Ward: 1 EAST Room-Bed: B-12  Order number: 65 40 MEQ DE 1000 ML	38:28 Page: 1 of  Ht(cm): (	) ) <din> 1:30</din>
DISCONTINUED IV  PSJPATIENT1, ONE PID: 000-00-0001 DOB: 08/18/20 (80)  *(1) Additives: POTASSIUM CHLORIDE  *(2) Solutions: 0.9% SODIUM CHLORIDE  *(3) Infusion Rate: 100 to the second s	Mar 20, 2001@16:  Ward: 1 EAST Room-Bed: B-12  Order number: 65 40 MEQ DE 1000 ML	38:28 Page: 1 of  Ht(cm): (	) ) <din> 1:30</din>
DISCONTINUED IV PSJPATIENT1, ONE PID: 000-00-0001 DOB: 08/18/20 (80)  *(1) Additives: POTASSIUM CHLORIDE *(2) Solutions: 0.9% SODIUM CHLORIDE Duration: *(3) Infusion Rate: 100 to	Mar 20, 2001@16:  Ward: 1 EAST Room-Bed: B-12  Order number: 65 40 MEQ DE 1000 ML ml/hr  ROVIDER,ONE	38:28 Page: 1 of  Ht(cm): (	)) <din> 1:30 6:38 4:57</din>
DISCONTINUED IV  PSJPATIENT1, ONE PID: 000-00-0001 DOB: 08/18/20 (80)  *(1) Additives: POTASSIUM CHLORIDE  *(2) Solutions: 0.9% SODIUM CHLORIDE  *(3) Infusion Rate: 100 to the second s	Mar 20, 2001@16:  Ward: 1 EAST Room-Bed: B-12  Order number: 65 40 MEQ DE 1000 ML nl/hr  ROVIDER,ONE	38:28 Page: 1 of  Ht(cm): (	)) <din> 1:30 6:38 4:57</din>
DISCONTINUED IV  PSJPATIENT1, ONE PID: 000-00-0001 DOB: 08/18/20 (80)  *(1) Additives: POTASSIUM CHLORIDE  *(2) Solutions: 0.9% SODIUM CHLORIDE  *(3) Infusion Rate: 100 to the second s	Mar 20, 2001@16:  Ward: 1 EAST Room-Bed: B-12  Order number: 65 40 MEQ  DE 1000 ML  nl/hr  ROVIDER,ONE  DER,ONE re actions	38:28 Page: 1 of  Ht(cm): (	)) <din> 1:30 6:38 4:57</din>
DISCONTINUED IV  PSJPATIENT1, ONE PID: 000-00-0001 DOB: 08/18/20 (80)  *(1) Additives: POTASSIUM CHLORIDE  *(2) Solutions: 0.9% SODIUM CHLORIDE  *(3) Infusion Rate: 100 m  *(5) Med Route: IV  *(7) Schedule: (8) Admin Times:  *(9) Provider: PSJPM (10) Other Print:  (11) Remarks: Entry By: PSJPROVID Enter ?? for most	Mar 20, 2001@16:  Ward: 1 EAST Room-Bed: B-12  Order number: 65 40 MEQ  DE 1000 ML  ml/hr  ROVIDER,ONE  pe actions RN (Renew)	38:28	)) <din> 1:30 6:38 4:57</din>
DISCONTINUED IV  PSJPATIENT1, ONE PID: 000-00-0001 DOB: 08/18/20 (80)  *(1) Additives: POTASSIUM CHLORIDE  *(2) Solutions: 0.9% SODIUM CHLORIDE  *(3) Infusion Rate: 100 m  *(5) Med Route: IV  *(7) Schedule: (8) Admin Times:  *(9) Provider: PSJPM (10) Other Print:  (11) Remarks: Entry By: PSJPROVID Enter ?? for most	Mar 20, 2001@16:  Ward: 1 EAST Room-Bed: B-12  Order number: 65 40 MEQ  DE 1000 ML  ml/hr  ROVIDER,ONE  pe actions RN (Renew)	38:28	)) <din> 1:30 6:38 4:57</din>
DISCONTINUED IV  PSJPATIENT1, ONE    PID: 000-00-0001    DOB: 08/18/20 (80)  *(1) Additives:         POTASSIUM CHLORIDE  *(2) Solutions:         0.9% SODIUM CHLORIDE  *(3) Infusion Rate: 100 to the second	Mar 20, 2001@16:  Ward: 1 EAST Room-Bed: B-12  Order number: 65  40 MEQ  DE 1000 ML  n1/hr  ROVIDER,ONE re actions RN (Renew) OC (On Call) AL Activity Log	38:28	)) <din> 1:30 6:38 4:57</din>

When an action of DC (Discontinue) is taken on one child order that is part of a Complex Order, a message will display informing the user that the order is part of a Complex Order, and the user is prompted to confirm that the action will be taken on all of the associated child orders.

# **Example: Discontinue a Complex Order**

```
ACTIVE UNIT DOSE
                           Feb 25, 2004@21:25:50
                                                          Page:
                                                                   1 of
PSJPATIENT1, ONE
                              Ward: 1 EAST
  PID: 000-00-0001
                           Room-Bed: B-12
                                                 Ht(cm): _
                                                 Wt(kg): _
  DOB: 08/18/20 (80)
*(1)Orderable Item: ASPIRIN TAB
                                                                       <DIN>
     Instructions:
 *(2)Dosage Ordered: 650MG
                                                   *(3)Start: 03/26/01 14:40
         Duration:
 *(4)
       Med Route: ORAL
                                                  *(5) Stop: 03/28/01 24:00
 (6) Schedule Type: CONTINUOUS
 *(8)
         Schedule: QDAILY
      Admin Times: 1440
 (9)
       Provider: PSJPROVIDER,ONE [es]
*(10)
(11) Special Instructions:
 (12) Dispense Drug
                                                   U/D
                                                             Inactive Date
ASPIRIN BUFFERED 325MG TAB
                                                   2
         Enter ?? for more actions
DC Discontinue ED (Edit)
                                                   AL Activity Logs
HD Hold
                        RN Renew
FL Flag
                        VF (Verify)
Select Item(s): Next Screen// <Enter>
Select Item(s): Next Screen// DC Discontinue
This order is part of a complex order. If you discontinue this order the
following orders will be discontinued too (unless the stop date has already
been reached).
Press Return to continue... <Enter>
                                              C 03/26 03/27 N
       CAPTOPRIL TAB
       Give: 25MG PO QDAILY
       CAPTOPRIL TAB
                                               C 03/26 03/29 N
       Give: 100MG PO TID
Press Return to continue... <Enter>
Do you want to discontinue this series of complex orders? Yes//
```

#### 4.2.4.2. Edit

This action allows modification of any field shown on the order view that is preceded by a number in parenthesis (#).

#### Example: Edit an Order

```
ACTIVE IV
                             Mar 20, 2001@16:41:14
                                                           Page:
PSJPATIENT1, ONE
                               Ward: 1 EAST
  PID: 000-00-0001
                            Room-Bed: B-12
                                                 Ht(cm):
   DOB: 08/18/20 (80)
                                                 Wt(kg): _
*(1) Additives:
                            Order number: 64
                                                      Type: PIGGYBACK
      AMPICILLIN 1000 MG
 (2) Solutions:
      0.9% SODIUM CHLORIDE 100 ML
                                            *(4)
                                                     Start: 03/19/01 11:30
          Duration:
(3) Infusion Rate: INFUSE OVER 30 MIN.
      Med Route: IVPB
                                                      Stop: 03/20/01 24:00
*(5)
                                               Last Fill: 03/19/01 14:57
*(7)
          Schedule: QID
      Admin Times: 09-13-17-21
 (8)
                                                  Quantity: 2
         Provider: PSJPROVIDER,ONE [es]
                                                Cum. Doses: 9
*(10)Orderable Item: AMPICILLIN INJ
      Instructions:
 (11)
      Other Print:
         Enter ?? for more actions
DC Discontinue ED Edit
                                                       Activity Logs
                         RN
HD
    Hold
                              Renew
                            On Call
   Flag
                        OC
Select Item(s): Next Screen// ED
                                 Edit
Select FIELDS TO EDIT: 11
OTHER PRINT INFO: TESTING
```

If a field marked with an asterisk (\*) to the left of the number is changed, the original order will be discontinued, and a new order containing the edited data will be created. The Stop Date/Time of the original order will be changed to the date/time the new edit order is accepted. The old and new orders are linked and may be viewed using the History Log function. When the screen is refreshed, the message, "This change will cause a new order to be created," will be displayed.

#### **Editing Orders with CPRS Overrides/Pharmacist Interventions**

The first time a field marked with an asterisk (\*), is selected for editing, if CPRS Provider Overrides and/or Pharmacy Interventions exist for the order, entering Y (Yes) at the prompt: "Order Check Overrides/Interventions exist for this order. Display? (Y/N)? Y//" displays the following:

Heading information, followed by a summary of the Current CPRS Order Checks overridden by the Provider, as well as the Overriding Provider, and title, Override Entered By, and title, Date/Time Entered, and the Override Reason.

Refer to "Edit an Order with Provider Overrides/Interventions" for an example of the screen.

Once a Complex Order is made active, the following fields may <u>not</u> be edited:

- ADMINISTRATION TIME
- Any field where an edit would cause a new order to be created. These fields are denoted with an asterisk in the Detailed View of a Complex Order.

If a change to one of these fields is necessary, the Complex Order must be discontinued and a new Complex Order must be created.

#### **Example: Edit an Order (continued)**

```
Mar 20, 2001@16:42:02 Page: 1 of 2
ACTIVE IV
PSJPATIENT1, ONE
                          Ward: 1 EAST
                                           Ht(cm): _
  PID: 000-00-0001
                        Room-Bed: B-12
  DOB: 08/18/20 (80)
                                           Wt(kg): _
*(1) Additives:
                        Order number: 64
                                              Type: PIGGYBACK
     AMPICILLIN 1000 MG
 (2) Solutions:
     0.9% SODIUM CHLORIDE 100 ML
        Duration:
                                       *(4) Start: 03/19/01 11:30
(3) Infusion Rate: INFUSE OVER 0 MIN.
     Med Route: IVPB
                                       *(6) Stop: 03/20/01 24:00
*(5)
*(7)
       Schedule: QID
                                         Last Fill: 03/19/01 14:57
    Admin Times: 09-13-17-21
(8)
                                           Quantity: 2
*(9)
       Provider: PSJPROVIDER,ONE [es]
                                         Cum. Doses: 9
*(10)Orderable Item: AMPICILLIN INJ
     Instructions:
(11) Other Print: TESTING
(12) Remarks:
        Enter ?? for more actions
AC Accept ED Edit
Select Item(s): Next Screen// AC Accept
Orderable Item: MULTIVITAMINS INJ
Give: IVPB QID
[64]0001 1 EAST 03/20/01
PSJPATIENT1,ONE B-12AMPICILLIN 1000 MG 0.9% SODIUM CHLORIDE 100 ML
INFUSE OVER 30 MIN.
TESTING
QID
09-13-17-21
1[1]
Start date: MAR 19,2001 11:30 Stop date: MAR 20,2001 24:00
Is this O.K.: Y// <Enter>
                         YES
REASON FOR ACTIVITY: <Enter>
7 Labels needed for doses due at ...
03/19/01 1300 : 03/19/01 1700 : 03/19/01 2100 : 03/20/01 0900 : 03/20/01 1300 :
03/20/01 1700 : 03/20/01 2100 :
                           12 15 18 21
            6
Ρ
Next delivery time is 1500 ***
```

Action (PB) P// BYPASS

# Example: Edit an Order and Create a New Order

```
ACTIVE IV
                Apr 02, 2001 20:55:35 Page: 1 of 2
PSJPATIENT1, ONE
                 Ward: 1 EAST
                                               Ht(cm): __
  PID: 000-00-0001
                           Room-Bed: B-12
  DOB: 08/18/20 (80)
                                               Wt(kg): _
*(1) Additives:
                          Order number: 41
                                                  Type: PIGGYBACK
      MVI 1 ML
 (2) Solutions:
      DEXTROSE 10% 1000 ML
         Duration:
                                          *(4)
                                                  Start: 04/02/01 20:55
(3) Infusion Rate: INFUSE OVER 8 HOURS.
      Med Route: IV
                                          *(6) Stop: 04/03/01 24:00
*(5)
                                              Last Fill: ******
*(7)
         Schedule: QDAILY
     Admin Times: 1440
(8)
                                                Quantity: 0
      Provider: PSJPROVIDER,ONE [es]
*(9)
                                              Cum. Doses:
*(10)Orderable Item: MVI INJ
     Instructions:
(11) Other Print:
         Enter ?? for more actions
DC Discontinue ED Edit
                                              AL Activity Logs
HD
    Hold
                        RN
                            Renew
FL Flag
                          On Call
                       OC.
Select Item(s): Next Screen// 5
MED ROUTE: IV//IVPB IV PIGGYBACK
                                    IVPB
                        Apr 02, 2001 20:56:21 Page: 1 of 2
ACTIVE IV
  PID: 000-00-0001
PSJPATIENT1,ONE
                          Ward: 1 EAST
                                               Ht(cm): __
                          Room-Bed: B-12
  DOB: 08/18/20 (80)
                                               Wt(kg): ____
*(1) Additives:
                        Order number: 41
                                                  Type: PIGGYBACK
      MVI 1 ML
 (2) Solutions:
     DEXTROSE 10% 1000 ML
         Duration:
                                          *(4)
                                                   Start: 04/02/01 20:55
(3) Infusion Rate: INFUSE OVER 8 HOURS.
     Med Route: IVPB
Schedule: QDAILY
                                           *(6) Stop: 04/03/01 24:00
*(5)
*(7)
                                              Last Fill: ******
     Admin Times: 1440
Provider: PSJPROVIDER,ONE [es]
                                               Quantity: 0
(8)
*(9)
                                              Cum. Doses:
*(10)Orderable Item: MVI INJ
     Instructions:
(11) Other Print:
(12) Remarks:
+ Enter ?? for more actions AC Accept ED Edit
Select Item(s): Next Screen// AC Accept
Orderable Item: MVI INJ
Give: IVPB QDAILY
[41]0001 OBSERVATION 04/02/01
PSJPATIENT1, ONE NF
MVI 1 ML
DEXTROSE 10% 1000 ML
Dose due at:
INFUSE OVER 10 MIN.
ODAILY
1440
Fld by: ___
          _ Chkd by: _
1[1]
Start date: APR 2,2001 20:56 Stop date: APR 3,2001 24:00
*** This change will cause a new order to be created. **
```

```
Example: Edit an Order and Create a New Order (continued)
Is this O.K.: Y// <Enter> YES
NATURE OF ORDER: SERVICE CORRECTION// <Enter> S.
Original order discontinued...
           6 9 12 15 18 21 24
Next delivery time is 1100 ***
Action (PBS) B// <Enter> BYPASS
                       Apr 02, 2001 20:58:37 Page: 1 of
ACTIVE IV
                          Ward: 1 EAST
PSJPATIENT1, ONE
  Ht(cm): _
  DOB: 08/18/20 (80)
                                           Wt(kg): _
                      Order number: 42 Type: PIGGYBACK
*(1) Additives:
     MVI 1 ML
 (2) Solutions:
    DEXTROSE 10% 1000 ML
                                       *(4)
                                              Start: 04/02/01 20:56
        Duration:
(3) Infusion Rate: INFUSE OVER 8 HOURS.
                                       *(6) Stop: 04/03/01 24:00
*(5) Med Route: IVPB *(7) Schedule: QDAILY
                                       Last Fill: ******
(8) Admin Times: 1440 Quantity: *(9) Provider: PSJPROVIDER,ONE [es] Cum. Doses:
                                            Quantity: 0
*(10)Orderable Item: MVI INJ
     Instructions:
(11) Other Print:
        Enter ?? for more actions
DC Discontinue ED Edit
HD Hold RN Renew
OC On Cal
                                       AL Activity Logs
FL Flag
                     OC On Call
Select Item(s): Next Screen//Select Item(s): Next Screen// AL Activity Logs
(A)ctivity (L)abel (H)istory: H History Log
DEVICE: HOME// <Enter> NT/Cache virtual TELNET terminal Right Margin: 80// <Enter>
    Patient: PSJPATIENT1,ONE
                                             Status: DISCONTINUED
                       Order number: 41
                                              Type: PIGGYBACK
*(1) Additives:
     MVI 1 ML
 (2) Solutions:
     DEXTROSE 10% 1000 ML
                                       *(4) Start: 04/02/01 20:55
        Duration:
(3) Infusion Rate: INFUSE OVER 8 HOURS.
                                       *(6) Stop: 04/02/01 20:57
    Med Route: IV
Schedule: QDAILY
*(5)
                                        Last Fill: ******
*(7)
    Admin Times: 1440
Provider: PSJPROVIDER,ONE [es]
(8)
                                            Quantity: 0
*(9)
                                         Cum. Doses:
*(10)Orderable Item: MVI INJ
     Instructions:
 (11) Other Print:
 (12) Remarks:
     Entry By: PSJPROVIDER,ONE Entry Date: 04/02/01 20:55
Enter RETURN to continue or '^' to exit: <Enter>
```

-----report continues-----

92

#### **Example: Edit an Order and Create a New Order (continued)**

```
Patient: PSJPATIENT1,ONE
                                                 Status: ACTIVE
*(1) Additives:
                          Order number: 42
                                                    Type: PIGGYBACK
      MVI 1 ML
 (2) Solutions:
      DEXTROSE 10% 1000 ML
Duration: TST ISC KOOM

(3) Infusion Rate: INFUSE OVER 8 HOURS.
         Duration: TST ISC ROOM
                                           *(4)
                                                    Start: 04/02/01 20:56
                                           *(6)
                                                  Stop: 04/03/01 24:00
*(5) Med Route: IVPB
                                           Last Fill: ******
*(7)
         Schedule: QDAILY
(8) Admin Times: 1440
                                                Quantity: 0
       Provider: PSJPROVIDER,ONE [es]
                                            Cum. Doses:
*(9)
*(10)Orderable Item: MVI INJ
     Instructions:
 (11) Other Print:
 (12) Remarks:
                                               Entry Date: 04/02/01 20:56
      Entry By: PSJPROVIDER, ONE
Enter RETURN to continue or '^' to exit: <Enter>
(A)ctivity (L)abel (H)istory: ^
```

If the Dispense Drug tied to the Additive, Solution, and/or Orderable Item has a non-formulary status, this status will be displayed on the screen as "\*N/F\*" beside the Additive, Solution, and/or Orderable Item.

#### Change the Volume of a Solution

There are times when the pharmacist will need to change the volume of the solution for one specific order. The syringe type of order does have a separate volume prompt so the user will not have to add any steps. For other types, the user can simply enter an order and then edit it to change the volume, or use the following method:

An order calls for 25 ML of D5W, but when D5W is selected, there is no solution in the file with that volume.

- Choose the solution that is most like the one needed (e.g., D5W 50 ML). In this example, D5W 50 ML is now the selected solution.
- At the next prompt, enter the characters <^SOL> and choose the solution just entered.
- The next prompt is "SOLUTION: (DEFAULT) //". Enter the characters <^VOL>.
- The prompt "VOLUME: (DEFAULT) //" will be displayed.
- Change the volume for this specific order to the desired volume (the example below shows 25). The terminal dialog follows:

#### **Example: Change the Volume of a Solution**

```
Select SOLUTION: D5W 50ML
INFUSION RATE: ^SOL
Select SOLUTION: D5W// <Enter>
SOLUTION: D5W // <Enter>
VOLUME: 50 ML // 25 ML
```

# 4.2.4.3. Verify

Orders must be accepted and verified before they can become active and are included on the BCMA VDL. If AUTO-VERIFY is enabled for the pharmacist, new orders immediately become active after entry or finish (pending orders entered through CPRS). Orders verified by nursing prior to pharmacy verification are displayed on the profile under the active header marked with an arrow (->) to the right of the order number, and are included on the BCMA VDL.

When an action of VF (Verify) is taken on one child order that is part of a Complex Order, a message will display informing the user that the order is part of a Complex Order, and the user is prompted to confirm that the action will be taken on all of the associated child orders.

Inpatient Medications no longer displays an expected first dose for orders containing a schedule with a schedule type of One-time. The system also no longer displays an expected first dose for orders containing a schedule with a schedule type of On-call. The Inpatient Medications application performs the following actions.

- Modifies order entry to allow entry of a Day-of-Week schedule in the following format: days@schedule name. For example, MO-WE-FR@BID or TU@Q6H.
- Translates the schedule into the appropriate administration times. For example, MO-WE-FR@BID is translated to MO-WE-FR@10-22.
- Modifies the expected first dose calculation to accept the new format of schedules. For example, MO-WE-FR@BID or MO@Q6H.
- Accepts the new formatted schedules from CPRS. For example, MO-WE-FR@BID or TU@Q6H.
- Translates a schedule received in the new format from CPRS into the appropriate schedule and administration times.



**Note**: Orders that have been accepted by the pharmacist will appear on the BCMA VDL if verified by a nurse.



**Note**: AUTO-VERIFY is controlled by the ALLOW AUTO-VERIFY FOR USER field in the INPATIENT USER PARAMETERS file. For more information on the Auto-Verify function, see the Edit User Parameters section of the Pharmacy Supervisor Manual.



**Note:** The user will not be allowed to finish an order that contains a schedule that is considered to be non-standard. Schedules must be selected from the ADMINISTRATION SCHEDULE file, with the following exceptions:

a. Schedule containing PRN: (Ex. TID PC PRN). If the schedule contains PRN, the base schedule must be in the ADMINISTRATION SCHEDULE file.

- b. Day of week schedules (Ex. MO-FR or MO-FR@0900)
- c. Admin time only schedules (Ex. 09-13)

If the Dispense Drug or Orderable Item has a non-formulary status, this status will be displayed on the screen as "\*N/F\*" beside the Dispense Drug or Orderable Item.

#### **Example: Verify an Order**

```
NON-VERIFIED IV Feb 28, 2002@13:56:44 Page: 1 of 2
PSJPATIENT1,ONE Ward: 1 EAST
PID: 000-00-0001 Room-Bed: B-12
DOB: 08/18/20 (81)
                                           Ht(cm): _____ (_____
Wt(kg): ____ (_____
Admitted: 05/03/00
  Sex: MALE
   Dx: TESTING
                                     Last transferred: ******
*(1) Additives:
                                                    Type: PIGGYBACK
      AMPICILLIN 1000 MG
 (2) Solutions:
     0.9% SODIUM CHLORIDE 100 ML
         Duration:
                                           (4)
                                                   Start: 02/28/02 13:56
 (3) Infusion Rate: INFUSE OVER 30 MIN.
                                           (6) Stop: 03/30/02 24:00
*(5) Med Route: IV
                                           Last Fill: ******
*(7)
         Schedule: QID
    Admin Times: 09-13-17-21
(8)
                                               Quantity: 0
      Provider: PSJPROVIDER,ONE [es] Cum. Doses:
*(9)
*(10)Orderable Item: AMPICILLIN INJ
 Instructions: (11) Other Print:
         Enter ?? for more actions
DC Discontinue RN (Renew)
HD (Hold) OC (On Call)
ED Edit AL Activity Logs
                                              VF
                                                    Verify
                                              FL Flag
Select Item(s): Next Screen// VF
              6
                      9
                              12
                                      15
                                               18
N
Next delivery time is 1330 ***
Action (PB) B// <Enter> BYPASS
```

# Example: Verify a "DONE" Order (CPRS Med Order)

Inpatient Order Entry	Mar 07, 2002@13:01:	:56	Page:	1 of	1
PSJPATIENT1, ONE	Ward: 1 EAST				
PID: 000-00-0001	Room-Bed: B-12	Ht(cm):	(	)	
DOB: 08/18/20 (81)			(	)	
Sex: MALE		Admitted:			
Dx: TESTING	Last tra				
CrCL: <not found=""></not>		BSA (m2):			
1 4 0 0% CODIUM CUI O					· <del>-</del>
1 d->in 0.9% SODIUM CHLOR					
2 d->in 5% DEXTROSE 50 MI 3 CEPHAPIRIN 1 GM	125 111/111	C 03/06	03/00 Y		
	. SALINE 1000 ML QID		03/09 A		
4 ASPIRIN CAP, ORAL		0 03/07	በ3/በ7 ፑ		
Give: 650MG PO NOW		0 03/07	03/07 1		
	PENDING				· <del>-</del>
5 in DEXTROSE 10% 1000					
Enter ?? for more					
PI Patient Information	SO Selec	ct Order			
PU Patient Record Update	NO New C	Order Entr	У		
Select Action: Quit// 1					
EVDIDED IN (DONE)	Max 07 2002@12:02:	• 26	Dago:	1 of	2
	Mar 07, 2002@13:02:	: 26	Page:	1 of	2
PSJPATIENT1,ONE	Ward: 1 EAST				2
PSJPATIENT1,ONE PID: 000-00-0001	Ward: 1 EAST	Ht(cm):	(_	)	2
PSJPATIENT1,ONE	Ward: 1 EAST	Ht(cm):		)	2
PSJPATIENT1, ONE PID: 000-00-0001 DOB: 08/18/20 (81)	Ward: 1 EAST Room-Bed: B-12	Ht(cm): Wt(kg):	(	)	2
PSJPATIENT1, ONE PID: 000-00-0001 DOB: 08/18/20 (81)	Ward: 1 EAST	Ht(cm): Wt(kg):	(	)	2
PSJPATIENT1, ONE PID: 000-00-0001 DOB: 08/18/20 (81)  *(1) Additives:	Ward: 1 EAST Room-Bed: B-12 Order number: 483	Ht(cm): Wt(kg):	(	)	2
PSJPATIENT1, ONE     PID: 000-00-0001     DOB: 08/18/20 (81)  *(1) Additives: *(2) Solutions:	Ward: 1 EAST Room-Bed: B-12  Order number: 483  1000 ML *N/F*	Ht(cm): Wt(kg): Ty	(	)	2
PSJPATIENT1,ONE PID: 000-00-0001 DOB: 08/18/20 (81)  *(1) Additives: *(2) Solutions: 0.9% SODIUM CHLORIDE	Ward: 1 EAST Room-Bed: B-12  Order number: 483  1000 ML *N/F*  *(4	Ht(cm): Wt(kg): Ty	((	)	2
PSJPATIENT1,ONE PID: 000-00-0001 DOB: 08/18/20 (81)  *(1) Additives: *(2) Solutions: 0.9% SODIUM CHLORIDE Duration:	Ward: 1 EAST Room-Bed: B-12  Order number: 483  1000 ML *N/F*  *(4)	Ht(cm): Wt(kg): Typ	((	ne (2 12:59	2
PSJPATIENT1, ONE PID: 000-00-0001 DOB: 08/18/20 (81)  *(1) Additives: *(2) Solutions: 0.9% SODIUM CHLORIDE Duration: *(3) Infusion Rate: 125 ml, *(5) Med Route: IV BCMA ORDER LAST ACTION: 03/0	Ward: 1 EAST Room-Bed: B-12  Order number: 483  1000 ML *N/F*  *(4)	Ht(cm): Wt(kg):  Ty  1) Sta:	(	) RE 2 12:59	2
PSJPATIENT1, ONE PID: 000-00-0001 DOB: 08/18/20 (81)  *(1) Additives: *(2) Solutions: 0.9% SODIUM CHLORIDE Duration: *(3) Infusion Rate: 125 ml, *(5) Med Route: IV BCMA ORDER LAST ACTION: 03/0	Ward: 1 EAST Room-Bed: B-12  Order number: 483  1000 ML *N/F*  *(4)	Ht(cm): Wt(kg): Ty  1) Sta: 5) St	(	) RE 2 12:59	2
PSJPATIENT1, ONE PID: 000-00-0001 DOB: 08/18/20 (81)  *(1) Additives: *(2) Solutions:	Ward: 1 EAST Room-Bed: B-12  Order number: 483  1000 ML *N/F*  *(4)  /hr  *(6)  07/02 12:59 Infusing	Ht(cm): Wt(kg):  Tyn  1) Sta: 5) Sto Last Fi Quanti	(	) RE 2 12:59	2
PSJPATIENT1, ONE PID: 000-00-0001 DOB: 08/18/20 (81)  *(1) Additives: *(2) Solutions:	Ward: 1 EAST Room-Bed: B-12  Order number: 483  1000 ML *N/F*  *(4)  /hr  *(6)  07/02 12:59 Infusing	Ht(cm): Wt(kg):  Tyn  1) Sta: 5) Sto Last Fi Quanti	(	) RE 2 12:59	2
PSJPATIENT1, ONE PID: 000-00-0001 DOB: 08/18/20 (81)  *(1) Additives: *(2) Solutions:	Ward: 1 EAST Room-Bed: B-12  Order number: 483  1000 ML *N/F*  /hr  *(6 07/02 12:59 Infusing  //IDER,ONE [es]	Ht(cm): Wt(kg):  Tyn  1) Sta: 5) Sto Last Fi Quanti	(	) RE 2 12:59	2
PSJPATIENT1, ONE PID: 000-00-0001 DOB: 08/18/20 (81)  *(1) Additives: *(2) Solutions:	Ward: 1 EAST Room-Bed: B-12  Order number: 483  1000 ML *N/F*  /hr  *(6 07/02 12:59 Infusing  //IDER,ONE [es]	Ht(cm): Wt(kg):  Tyn  1) Sta: 5) Sto Last Fi Quanti	(	) RE 2 12:59	2
PSJPATIENT1, ONE PID: 000-00-0001 DOB: 08/18/20 (81)  *(1) Additives: *(2) Solutions:	Ward: 1 EAST Room-Bed: B-12  Order number: 483  1000 ML *N/F*  /hr  *(6 07/02 12:59 Infusing  //IDER,ONE [es]	Ht(cm): Wt(kg):  Tyn  1) Sta: 5) Sto Last Fi Quanti	(	) RE 2 12:59	2
PSJPATIENT1, ONE PID: 000-00-0001 DOB: 08/18/20 (81)  *(1) Additives: *(2) Solutions: 0.9% SODIUM CHLORIDE Duration: *(3) Infusion Rate: 125 ml, *(5) Med Route: IV BCMA ORDER LAST ACTION: 03/0 *(7) Schedule: (8) Admin Times: *(9) Provider: PSJPROV (10) Other Print: Provider Comments: TESTING (11) Remarks:	Ward: 1 EAST Room-Bed: B-12  Order number: 483  1000 ML *N/F*  *(4) /hr  *(6) 7/02 12:59 Infusing  VIDER,ONE [es]	Ht(cm): Wt(kg):  Tyn  1) Sta: 5) Sto Last Fi Quanti	(	) RE 2 12:59	2
PSJPATIENT1, ONE PID: 000-00-0001 DOB: 08/18/20 (81)  *(1) Additives: *(2) Solutions:	Ward: 1 EAST Room-Bed: B-12  Order number: 483  1000 ML *N/F*  *(4)  7/hr  *(6)  7/O2 12:59 Infusing  /IDER,ONE [es]	Ht(cm): Wt(kg): Ty  Y  Last Fi Quanti Cum. Dose	(	) RE 2 12:59	2
PSJPATIENT1, ONE PID: 000-00-0001 DOB: 08/18/20 (81)  *(1) Additives: *(2) Solutions:	Ward: 1 EAST Room-Bed: B-12  Order number: 483  1000 ML *N/F*  *(4)  7/hr  *(6)  7/O2 12:59 Infusing  /IDER,ONE [es]	Ht(cm): Wt(kg): Ty  1) Sta: 5) St  Last Fi Quanti Cum. Dose	(	) RE 2 12:59	2
PSJPATIENT1, ONE PID: 000-00-0001 DOB: 08/18/20 (81)  *(1) Additives: *(2) Solutions:	Ward: 1 EAST Room-Bed: B-12  Order number: 483  1000 ML *N/F*  *(4)  7/hr  *(6)  7/O2 12:59 Infusing  /IDER,ONE [es]	Ht(cm): Wt(kg): Ty  1) Sta: 5) St  Last Fi Quanti Cum. Dose	(	) RE 2 12:59	2
PSJPATIENT1, ONE PID: 000-00-0001 DOB: 08/18/20 (81)  *(1) Additives: *(2) Solutions: 0.9% SODIUM CHLORIDE Duration: *(3) Infusion Rate: 125 ml, *(5) Med Route: IV BCMA ORDER LAST ACTION: 03/0 *(7) Schedule: (8) Admin Times: *(9) Provider: PSJPROV (10) Other Print: Provider Comments: TESTING (11) Remarks:	Ward: 1 EAST Room-Bed: B-12  Order number: 483  1000 ML *N/F*  *(4)  7/O2 12:59 Infusing  VIDER,ONE [es]  actions N (Renew) C (On Call) L Activity Logs	Ht(cm): Wt(kg): Ty  1) Sta: 5) St  Last Fi Quanti Cum. Dose	(	) RE 2 12:59	2

-----report continues-----

# Example: Verify a "DONE" Order (CPRS Med Order) (continued)

**Note**: The user will have the ability to enter a Progress Note for a "DONE" priority order.

#### 4.2.4.4. Hold

Only active orders may be placed on hold. Orders placed on hold will continue to show under the ACTIVE heading on the profiles until removed from hold. Any orders placed on hold through the pharmacy options cannot be released from hold using any of the CPRS options. An entry is placed in the order's Activity Log recording the user who placed/removed the order from hold and when the action was taken. The codes and the action they represent are as follows:

- HP Placed on hold by provider through CPRS
- H Placed on hold via backdoor Pharmacy

If the Dispense Drug tied to the Additive, Solution, and/or Orderable Item has a non-formulary status, this status will be displayed on the screen as "\*N/F\*" beside the Additive, Solution, and/or Orderable Item. Notice that the order shows a status of "H" for hold in the right side of the Multivitamins order below.

# **Example: Place an Order on Hold**

ACTIVE IV	Sep 28, 2000 13:36:3	1 Page:	1 of 2
PID: 000-00-0001 DOB: 08/18/20 (80)			
*(1) Additives:  MULTIVITAMINS 1 ML  (2) Solutions:  0.9% NACL 500 ML	Order number: 333	Type: PIGGYBAC	K <din></din>
Duration: (3) Infusion Rate:		Start: 09/27/00	
*(5) Med Route: IVPB  *(7) Schedule: QID  (8) Admin Times: 09-13-1  *(9) Provider: PSJPROV:  *(10)Orderable Item: MULTIVI: Instructions: Doctor's	Las 7-21 IDER,ONE [es] Cum. Dos FAMINS INJ *N/F*	Stop: 10/02/00 t Fill: ******* Quantity: 0 es:	16:54
(11) Other Print: THIS IS	AN INPATIENT IV EXAMP	LE.	
+ Enter ?? for more a DC Discontinue ED HD Hold RN FL Flag OC Select Item(s): Next Screen/, NATURE OF ORDER: WRITTEN/	Edit Renew On Call / HD Hold	AL Activity Logs	
REASON FOR ACTIVITY: <enter></enter>			
Inpatient Order Entry	Sep 28, 2000 13:37:5	7 Page:	1 of 1
Inpatient Order Entry PSJPATIENT1,ONE PID: 000-00-0001 DOB: 08/18/20 (80) Sex: MALE Dx: TESTING CrCL: <not found=""></not>	Last tran		)
1 MULTIVITAMINS 1 ML in 0.9% NACL 500 ML (	QID	09/27 10/02 Н	
2 AMPICILLIN INJ Give: 1000MG IVPB ( 3 PROPRANOLOL TAB Give: 10MG PO TID	מדר	**** **** p	
Enter ?? for more a PI Patient Information PU Patient Record Update Select Action: Quit//	SO Select		

#### 4.2.4.5. Renew

Medication orders (referred to in this section as orders) that may be renewed include the following:

- All non-complex active Unit Dose and IV orders.
- Orders that have been discontinued due to ward transfer or treating specialty change.
- Expired orders containing an administration schedule (Unit Dose and scheduled IV orders) that have not had a scheduled administration time since the last BCMA action was taken.
- Expired orders not containing an administration schedule (continuous IV orders) that
  have had an expired status less than the time limit defined in the EXPIRED IV TIME
  LIMIT field in the PHARMACY SYSTEM file.

Note: Complex Orders may only be renewed if all associated child orders are renewable.

# Renewing Orders with CPRS Overrides/Pharmacist Interventions

When renewing an order, if CPRS Provider Overrides and/or Pharmacy Interventions exist for the order, entering Y (Yes) at the prompt: "Order Check Overrides/Interventions exist for this order. Display? (Y/N)? Y//" displays the following:

Heading information first, followed by a summary of the Current CPRS Order Checks overridden by the Provider, as well as the Overriding Provider, and title, Override Entered By, and title, Date/Time Entered, and the Override Reason.

Refer to "Renew an Order with Provider Overrides/Interventions" for an example of the screen.

#### **Renewing Active Orders**

The following applies when the RN (Renew) action is taken on any order with a status of "Active":

- A new Default Stop Date/Time is calculated for the order using the same calculation applied to new orders. The starting point of the Default Stop Date/Time calculation is the date and time that the order was signed in CPRS or the date and time that the RN (Renew) action was taken in Inpatient Medications.
- The RN (Renew) action does not create a new order.
- The Start Date/Time is not available for editing when an order is renewed.

**Note**: Orders having a schedule type of One-Time or On Call must have a status of "Active" in order to be renewed.

# **Renewing Discontinued Orders**

IV and Unit Dose orders that have been discontinued, either through the (DC) Discontinue action or discontinued due to edit, cannot be renewed.

IV and Unit Dose medication orders that have been discontinued due to ward transfer or treating specialty change will allow the (RN) Renew action.

# **Renewing Expired Unit Dose Orders**

The following applies to expired Unit Dose orders having a schedule type of Continuous or PRN.

- 1. The RN (Renew) action will not be available on an order with a status of "Expired" if either of the following two conditions exist:
  - a. If the difference between the current system date and time and the last scheduled administration time is greater than the frequency of the schedule. This logic will be used for schedules with standard intervals (for example, Q7H).
  - b. If the current system date and time is greater than the time that the next dose is due. This logic is used for schedules with non-standard intervals (for example, Q6H 0600-1200-1800).
- 2. A new Default Stop Date/Time is calculated for the order using the same calculation applied to new orders. The starting point of the Default Stop Date/Time calculation is the date and time that the order was signed in CPRS or the date and time that the RN (Renew) action was taken in Inpatient Medications.
- 3. The (RN) Renew action does not create a new order.
- 4. The Start Date/Time is not available for editing when an order is renewed.
- 5. The renewed order has a status of "Active."

#### **Renewing Expired Scheduled IV Orders**

The following applies to only IV orders that have a scheduled administration time.

- 1. The RN (Renew) action is not available on a scheduled IV order with a status of "Expired" if either of the following two conditions exist:
  - a. If the difference between the current system date and time and the last scheduled administration time is greater than the frequency of the schedule. This logic is used for schedules with standard intervals (for example, Q7H).
  - b. If the current system date and time is greater than the time that the next dose is due. This logic is used for schedules with non-standard intervals (for example, Q6H 0600-1200-1800).
- 2. A new Default Stop Date/Time is calculated for the order using the same calculation applied to new orders. The starting point of the Default Stop Date/Time calculation is the date and time that the order was signed in CPRS or the date and time that the RN (Renew) action was taken in Inpatient Medications.
- 3. The RN (Renew) action does not create a new order.
- 4. The Start Date/Time is not available for editing when an order is renewed.
- 5. The renewed order has a status of "Active."

#### **Renewing Expired Continuous IV Orders**

The following applies to IV orders that do not have a scheduled administration time.

- 1. For Continuous IV orders having a status of "Expired," the "Expired IV Time Limit" system parameter controls whether or not the RN (Renew) action is available. If the number of hours between the expiration date/time and the current system date and time is less than this parameter, the RN (Renew) action is allowed. This parameter has a range of 0 to 24 hours, and may be changed using the *PARameters Edit Menu* option.
- 2. If the RN (Renew) action is taken on a continuous IV order, a new Default Stop Date/Time is calculated using existing Default Stop Date/Time calculations. The starting point of the Default Stop Date/Time calculation is the date and time that the order was signed in CPRS or the date and time that the RN (Renew) action was taken in Inpatient Medications.
- 3. The RN (Renew) action does not create a new order.
- 4. The Start Date/Time is not available for editing when an order is renewed.
- 5. The renewed order has a status of "Active."

# **Renewing Complex Orders**

When an action of RN (Renew) is taken on one child order that is part of a Complex Order, a message will display informing the user that the order is part of a Complex Order, and the user is prompted to confirm that the action will be taken on all of the associated child orders.



- 1. Only Complex Orders created with the conjunction AND will be available for renewal.
- 2. Orders created by checking the "Give additional dose now" box in CPRS, when ordered in conjunction with a Complex Order, will not be available for renewal.

# **Example: Renew a Complex Order**

ACTIVE UNIT DOSE Feb	25, 2004@21:25:50	Pag	ge: 1 of 2
	Ward: 1 EAST		
		Ht(cm):	()
DOB: 08/18/20 (80)		Wt(kg):	()
*(1)Orderable Item: ASPIRIN TAB			<din></din>
Instructions:			
*(2)Dosage Ordered: 650MG Duration:		*/3)Start.	03/26/01 14:40
*(4) Med Route: ORAL		(3)50010.	03/20/01 14.40
(1) Hea Rouce: Oldin		*(5) Stop:	03/28/01 24:00
(6) Schedule Type: CONTINUOUS		( ) , , , ,	
*(8) Schedule: QDAILY			
(9) Admin Times: 1440			
*(10) Provider: PSJPROVIDER, (	ONE [es]		
(11) Special Instructions:			
(40) -1		/	
(12) Dispense Drug		U/D	Inactive Date
ASPIRIN BUFFERED 325MG TAB + Enter ?? for more action		2	
+ Enter ?? for more action DC Discontinue ED (Ed:		AL Activ	ity Logs
HD Hold RN Rene		AL ACCIV	ity hogs
FL Flag VF (Verify)	- W		
Select Item(s): Next Screen// RN	Renew		
This order is part of a complex or	der. If you RENEW	this order	the
following orders will be RENEWED t	200.		
Press Return to continue <ente< td=""><td>er&gt;</td><td></td><td></td></ente<>	er>		
DIGOVIN MAD		02/06 02/0	0 7
DIGOXIN TAB Give: 200MG PO BID	C	03/26 03/2	9 A
GIVE: 200MG PO BID			
DIGOXIN TAB	C	03/26 03/2	8 A
Give: 100MG PO TID	Ü	12,20 00,2	
Press Return to continue <ente< td=""><td>er&gt;</td><td></td><td></td></ente<>	er>		
RENEW THIS COMPLEX ORDER SERIES?	TES//		

# **Viewing Renewed Orders**

The following outlines what the user may expect following the renewal process:

- 1. The patient profile will contain the most recent renewal date in the Renewed field.
- 2. The patient detail will contain the most recent renewal date and time in the Renewed field.
- 3. The Activity Log will display the following:
  - ORDER EDITED activity, including the previous Stop Date/Time and the previous Provider (if a new Provider is entered at the time the order is renewed).
  - ORDER RENEWED BY PHARMACIST activity, including the pharmacist that renewed the order and the date and time that the RN (Renew) action was taken.

#### **Example: Renewed Order in Profile View**

Inpatie	nt Order Entry	Feb 25, 2	2004@21	:25:50	Page:	1 of	1
PSJPATI	ENT1,ONE	Ward:	1 EAST	•			
PID:	000-00-0001	Room-Bed:	B-12				
DOB:	08/18/20 (83)			Wt(kg):	(_	)	
Sex:	MALE			Admitted:			
Dx:	TESTING		Last	transferred:	*****		
CrCL:	<not found=""></not>			BSA (m2):			
		A C	T I V	E			
1	ASPIRIN TAB 650 Give: 650MG PO QDA	ILY		C 03/26	03/28 A	03/27	
	Enter ?? for more	actions					
	ient Information			Select Order			
	ient Record Update Action: Quit// <b>1</b>		NO N	New Order Entry	Y		

#### **Example: Renewed Order in Detailed Order View**

ACTIVE UNIT DOSE	Feb 25, 2004@21:25:5	50 Pa	ge: 1 of 2
PSJPATIENT1, ONE	Ward: 1 EAST		
PID: 000-00-0001	Room-Bed: B-12		
DOB: 08/18/20 (80)		Wt(kg):	()
*(1)Orderable Item: ASPIRIN	TAB		<din></din>
Instructions:			
*(2)Dosage Ordered: 650MG			
Duration:			03/26/04 14:40
*(4) Med Route: ORAL			03/27/04 11:00
		*(5) Stop:	03/28/04 24:00
(6) Schedule Type: CONTINU	JOUS		
*(8) Schedule: QDAILY			
(9) Admin Times: 1440			
*(10) Provider: PSJPROV	/IDER,ONE [es]		
(11) Special Instructions:			
(10) Pi P		11 /D	To a state of Date
(12) Dispense Drug		U/D	Inactive Date
ASPIRIN BUFFERED 325MC		2	
+ Enter ?? for more			
DC Discontinue EI		AL Activ	rity Logs
HD Hold RN			
FL Flag VF			
Select Item(s): Next Screen	′ /		

#### **Example: Renewed Order in Detailed Order View (continued)**

ACTIVE UNIT DOSE	Feb 25, 2004@2	1:28:20	Page: 2 of	2
PSJPATIENT1, ONE	Ward: 1 EAST			
PID: 000-00-0001	Room-Bed: B-12	, ,	()	
DOB: 08/18/20 (80)		Wt(kg):	()	
+				
(7)Self Med: NO				
Entry By: PSJPROVIDER,ONE Renewed By: PSJPROVIDER,ONE (13) Comments: TESTING		Entry Date:	03/25/04 21:25	
Enter ?? for more	actions			
FL (Flag) VI	(Renew) (Verify)	AL	Activity Logs	
Select Item(s): Quit// <ent< td=""><td>er&gt;</td><td></td><td></td><td></td></ent<>	er>			

#### **Discontinuing a Pending Renewal**

When a pharmacist attempts to discontinue a pending renewal, the following message displays.

```
This order has a pending status. If this pending order is discontinued, the original order will still be active.
```

If this occurs, a pharmacist may discontinue a pending order, both orders, or exit the discontinue function. When a pending renewal is discontinued, the order will return to its previous status.

# **Orders That Change Status During Process of Renew**

Orders that are active during the renewal process but become expired during the pharmacy finishing process follow the logic described in Renewing Expired Unit Dose Orders, Renewing Expired Scheduled IV Orders, and Renewing Expired Continuous IV Orders.

# 4.2.4.6. Activity Log

This action allows the viewing of an activity log, label log, or a history log of the order. An activity log provides a trace of every action taken on an order since the original entry. If a history log is selected, it will find the first order, linked to the order where the history log was invoked from, then show an order view of each order associated with it, in the order that they were created. When a label log is selected, it shows the print, tracking, and counting information on the labels for the order.

# **Example: Activity Log**

ACTIVE IV	Feb 20, 2002@15:55	5:14	Page:	1 of	2
PSJPATIENT4, FOUR	Ward: 7A GEN				
PID: 000-00-0004	Room-Bed: 726-B	Ht(cm):	(	)	
DOB: 10/10/49 (52)		Wt(kg):	(	)	
*(1) Additives:	Order number: 445	Type:	ADMIXTUR	E	
POTASSIUM CHLORIDE	XXXXXXXXXX 35 MEQ				
*(2) Solutions:					
DEXTROSE 5% 1/2 NS	1000 ML				
Duration:	* (	4) Start:	02/20/02	15:46	
	roport	gontinuog			

#### **Example: Activity Log (continued)**

```
*(3) Infusion Rate: 80 ml/hr
                                     *(6)
*(5)
      Med Route: IV
                                             Stop: 02/20/02 24:00
BCMA ORDER LAST ACTION: 02/20/02 15:50 Infusing*
*(7) Schedule:
                                          Last Fill: 02/20/02 15:55
(8) Admin Times:
*(9) Provider: PSJPROVIDER,ONE [es]
(10) Other Print:
                                           Quantity: 1
                                          Cum. Doses: 1
(11) Remarks:
       Enter ?? for more actions
               RN Renew
DC Discontinue
                                           VF (Verify)
HD Hold OC On Call ED Edit AL Activity Logs
                                         FL Flag
Select Item(s): Next Screen// AL Activity Logs
(A)ctivity (L)abel (H)istory: Activity Log
ACTIVITY LOG:
# DATE TIME REASON
                                         USER
______
1 FEB 20,2002 15:55:09 COMPLETE
                                          PSJPHARMACIST, ONE
  Comment: DISCONTINUED (EDIT)
2 FEB 20,2002 15:55:12 VERIFY
                                          PSJPHARMACIST.ONE
Comment: ORDER VERIFIED BY PHARMACIST
(A)ctivity (L)abel (H)istory: Label Log
LABEL LOG:
# DATE/TIME ACTION USER
                                  #LABELS TRACK
______
1 FEB 20,2002@15:55:12
              DISPENSED PSJPHARMACIST, ONE 1
                                                  ORDER ACTION
Enter RETURN to continue or '^' to exit: <Enter>
Unique IDs for this order:
Label Date/Time Unique ID Status Count BCMA Action - Date/Time
02/20/02 15:55 739V443
                                        YES
(A)ctivity (L)abel (H)istory: History Log
DEVICE: HOME// <Enter> NT/Cache virtual TELNET terminal Right Margin: 80// <Enter>
    Patient: PSJPATIENT4, FOUR
                                            Status: DISCONTINUED
*(1) Additives:
                       Order number: 444
                                              Type: ADMIXTURE
     POTASSIUM CHLORIDE XXXXXXXXXX 35 MEQ
*(2) Solutions:
     DEXTROSE 5% 1/2 NS 1000 ML
                                      *(4) Start: 02/20/02 15:46
*(4) Start: 02/20/02 15:46
        Duration:
*(3) Infusion Rate: 80 ml/hr
                                      *(6)
*(5)
      Med Route: IV
                                             Stop: 02/20/02 15:55
BCMA ORDER LAST ACTION: 02/20/02 15:50 Infusing
*(7)
       Schedule:
                                          Last Fill: 02/20/02 15:46
    Admin Times:
(8)
                                           Quantity: 2
      Provider: PSJPROVIDER,ONE [es] Cum. Doses: 2
*(9)
(10) Other Print:
(11) Remarks:
     Entry By: PSJPROVIDER, ONE
                                          Entry Date: 02/20/02 15:46
Enter RETURN to continue or '^' to exit: <Enter>
```

January 2005

#### **Example: Activity Log (continued)**

```
Patient: PSJPATIENT4, FOUR
                                                 Status: ACTIVE
*(1) Additives:
                         Order number: 445
                                                  Type: ADMIXTURE
     POTASSIUM CHLORIDE XXXXXXXXXX 35 MEQ
*(2) Solutions:
     DEXTROSE 5% 1/2 NS 1000 ML
                                         *(4) Start: 02/20/02 15:46
         Duration:
*(3) Infusion Rate: 80 ml/hr
                                         *(6)
                                                  Stop: 02/20/02 24:00
*(5)
     Med Route: IV
BCMA ORDER LAST ACTION: 02/20/02 15:50 Infusing*
*(7)
        Schedule:
                                             Last Fill: 02/20/02 15:55
(8) Admin Times:
                                              Ouantity: 1
       Provider: PSJPROVIDER,ONE [es]
*(9)
                                             Cum. Doses: 1
(10) Other Print:
(11) Remarks:
      Entry By: PSJPROVIDER,ONE
                                           Entry Date: 02/20/02 15:55
Enter RETURN to continue or '^' to exit: <Enter>
(A)ctivity (L)abel (H)istory:
```

# 4.2.4.7. Finish

Users must hold the PSJ RPHARM key for the ability to finish orders placed through CPRS.

Pharmacy Technicians must hold the PSJI PHARM TECH key for the ability to finish orders placed through CPRS. These users are not allowed to verify orders, only finish orders.

When an order is placed or renewed by a provider through CPRS, the pharmacist needs to finish this order. The same procedures are followed to finish the renewed order as to finish a new order.

When an action of FN (Finish) is taken on one child order that is part of a Complex Order, a message will display informing the user that the order is part of a Complex Order, and the user is prompted to confirm that the action will be taken on all of the associated child orders.

**Note:** Complex orders cannot be speed finished because it may not be appropriate to assign the same stop date to all components of a complex order.

**Note:** When finishing an order, if CPRS Order Checks/Provider Overrides and Pharmacist Interventions exist, they will display during the finish process. Heading information displays first, followed by a summary of the Current CPRS Order Checks overridden by the Provider, as well as the Overriding Provider, and title, Override Entered By, and title, Date/Time Entered, and the Override Reason. Refer to "Finish an Order with Provider Overrides/Interventions" for an example of the screen.

Note: For more details on ordering, see New Order Entry.

# 4.2.4.8. Expected First Dose Changes

Inpatient Medications no longer displays an expected first dose for an order containing a schedule with a schedule type of One-time. The system also no longer displays an expected first dose for an order containing a schedule with a schedule type of On-call.

(This page included for two-sided copying.)

#### **Example: Finish an Order Without a Duration**

```
PENDING IV (ROUTINE) Sep 07, 2000 16:11:42 Page: 1 of 2
PSJPATIENT1, ONE
                               Ward: 1 EAST
                                                 Ht(cm): _
  PID: 000-00-0001
                            Room-Bed: B-12
   DOB: 08/18/20 (80)
                                                 Wt(kg):
 (1) Additives:
                                                      Type:
 (2) Solutions:
                                                     Start: ******
          Duration:
                                             (4)
 (3) Infusion Rate:
                                           REQUESTED START: 09/07/00 09:00
       Med Route: IVPB
*(5)
                                             (6) Stop: *****
                                                Last Fill: ******
*(7)
         Schedule: QID
      Admin Times: 01-09-15-20
(8)
                                                 Quantity: 0
*(9)
       Provider: PSJPROVIDER,ONE [es]
                                               Cum. Doses:
*(10)Orderable Item: AMPICILLIN INJ
      Instructions:
 (11) Other Print:
Provider Comments: THIS IS AN INPATIENT IV EXAMPLE.
         Enter ?? for more actions
DC Discontinue
                       FL (Flag)
ED
    Edit
                        FN Finish
Select Item(s): Next Screen// FN Finish
COMPLETE THIS ORDER AS IV OR UNIT DOSE? IV// IV
Copy the Provider Comments into Other Print Info? Yes//
IV TYPE: PB
CHOOSE FROM:
                  ADMIXTURE
             Α
             C
                  CHEMOTHERAPY
             Η
                  HYPERAL
                  PIGGYBACK
             P
             S
                  SYRINGE
Enter a code from the list above.
    Select one of the following:
                  ADMIXTURE
         Α
         C
                   CHEMOTHERAPY
         Η
                   HYPERAL
         Р
                   PIGGYBACK
         S
                   SYRINGE
IV TYPE: PIGGYBACK
             **AUTO STOP 7D**
This patient is already receiving an order for the following drug in the same
class as AMPICILLIN INJ 2GM:
       AMPICILLIN CAP
                                              C 09/07 09/21 A
       Give: 500MG PO QID
Do you wish to continue entering this order? NO// Y
Select ADDITIVE: AMPICILLIN// <Enter>
ADDITIVE: AMPICILLIN// <Enter>
Restriction/Guideline(s) exist. Display? : (N/D): No// D
Dispense Drug Text:
    Refer to PBM/MAP PUD treatment guidelines
    RESTRICTED TO NEUROLOGY
(The units of strength for this additive are in GM)
Strength: 1 GM
Select ADDITIVE: <Enter>
Select SOLUTION: 0.9
        0.9% NACL
                            500 ML
    2 0.9% NACL
                            100 ML
        0.9% NACL
                            50 ML
        0.9% NaCl
                            250 ML
              BT
CHOOSE 1-4: 2 0.9% NACL
                                100 ML
INFUSION RATE: <Enter>
```

-----report continues-----



**Note**: When the CPRS patch, OR\*3\*141, is installed on the user's system <u>AND</u> the order is electronically signed through the CPRS package, the electronically signed abbreviation, [es], will appear next to the Provider's Name on the order.

#### **Example: Finish an Order Without a Duration (continued)**

```
PENDING IV (ROUTINE)
                           Sep 07, 2000 16:23:46
                                                        Page: 1 of 2
PSJPATIENT1, ONE
                              Ward: 1 EAST
                          Room-Bed: B-12
  PTD: 000-00-0001
                                               Ht(cm): _
  DOB: 08/18/20 (80)
                                               Wt(kg): _
(1) Additives:
                                                    Type: PIGGYBACK
                                                                     <DIN>
      AMPICILLIN 1 GM
 (2) Solutions:
     0.9% NACL 100 ML
         Duration:
                                                  Start: 09/07/00 15:00
 (3) Infusion Rate:
                                         REQUESTED START: 09/07/00 09:00
*(5) Med Route: IVPB
                                          (6) Stop: 09/14/00 16:54
(8) Admin Times: 01-09-15-20
                                              Last Fill: ******
                                               Quantity: 0
      Provider: PSJPROVIDER,ONE [es]
                                            Cum. Doses:
*(10)Orderable Item: AMPICILLIN INJ
     Instructions:
(11) Other Print: THIS IS AN INPATIENT IV EXAMPLE.
        Enter ?? for more actions
AC Accept
                    ED Edit
Select Item(s): Next Screen// AC
Orderable Item: AMPICILLIN INJ
Give: IVPB QID
0001 1 EAST 09/07/00
PSJPATIENT1, ONE B-12
AMPICILLIN 1 GM
0.9% NACL 100 ML
Dose due at: _
```

The Requested Start Date/Time value is added to the order view to indicate the date/time requested by the provider to start the order. This date/time is the CPRS Expected First Dose when no duration is received from CPRS.

Stop date: SEP 14,2000 16:54

QID

1[1]

01-09-15-20 M2\*\*\* Fld by:

THIS IS AN INPATIENT IV EXAMPLE

Start date: SEP 7,2000 15:00

Is this O.K.? YES// <Enter>

\_ Chkd by: \_

#### **Example: Finish an Order With a Duration**

```
PENDING IV (ROUTINE) Sep 07, 2000 16:11:42 Page: 1 of 2
PSJPATIENT1, ONE
                           Ward: 1 EAST
                                                 Ht(cm): _
  PID: 000-00-0001
                            Room-Bed: B-12
  DOB: 08/18/20 (80)
                                                 Wt(kg): _
 (1) Additives:
                                                      Type:
 (2) Solutions:
                                                     Start: ******
          Duration: 10 DAYS
                                             (4)
(3) Infusion Rate:
*(5)
      Med Route: IVPB
                                                     Stop: ******
          Schedule: QID
*(7)
                                                Last Fill: ******
      Admin Times: 01-09-15-20
(8)
                                                  Quantity: 0
        Provider: PSJPROVIDER,ONE [es]
*(9)
                                                Cum. Doses:
*(10)Orderable Item: AMPICILLIN INJ
Instructions: (11) Other Print:
Provider Comments: THIS IS AN INPATIENT IV EXAMPLE.
         Enter ?? for more actions
  Discontinue FL (Flag)
DC
                        FN Finish
ED Edit
Select Item(s): Next Screen// FN Finish
COMPLETE THIS ORDER AS IV OR UNIT DOSE? IV// IV
Copy the Provider Comments into Other Print Info? Yes// YES
IV TYPE: PB
CHOOSE FROM:
                  ADMIXTURE
             C
                 CHEMOTHERAPY
             Н
                  HYPERAL
             Ρ
                  PIGGYBACK
                  SYRINGE
             S
Enter a code from the list above.
     Select one of the following:
                ADMIXTURE
         Α
         C
                  CHEMOTHERAPY
         Η
                   HYPERAL
         Р
                   PIGGYBACK
         S
                   SYRINGE
IV TYPE: PIGGYBACK
              **AUTO STOP 7D**
This patient is already receiving an order for the following drug in the same
class as AMPICILLIN INJ 2GM:
        AMPICILLIN CAP
                                              C 09/07 09/21 A
       Give: 500MG PO QID
Do you wish to continue entering this order? NO// Y
Select ADDITIVE: AMPICILLIN// <Enter>
ADDITIVE: AMPICILLIN// <Enter>
Restriction/Guideline(s) exist. Display? : (N/D): No// D
Dispense Drug Text:
     Refer to PBM/MAP PUD treatment guidelines
    RESTRICTED TO NEUROLOGY
(The units of strength for this additive are in GM)
Strength: 1 GM
Select ADDITIVE: <Enter>
```

-----report continues-----

#### **Example: Finish an Order With a Duration (continued)**

```
Select SOLUTION: 0.9

1 0.9% NACL 500 ML

2 0.9% NACL 100 ML

3 0.9% NACL 50 ML

4 0.9% NACL 250 ML

BT

CHOOSE 1-4: 2 0.9% NACL 100 ML

INFUSION RATE: <Enter>
```

PENDING IV (ROUTINE) S	ep 07, 2000 16:23:46 Page: 1 of 2
PSJPATIENT1, ONE	Ward: 1 EAST
PID: 000-00-0001 Ro	om-Bed: B-12 Ht(cm):()
DOB: 08/18/20 (80)	Wt(kg):)
(1) Additives:	Type: PIGGYBACK <din></din>
AMPICILLIN 1 GM	
(2) Solutions:	
0.9% NACL 100 ML	
Duration: 10 DAYS	(4) Start: 09/07/00 09:00
(3) Infusion Rate:	Calc Start: 09/07/00 08:13
*(5) Med Route: IVPB	(6) Stop: 09/17/00 09:00
	Calc Stop: 09/22/00 24:00
*(7) Schedule: QID	Last Fill: ******
(8) Admin Times: 01-09-15-2	~ *
*(9) Provider: PSJPROVIDE	
*(10)Orderable Item: AMPICILLIN	INJ
Instructions:	
(11) Other Print: THIS IS AN	INPATIENT IV EXAMPLE.
+ Enter ?? for more act	
AC Accept ED	
Select Item(s): Next Screen// A	

-----report continues-----



**Note**: When the CPRS patch, OR\*3\*141, is installed on the user's system <u>AND</u> the order is electronically signed through the CPRS package, the electronically signed abbreviation, [es], will appear next to the Provider's Name on the order.

# **Example: Finish an Order With a Duration (continued)**

The calculated Start Date/Time (Calc Start) and the Stop Date/Time (Calc Stop) will display according to how the following Inpatient Ward Parameters settings are configured:

DAYS UNTIL STOP DATE/TIME:

DAYS UNTIL STOP FOR ONE-TIME:

SAME STOP DATE ON ALL ORDERS:

TIME OF DAY THAT ORDERS STOP:

**DEFAULT START DATE CALCULATION:** 

The CPRS Expected First Dose will display as the default Start Date/Time when a duration is received from CPRS.

The default Stop Date/Time is derived from the CPRS Expected First Dose and the duration, when the duration is available from CPRS.

**Note**: When an order is placed through CPRS prior to the next administration time for today, the Expected First Dose will be today at the next administration time. However, if the order is placed after the <u>last</u> administration time of the schedule for today, the Expected First Dose will be at the next administration time. This Expected First Dose <u>date/time</u> is seen through CPRS and is always based on the logic of using "next administration time", regardless of what the site has set for the ward parameter. The Expected First Dose displayed in CPRS displays as Requested Start Date/Time on the order view if no duration is received from CPRS. The Expected First Dose displays as the default Start Date/Time on the order view when a duration is received.

If the Dispense Drug tied to the Additive, Solution, or Orderable Item has a non-formulary status, this status will be displayed on the screen as "\*N/F\*" beside the Additive, Solution, or Orderable Item.

When more than one IV Additive/Solution is tied to the same Orderable Item, the user shall be presented with a list of selectable Additives and Solutions to choose from for that order.

A prompt is added to the finishing process, "COMPLETE THIS ORDER AS IV OR UNIT DOSE?" to determine if the user should complete the order as either an IV or Unit Dose order. The prompt will be displayed only if the user selected the *Inpatient Order Entry* option to finish the order. Also, the prompt will appear only if the correct combination of the entry in the IV FLAG in the MEDICATION ROUTES file and the entry in the APPLICATION PACKAGES' USE field in the DRUG file for the order's Dispense Drug are found.

The following table will help explain the different scenarios:

IV FLAG in the MEDICATION ROUTES file	Dispense Drug's Application Use	Which Order View screen will be displayed to the user	Special Processing
IV	IV	IV	None
IV	Unit Dose	Unit Dose	Prompt user to finish order as IV or Unit Dose
IV	IV and Unit Dose	IV	Prompt user to finish order as IV or Unit Dose
Non-IV	IV	IV	Prompt user to finish order as IV or Unit Dose
Non-IV	Unit Dose	Unit Dose	None
Non-IV	IV and Unit Dose	Unit Dose	Prompt user to finish order as IV or Unit Dose

#### **IV Fluid Orders**

IV Fluid orders will default to IV Admixture when finished by pharmacy. These orders are passed to pharmacy with data in the following fields:

- Additive with Strength (optional; multiple additives allowed)
- Solution with volume (required; multiple solutions allowed)
- Infusion Rate
- Priority
- Provider Comments (optional)

After the order is selected, default values for the remaining fields will be determined as is done for admixture orders entered through pharmacy, and an order view will then be displayed. The pharmacist may Edit, Discontinue, or Finish the order. If Finish is chosen, the order is checked to be sure the information is correct and complete, and the order is redisplayed with actions of Accept or Edit. If problems are found (provider or drugs inactive, start or stop dates invalid, etc.), the order cannot be accepted and finished until the problem is corrected. If a situation is encountered where more information is needed before the order can be processed, the user can enter an ^ and no changes will be saved for the order. If the order is correct, it may be accepted and the order will become active.

#### 4.2.4.9. On Call

The pharmacist can place the order On Call or remove the order from an On Call status. The order placed On Call will not generate any labels. Providers cannot take any actions, except to discontinue the order, through CPRS if the order is placed On Call by the pharmacist.

# 4.2.4.10. Flag



This option is only available to those users who hold the PSJ RPHARM key.

The flag action is available to alert the users that the order is incomplete or needs clarification. Flagging is applied to any orders that need more information or corrections from the clinician. When the user flags the order, an alert is sent to the specified user defining the information that is needed to process the medication order. The specified user can send a return alert with the needed information. The Activity Log will record the flagging activities including acknowledgement that the alert was viewed. The flag action can be performed in either CPRS or in Inpatient Medications.

When a flagged order appears on the order view, the order number on the right hand side will be highlighted using reverse video. The nurse, or any user without the PSJ RPHARM key, does not have the ability to flag or un-flag orders; however, they can view the flagged or un-flagged comments via the Activity Log.

#### **Example: Flagged Order**

```
Unit Dose Order Entry Aug 22, 2002@07:44:06 Page: 1 of 1
PSJPATIENT1, ONE
                      Ward: 1 EAST
  PID: 000-00-0001
                      Room-Bed: B-5
                                       Ht(cm): ____(__
  DOB: 02/14/54 (48)
                                       Wt(kg): _____
                                     Admitted: 03/26/99
  Sex: MALE
  Dx: Sick
                                Last transferred: ******
 CrCL: <Not Found>
                                      BSA (m2):
 1 DOXEPIN CAP, ORAL
                                      C 08/09 11/05 A
       Give: 200MG PO Q8H
                                      C 08/07 11/05 A
    WARFARIN TAB
       Give: 4MG PO TU-TH@2000
    WARFARIN TAB
                                      C 08/14 11/05 A
       Give: 7MG PO OPM
       Enter ?? for more actions
PT Patient Information
                               SO Select Order
PU Patient Record Update
                               NO New Order Entry
Select Action: Quit//
```

# 4.2.4.11. Speed Actions

From the list of orders in the patient's profile, the pharmacist can select one or more of the orders on which to take action. The pharmacist can quickly discontinue this patient's orders by selecting Speed Discontinue.

Note: Any orders placed through the Med Order Button cannot be Speed Discontinued.

# 4.2.5. IV Types

The following are the different types of IVs available in the Inpatient Medications package.

# 4.2.5.1. Admixture-Type Order Entry

An admixture is an LVP solution intended for continuous parenteral infusion. It is composed of any number of additives (including zero) in one solution. An admixture runs continuously at a specified flow rate. When one bottle or bag is empty, another is hung.

The default displayed for the "START DATE/TIME:" prompt is the Expected First Dose from CPRS when a duration is received. If no duration is received, the default answer is the NEXT or CLOSEST delivery time, or the order's login date/time, depending on the DEFAULT START DATE CALCULATION field in the INPATIENT WARD PARAMETERS file.

For the "STOP DATE/TIME:" prompt, the default answer is derived from the CPRS Expected First Dose plus the duration, if the duration is available.

When the duration is not received from CPRS, the default Stop Date shown is the least of the LVP'S GOOD FOR HOW MANY DAYS site parameter or the NUMBER OF DAYS FOR IV ORDER field (found in the IV ADDITIVES file) for all additives in this order. The Stop Time is determined by the STOP TIME FOR ORDER site parameter. The pharmacist can choose to take the default answer for the Start and Stop Date/Times, or change it. For Inpatient Medication Orders for Outpatients, an additional parameter is also considered: NUMBER OF DAYS UNTIL STOP from the CLINIC DEFINITION file.

**Note:** At the "Start Date/Time:" prompt, a future date/time can be entered. The user will not be prompted for label actions at the end of order entry until that Start Date/Time has been reached. The order will appear; however, on all reports.

At the "Stop Date/Time:" prompt, a DOSE limit can be entered (e.g., if the user only wants one bottle on the admixture order being entered, enter a 1 at the stop time and the program calculates the stop time). For example:

STOP DATE/TIME: FEB 27,2000@2200 // 1 Dose limit FEB 26,2000 10:00

# 4.2.5.2. Piggyback-Type Order Entry

A piggyback is a small volume parenteral solution used for intermittent infusion. It is usually composed of any number of additives, including zero, and one solution. The piggyback is given on a schedule (e.g., Q6H). Once the medication flows in, the piggyback is removed, and another is not hung until the administration schedule calls for it.

The default answer for the "START DATE/TIME:" prompt is the Expected First Dose from CPRS when a duration is received. If no duration is received, the default answer is the NEXT or CLOSEST delivery time, or the order's login date/time, depending on the DEFAULT START DATE CALCULATION field in the INPATIENT WARD PARAMETERS file.

For the "STOP DATE/TIME:" prompt, the default answer is derived from the CPRS Expected First Dose plus the duration, if the duration is available.

When the duration is not received from CPRS, the default Stop Date shown is the least of the PB'S GOOD FOR HOW MANY DAYS site parameter or the NUMBER OF DAYS FOR IV ORDER field (found in the IV ADDITIVES file) for all additives in this order. The Stop Time is determined by the STOP TIME FOR ORDER site parameter. The pharmacist can choose to take the default answer for the Start and Stop Date/Times, or change it. For Inpatient Medication Orders for Outpatients, an additional parameter is also considered: NUMBER OF DAYS UNTIL STOP from the CLINIC DEFINITION file.

**Note:** At the "Start Date/Time:" prompt, a future date/time can be entered. The user will not be prompted for label actions at the end of order entry until that Start Date/Time has been reached. The order will appear, however, on all reports.

At the "Stop Date/Time:" prompt, a dose limit can be entered (i.e., if the user only wants four bags on the piggyback order being entered, enter a 4 at the stop time) and the program calculates the stop date/time. For example:

STOP DATE/TIME: MARCH 12,2000@2200 // 4 Dose limit MAR 6,2000 03:00

# 4.2.5.3. Hyperal-Type Order Entry

Hyperalimentation (hyperal) is long-term feeding of a protein-carbohydrate solution. Electrolytes, fats, trace elements, and vitamins may be added. Since this solution generally provides all necessary nutrients, it is commonly referred to as Total Parenteral Nutrition (TPN). A hyperal is usually composed of many additives in two or more solutions (the hyperal must contain at least 1 solution). When the label prints, it shows the individual electrolytes that are contained in the additives that make up the hyperal order.

The default displayed for the "START DATE/TIME:" prompt is the Expected First Dose from CPRS when a duration is received. If no duration is received, the default answer is the NEXT or CLOSEST delivery time, or the order's login date/time, depending on the DEFAULT START DATE CALCULATION field in the INPATIENT WARD PARAMETERS file.

For the "STOP DATE/TIME:" prompt, the default answer is derived from the CPRS Expected First Dose plus the duration, if the duration is available.

When the duration is not received from CPRS, the default Stop Date shown is the least of the HYPERAL'S GOOD FOR HOW MANY DAYS site parameter or the NUMBER OF DAYS FOR IV ORDER field (found in the IV ADDITIVES file) for all additives in this order. The Stop Time is determined by the STOP TIME FOR ORDER site parameter. The pharmacist can choose to take the default answer for the Start and Stop Date/Times, or change it. For Inpatient Medication Orders for Outpatients, an additional parameter is also considered: NUMBER OF DAYS UNTIL STOP from the CLINIC DEFINITION file.

**Note:** At the "Start Date/Time:" prompt, a future date/time can be entered. The user will not be prompted for label actions at the end of order entry until that Start Date/Time has been reached. The order will appear, however, on all reports.

At the "Stop Date/Time:" prompt, a dose limit can be entered (i.e., if the user only wants one bottle on the hyperal order being entered, enter a 1 at the stop time) and the program will calculate the stop time. For example:

STOP DATE/TIME: FEB 27,1992@2200 // 1 Dose limit FEB 26,1992 10:00

If the pharmacist enters additive quick codes, they will be handled like they are for an Admixture order.

# 4.2.5.4. Syringe-Type Order Entry

Once the pharmacist selects the syringe-type order, the system will prompt if the syringe is intermittent. If a syringe is continuous (not intermittent), the user will follow the same order entry procedure as in entering a hyperal or admixture order. If the syringe is intermittent, the user will follow the same order entry procedure as a piggyback order.

On all syringe orders, a separate volume prompt appears during order entry to allow any necessary volume changes to the solution (if any) for the order. The pharmacist should use caution during order entry of syringe types to ensure that the total volume for the syringe additive and solution is not greater than the total syringe volume. There is no "BOTTLE" prompt as in other order entry types, and a separate "SYRINGE SIZE" prompt appears during order entry to allow the user to enter the syringe size for the order. All syringe sizes are printed on the labels.

If the pharmacist uses additive quick codes for an intermittent syringe order, they will be handled like they are for piggyback orders. If quick codes are used for a continuous syringe order, they will be handled like they are for admixture orders.

# 4.2.5.5. Chemotherapy-Type Order Entry

Chemotherapy is the treatment and prevention of cancer with chemical agents. A chemotherapy IV order can be one of three types: admixture, piggyback, or syringe. Once the pharmacist selects chemotherapy as the type of order, the system will prompt the user to further identify the order as admixture, piggyback, or syringe. Once the type is established, the prompts are the same as the examples for regular admixture, piggyback, and syringe. All chemotherapy orders have warnings on the labels.

# 4.2.6. Profile (IV) [PSJI PROFILE]

The *Profile (IV)* [PSJI PROFILE] option shows all IV medications a patient has received during his most recent episode of care. The pharmacist is allowed to view all information on file for any or all orders in the profile. Unlike the *Patient Profile (Unit Dose)* option, this option does not allow the user to print a report. To print a report, the *Patient Profile Report (IV)* option under the *Reports (IV)* option must be used.

The *Profile (IV)* [PSJI PROFILE] option allows for viewing a list of clinic orders. New clinic orders cannot be created. Clinic orders are displayed separately from non-clinic orders.

After selecting the patient for whom a profile view is needed, the length of the profile is chosen. The user may choose to view a long or short profile or, if the user decides not to view a profile for the chosen patient, "**NO Profile**" can be selected. When "**NO Profile**" is chosen, the system

will return to the "Select PATIENT:" prompt and the user may choose a new patient.

# Each profile includes:

- Patient Name
- Ward Location
- Patient Identification Number (PID)
- Room-Bed Location
- Height & date/time of measurement
- Weight & date/time of measurement
- Date of Birth
- Sex of Patient
- Admission Date
- Admitting Diagnosis
- Verified Drug Allergies and Adverse Reactions

The patient's orders are displayed depending on the type of profile chosen. The long profile shows all orders, including discontinued and expired orders. Orders are sorted first by status, with active orders listed first, followed by pending and non-active orders. Within each status, orders are displayed in order of entry, with the most recent order first. Please see the Inpatient Profile section for more discussion on possible statuses and sample displays.

The information is displayed for each order under the following column headings:

- **Number -** The user can choose a number at the left of the screen to view detailed information about the orders, or to look at the activity log.
- **Additive** The data listed under Additive includes strength of additive, type and volume of solution, and infusion rate or schedule.
- Last fill The number of labels printed and the date and time of the last one printed.
- **Type of order -** Type will be **A** for admixture, **P** for piggyback, **H** for hyperal, **C** for chemotherapy, or **S** for syringe.
- Start and stop dates The start and stop dates for this specific order
- Status of the order (Column marked Stat) A for active, P for pending, E for expired, D for order discontinued, O for on call, and H for hold.

After the patient profile is displayed, the user can choose one or more order numbers (e.g., 1, 3, 5) for a detailed view of the order(s) or, **Enter>** can be pressed when a order view is not needed.

The detailed view of the order presents all available data pertaining to the order. This includes patient identification and location, status of the order, additive(s) with strength, solution(s), infusion rate, medication route, the schedule, administration times, remarks, and other print information. Other information includes type of order, IV room, start and stop date and time, entry date and time (when order was entered into the system), last fill (date and time when last label was printed), and quantity (the number of labels printed). The entry by field of the user placing the order, provider, provider comments, and the number of cumulative doses is also included.

After the detailed view is displayed, the user may select the activity log, label log, or both for the order. The activity log provides a trace of every action taken on an order since the original entry. The activity log contains a log number, the date and time of the activity, the reason of activity (i.e., edit, renew, place on call, or discontinue an order), and the user entering the activity. The reason for activity comment allows the user to explain why the activity was necessary. Also, the system will display the field(s) that was affected, the original data contained in that field, and what it was changed to as a result of the activity.

The label log contains a log number, date/time the label is printed, action on the order, user, number of labels printed, track (possible entries are individual, scheduled, suspended, order action labels, or other), and count (which indicates whether the label was counted for that particular day).

Before the Patient Information screen displays, if the patient selected has no allergy assessment on file, the following prompt displays to the pharmacist/user:

"NO ALLERGY ASSESSMENT exists for this patient! Would you like to enter one now?"

- If the pharmacist/user enters 'YES,' he/she is prompted to enter the allergy information.
- If the pharmacist/user enters 'NO,' a pharmacist intervention is created, with a type of 'NO ALLERGY ASSESSMENT.' The pharmacist/user is then prompted for Provider and Recommendation information.

**Note:** If the selected patient is Sensitive, Discharged, both Sensitive and Discharged, or Deceased, there are variations in the process and in the prompts that display to the pharmacist/user.

# **Example: Pharmacist Answers 'Yes' and Enters Allergy Information**

```
Now checking the National Drug File - Generic Names (#50.6)

Now checking the National Drug File - Trade Names (#50.67)

Now checking the INGREDIENTS (#50.416) file for matches...

...OK? Yes// Y (Yes)

LATEX OK? Yes// (Yes)
```

#### Example: Pharmacist Answers 'No' and Intervention is Created

```
Select PATIENT: PSJPATIENT1, ONE

NO ALLERGY ASSESSMENT exists for this patient!

Would you like to enter one now? No// N (No)

Now creating Pharmacy Intervention

PROVIDER:

Select one of the following:

1 UNABLE TO ASSESS
2 OTHER

RECOMMENDATION: ^

See 'Pharmacy Intervention Menu' if you want to delete this intervention or for more options.

Press Return to continue...
```

#### **Example: Profile Report**

Select IV Menu Option: Profile (IV)
Select PATIENT: PSJPATIENT1,ONE 000-00-0001 08/18/20 1 EAST

```
        Patient Information
        Mar 20, 2001@16:50:50
        Page: 1 of 1

        PSJPATIENT1,ONE
        Ward: 1 EAST

        PID: 000-00-0001
        Room-Bed: B-12
        Ht(cm): _____ (_____)

        DOB: 08/18/20 (80)
        Wt(kg): _____ (_____)

        Sex: MALE
        Admitted: 05/03/00

        Dx: TESTING
        Last transferred: *******
```

Allergies/Reactions: No Allergy Assessment
Remote:
Adverse Reactions:
Inpatient Narrative:
Outpatient Narrative:

```
Enter ?? for more actions

PU Patient Record Update NO New Order Entry

DA Detailed Allergy/ADR List IN Intervention Menu

Select Action: View Profile// <Enter> View Profile

SHORT, LONG, or NO Profile? SHORT// <Enter> SHORT
```

Inpatient Medications V. 5.0 Pharmacist's User Manual

(This page included for two-sided copying.)

#### **Example: Profile Report (continued)**

```
IV Profile
             Mar 20, 2001@16:51:28 Page: 1 of 1
PSJPATIENT1,ONE Ward: 1 EAST
PID: 000-00-0001 Room-Bed: B-12
DOB: 08/18/20 (80)
                                            Ht(cm): ____(
                                            Wt(kg):
                                         Admitted: 05/03/00
  Sex: MALE
                                   Last transferred: ******
  Dx: TESTING
 CrCL: <Not Found>
                                           BSA (m2):
                    Last fill Type Start Stop Stat
# Additive
                   ----- A c t i v e -----
1 MVI 100 ML
                              MAR 19 14:57 #2 P 03/19 03/20 A
  in 0.9% SODIUM CHLORIDE 1000 ML Q8H
2 FLUOROURACIL INJ, SOLN ** N/P ** #0 ***** ***** P
   Give: 100MG/2ML PO QDAILY

** N/P ** #0 P ***** **** P
  TIMOLOL SOLN, OPH
    Give: IV Q12H
        Enter ?? for more actions
PI Patient Information SO Select Order PU Patient Record Update NO (New Order Entry)
Select Action: Quit// 1
ACTIVE IV Mar 20, 2001@16:51:56 Page: 1 of 2
PSJPATIENT1,ONE Ward: 1 EAST
PID: 000-00-0001 Room-Bed: B-12
                                            DOB: 08/18/20 (80)
                  Order number: 64 Type: PIGGYBACK
*(1) Additives:
     MVI 10 ML
 (2) Solutions:
      0.9% SODIUM CHLORIDE 1000 ML
                                        *(4) Start: 03/19/01 11:30
        Duration:
(3) Infusion Rate: INFUSE OVER 8 HOURS.
                                       *(6) Stop: 03/20/01 24:00
Last Fill: 03/19/01 14:57
Quantity: 2
*(5) Med Route: IVPB
*(7) Schedule: QID
*(7)
(8) Admin Times: 09-13-17-21
*(9) Provider: PSJPROVIDER,ONE [es]
*(9)
                                          Cum. Doses: 9
*(10)Orderable Item: MULTIVITAMINS INJ
     Instructions:
(11) Other Print: TESTING
+ Select either "AL" , "LL" or "AL, LL" for both AL View Activity Log LL View Label Log
Select Item(s): Next Screen// AL View Activity Log
ACTIVITY LOG:
# DATE TIME REASON
                                          USER
______
1 MAR 20,2001 16:42:56 EDIT PSJPHARMACIST, ONE
  Comment:
        Field: 'OTHER PRINT INFO'
  Changed from: ''
          To: 'TESTING'
Enter RETURN to continue or '^' to exit:
```

# **4.2.7. Inpatient Profile** [PSJ PR]

The *Inpatient Profile* option allows the user to view the Unit Dose and IV orders of a patient simultaneously. The user can conduct the Inpatient Profile search by ward group, ward, or patient. If the selection to sort is by ward, the administration teams may be specified. The default for the administration team is ALL and multiple teams may be entered. If selecting by ward or ward group, the profile may be sorted by patient name or room-bed. To print Outpatients, the user should select the ward group ^OTHER or print by Patient.

When the user accesses this option from the Unit Dose Medications module for the first time within a session, a prompt is displayed to select the IV room. When only one active IV room exists, it will be selected automatically. The user is then given the label and report devices defined for the IV room chosen. If no devices have been defined, the user will be given the opportunity to choose them. If this option is exited and then re-entered within the same session, the current label and report devices are shown.

In the following description, viewing a profile by patient is discussed; however, ward and ward group are handled similarly. The orders on the profile are sorted first by status (ACTIVE, NON-VERIFIED, NON-VERIFIED COMPLEX, PENDING RENEWALS, PENDING COMPLEX, PENDING, RECENTLY DISCONTINUED/EXPIRED) then alphabetically by SCHEDULE TYPE.

The HOURS OF RECENTLY DC/EXPIRED field (#7) has been created in the INPATIENT WARD PARAMETERS file (#59.6). The Inpatient Medications profiles will display the recently discontinued/expired orders that fall within the number of hours specified in this field. The value defined in this field will take precedence over the Inpatient System parameter. The inpatient ward parameter allows for a minimum value of one (1) hour and a maximum value of one hundred twenty (120) hours. The Inpatient Ward Parameters Edit [PSJ IWP EDIT] option allows the user to edit this new ward parameter. If this parameter is not set the software will use the value in the HOURS OF RECENTLY DC/EXPIRED field (#26.8) in the PHARMACY SYSTEM file (#59.7). If neither parameter is set the software will default to twenty-four (24) hours.

The HOURS OF RECENTLY DC/EXPIRED field (#26.8) has been created in the PHARMACY SYSTEM file (#59.7). The Inpatient Medications profiles will display the recently discontinued/expired orders that fall within the number of hours specified in this field. This parameter allows for a minimum value of one (1) hour and a maximum value of one hundred twenty (120) hours. The Systems Parameters Edit [PSJ SYS EDIT] option includes the ability for a user to edit this inpatient site parameter. If neither parameter is set the software will default to twenty-four (24) hours.

On the medication profile in the status column, the codes and the action they represent are as follows:

Order Status: The current status of the order. These statuses include:

- A Active
- N Non-Verified
- O On Call (IV orders only)
- I Incomplete
- HP Placed on hold by provider through CPRS
- H Placed on hold via backdoor Pharmacy
- E Expired
- DP Discontinued by provider through CPRS
- DE Discontinued due to edit via backdoor Pharmacy (Unit Dose orders only)
- D Discontinued via backdoor Pharmacy (IV & UD); discontinued due to edit via backdoor Pharmacy (IV)

The Status column will also display some additional discontinue type actions performed on the order. The codes and the action they represent are as follows:

- DF Discontinued due to edit by a provider through CPRS
- DD Auto discontinued due to death
- DA Auto discontinued due to patient movements

```
Ward: 7AS
PSJPATIENT, ELEVEN
 CrCL: <Not Found>
                         BSA (m2): __
    ----ACTIVE--
                          C 10/19 11/18 A
 1 ->AMIODARONE TAB
    Give: 400MG PO TID
   CIMETIDINE TAB
                         C 10/19 11/18 R
   Give: 300MG PO QHS
 3 LOVASTATIN TAB
                         C 10/19 11/18 N NF
Give: 20MG PO QPM
 4 HALOPERIDOL TAB
                          C 10/19 11/18 N
    Give: 10MG PO BID
   HALOPERIDOL TAB
                         C 10/19 11/18 N
   Give: 15MG PO QHS
Give: 300MG PO QHS ? **** **** P 10/19
 5 CIMETIDINE TAB
Give: 20MG PO QAM
                          ? **** **** P
   PREDNISONE TAB
    Give: 10MG PO QOD
   PREDNISONE TAB
                          ? ***** ***** P
    Give: 5MG PO QD
Give: 650MG PO Q4H PRN
  ACETAMINOPHEN TAB
                         ? **** **** P
    - - - - RECENTLY DISCONTINUED/EXPIRED (LAST 120 HOURS) - - - - - - -
 8 ASPIRIN TAB,EC
                         C 10/19 10/19 D
    Give: 325MG PO QHS
                          C 10/19 10/19 D
 9 ->NAPROXEN TAB
    Give: 250MG PO BID
```

After the user selects the patient for whom a profile view is needed, the length of profile is chosen. The user can choose to view a long or short profile or, if the user decides not to view a profile for the chosen patient, "**NO Profile**" can be selected. When "**NO Profile**" is chosen, the system will return to the "Select PATIENT:" prompt and the user may choose a new patient.

Once the length of profile is chosen, the user can print the patient profile (by accepting the default or typing **P** at the "SHOW PROFILE only, EXPANDED VIEWS only, or BOTH: Profile//" prompt), an expanded view of the patient profile (by typing **E**), or both (by typing **B**). The expanded view lists the details of each order for the patient. The activity logs of the orders can also be printed when the expanded view or both, the expanded view and profile, are chosen.

The advantage of this option is that by viewing the combined Unit Dose/IV profile of a patient, the user can quickly determine if any corrections or modifications need to be made for existing or future orders based on Unit Dose or IV medications already being received by the patient. Sometimes the pharmacist must revise a prospective order for a patient based on the Unit Dose or IV medications already prescribed for the patient.

**Note**: For Unit Dose orders, the long activity log shows all activities of an order, while the short activity log excludes the field changes, and shows only the major activities. For IV orders, the short and long activity logs give the user the same results.

#### **Example: Inpatient Profile**

```
Select IV Menu Option: IPF Inpatient Profile
Select by WARD GROUP (G), WARD (W), or PATIENT (P): Patient <Enter>
Select PATIENT: PSJPATIENT11,ONE
                               000-55-34211 08/18/20 1 EAST
Select another PATIENT: <Enter>
SHORT, LONG, or NO Profile? SHORT// <Enter> SHORT
Show PROFILE only, EXPANDED VIEWS only, or BOTH: PROFILE// EXPANDED VIEWS
Show SHORT, LONG, or NO activity log? NO// {\bf L}{\rm ONG}
Select PRINT DEVICE: <Enter> NT/Cache virtual TELNET terminal
Admitted: 12/11/01
  Sex: MALE
  Sex: MALE Admitted: 12/11/01
Dx: Breathing Difficulty. Last transferred: 12/11/01
 CrCL: <Not Found>
                                      BSA (m2):
                -----ACTIVE--
  1 CEFAZOLIN 1 GM
                                      C 06/12 06/22 H
     in 5% DEXTROSE 50 ML Q8H
    CIMETIDINE TAB
                                      C 06/12 07/12 A
       Give: 300MG PO BID
  3 FUROSEMIDE TAB
                                     C 06/01 06/15 HP
      Give: 40MG PO QAM
       ----NON-VERIFIED--
  4 CAPTOPRIL TAB
                                      C 06/14 06/28 N
       Give: 25MG PO BID
 -----PENDING RENEWALS-----
                                      ? **** **** P 06/14
  5 HALOPERIDOL TAB
      Give: 5MG PO BID
       ? **** **** P
  6 HEPARIN/DEXTROSE INJ, SOLN
       Give: IV
    LACTULOSE SYRUP
                                      ? **** **** P NF
      Give: 10GM/15ML PO BID PRN
 ----- RECENTLY DISCONTINUED/EXPIRED (LAST 24 HOURS) -------
  8 FOLIC ACID TAB
                    C 06/14 06/16 D
       Give: 1MG PO QAM
  9 GENTAMICIN 80 MG
                                      C 06/12 06/12 D
     in 5% DEXTROSE 100 ML Q8H
 10 ISONIAZID TAB
                                       C 04/03 04/17 DF
      Give: 300MG PO OD
 11 POTASSIUM CHLORIDE 10MEQ
                                     C 06/12 06/12 DA
      in 5% DEXTROSE 1000 ML Q8H
 12 POTASSIUM CHLORIDE 40 MEQ
                                      C 06/12 06/12 DD
      in 5% DEXTROSE 250 ML 120 ml/hr
 13 PROPRANOLOL TAB
                                     C 06/15 06/20 DP
       Give: 40MG PO Q6H
 14 THIAMINE TAB
                                     C 04/03 04/17 E
       Give: 100MG PO BID
```

SO Select Order

NO New Order Entry

Enter ?? for more actions
PI Patient Information

PU Patient Record Update

# 4.3. Order Checks

Order checks (allergy/adverse drug reactions, drug-drug interactions, duplicate therapy, dangerous medications for patient over 64 years of age, glucophage lab results, and aminoglycosides ordered) are performed when a new medication order is placed through Inpatient Medications or when various actions are taken on medication orders through the Inpatient Medications application. This functionality will ensure the user is alerted to possible adverse drug reactions and will reduce the possibility of a medication error.

**Note**: The check for remote data availability is performed when entering a patient's chart, rather than on each order.

The following actions will initiate an order check:

- Action taken through Inpatient Medications to enter a medication order will initiate order checks (allergy, drug-drug interaction, and duplicate therapy) against existing medication orders.
- Action taken through Inpatient Medications to finish a medication order placed through CPRS will initiate order checks (allergy, drug-drug interaction, and duplicate therapy) against existing medication orders.
- Action taken through IV Menu to finish a medication order placed through CPRS will
  initiate order checks (allergy, drug-drug interaction, and duplicate therapy) against
  existing medication orders.
- Action taken through Inpatient Medications to renew a medication order will initiate order checks (allergy, drug-drug interaction, and duplicate therapy) against existing medication orders.
- Action taken through IV Menu to renew a medication order will initiate order checks (allergy, drug-drug interaction, and duplicate therapy) against existing medication orders.
- Action taken through IV Menu to copy a medication order, thereby creating a new order.

The following are the different items used for the order checks:

- Checks each Dispense Drug within the Unit Dose order for allergy/adverse drug reactions.
- Checks each Dispense Drug within the Unit Dose order against existing orders for drug-drug interaction,, and duplicate therapy.
- Checks each additive within an IV order for drug-drug interaction, and duplicate therapy against solutions or other additives within the order.
- Checks each IV order solution for allergy/adverse reactions.
- Checks each IV order solution for drug-drug interaction against other solutions or additives within the order if they are defined as a PreMix.
- Checks each IV order additive for allergy/adverse reaction.
- Checks each IV order additive for drug-drug interaction, and duplicate therapy against existing orders for the patient.
- Checks each IV order solution for drug-drug interaction against existing orders for the patient.

Override capabilities are provided based on the severity of the order check, if appropriate.

Order Checks will be displayed/processed in the following order:

- System Errors
- Allergy/ADR (local & remote)
- CPRS checks generated backdoor (3 new checks)
- Drug Level Errors
- Inpatient Critical Drug Interaction
- Local & Remote Outpatient Critical Drug Interactions
- Inpatient Significant Drug Interactions
- Local & Remote Outpatient Significant Drug Interactions
- Order Level Error Messages Drug Interactions
- Duplicate Therapy –Inpatient, Local & Remote Outpatient
- Order Level Error Messages Duplicate Therapy

These checks will be performed at the Dispense Drug level. Order checks for IV orders will use Dispense Drugs linked to each additive/solution in the IV order. All pending, non-verified, active and renewed Inpatient orders, active Outpatient orders and active Non-Veterans Affairs (VA) Meds documented in CPRS will be included in the check. In addition, with the release of OR\*3\*238, order checks will be available using data from the Health Data Repository Historical (HDR-Hx) and the Health Data Repository Interim Messaging Solution (HDR-IMS). This will contain both Outpatient orders from other VAMCs as well as from Department of Defense (DoD) facilities, if available. Any remote Outpatient order that has been expired for 30 days or less will be included in the list of medications to be checked.

There is a slight difference in the display of local Outpatient orders compared with remote Outpatient orders. Below are examples of the two displays:

# **Example: Local Outpatient Order Display**

```
Duplicate Drug in Local Rx:

Rx #: 2608
Drug: ASPIRIN 81MG EC TAB
SIG: TAKE ONE TABLET BY MOUTH EVERY MORNING
QTY: 30 Refills remaining: 11
Provider: PSOPROVIDER,TEN Issued: 03/24/08
Status: Active Last filled on: 03/24/08
Processing Status: Released locally on 3/24/08@08:55:32 (Window)
Days Supply: 30
```

#### **Example: Remote Outpatient Order Display**

In the Remote Outpatient Order Display example above, notice the name of the remote location has been added. In addition, the number of refills is not available.

If the order is entered by the Orderable Item only, these checks will be performed at the time the Dispense Drug(s) is specified. The checks performed include:

• **Duplicate Therapy** - If the patient is already receiving orders containing a Dispense Drug in the same class as one of the Dispense Drugs in the new order, the orders containing the drug in that class are displayed. Inpatient duplicate orders of this kind are displayed in a numbered list. The user is first asked whether or not to continue the current order. If the user selects to continue the order then the user is prompted with which, if any, numbered Inpatient duplicate orders to discontinue. The user may enter a range of numbers from the numbered list of duplicate orders or bypass the prompt by selecting **Enter>** and continue with the order. Entry of orders with duplicate drugs of the same class will be allowed.

**Example: Remote Outpatient Order Display** 

```
Dx: UPSET
                                          Last transferred: 06/04/10
Allergies - Verified: AMPICILLIN, PENICILLIN, STRAWBERRIES
       Non-Verified:
   Adverse Reactions:
 Inpatient Narrative:
Outpatient Narrative:
 -----Enter ?? for more actions-----
PU Patient Record Update NO New Order Entry
DA Detailed Allergy/ADR List IN Intervention Menu
VP View Profile
Select Action: View Profile// View Profile
Inpatient Order Entry Mar 17, 2011@10:40:12 Page: 1 of 2
BCMA,EIGHTEEN-PATIENT Ward: 7A GEN A
PID: 666-33-0018 Room-Bed: Ht(cm): 175.26 (12/15/08)
DOB: 04/07/35 (75) Wt(kg): 100.00 (12/15/08)
Sex: FEMALE Admitted: 01/31/02
Dx: UPSET Last transferred: 06/04/10
CrCL: <Not Found>
BSA (m2): 2 15
SHORT, LONG, or NO Profile? SHORT// SHORT
   1 INDINAVIR CAP,ORAL
                                                  C 03/16 03/17 A
         Give: 400MG PO QDAY
        SIMVASTATIN TAB
                                                  C 03/16 03/18 A
        Give: 40MG PO OPM
   ---- NON-VERIFIED COMPLEX----
   3 LITHIUM TAB, SA
                                                   C 10/13 10/15 N
          JITHIUM TAB,SA
Give: 450MG PO QID
       LITHIUM TAB,SA
                                                    C 10/13 10/15 N
         Give: 10000MG PO Q4H
        RILUZOLE TAB
                                                    C 10/13 10/15 N
         Give: 50MG PO BID
+-----Enter ?? for more actions-----
PI Patient Information SO Select Order
PU Patient Record Update NO New Order Entry
Select Action: Next Screen// NO New Order
Eligibility: SERVICE CONNECTED 50% to 100% SC%: 60
RX PATIENT STATUS: SC//
DRUG: SIMV
```

```
Lookup: GENERIC NAME
    1 SIMVASTATIN 10MG TAB CV350
2 SIMVASTATIN 20MG TAB CV350
        SIMVASTATIN 20MG TAB
                                       CV350
    3 SIMVASTATIN 40MG TAB
                                       CV350
     4 SIMVASTATIN 5MG TAB
                                      CV350
                                      CV350
        SIMVASTATIN 80MG TAB
CHOOSE 1-5: 1 SIMVASTATIN 10MG TAB
                                           CV350
Now doing allergy checks. Please wait...
Now Processing Enhanced Order Checks! Please wait...
Order Checks could not be done for Drug: BACLOFEN 10MG TAB, please
complete a manual check for Drug Interactions, Duplicate Therapy and
appropriate Dosing.
Enhanced Order Checks cannot be performed for Local Drug: REBETRON
1000/PEN PKT (1258-02)
  Reason: Drug not matched to NDF
Press return to continue:
Enhanced Order Checks cannot be performed for Local Drug: TERFENADINE 60MG TAB
  Reason: Drug not matched to NDF
Enhanced Order Checks cannot be performed for Local Drug: RON TEST
  Reason: Drug not matched to NDF
Enhanced Order Checks cannot be performed for Local Drug: TERFENADINE 60MG
TAR
  Reason: Drug not matched to NDF
Press Return to Continue:
***Critical*** Drug Interaction with Prospective Drug:
                   SIMVASTATIN 10MG TAB and
        Local RX#: 504280
             Drug: INDINAVIR SULFATE 400MG CAP (Active)
              SIG: TAKE ONE CAPSULE BY MOUTH EVERY DAY
    Processing Status: Not released locally (Window)
  Concurrent administration may result in elevated HMG levels, which may
  increase the risk of myopathy, including rhabdomyolysis. (1-16)
Display Interaction Monograph? No// NO
***Significant*** Drug Interaction with Prospective Drug:
                   SIMVASTATIN 10MG TAB and
        Local RX#: 504196
              Drug: AMIODARONE HCL (PACERONE) 200MG TAB (Active)
              SIG: TAKE THREE TABLETS BY MOUTH EVERY 3 HOURS
     Processing Status: Not released locally (Mail)
     Pending Order: AMIODARONE HCL (PACERONE) 200MG TAB
              SIG: TAKE THREE TABLETS BY MOUTH EVERY 3 HOURS
       Non-VA Med: AMIODARONE HCL (PACERONE) 200MG TAB
                                 Schedule: EVERY DAY
           Dosage: 400MG
  *** Refer to MONOGRAPH for SIGNIFICANT INTERACTION CLINICAL EFFECTS
```

```
Display Interaction Monograph? No//
***Significant*** Drug Interaction with Prospective Drug:
                   SIMVASTATIN 10MG TAB and
        Local RX#: 504361
             Drug: WARFARIN (COUMADIN) NA 5MG TAB (Active)
              SIG: TAKE ONE TABLET BY MOUTH EVERY 2 HOURS
     Processing Status: Not released locally (Window)
     Pending Order: WARFARIN (COUMADIN) NA 5MG TAB
               SIG: TAKE ONE TABLET BY MOUTH EVERY 2 HOURS
  *** Refer to MONOGRAPH for SIGNIFICANT INTERACTION CLINICAL EFFECTS
Display Interaction Monograph? No// NO
***Significant*** Drug Interaction with Prospective Drug:
                   SIMVASTATIN 10MG TAB and
     Pending Order: RIFAMPIN 300MG CAP
              SIG: TAKE ONE CAPSULE BY MOUTH EVERY DAY
  *** Refer to MONOGRAPH for SIGNIFICANT INTERACTION CLINICAL EFFECTS
Display Interaction Monograph? No// NO
Do you want to Continue? Y// NO
RX DELETED
```

• **Drug-Drug Interactions** - Drug-drug interactions will be either critical or significant. If the Dispense Drug selected is identified as having an interaction with one of the drugs the patient is already receiving, the order the new drug interacts with will be displayed.

**Note**: For a Significant Interaction, the user who holds the PSJ RPHARM key is allowed to enter an intervention, but one is not required. For a Critical Interaction, the user who holds the PSJ RPHARM key <u>must</u> enter an intervention before continuing.

**Note**: If the user (who holds the PSJ RPHARM key), is prompted for an intervention and enters 9, which is OTHER, "OTHER FOR RECOMMENDATION" displays. This allows the user to enter unlimited free text as a response to the order check(s).

#### **Example: Drug-Drug Interaction Display**

```
Mar 17, 2011@10:40
Patient Information
                                                               Page: 1 of
BCMA, EIGHTEEN-PATIENT Ward:
PID: 666-33-0018 Room-Bed:
DOB: 04/07/35 (75)
                                Ward: 7A GEN A
Room-Bed: Ht(cm): 175.26 (12/15/08)
Wt(kg): 100.00 (12/15/08)
                                                          Wt(kg): 100.00 (12/15/08)
   Sex: FEMALE
                                                    Admitted: 01/31/02
                                           Last transferred: 06/04/10
Allergies - Verified: AMPICILLIN, PENICILLIN, STRAWBERRIES
        Non-Verified:
  Adverse Reactions:
 Inpatient Narrative:
Outpatient Narrative:
   -----Enter ?? for more actions-----
PU Patient Record Update
                                           NO New Order Entry
```

```
DA Detailed Allergy/ADR List IN Intervention Menu
VP View Profile
Select Action: View Profile//
                               View Profile
SHORT, LONG, or NO Profile? SHORT// SHORT
Inpatient Order Entry Mar 17, 2011@10:40:12 Page: 1 of 2
BCMA,EIGHTEEN-PATIENT Ward: 7A GEN A
PID: 666-33-0018 Room-Bed: Ht(cm): 175.26 (12/15/08)
DOB: 04/07/35 (75) Wt(kg): 100.00 (12/15/08)
  Sex: FEMALE
                                              Admitted: 01/31/02
                                      Last transferred: 06/04/10
   Dx: UPSET
                                              BSA (m2): 2.15
 CrCL: <Not Found>
  _____
  1 INDINAVIR CAP,ORAL
                                              C 03/16 03/17 A
        Give: 400MG PO QDAY
                                               C 03/16 03/18 A
   2 SIMVASTATIN TAB
        Give: 40MG PO QPM
 ----- NON-VERIFIED COMPLEX------
  3 LITHIUM TAB, SA
                                              C 10/13 10/15 N
         Give: 450MG PO QID
      LITHIUM TAB, SA
                                              C 10/13 10/15 N
        Give: 10000MG PO Q4H
       RILUZOLE TAB
                                               C 10/13 10/15 N
        Give: 50MG PO BID
+----Enter ?? for more actions-----
PI Patient Information SO Select Order
PU Patient Record Update NO New Order Entry
Select Action: Next Screen// NO New Order
Eligibility: SERVICE CONNECTED 50% to 100%
                                            SC%: 60
RX PATIENT STATUS: SC//
DRUG: WARFAR
 Lookup: GENERIC NAME
    1 WARFARIN (COUMADIN) 5MG INJ BL110
2 WARFARIN (COUMADIN) NA 1MG TAB BL110
3 WARFARIN (COUMADIN) NA 5MG TAB BL110
    1 WARFARIN (COUMADIN) 5MG INJ
        WARFARIN (COUMADIN) NA 7.5MG TAB BREKSEN
    5 WARFARIN (COUMADIN) NA 10MG TAB BL110
Press <RETURN> to see more, '^' to exit this list, '^^' to exit all lists, OR
CHOOSE 1-5: 1 WARFARIN (COUMADIN) 5MG INJ
Now doing allergy checks. Please wait...
Now Processing Enhanced Order Checks! Please wait...
Order Checks could not be done for Drug: BACLOFEN 10MG TAB, please
complete a manual check for Drug Interactions, Duplicate Therapy and
appropriate Dosing.
Press Return to Continue:
                                                   _____
***Critical*** Drug Interaction with Prospective Drug:
                   WARFARIN (COUMADIN) 5MG INJ and
        Local RX#: 504196
             Drug: AMIODARONE HCL (PACERONE) 200MG TAB (Active)
             SIG: TAKE THREE TABLETS BY MOUTH EVERY 3 HOURS
     Processing Status: Not released locally (Mail)
     Pending Order: AMIODARONE HCL (PACERONE) 200MG TAB
              SIG: TAKE THREE TABLETS BY MOUTH EVERY 3 HOURS
       Non-VA Med: AMIODARONE HCL (PACERONE) 200MG TAB
          Dosage: 400MG
                           Schedule: EVERY DAY
```

The concurrent administration of amiodarone and an anticoagulant may result in an increase in the clinical effects of the anticoagulant and an increased risk of bleeding.(1-22) It may take several weeks of concurrent therapy before the full effects of this interaction are noted. The effect of amiodarone on anticoagulant levels may continue for several months after amiodarone is discontinued. Display Interaction Monograph? No// NO Press return to continue: \*\*\*Critical\*\*\* Drug Interaction with Prospective Drug: WARFARIN (COUMADIN) 5MG INJ and Local RX#: 504183 Drug: CIMETIDINE 300MG TAB (Active) SIG: TAKE TWO TABLETS BY MOUTH EVERY 3 HOURS Processing Status: Not released locally (Mail) Pending Order: CIMETIDINE 300MG TAB SIG: TAKE TWO TABLETS BY MOUTH EVERY 3 HOURS The pharmacologic effects of warfarin may be increased resulting in severe bleeding. Display Interaction Monograph? No// NO \*\*\*Critical\*\*\* Drug Interaction with Prospective Drug: WARFARIN (COUMADIN) 5MG INJ and Pending Order: RIFAMPIN 300MG CAP SIG: TAKE ONE CAPSULE BY MOUTH EVERY DAY Concurrent or recent use of a rifamycin may result in decreased levels of and clinical effects from anticoagulants. If the rifamycin is withdrawn, levels and effects of the anticoagulant may increase, increasing the risk of hemorrhage. This effect may be dose-related and continue beyond discontinuation of the rifamycin. Display Interaction Monograph? No// NO \*\*\*Significant\*\*\* Drug Interaction with Prospective Drug: WARFARIN (COUMADIN) 5MG INJ and Local RX#: 504280 Drug: INDINAVIR SULFATE 400MG CAP (Active) SIG: TAKE ONE CAPSULE BY MOUTH EVERY DAY Processing Status: Not released locally (Window) \*\*\* Refer to MONOGRAPH for SIGNIFICANT INTERACTION CLINICAL EFFECTS Display Interaction Monograph? No// NO \*\*\*Significant\*\*\* Drug Interaction with Prospective Drug: WARFARIN (COUMADIN) 5MG INJ and Local RX#: 504426 Drug: SIMVASTATIN 40MG TAB (Suspended) SIG: TAKE 20 TABLETS BY MOUTH EVERY 4 HOURS AND TAKE 15 TABLETS TWICE A DAY BEFORE MEALS AND TAKE TEN TABLETS TWICE A DAY AND TAKE FIVE TABLETS EVERY 3 HOURS AND

TAKE ONE SIXTY MG TABLET(S) Q5H AND TAKE ONE FORTY MG

```
TABLET(S) EVERY EVENING PAT INSTRUCTIONS
Processing Status: Not released locally (Mail)

*** Refer to MONOGRAPH for SIGNIFICANT INTERACTION CLINICAL EFFECTS

Display Professional Interaction Monograph(s)? NO//

Do you want to Continue with METRONIDAZOLE 500MG IN 100ML? NO// YES

Now creating Pharmacy Intervention
For METRONIDAZOLE 500MG IN 100ML

PROVIDER: PROV INPATIENT-MEDS, PROVIDER PROV
RECOMMENDATION: 9 OTHER

OTHER FOR RECOMMENDATION:
No existing text
Edit? NO// YES

==[ WRAP ]==[ INSERT ]======< OTHER FOR RECOMMENDATION >====== [ <PF1>H=Help ]====
Discussed with doctor, ok to administer.
```

Note: The "OTHER FOR RECOMMENDATION" text field is best used for the Pharmacist reason for overriding the order check(s). For critical drug-drug and allergy/ADR interactions, this information will display when the OCI 'Hidden Action' is used in Inpatient Medications. It will also be available for the nurse to view in the BCMA Display Order detail report.

#### 4.3.1. Clinic Orders

Clinic orders are created via CPRS generally using the Meds Inpatient tab or the IV Fluids tab. Drug orders that have a clinic and an appointment date and time are considered clinic orders. The clinic must be defined with 'ADMINISTER INPATIENT MEDS?' prompt answered YES under the SETUP A CLINIC [SDBUILD] option in the Scheduling package. Defining the clinic in this manner ensures that an appointment date and time are defined. Orders placed via backdoor inpatient medications are not considered clinic orders.

MOCHA v1.0 Enhancements 1 adds drug interaction and therapeutic duplication order checks for clinic orders to Outpatient Pharmacy. Previously Inpatient Medications package performed order checks on active, pending and non-verified clinic orders. With the MOCHA v1.0 Enhancements 1, Inpatient medications will perform enhanced order checks for recently discontinued and expired inpatient medications clinic orders.

For both packages, the system will display clinic orders in a standard format to differentiate them from Inpatient Medications and Outpatient Pharmacy order checks.

Discontinued/expired orders must have a stop date within the last 90 days to be evaluated during enhanced order checks. For pending clinic orders, a variety of start and stop dates are available based on the information that the provider enters during initial order entry. The following are the scenarios that drive which dates will be displayed for the clinic order:

• If there are start/stop dates defined, they are displayed.

- If there are no stop/start dates defined, the 'requested start/stop dates' will be displayed with the word "Requested" prior to the start/stop date header.
- If there are no requested start/stop dates defined, the order date will be displayed and the start/stop date headers will be displayed with "\*\*\*\*\*\*\* for the date.
- If there is either a requested start date or a requested stop date, the available date will be displayed and "\*\*\*\*\*\*\*" will be displayed for the undefined date.

#### **Unit Dose Clinic Order Check example:**

```
Now Processing Enhanced Order Checks! Please wait...

This patient is receiving the following order(s) that have a CRITICAL Drug

Interaction with CIMETIDINE 300 MG:

Clinic Order: PHENYTOIN 100MG CAP (DISCONTINUED)

Schedule: Q8H

Dosage: 100MG

Start Date: FEB 27, 2012@13:00

Stop Date: FEB 28, 2012@15:22:27

Concurrent use of cimetidine or ranitidine may result in elevated levels of and toxicity from the hydantoin.Neutropenia and thrombocytopenia have been reported with concurrent cimetidine and phenytoin.
```

# **IV Clinic Order Check example:**

Therapeutic Duplication - IV and Unit Dose clinic order therapeutic duplications display in the same format as drug interactions.

#### **Unit Dose Clinic Order Check example:**

```
This patient is already receiving the following INPATIENT and/or OUTPATIENT order(s) for a drug in the same therapeutic class(es):

Drug(s) Ordered:
   POTASSIUM CHLORIDE 30 MEQ

   Clinic Order: POTASSIUM CHLORIDE 10MEQ TAB (PENDING)
        Schedule: BID
        Dosage: 20MEQ

Requested Start Date: NOV 20, 2012@17:00
        Stop Date: **********

Class(es) Involved in Therapeutic Duplication(s): Potassium
```

### IV Order Check example:

```
This patient is already receiving the following INPATIENT and/or OUTPATIENT order(s) for a drug in the same therapeutic class(es):

Drug(s) Ordered:

CEFAZOLIN 1 GM
```

```
Clinic Order: CEFAZOLIN 2 GM (PENDING)
Solution(s): 5% DEXTROSE 50 ML
Order Date: NOV 20, 2012@11:01
Start Date: *******
Stop Date: *******

Clinic Order: CEFAZOLIN SOD 1GM INJ (EXPIRED)
Solution(s): 5% DEXTROSE 50 ML
Start Date: OCT 24, 2012@16:44
Stop Date: OCT 25, 2012@24:00

Class(es) Involved in Therapeutic Duplication(s): Beta-Lactams,
Cephalosporins, Cephalosporins - 1st Generation
```

• **Drug-Allergy Interactions** – If the Dispense Drug selected is identified as having an interaction with one of the patient's allergies, the allergy the drug interacts with will be displayed. Pharmacist Interventions for Drug-Allergy/ADR Interactions are optional.

**Note**: If the user (who holds the PSJ RPHARM key), is prompted for an intervention and enters 9, which is OTHER, "OTHER FOR RECOMMENDATION" displays. This allows the user to enter unlimited free text as a response to the order check(s).

#### Example: Remote Allergy/ADR - New Order Entry Backdoor - Both Ingredient and Drug Class Defined

```
Select Action: View Profile// NO New Order Entry
Select DRUG: DILTIAZEM
  Lookup: GENERIC NAME
         DILTIAZEM (INWOOD) 120MG SA CAP
                                                       CV200
     DILTIAZEM (INWOOD) 120MG SA CAP
DILTIAZEM (INWOOD) 180MG SA CAP
                                                     CV200
    3 DILTIAZEM (INWOOD) 240MG SA CAP CV200
4 DILTIAZEM (INWOOD) 300MG SA CAP CV200
5 DILTIAZEM (INWOOD) 360MG SA CAP CV200
Press <RETURN> to see more, '^' to exit this list, '^^' to exit all lists, OR
CHOOSE 1-5: 1 DILTIAZEM (INWOOD) 120MG SA CAP CV200
A Drug-Allergy Reaction exists for this medication and/or class!
    Prospective Drug: DILTIAZEM 120MG SA CAP
    Causative Agent: DILTIAZEM
Historical/Observed: OBSERVED
             Severity: MODERATE
         Ingredients: DILTIAZEM (LOCAL),
      Signs/Symptoms: ITCHING, WATERING EYES, ANOREXIA, NAUSEA, VOMITING,
                     ANXIETY, DROWSINESS, DRY MOUTH, DRY NOSE, RASH,
          Drug Class: CV200 CALCIUM CHANNEL BLOCKERS (LOCAL),
   Provider Override Reason: N/A - Order Entered Through VistA
```

```
Do you want to Intervene NO// YES

Now creating Pharmacy Intervention
For DILTIAZEM (INWOOD) 120MG SA CAP

PROVIDER: PSJPROVIDER, ONE OP PROVIDER
RECOMMENDATION: 9 OTHER
OTHER FOR RECOMMENDATION:
No existing text
Edit? NO// YES

==[ WRAP ]==[ INSERT ]=====< OTHER FOR RECOMMENDATION >=====[ <PF1>H=Help ]====
Discussed with doctor and okay to administer.
```

Note: The "OTHER FOR RECOMMENDATION" text field is best used for the Pharmacist reason for overriding the order check(s). For critical drug-drug and allergy/ADR interactions, this information will display when the OCI 'Hidden Action' is used in Inpatient Medications. It will also be available for the nurse to view in the BCMA Display Order detail report.

# CPRS Order Check: Aminoglycoside Ordered

```
Aminoglycoside Ordered
Trigger: Ordering session completion.
Mechanism: For each medication order placed during this ordering session, the CPRS
Expert System requests the pharmacy package to determine if the medication belongs to
the VA Drug Class 'Aminoglycosides'. If so, the patient's most recent BUN results
are used to
calculate the creatinine clearance then OERR is notified and the warning message is
displayed.
[Note: The creatinine clearance value displayed in some order check messages is an
estimate based on adjusted body weight if patient height is > 60 inches. Approved by
the CPRS Clinical Workgroup 8/11/04, it is based on a modified Cockcroft-Gault
formula and was installed with patch OR*3*221.
For more information: http://www.ascp.com/public/pubs/tcp/1999/jan/cockcroft.shtml
CrCl (male) = (140 - age) \times (adj body weight* in kg)
(serum creatinine) x 72
       * If patient height is not greater than 60 inches, actual body weight is used.
CrCl (female) = 0.85 \times CrCl (male)
To calculate adjusted body weight, the following equations are used:
Ideal body weight (IBW) = 50 kg x (for men) or 45 kg x (for women) + 2.3 x (height in
inches - 60)
Adjusted body weight (Adj. BW) if the ratio of actual BW/IBW > 1.3 = (0.3 \times (Actual))
BW - IBW)) + IBW
Adjusted body weight if the ratio of actual BW/IBW is not > 1.3 = IBW or Actual BW
(whichever is less)]
Message: Aminoglycoside - est. CrCl: <value calculated from most recent serum
creatinine>. (CREAT: <result> BUN: <result>).
Danger Lvl: This order check is exported with a High clinical danger level.
```

#### • CPRS Order Check: Dangerous Meds for Patients >64

DANGEROUS MEDS FOR PT > 64 - Yes This is based on the BEERS list. This order check only checks for three drugs: Amitriptyline, Chlorpropamide and Dipyridamole. The workgroup felt that the list of drugs should be expanded. A request can be sent to CPRS for this.

Trigger: Acceptance of pharmacy orderable items amitriptyline, chlorpropamide or dipyridamole. Mechanism: The CPRS Expert System determines if the patient is greater than 64 years old. It then checks the orderable item of the medication ordered to determine if it is mapped as a local term to the national term DANGEROUS MEDS FOR PTS > 64. Message: If the orderable item text contains AMITRIPTYLINE this message is displayed: Patient is <age>. Amitriptyline can cause cognitive impairment and loss of balance in older patients. Consider other antidepressant medications on formulary. If the orderable item text contains CHLORPROPAMIDE this message is displayed: Patient is <age>. Older patients may experience hypoglycemia with Chlorpropamide due do its long duration and variable renal secretion. They may also be at increased risk for Chlorpropamide-induced SIADH. If the orderable item text contains DIPYRIDAMOLE this message is displayed: Patient is <age>. Older patients can experience adverse reactions at high doses of Dipyridamole (e.g., headache, dizziness, syncope, GI intolerance.) There is also questionable efficacy at lower doses. Danger Lvl: This order check is exported with a High clinical danger level.

# • CPRS Order Check: Glucophage Lab Results

Glucophage-Lab Results Interactions
Trigger: Selection of a Pharmacy orderable item.
Mechanism: The CPRS Expert System checks the pharmacy orderable item's local text
(from the Dispense Drug file [#50]) to determine if it contains "glucophage" or
"metformin". The expert system next searches for a serum creatinine result within the
past x number of days as determined by parameter ORK GLUCOPHAGE CREATININE. If the
patient's creatinine result was greater than 1.5 or does not exist, OE/RR is notified
and the warning message is displayed.
Message: Metformin- no serum creatinine within past <x> days. else:
 Metformin - Creatinine results: <creatinine greater than 1.5 w/in past <x> days>
Danger Lv1: This order check is exported with a High clinical danger level.

# 4.3.2. Inpatient Duplicate Therapy

Inpatient orders are checked for therapeutic duplication with drugs within the same class. If orders have the same drug (meaning the same class), they will be included in the list. The header for Inpatient Duplicate Therapy will be like: This patient is already receiving the following:

INPATIENT and/or OUTPATIENT order(s) for a drug in the same therapeutic class(es) as SIMVASTATIN 40MG TAB:

The user will have the opportunity to discontinue duplicate order(s) after the banner...

#### **Example: Duplicate Therapy Banner**

```
This patient is already receiving the following INPATIENT and/or OUTPATIENT order(s) for a drug in the same therapeutic class(es) as SIMVASTATIN 40MG TAB:

GEMFIBROZIL TAB,ORAL C 02/08 05/19 A

Give: 600MG PO BID

GEMFIBROZIL TAB,ORAL C 02/08 05/19 A

Give: 600MG PO BID

Local Rx #504563 (ACTIVE) for FLUVASTATIN NA 20MG CAP

SIG: TAKE ONE CAPSULE BY MOUTH TWICE A DAY

Processing Status: Not released locally (Window)

Class(es) Involved in Therapeutic Duplication(s): HMGCo-A Reductase

Inhibitors, Antihyperlipidemics
```

Do you wish to continue with the current order? YES//

#### **Example: Duplicate Order Entry Screen**

```
Unit Dose Order Entry
                          Jun 27, 2006@16:08:46 Page:
                                                             1 of
PSJPATIENT, ONE
  PATIENT, ONE
PID: 666-666-1234
                           Ward: 7B
                                                             Α
                         Room-Bed:
                                               Ht(cm): ____
  DOB: --/--/70 (35)
                                               Wt(kg): _____
  Sex: MALE
                                         Admitted: 03/08/06
                                  Last transferred: ******
   Dx: SICK
 CrCL: <Not Found>
                                        BSA (m2): __
Select DRUG: WARF
 Lookup: GENERIC NAME
   1 WARFARIN (COUMADIN) 5MG INJ
                                        BL110
       WARFARIN (COUMADIN) NA 1MG TAB
       WARFARIN (COUMADIN) NA 5MG TAB
                                          BL110
                                           BL110
       WARFARIN (COUMADIN) NA 10MG TAB
      WARFARIN (COUMADIN) NA 2.5MG TAB
    5
                                            BL110
Press <RETURN> to see more, '^' to exit this list, '^^' to exit all lists, OR CHOOSE 1-5: 2 WARFARIN (COUMADIN) NA 1MG TAB BL110
CHOOSE 1-5: 2 WARFARIN (COUMADIN) NA 1MG TAB
Now Processing Enhanced Order Checks! Please wait..
______
This patient is already receiving the following INPATIENT and/or OUTPATIENT
order(s) for a drug in the same therapeutic class(es) as WARFARIN (COUMADIN)
NA 1MG TAB:
                                   ? ***** P
DIPYRIDAMOLE TAB
Give: 50MG PO TID
WARFARIN TAB
Give: 15.3MG PO QPM
Class(es) Involved in Therapeutic Duplication(s): Oral Anticoagulants,
  Antiplatelet and Antithrombotic Drugs
______
Do you wish to continue with the current order? YES//
```

# 4.3.3. Discontinuing Duplicate Inpatient Orders

When duplicate Inpatient orders are found, the user will be asked if they want to discontinue any of the orders:

#### **Example: Discontinued Order**

```
This patient is already receiving the following INPATIENT and/or OUTPATIENT order(s) for a drug in the same therapeutic class(es) as WARFARIN (COUMADIN) NA 1MG TAB:

DIPYRIDAMOLE TAB ? **** **** P
Give: 50MG PO TID

WARFARIN TAB ? ***** **** P
```



**Note:** If the user selects the default of NO, the order process continues.

If the user enters YES to the DISCONTINUE prompt, the following prompt is presented to allow selecting orders:

Choose for DISCONTINUE 1-N:



**Note:** N represents the highest numbered duplicate order in the numbered list.

# 4.3.3.1. Exiting the Order Process

When duplicate Inpatient therapies have been found, the following prompt is displayed after the numbered list of duplicate Inpatient orders:

Do you wish to continue with the current order? YES//



**Note:** The wording of this existing prompt has been slightly modified. Also, the current default of NO has been changed to YES.

Each time a user chooses to discontinue an Inpatient duplicate order(s), a prompt is presented to enter a value for NATURE OF ORDER. This value applies to all orders just selected to be discontinued.

Also, each time a user chooses to discontinue an Inpatient duplicate order(s), a prompt is presented to enter a value for Requesting PROVIDER. This value applies to all orders just selected to be discontinued.

# 4.3.4. Allergy/ADR Example Order Checks

Inpatient Medications (Unit Dose and IV) order entry process with check for adverse allergy/ADR reactions: (conditions by which the user will get new order checks)

- Entering a new IV or Unit Dose medication order through pharmacy options
- Finishing a pending IV or Unit Dose medication order
- Renewing an IV or Unit Dose order
- Creating a new Unit Dose order when editing the orderable item (to a new orderable item) through pharmacy options
- When editing the IV additive field (changing existing additive or adding new additive) for an IV order through pharmacy options
- When editing the IV solution field (changing existing solution or adding a new solution) for an IV order through pharmacy options – This applies only to IV solutions marked as a PreMix
- Entering a new Unit Dose medication order through pharmacy options
- using order sets
- Copying an IV or Unit Dose medication order, thereby creating a new order.

Pharmacist Interventions for Allergy/ADR interactions are optional. Only one warning will be displayed for an Allergy/ADR. The Allergy/ADR warning shall display the following information:

- Drug Text 'A Drug-Allergy Reaction exists for this medication and/or class:'
- Drug Name
- Ingredient(s) (Indicate Local and/or Remote sites) if available
- VA Drug Class(es) (Indicate Local and/or Remote sites) if available

More than one ingredient and more than one VA Drug Class may be associated with an Allergy/ADR. After the Allergy/ADR warning is displayed, the system shall prompt the user if they want to intervene. The default for this prompt shall be 'No.' If the user chooses to intervene, the system will proceed with the intervention dialog. If the user chooses not to intervene, the system will proceed with the order entry dialog.

#### Example: Remote Allergy/ADR - New Order Entry Backdoor - Both Ingredient and Drug Class Defined

```
Select Action: View Profile// NO New Order Entry

Select DRUG: DILTIAZEM
Lookup: GENERIC NAME

1 DILTIAZEM (INWOOD) 120MG SA CAP CV200
2 DILTIAZEM (INWOOD) 180MG SA CAP CV200
3 DILTIAZEM (INWOOD) 240MG SA CAP CV200
4 DILTIAZEM (INWOOD) 300MG SA CAP CV200
5 DILTIAZEM (INWOOD) 360MG SA CAP CV200
Press <RETURN> to see more, '^' to exit this list, '^^' to exit all lists, OR CHOOSE 1-5: 1 DILTIAZEM (INWOOD) 120MG SA CAP CV200

A Drug-Allergy Reaction exists for this medication and/or class!

Prospective Drug: DILTIAZEM 120MG SA CAP
Causative Agent: DILTIAZEM
```

```
Historical/Observed: OBSERVED
          Severity: MODERATE
        Ingredients: DILTIAZEM (LOCAL),
     Signs/Symptoms: ITCHING, WATERING EYES, ANOREXIA, NAUSEA, VOMITING,
                  ANXIETY, DROWSINESS, DRY MOUTH, DRY NOSE, RASH,
        Drug Class: CV200 CALCIUM CHANNEL BLOCKERS (LOCAL),
  Provider Override Reason: N/A - Order Entered Through VistA
Do you want to Intervene NO// YES
Now creating Pharmacy Intervention
For DILTIAZEM (INWOOD) 120MG SA CAP
                           OP
PROVIDER: PSJPROVIDER, ONE
                                          PROVIDER
RECOMMENDATION: 9 OTHER
OTHER FOR RECOMMENDATION:
 No existing text
 Edit? NO// YES
==[ WRAP ]==[ INSERT ]=====< OTHER FOR RECOMMENDATION >====[ <PF1>H=Help ]====
Discussed with doctor and okay to administer.
______
```

Note: The "OTHER FOR RECOMMENDATION" text field is best used for the Pharmacist reason for overriding the order check(s). For critical drug-drug and allergy/ADR interactions, this information will display when the OCI 'Hidden Action' is used in Inpatient Medications. It will also be available for the nurse to view in the BCMA Display Order detail report.

#### Example: New Order Entry - Backdoor - Local & Remote Allergy/ADR - Ingredients & Drug Class exist

```
Select Unit Dose Medications Option: IOE Inpatient Order Entry
You are signed on under the GLRISC IV ROOM
Current IV LABEL device is: TELNET
Current IV REPORT device is: NULL DEVICE
Select PATIENT: PSJPATIENT, TEN
                                           000-00-0000 02/02/39
                                                                    3AS
              *** Patient Requires a Means Test **
VP View Profile
Allergies - Verified: PENICILLIN, ASPIRIN
       Non-Verified: CODEINE PHOSPHATE 15MG TAB, DIAZEPAM, TETRACYCLINE
Reactions - Verified: SULFAMETHOXAZOLE/TRIMETHOPRIM, VANCOMYCIN
       Non-Verified:
Inpatient Narrative: Place All Meds in NS
Outpatient Narrative:
         Enter ?? for more actions
PU Patient Record Update
                                      NO New Order Entry
DA Detailed Allergy/ADR List
                                      IN Intervention Menu
VP View Profile
Select Action: View Profile// NO New Order Entry
Select DRUG: SULFAMET
 Lookup: GENERIC NAME
SULFAMETHOXAZOLE/TRIMETHOPRIM DS TAB
                                             AM650
     ...OK? Yes// (Yes)
```

```
A Drug-Allergy Reaction exists for this medication and/or class!
Prospective Drug: SULFADIAZINE TABLETS 500MG
     Causative Agent: SULFADIAZINE/SULFAMERAZINE/SULFAMETHAZINE
Historical/Observed: HISTORICAL
            Severity: Not Entered
        Ingredients: SULFADIAZINE (LOCAL),
      Signs/Symptoms: ITCHING, WATERING EYES, ANOREXIA, NAUSEA, VOMITING,
                     ANXIETY, DROWSINESS,
          Drug Class: AM650 SULFONAMIDE/RELATED ANTIMICROBIALS (LOCAL),
   Provider Override Reason: N/A - Order Entered Through VistA
Do you want to Intervene? Y// ES
Now creating Pharmacy Intervention
for SULFAMETHOXAZOLE/TRIMETHOPRIM DS TAB
PROVIDER:
            PSJPROVIDER, ONE
                                 OPP
RECOMMENDATION:
                 NO CHANGE
See 'Pharmacy Intervention Menu' if you want to delete this
intervention or for more options.
Would you like to edit this intervention? N// O
Available Dosage(s)
     1. 1 TABLET
      2.
            2 TABLETS
Select from list of Available Dosages or Enter Free Text Dose: 1 1 TABLET
You entered 1 TABLET is this correct? Yes//
```

#### Example: New Order Entry Backdoor - IV order - Local Allergy/ADR with Ingredient info only

```
PU Patient Record Update
                                       NO New Order Entry
Select Action: Quit// NO New Order Entry
Select DRUG:
Select IV TYPE: PIGGYBACK.
Select ADDITIVE: VANCOMYCIN
(The units of strength for this additive are in GM)
Strength: 1 1 GM
Select ADDITIVE:
Select SOLUTION: D5250 5% DEXTROSE
 Restriction/Guideline(s) exist. Display? : (N/D/O/B): No// NO
Press Return to continue...
A Drug-Allergy Reaction exists for this medication and/or class!
  Prospective Drug: VANCOMYCIN 1GM VIAL
    Causative Agent: VANCOMYCIN
Historical/Observed: HISTORICAL
           Severity: Not Entered
        Ingredients: VANCOMYCIN (LOCAL),
     Signs/Symptoms: HIVES, NAUSEA, VOMITING, DIARRHEA, DRY MOUTH, DRY
                     NOSE, RASH,
         Drug Class: AM900 ANTI-INFECTIVES, OTHER (LOCAL),
  Provider Override Reason: N/A - Order Entered Through VistA
Do you want to Intervene? Y// NO
```

#### Example: Finishing Pending Unit Dose Order - Local Allergy/ADR -Drug Class Only

```
Select Item(s): Next Screen// FN Finish
PENDING UNIT DOSE (ROUTINE) Mar 24, 2008@22:27:46
                                                           Page:
                                                                    2 of
PSJPATIENT, TEN
  PAILENT, TEN
PID: 000-00-0000
                                  Ward: 3AS
                            Room-Bed: 300-3
                                                    Ht(cm): 167.64 (06/10/93)
  DOB: 02/02/39 (69)
                                                     Wt(kg): 68.18 (06/10/93)
(7)Self Med: NO
Entry By: PSJPROVIDER, ONE
                                                   Entry Date: 03/24/08 22:26
(13) Comments:
Order Checks:
Previous adverse reaction to: (INACTIVE) PENICILLINS: (LOCAL)
Overriding Provider: PSJPROVIDER, ONE
Overriding Reason: TESTING Mar 25, 2008@10:14:15
ORDER NOT VERIFIED
         Enter ?? for more actions
Press Return to continue...
A Drug-Allergy Reaction exists for this medication and/or class!
Prospective Drug: AMOXICILLIN 500MG/CLAV ACID 125MG TABS
    Causative Agent: PENICILLIN
 Historical/Observed: OBSERVED
         Severity: SEVERE
     Signs/Symptoms: ITCHING, WATERING EYES, ANOREXIA, NAUSEA, VOMITING,
                    DIARRHEA, DROWSINESS,
         Drug Class: AM110 PENICILLIN-G RELATED PENICILLINS (LOCAL),
   Provider Override Reason: OK TO GIVE TO PATIENT PER PROVIDER
Do you want to Intervene? Y// NO
NON-VERIFIED UNIT DOSE Mar 25, 2008@10:14:15 Page:
                                                                  1 of 2
  JPATIENT, TEN Ward: 3AS A
PID: 000-00-0000 Room-Bed: 300-3 Ht(cm): 167.64 (06/10/93)
PSJPATIENT, TEN
  DOB: 02/02/39 (69)
                                                    Wt(kg): 68.18 (06/10/93)
*(1)Orderable Item: AMOXICILLIN AND CLAVULANIC ACID TAB
     Instructions: 1 TABLET
*(2)Dosage Ordered: 1 TABLET
                                                    (3)Start: 03/24/08 22:00
         Duration:
*(4)
       Med Route: ORAL
                                              REQUESTED START: 03/24/08 22:00
                                                   (5) Stop: 04/03/08 22:00
 (6) Schedule Type: CONTINUOUS
*(8) Schedule: Q8H
     Admin Times: 0600-1400-2200
*(10)
      Provider: PSJPROVIDER, ONE [es]
(11) Special Instructions:
 (12) Dispense Drug
                                                   U/D
                                                             Inactive Date
     AMOXICILLIN 500MG/CLAV ACID 125MG TAB
         Enter ?? for more actions
ED Edit
                                      AC ACCEPT
Select Item(s): Next Screen//
```

# Example: Finishing a Pending IV Order - Local Allergy/ADR - Drug Class only

```
PENDING IV (ROUTINE)
                             Mar 24, 2008@22:29:21
                                                            Page:
                                                                     1 of
(2) Solutions:
PSJPATIENT, TEN
                                    Ward: 3AS
                                                                       Α
  PID: 000-00-0000
                                                     Ht(cm): 167.64 (06/10/93)
                            Room-Bed: 300-3
  DOB: 02/02/39 (69)
                                                     Wt(kg): 68.18 (06/10/93)
 (1) Additives:
                                                       Type:
                                                      Start: ******
          Duration:
                                              (4)
(3) Infusion Rate:
                                            REQUESTED START: 03/24/08 21:00
      Med Route: IV
*(5)
                                                      Stop: ******
                                                  Last Fill: ******
          Schedule: Q12H
*(7)
(8)
     Admin Times: 09-21
                                                   Quantity: 0
          Provider: PSJPROVIDER, ONE [es]
                                                    Cum. Doses:
*(9)
*(10)Orderable Item: CEFAZOLIN INJ
      Instructions: 1GM/1VIAL of CEFAZOLIN 1GM VI
 (11) Other Print:
 (12) Remarks:
       IV Room: GLRISC
      Entry By: PSJPROVIDER, ONE
                                                    Entry Date: 03/24/08 22:27
        Enter ?? for more actions
DC Discontinue
                   FL Flag
ED Edit FN Finish
Select Item(s): Next Screen// FN Finish
COMPLETE THIS ORDER AS IV OR UNIT DOSE? IV//
IV TYPE: PIGGYBACK
Select ADDITIVE:
 1 CEFOX
  2
      - CEF2Q6H -
  3 CEFAZOLIN
Select (1 - 3): 3 CEFAZOLIN
 Restriction/Guideline(s) exist. Display? : (N/D): No// NO
Press Return to continue...
(The units of strength for this additive are in GM)
Strength: 1
            1 GM
Select ADDITIVE:
Select SOLUTION: D5100 5% DEXTROSE
                                           100 ML
              *N/F*
Restriction/Guideline(s) exist. Display? : (N/D/O/B): No//
A Drug-Allergy Reaction exists for this medication and/or class!
Prospective Drug: CEFAZOLIN 1GM IV
    Causative Agent: CEFAZOLIN
 Historical/Observed: HISTORICAL
           Severity: Not Entered
        Ingredients: CEFAZOLIN (LOCAL),
      Signs/Symptoms: ITCHING, WATERING EYES, ANOREXIA, NAUSEA, VOMITING,
                     ANXIETY, DROWSINESS,
         Drug Class: AM110 PENICILLIN-G RELATED PENICILLINS (LOCAL), AM115
                     CEPHALOSPORIN 1ST GENERATION (LOCAL),
   Provider Override Reason: OK TO GIVE TO PATIENT PER PROVIDER
Do you want to Intervene? Y// ES
Now creating Pharmacy Intervention
for CEFAZOLIN 1GM VI
PROVIDER:
            PSJPROVIDER, ONE
                                         119
                                 LBB
RECOMMENDATION: NO CHANGE
```

```
See 'Pharmacy Intervention Menu' if you want to delete this intervention or for more options.

Would you like to edit this intervention? N// O

INFUSION RATE:
.
```

# Example: Local & Remote Allergy/ADR - Multi Ingredients, Pending Order

```
PENDING IV (ROUTINE)
                            Mar 24, 2008@22:29:21
(2) Solutions:
PSJPATIENT, TEN
                                   Ward: 3AS
                                                                     Α
                                                    Ht(cm): 167.64 (06/10/93)
  PID: 000-00-0000
                           Room-Bed: 300-3
  DOB: 02/02/39 (69)
                                                    Wt(kg): 68.18 (06/10/93)
 (1) Additives:
                                                      Type:
          Duration:
                                             (4)
                                                     Start: ******
(3) Infusion Rate:
                                           REQUESTED START: 03/24/08 21:00
      Med Route: IV
                                                     Stop: ******
*(5)
                                             (6)
                                                 Last Fill: ******
*(7)
         Schedule: 012H
(8)
     Admin Times: 09-21
                                                  Quantity: 0
*(9)
         Provider: PSJPROVIDER, ONE [es]
                                                   Cum. Doses:
*(10)Orderable Item: CEFAZOLIN INJ
     Instructions: 1GM/1VIAL of CEFAZOLIN 1GM VI
 (11) Other Print:
 (12) Remarks:
       IV Room: GLRISC
      Entry By: PSJPROVIDER, ONE
                                                   Entry Date: 03/24/08 22:27
        Enter ?? for more actions
DC Discontinue
                        FL Flag
ED Edit
                        FN Finish
Select Item(s): Next Screen// FN Finish
COMPLETE THIS ORDER AS IV OR UNIT DOSE? IV//
IV TYPE: PIGGYBACK
Select ADDITIVE:
 1 CEFOX
      - CEF2Q6H -
 3 CEFAZOLIN
Select (1 - 3): 3 CEFAZOLIN
 Restriction/Guideline(s) exist. Display? : (N/D): No//
Press Return to continue...
(The units of strength for this additive are in GM)
Strength: 1
            1 GM
Select ADDITIVE:
Select SOLUTION: D5100 5% DEXTROSE
                                         100 ML
             *N/F*
Restriction/Guideline(s) exist. Display? : (N/D/O/B): No// NO
A Drug-Allergy Reaction exists for this medication and/or class!
Prospective Drug: CEFAZOLIN 1GM VI
    Causative Agent: CEFAZOLIN
 Historical/Observed: HISTORICAL
          Severity: Not Entered
        Ingredients: CEFAZOLIN (LOCAL),
     Signs/Symptoms: ITCHING, WATERING EYES, ANOREXIA, NAUSEA, VOMITING,
                    ANXIETY, DROWSINESS,
```

```
Drug Class: AM110 PENICILLIN-G RELATED PENICILLINS (LOCAL), AM115
                      CEPHALOSPORIN 1ST GENERATION (LOCAL),
   Provider Override Reason: OK TO GIVE TO PATIENT PER PROVIDER.
Do you want to Intervene? Y// ES
Now creating Pharmacy Intervention
for CEFAZOLIN 1GM VI
PROVIDER:
           PSJPROVIDER, ONE
                                 LBB
                                        119
RECOMMENDATION:
                 NO CHANGE
See 'Pharmacy Intervention Menu' if you want to delete this
intervention or for more options.
Would you like to edit this intervention? N// O
INFUSION RATE:
```

# 4.3.5. Sample Drug/Drug Interactions

# Example: One Critical Drug Interaction – Backdoor New Order Entry for a Unit Dose Order – No Monograph Display

```
Now Processing Enhanced Order Checks! Please wait...
______
This patient is receiving the following order(s) that have a Drug Interaction with AMIODARONE
200MG TAB:
INDINAVIR CAP
                           C 08/15 08/30 A
Give: 800MG PO Q8H
*** Critical *** The concurrent administration of amiodarone with indinavir,(1) nelfinavir,(2)
ritonavir,(3) or tipranavir coadministered with ritonavir(4) may result in increased levels,
clinical effects, and toxicity of amiodarone.
______
Display Professional Interaction Monograph? No// No
Do you want to Continue with AMIODARONE 200MG TAB ? N// n NO
Select DRUG:
Or
Do you want to Continue with AMIODARONE 200MG TAB ? N// YES
Now creating Pharmacy Intervention
for AMIODARONE 200MG TAB
PROVIDER: PSJPROVIDER, ONE
RECOMMENDATION: NO CHANGE
See 'Pharmacy Intervention Menu' if you want to delete this intervention or for more options.
Would you like to edit this intervention ? N//\ O
Available Dosage(s)
     1.
          400MG
     2.
          800MG
Select from list of Available Dosages or Enter Free Text Dose:
```

# Example: One Significant Drug Interaction – Backdoor New Order Entry for a Unit Dose Order – Display Monograph

Now Processing Enhanced Order Checks! Please wait...

\_\_\_\_\_\_

This patient is receiving the following order(s) that have a Drug Interaction with ASPIRIN 325MG TAR:

WARFARIN TAB C 08/15 08/30 A

Give: 2.5MG PO QPM

\*\*\* Significant \*\*\* The concurrent use of anticoagulants and salicylates may result in increased INR values and increase the risk of bleeding.

\_\_\_\_\_\_

Display Professional Interaction Monograph? No// Y es

Device: Home// <Home would print to screen, or a specific device could be specified>

Professional Monograph

Drug Interaction with WARFARIN AND ASPIRIN

This information is generalized and not intended as specific medical advice. Consult your healthcare professional before taking or discontinuing any drug or commencing any course of treatment.

MONOGRAPH TITLE: Anticoagulants/Salicylates

SEVERITY LEVEL: 2-Severe Interaction: Action is required to reduce the risk of severe adverse interaction.

MECHANISM OF ACTION: Multiple processes are involved: 1) Salicylate doses greater than 3 gm daily decrease plasma prothrombin levels. 2) Salicylates may also displace anticoagulants from plasma protein binding sites. 3) Salicylates impair platelet function, resulting in prolonged bleeding time. 4) Salicylates may cause gastrointestinal bleeding due to irritation.

CLINICAL EFFECTS: The concurrent use of anticoagulants and salicylates may result in increased INR values and increase the risk of bleeding.

PREDISPOSING FACTORS: None determined.

PATIENT MANAGEMENT: Avoid concomitant administration of these drugs. If salicylate use is necessary, monitor prothrombin time, bleeding time or INR values closely. When possible, the administration of a non-aspirin salicylate would be preferable.

DISCUSSION: This interaction has been reported between aspirin and warfarin and between aspirin and dicumarol. Diflunisal, sodium salicylate, and topical methyl salicylate have been shown to interact with anticoagulants as well. Based on the proposed mechanisms, other salicylates would be expected to interact with anticoagulants as well. The time of highest risk for a coumarin-type drug interaction is when the precipitant drug is initiated, altered, or discontinued.

#### REFERENCES:

- 1.Quick AJ, Clesceri L. Influence of acetylsalicylic acid and salicylamide on the coagulation of blood. J Pharmacol Exp Ther 1960;128:95-8.
- 2.Watson RM, Pierson RN, Jr. Effect of anticoagulant therapy upon aspirin-induced gastrointestinal bleeding. Circulation 1961 Sep;24:613-6.
- 3.Barrow MV, Quick DT, Cunningham RW. Salicylate hypoprothrombinemia in rheumatoid arthritis with liver disease. Report of two cases. Arch Intern Med 1967 Nov;120(5):620-4.
- 4.Weiss HJ, Aledort LM, Kochwa S. The effect of salicylates on the hemostatic properties of platelets in man. J Clin Invest 1968 Sep; 47(9):2169-80.
- 5.Udall JA. Drug interference with warfarin therapy. Clin Med 1970 Aug; 77:20-5.
- 6.Fausa O. Salicylate-induced hypoprothrombinemia. A report of four cases. Acta Med Scand 1970 Nov;188(5):403-8.
- 7.Zucker MB, Peterson J. Effect of acetylsalicylic acid, other nonsteroidal anti-inflammatory agents, and dipyridamole on human blood platelets. J Lab Clin Med 1970 Jul;76(1):66-75. 8.O'Reilly RA, Sahud MA, Aggeler PM. Impact of aspirin and chlorthalidone on the pharmacodynamics of oral anticoagulant drugs in man. Ann N Y Acad Sci 1971 Jul 6;179:173-86.
- 9.Dale J, Myhre E, Loew D. Bleeding during acetylsalicylic acid and anticoagulant therapy in

```
patients with reduced platelet reactivity after aortic valve replacement. Am Heart J 1980
Jun;99(6):746-52.
10. Donaldson DR, Sreeharan N, Crow MJ, Rajah SM. Assessment of the interaction of warfarin with
aspirin and dipyridamole. Thromb Haemost 1982 Feb 26;47(1):77.
11. Chesebro JH, Fuster V, Elveback LR, McGoon DC, Pluth JR, Puga FJ, Wallace RB, Danielson GK,
Orszulak TA, Piehler JM, Schaff HV. Trial of combined warfarin plus dipyridamole or aspirin
therapy in prosthetic heart valve replacement: danger of aspirin compared with dipyridamole. Am J
Cardiol 1983 May 15;51(9):1537-41.
12. Chow WH, Cheung KL, Ling HM, See T. Potentiation of warfarin anticoagulation by topical
methylsalicylate ointment. J R Soc Med 1989 Aug;82(8):501-2.
13. Meade TW, Roderick PJ, Brennan PJ, Wilkes HC, Kelleher CC. Extra-cranial bleeding and other
symptoms due to low dose aspirin and low intensity oral anticoagulation. Thromb Haemost 1992 Jul
6;68(1):1-6.
Copyright <2010> First DataBank, Inc.
Do you want to intervene with ASPIRIN 325MG TAB ? N// YES
Now creating Pharmacy Intervention
for ASPIRIN 325MG TAB
PROVIDER:
            PSJPROVIDER, ONE
RECOMMENDATION:
                  NO CHANGE
See 'Intervention Menu' if you want to delete this
intervention or for more options.
Would you like to edit this intervention? N// \mbox{O}
Available Dosage(s)
      1.
            325MG
            650MG
Select from list of Available Dosages or Enter Free Text Dose:
```

#### Example: One Critical Drug Interaction - Backdoor New Order Entry -IV Order, No Monograph Display

```
Select IV TYPE: PIGGYBACK.
Select ADDITIVE: GENTAMICIN
(The units of strength for this additive are in MG)
Strength: 120 120 MG
Select ADDITIVE:
Select SOLUTION: NS100
    1 NS100 0.9% SODIUM CHLORIDE
                                        100 ML
    2 NS1000 0.9% SODIUM CHLORIDE
                                        1000 ML
CHOOSE 1-2: 1 0.9% SODIUM CHLORIDE
                                       100 ML
 Restriction/Guideline(s) exist. Display? : (N/O): No// NO
Press Return to continue...
Now Processing Enhanced Order Checks! Please wait...
______
This patient is receiving the following order(s) that have a Drug Interaction with GENTAMICIN
120MG:
FUROSEMIDE TAB
                                   C 06/05 09/03 A
Give: 80MG PO QAM
```

# Example: One Significant Drug Interaction – Backdoor New Order Entry for an IV Order – Monograph display

```
PU Patient Record Update
                                  NO New Order Entry
Select Action: Quit// NO New Order Entry
Select DRUG:
Select IV TYPE: ADMIXTURE.
Select ADDITIVE:
Select SOLUTION: HEPARI
    1 HEPARIN 25,000 IN
                                250 ML
    2 HEPARIN 25000 UNITS/0.45% NACL
                                            250 ML
CHOOSE 1-3: 2 HEPARIN 25000 UNITS/0.45% NACL
                                              250 MT
Now Processing Enhanced Order Checks! Please wait...
______
This patient is receiving the following order(s) that have a Drug interaction with HEPARIN 25000
UNITS/0.45% NACL 250ML:
ASPIRIN TAB, EC
                                   C 10/22 01/20 A
Give: 325MG PO QAM
*** Significant *** Increased risk of bleeding which may extend for several days beyond
discontinuation of salicylates.
______
Display Professional Interaction Monograph? No// Y es
Device: Home// <Home would print to screen, or a specific device could be specified>
Professional Monograph
Drug Interaction with ASPRIRIN and HEPARIN/SODIUM CHLORIDE
This information is generalized and not intended as specific medical advice. Consult your
healthcare professional before taking or discontinuing any drug or commencing any course of
treatment.
MONOGRAPH TITLE: Heparin/Salicylates
MECHANISM OF ACTION: Additive prolongation of bleeding time.
```

CLINICAL EFFECTS: Increased risk of bleeding which may extend for several days beyond discontinuation of salicylates.

PREDISPOSING FACTORS: None determined.

PATIENT MANAGEMENT: Avoid concomitant administration of these drugs. If this combination is used, monitor hematological status carefully. A non-acetylated salicylate may be used to avoid antiplatelet activity.

DISCUSSION: This interaction is likely to occur.

REFERENCES: 1. Weiss HJ, Aledort LM, Kochwa S. The effect of salicylates on the hemostatic properties of platelets in man. J Clin Invest 1968 Sep; 47(9):2169-80.2.Zucker MB, Peterson J. Effect of acetylsalicylic acid, other nonsteroidal anti-inflammatory agents, and dipyridamole on human blood platelets. J Lab Clin Med 1970 Jul;76(1):66-75.3.Niklasson PM, Blomback M, Lundbergh P, Strandell T. Thrombocytopenia and bleeding complications in severe cases of meningococcal infection treated with heparin, dextran 70 and chlorpromazine. Scand J Infect Dis 1972; 4(3):183-91.4. Schondorf TH, Hey D. Combined administration of low dose heparin and aspirin as prophylaxis of deep vein thrombosis after hip joint surgery. Haemostasis 1976;5(4):250-7.5. Rubenstein JJ. Letter: Aspirin, heparin and hemorrhage. N Engl J Med 1976 May 13;294(20):1122-3.6.Yett HS, Skillman JJ, Salzman EW. The hazards of aspirin plus heparin. N Engl J Med 1978 May 11;298(19):1092.7.Jick H, Porter J. Drug-induced gastrointestinal bleeding. Report from the Boston Collaborative Drug Surveillance Program, Boston University Medical Center. Lancet 1978 Jul 8;2(8080):87-9.8.Walker AM, Jick H. Predictors of bleeding during heparin therapy. JAMA 1980 Sep 12;244(11):1209-12.9. Heiden D, Rodvien R, Mielke CH. Heparin bleeding, platelet dysfunction, and aspirin. JAMA 1981 Jul 24-31;246(4):330-1.10. Theroux P, Ouimet H, McCans J, Latour JG, Joly P, Levy G, Pelletier E, Juneau M, Stasiak J, deGuise P, et al. Aspirin, heparin, or both to treat acute unstable angina. N Engl J Med 1988 Oct 27;319(17):1105-11.

Copyright <2010> First DataBank, Inc.

Do you want to Intervene with HEPARIN 25000 UNITS/0.45% NACL 250ML ? N// Yes

Now creating Pharmacy Intervention for HEPARIN 25,000UNITS IN 0.45% NACL 250ML

PROVIDER: IVPROVIDER RECOMMENDATION: NO CHANGE

See 'Pharmacy Intervention Menu' if you want to delete this intervention or for more options.

Would you like to edit this intervention?  $N//\ O$ 

INFUSION RATE:

# 4.3.6. Sample Therapeutic Order Check Displays

#### **Example: Outpatient Order Displays**

Eff. Date: 03-04-08 Qty: 180

This patient is already receiving the following INPATIENT and/or OUTPATIENT order(s) for a drug in the same therapeutic class as NIZATIDINE 150MG CAP:

```
REF
RX# Drug
ST REM Issued Last Fill

$2593 SUCRALFATE 1GM TAB A 3 03-12-08 03-12-08
QTY: 270 SIG: TAKE ONE TABLET BY MOUTH THREE TIMES A DAY

LOCATION NAME: VACLINIC
$95438B RANITIDINE 150MG TAB A 3 03-12-08 03-12-08
QTY: 270 SIG: TAKE ONE TABLET BY MOUTH THREE TIMES A DAY

Pending Drug: FAMOTIDINE 20MG TAB
```

Refills: 3 Prov: PSOPROVIDER, ONE

```
Sig: TAKE ONE TABLET BY MOUTH TWICE A DAY

NON - VA Med: CIMETIDINE 300MG TAB

Dosage: 300MG Schedule: TWICE A DAY

Date Documented: 03/03/08 Status: Active

CIMETIDINE TAB C 03/12 04/11 A

Give: 400MG PO QHS

Duplicate Therapy Class(es): Peptic Ulcer Agents
```

#### **Example: Inpatient Order Displays IV Additive**

This patient is already receiving the following INPATIENT and/or OUTPATIENT order(s) for a drug in the same therapeutic class as CEFAZOLIN 1GM:

CEFOXITIN INJ

C 03/20 04/03 A

Give: 1GM/1VIAL IM Q12H

PENICILLIN TAB

C 03/20 03/27 A

Give: 500MG PO QID

Duplicate Therapy Class(es): Beta-Lactams

------

#### **Example: Unit Dose**

This patient is already receiving the following INPATIENT and/or OUTPATIENT order(s) for a drug in the same therapeutic class as HCTZ 12.5MG/LISINOPRIL 10MG TAB:

FUROSEMIDE 40MG TAB C 03/20 06/18 A

Give: ONE TABLET(S) PO QAM

Duplicate Therapy Class(es): Diuretics

#### **Example: IV Solution Marked as PreMix**

This patient is already receiving the following INPATIENT and/or OUTPATIENT order(s) for a drug in the same therapeutic class as PIPERACILIN 3GM IN DEXTROSE 100 ML:

AMOXICILLIN/CLAVULANATE TAB C 03/21 04/20 A

Give: 1 TABLET PO Q6H

Duplicate Therapy Class(es): Beta-Lactams, Penicillins

#### Example: Unit Dose -New order Backdoor - Two Duplicate Therapy Warnings

```
PI Patient Information SO Select Order
PU Patient Record Update NO New Order Entry
Select Action: Quit// NO New Order Entry

Select DRUG: NIZAT

Lookup: GENERIC NAME
NIZATIDINE 150MG CAP GA301

...OK? Yes// (Yes)

Now Processing Enhanced Order Checks! Please wait...

This patient is already receiving the following INPATIENT and/or OUTPATIENT order(s) for a drug in the same therapeutic class as NIZATIDINE 150MG CAP:
```

```
Rx#
        Drug
                                              ST REM Issued Last Fill
$2593 SUCRALFATE 1GM TAB A 3 03-12-08 03-12-08
                  SIG: TAKE ONE TABLET BY MOUTH THREE TIMES A DAY
   OTY: 270
LOCATION NAME: VACLINIC
$95438B RANITIDINE 150MG TAB A 3 03-12-08 03-12-08
              SIG: TAKE ONE TABLET BY MOUTH THREE TIMES A DAY
    QTY: 270
Pending Drug: FAMOTIDINE 20MG TAB
Eff. Date: 03-04-08 Qty: 180
                                    Refills: 3 Prov: PSOPROVIDER, ONE
Sig: TAKE ONE TABLET BY MOUTH TWICE A DAY
NON - VA Med: CIMETIDINE 300MG TAB
 Dosage: 300MG
                        Schedule: TWICE A DAY
 Date Documented: 03/03/08
                              Status: Active
CIMETIDINE TAB
                                   C 03/12 04/11 A
Give: 400MG PO QHS
Duplicate Therapy Class(es): Peptic Ulcer Agents
______
                                                 ਸਤਸ
                                              ST REM Issued Last Fill
          Drug
$95438B RANITIDINE 150MG TAB A 3 03-12-08 03-12-08
             SIG: TAKE ONE TABLET BY MOUTH THREE TIMES A DAY
   OTY: 270
Pending Drug: FAMOTIDINE 20MG TAB
Eff. Date: 03-04-08 Qty: 180
                                    Refills: 3 Prov: PSOPROVIDER, ONE
Sig: TAKE ONE TABLET BY MOUTH TWICE A DAY
NON - VA Med: CIMETIDINE 300MG TAB
 Dosage: 300MG Schedule: TWICE A DAY
Date Documented: 03/03/08 Status: Active
CIMETIDINE TAB
                               C 03/12 04/11 A
Give: 400MG PO QHS
Duplicate Therapy Class(es): Histamine-2 Receptor Antagonists (H2 Antagonists)
Do you wish to continue with the current order? YES//Yes
CIMETIDINE TAB
                                    C 03/12 04/11 A
Give: 400MG PO QHS
Do you want to discontinue this order? YES// No
Available Dosage(s)
    1. 150MG
          300MG
```

# **Example: IV New Order Entry Backdoor**

```
Select Action: Next Screen// NO New Order Entry

Select IV TYPE: PIGGYBACK.
Select ADDITIVE: CEFAZOLIN

*N/F*

Restriction/Guideline(s) exist. Display? : (N/D): No// NO

(The units of strength for this additive are in GM)
Strength: 1 1 GM
Select ADDITIVE:
Select SOLUTION: D5250 5% DEXTROSE 250 ML

*N/F*
Restriction/Guideline(s) exist. Display? : (N/D/O/B): No// NO
```

```
Now Processing Enhanced Order Checks! Please wait...
______
This patient is already receiving the following INPATIENT and/or OUTPATIENT order(s)
for a drug in the same therapeutic class as CEFAZOLIN 1GM:
C 03/20 04/03 A Give: 1GM/1VIAL IM Q12H
PENICILLIN TAB
                                C 03/20 03/27 A
Give: 500MG PO QID
Duplicate Therapy Class(es): Beta-Lactams
______
CEFOXITIN INJ
                                C 03/20 04/03 A
Give: 1GM/1VIAL IM Q12H
Duplicate Therapy Class(es): Cephalosporins
Do you wish to DISCONTINUE any of the listed INPATIENT orders? NO// Yes
1. CEFOXITIN INJ
                                   C 03/20 04/03 A
  Give: 1GM/1VIAL IM Q12H
2. PENICILLIN TAB
                                C 03/20 03/27 A
      Give: 500MG PO QID
Select (1-2): 1
CEFOXITIN INJ
                               C 03/20 04/03 A
Give: 1GM/1VIAL IM Q12H
Do you want to discontinue this order? Yes// (Yes)
NATURE OF ORDER: WRITTEN//
Requesting PROVIDER: PROVIDER, ONE// LBB 119
INFUSION RATE: OVER 30 MINTUES
MED ROUTE: IV//IVPB IV PIGGYBACK
                             TVDB
SCHEDULE: Q12H
ADMINISTRATION TIMES: 09-21//
```

# 4.3.7. Display of Provider Overrides and Pharmacist Interventions

In Inpatient Medications, the first time a field preceded by an asterisk (\*) is selected for editing and when renewing an order, if Current Pharmacist Interventions exist for the order, entering Y (Yes) at the prompt, "Order Check Overrides/Interventions exist for this order. Display? (Y/N)? Y//," will display the following information when the fields are populated with data:

- Heading: \*\*Current Pharmacist Interventions for this order\*\*
- Intervention Date/Time
- Provider
- Pharmacist
- Drug,
- Instituted By
- Intervention
- Other For Recommendation

- Originating Package
- Was Provider Contacted
- Provider Contacted
- Recommendation Accepted
- Agree With Provider
- Rx #
- Division
- Financial Cost
- Other For Intervention
- Reason For Intervention
- Action Taken
- Clinical Impact
- Financial Impact

```
______
    ** Current Provider Overrides for this order **
______
Overriding Provider: PSJPROVIDER, ONE (PROVIDER)
Override Entered By: PSJPROVIDER, ONE (PROVIDER)
 Date/Time Entered: 7/12/11 09:13
   Override Reason: Testing 9 OTHER
 CRITICAL drug-drug interaction: METRONIDAZOLE 250MG TAB and WARFARIN NA
 (GOLDEN STATE) 2MG TAB [ACTIVE] - Concurrent use of anticoagulants with
 metronidazole or tinidazole may result in reduced prothrombin activity and/or
 increased risk of bleeding. - Monograph Available
 CRITICAL drug-drug interaction: METRONIDAZOLE 250MG TAB and WARFARIN(GOLDEN
 ST) 0.5MG(1/2X1MG) TAB [UNRELEASED] - Concurrent use of anticoagulants with
 metronidazole or tinidazole may result in reduced prothrombin activity and/or
 increased risk of bleeding. - Monograph Available
Press RETURN to Continue or '^' to Exit:
______
      ** Current Pharmacist Interventions for this order **
______
Intervention Date: 7/12/11 09:14
Provider: PSJPROVIDER, ONE
                                   Pharmacist: PSJPHARMACIST, ONE
Drug: METRONIDAZOLE 250MG TAB
                                   Instituted By: PHARMACY
Intervention: CRITICAL DRUG INTERACTION
Recommendation: OTHER
                                   Originating Package: INPATIENT
Other For Recommendation:
 INTERVENTION FOR CRITICAL DRUG-DRUG
Press RETURN to Continue or '^' to Exit :
```

Intervention TIME displays to the right of the date (e.g., 01/18/11 09:04)

If Historical Overrides/Interventions exist for an order, entering Y (Yes) at the prompt: "View Historical Overrides/Interventions for this order (Y/N)? Y//," displays the Historical Pharmacist Intervention information:

```
** Historical Pharmacist Interventions for this order **

Intervention Date: 07/12/11 09:14
```

```
Provider: PSJPROVIDER, ONE
                                      Pharmacist: PSJPHARMACIST, ONE
Drug: METRONIDAZOLE 250MG TAB
                                       Instituted By: PHARMACY
Intervention: CRITICAL DRUG INTERACTION
Recommendation: OTHER
                                       Originating Package: INPATIENT
Other For Recommendation:
 Testing 9 OTHER
Press RETURN to Continue or '^' to Exit:
______
      ** Historical Provider Overrides for this order **
______
Overriding Provider: PSJPROVIDER, ONE (PROVIDER)
Override Entered By: PSJPROVIDER, ONE (PROVIDER)
 Date/Time Entered: 07/12/11 09:13
   Override Reason: Testing 9 OTHER
 CRITICAL drug-drug interaction: METRONIDAZOLE 250MG TAB and WARFARIN NA
 (GOLDEN STATE) 2MG TAB [ACTIVE] - Concurrent use of anticoagulants with
 metronidazole or tinidazole may result in reduced prothrombin activity and/or
 increased risk of bleeding. - Monograph Available
 CRITICAL drug-drug interaction: METRONIDAZOLE 250MG TAB and WARFARIN(GOLDEN
 ST) 0.5MG(1/2X1MG) TAB [UNRELEASED] - Concurrent use of anticoagulants with
 metronidazole or tinidazole may result in reduced prothrombin activity and/or
 increased risk of bleeding. - Monograph Available
```

Intervention TIME displays to the right of the date (e.g., 01/18/11 09:04. Current Pharmacist Intervention fields and labels also display, when the fields are populated.

**Note:** In Inpatient Medications, if no Current Pharmacist Interventions exist when editing a field preceded by an asterisk (\*),the following displays:

```
** Current Pharmacist Interventions for this order **

No Pharmacist Interventions to display
```

# **4.4. Check Drug Interactions**[PSJ CHECK DRUG INTERACTION]

The Check Drug Interaction option allows a user to check for a drug interaction and Therapeutic Duplications between two or more drugs. This option shall be placed on the Unit Dose Medications [PSJU MGR] Menu, and the IV [PSJI MGR] Menu.

#### **Example: Checking for drug interactions**

```
Select IV Menu Option: Check Drug Interaction
Drug 1: CIMETIDINE 300MG TAB GA301
...OK? Yes// (Yes)

Drug 2: WARFARIN 5MG TAB
Lookup: GENERIC NAME
WARFARIN 5MG TAB BL110
```

```
...OK? Yes// (Yes)
Drug 3:
Now Processing Enhanced Order Checks! Please wait...
*** DRUG INTERACTION(S) ***
-----
***Critical*** with WARFARIN 5MG TAB and
            CIMETIDINE 300MG TAB
CLINICAL EFFECTS: The pharmacologic effects of warfarin may be
increased resulting in severe bleeding.
______
Press Return to Continue...:
Display Professional Interaction monograph? N// YES
DEVICE: HOME// SSH VIRTUAL TERMINAL Right Margin: 80//
Professional Monograph
Drug Interaction with WARFARIN 5MG TAB and CIMETIDINE 300MG TAB
    This information is generalized and not intended as specific medical
    advice. Consult your healthcare professional before taking or
    discontinuing any drug or commencing any course of treatment.
    MONOGRAPH TITLE: Anticoagulants/Cimetidine
    SEVERITY LEVEL: 2-Severe Interaction: Action is required to reduce
    the risk of severe adverse interaction.
    MECHANISM OF ACTION: Inhibition of warfarin hepatic metabolism. The
    effect appears to be greater on the less active R-warfarin than on the
    S-warfarin.
    CLINICAL EFFECTS: The pharmacologic effects of warfarin may be
    increased resulting in severe bleeding.
Press Return to Continue or "^" to Exit:
Professional Monograph
  Drug Interaction with WARFARIN 5MG TAB and CIMETIDINE 300MG TAB
    PREDISPOSING FACTORS: None determined.
    PATIENT MANAGEMENT: Coadministration of cimetidine and warfarin
    should be avoided. If they are administered concurrently, monitor
    anticoagulant activity and adjust the dose of warfarin indicated. The
    H-2 antagonists famotidine and nizatidine are unlikely to interact
    with warfarin. The time of highest risk for a coumarin-type drug
    interaction is when the precipitant drug is initiated or discontinued.
    Contact the prescriber before initiating, altering the dose or
    discontinuing either drug.
    DISCUSSION: The majority of drug interaction reports involving H-2
    antagonists and warfarin have occurred with cimetidine. Reports of a
    possibly significant interaction between ranitidine and warfarin have
```

Press Return to Continue or "^" to Exit:

prothrombin time.

been equivocal. Famotidine and nizatidine do not appear to affect

#### Professional Monograph

Drug Interaction with WARFARIN 5MG TAB and CIMETIDINE 300MG TAB

#### REFERENCES

1.Silver BA, Bell WR. Cimetidine potentiation of the hypoprothrombinemic effect of warfarin. Ann Intern Med 1979 Mar;90(3):348-9.

2.Wallin BA, Jacknowitz A, Raich PC. Cimetidine and effect of warfarin. Ann Intern Med 1979 Jun; 90(6):993.

3.Serlin MJ, Sibeon RG, Breckenridge AM. Lack of effect of ranitidine on warfarin action. Br J Clin Pharmacol 1981 Dec;12(6):791-4.

4.Kerley B, Ali M. Cimetidine potentiation of warfarin action. Can Med Assoc J 1982 Jan 15;126(2):116.

5.Desmond PV, Mashford ML, Harman PJ, Morphett BJ, Breen KJ, Wang YM. Decreased oral warfarin clearance after ranitidine and cimetidine. Clin Pharmacol Ther 1984 Mar;35(3):338-41.

6.Toon S, Hopkins KJ, Garstang FM, Rowland M. Comparative effects of ranitidine and cimetidine on the pharmacokinetics and pharmacodynamics of warfarin in man. Eur J Clin Pharmacol 1987;32(2):165-72.

Press Return to Continue or "^" to Exit:

#### Professional Monograph

Drug Interaction with WARFARIN 5MG TAB and CIMETIDINE 300MG TAB 7.Cournot A, Berlin I, Sallord JC, Singlas E. Lack of interaction between nizatidine and warfarin during chronic administration. J Clin Pharmacol 1988 Dec;28(12):1120-2.

8. Hussey EK, Dukes GE. Do all histamine2-antagonists cause a warfarin drug interaction?. DICP 1989 Sep;23(9):675-9.

9.Hunt BA, Sax MJ, Chretien SD, Gray DR, Frank WO, Lalonde RL. Stereoselective alterations in the pharmacokinetics of warfarin enantiomers with two cimetidine dose regimens. Pharmacotherapy 1989; 9(3):184.

10.Baciewicz AM, Morgan PJ. Ranitidine-warfarin interaction. Ann Intern Med 1990 Jan 1;112(1):76-7.

Copyright 2012 First DataBank, Inc.

-----

Enter RETURN to continue or '^' to exit:

Display Professional Interaction monograph? N// O  $\,$ 

# 4.5. Pharmacy - Edit Clinic Med Orders Start Date/Time [PSJ ECO]

The *Edit Clinic Med Orders Start Date/Time* [PSJ ECO] option allows the user to change the selected date/range of all active or non-verified clinic orders (Unit Dose, IV, IVP/IVPB) to a new single START DATE/TIME for a patient(s) within a selected clinic. This option provides:

- Menu options that allow the pharmacist to edit the Start Date/Time of a patient clinic order
- Workflow user entry prompts for selection by clinic, patient or medication start date
- A patient profile display of active or non-verified clinic orders for date/time change selected
- Automatic retrieval, one patient at a time, based on previous work flow selection, when editing a medication Start Date/Time for one or multiple patient clinic med orders. Entered Date/Time changes are confirmed for each patient.
- Select actions and views for the clinic order entry profile
- Various message prompts to the user when certain med order conditions occur, allowing the user to view, exit, or proceed with the edit process

# 4.5.1. Search Med Orders Date Entry

A search med orders date entry prompt is the first prompt from the *Edit Clinic Med Orders Start Date/Time* [PSJ ECO] menu option.

- The Begin Search Date defaults to "TODAY//" (current date).
- The End Search Date defaults to the entered Begin Search Date. The End Search Date shall not precede the Begin Search Date.

#### **Example: Prompt that End Search Date Shall Not Precede Begin Search Date**

```
Begin Search Date: TODAY//06/01 (JUN 01, 2012)

End Search Date: Jun 01, 2012// 05/15 (MAY 15, 2012)

Response must not precede 6/1/2012.

End Search Date: Jun 01, 2012//
```

- Time entry with the date is optional.
- The search must include all active or non-verified clinic orders within the selected date range, not just those with med start date within the range. Current business rules apply for date/time validation entry.

#### **Example: Prompt to Search Begin and End Dates**

```
Search for Active and Non-Verified CLINIC Medication Orders
that fall within the date range selected below:

Begin Search Date: TODAY// (default to current date)
```

```
End Search Date: (default to the entered Begin Search Date:)
```

## 4.5.2. Search by Clinic, Clinic Group or Patient

The entry prompt "Search by CLINIC (C), CLINIC GROUP (G), or PATIENT (P):" allows the user to search by clinic, clinic group or patient, with no default, from the *Edit Clinic Med Orders Start Date/Time* [PSJ ECO] menu option.

#### **Example: Prompt to Select Clinic, Clinic Group or Patient**

```
Search by CLINIC (C), CLINIC GROUP (G) or PATIENT (P):
```

The appropriate entry prompt "C," "G," or "P" is provided and allows the user to enter a Clinic, Clinic Group or Patient name. Current business rules apply to the entry of clinic name, clinic group or patient name.

Table: Prompt Entry for Clinic, Clinic Group or Patient

<b>Entry Result</b>	System Prompt	<b>User Entry</b>
C	"SELECT CLINIC:"	Clinic name – case inclusive
		(display clinics that are
		marked allow clinic orders)
G	"SELECT CLINIC GROUP"	Clinic group name
P	"SELECT PATIENT:"	Patient name

The entry prompt, "SELECT CLINIC:" or "SELECT PATIENT:" is repeated allowing the user to select multiple clinics or multiple patients by entering individual names for the search. A blank return stops the search, and the process continues.

#### 4.5.3. Select Patient from Clinic

If the user selects "Clinic," the numbered list of active patients' full names displays in alphabetical order by last name for all active or non-verified clinic orders (Unit Dose, IV, IVP, IVPB) from the med orders date/time range entered.

#### **Example: Display Patient List**

```
CLINIC ORDERS - BECKY'S CLINIC

No. PATIENT

1 CPRSPATIENT, ONE (0091)
2 CPRSPATIENT, TWO (5555)
3 CPRSPATIENT, THREE (0038)
Select 1 - 3:
```

If the user selects "Clinic," an entry prompt of "Select N-N:" displays. N-N represents the begin/end number of displayed patients. The user may select one or multiple patients. Current business rules apply to numbered entry list selection.

### **Example: Prompt to Select Patient**

```
Select 1 - 1:
```

## 4.5.4. View Patient Clinic Order Entry Profile

A Clinic Order Entry Patient profile view of active followed by non-verified orders, is provided, based on the filter selection choices previously made.

#### **Example: Display Clinic Order Entry Patient Profile**

```
RSPATIENT,ONE Ward: 3 North
PID: 666-01-0123 Room-Bed: 123-A Ht(cm):
DOB: 10/10/58 (52)
Sex: MAI.F
                             May 06, 2011@09:46:50 Page: 1 of 2
Clinic Order Entry
CPRSPATIENT, ONE
   Sex: MALE
                                            Last Admitted: 03/28/11
   Dx: SICK
                                            Discharged: 03/28/11
                CLINIC ORDERS: May 10, 2013 to May 12, 2013@23:59
                 ---- PATIENT CLINIC ----
   1 FLUOROURACIL INJ, SOLN
                                                  C 05/12 05/17 A
        Give: IV ONCE
                                 C 05/10 05/17 N
       ABACAVIR/LAMIVUDINE TAB
         Give: 1 TABLET PO BID
         Enter ?? for more actions
ES Edit Start Date VP View Profile
VD View Order Detail CD Change Date Range
Select Action:Quit//
```

**Note:** If the user selects "by Patient," orders for all clinics for that patient are displayed rather than orders from a single clinic. This is the alternate path re-entry point when selecting by patient.

The following user actions are provided in the Clinic Order Entry Patient profile:

- ES Edit Start Date
- VD View Order Detail
- VP View Profile
- CD Change Date Range
- Quit

#### 4.5.4.1. ES Edit Start Date

The "ES" (Edit Start Date) action allows the user to select medication orders to edit. The system provides an entry prompt "Select Orders: (N-N):" when ES is entered. (N - N) represents the begin/end number from the displayed number list in the Clinic Order Entry profile. The system proceeds to entry prompt "NEW START DATE/TIME:"

### 4.5.4.2. VD View Order Detail

The "VD" (View Order Detail) action allows the user to select the medication orders to view. The following attributes are provided:

• View Only

- No Patient Demographics
- Order Details Only
- Allowed Action of QUIT

#### **Example: Display VD View Order Detail**

```
Patient: CPRSPATIENT, THREE
                                                  Status: ACTIVE
*(1) Additives:
                          Order number: 1
                                                Type: ADMIXTURE
     5-FLUOURACIL 11 MG
*(2) Solutions:
     DEXTROSE 20% DEXTROSE TEST 500 ML
                                          *(4)
                                                Start: 04/12/12 09:39
        Duration:
*(3) Infusion Rate: 11 ml/hr
*(5) Med Route: IM
*(7) Schedule:
                                         *(6) Stop: 04/13/12 24:00
                                          Last Fill: 04/12/12 09:44
(8) Admin Times:
                                              Quantity: 1
       Provider: MACOY, BONES [es]
*(9)
                                             Cum. Doses: 1
(10) Other Print: (11) Remarks:
      IV Room: TST ISC ROOM
                             Entry Date: 04/12/12 09:44
      Entry By: PROVIDER, ONE
Enter RETURN to continue or '^' to exit: Select Action: Quit// Quit
```

#### 4.5.4.3. VP View Profile

The "VP" (View Profile) action allows the user to view the order profile for all medication orders. The following attributes are provided:

- Entire Patient Profile Non-Clinic and Clinic medication orders are displayed.
- This is a display only action.
- The Quit action is allowed.

Medication orders display in the following sequence:

- a. Non-clinic inpatient medication orders display in the usual manner.
- b. Clinic medication orders display by clinic name in alphabetical order as follows:.
  - Pending
  - Non-verified
  - Active
  - Discontinued/expired
- c. Non-active, non-clinic medication orders display at the bottom of the profile list.

#### **Example: Display VP View Profile**

```
INPATIENT MEDICATIONS 03/06/13 10:17
             VAMC: ALBANY (500)
DDB: 07/07/67 (45)

Sex: FEMALE

DX: SICK

Last transferred: 05/07/03

BSA (m2):
 CrCL: <Not Found>
Allergies: CEFAZOLIN, PENICILLIN, VALIUM, WARFARIN, ASPIRIN,
BISMUTH SUBSALICYLATE, EGGS, LACTOSE, MILK, BACON (FREE TEXT),
 BISMUTH SUBSAULT.

ICE CREAM, STRAWBERRIES
NV Aller.: CIMETIDINE
  ADR: AMPICILLIN
    - - - - - - - - - - - - A C T I V E - - - - -
      Give: 10MG PO Q4H
                                 R 03/04 03/15 A
     BACLOFEN TAB
 CEFAMANDOLE INJ
                                  C 02/13 03/17 N
      Give: 10 GM IVP Q3D@0900
     5-FLUOURACIL 100 MG
                                  C 02/15 03/17 N
     in DEXTROSE 10% 1000 ML 200 ml/hr
  BACLOFEN TAB
                                  C **** **** P
       Give: 20MG PO BID
     CAPTOPRIL TAB
                                  C **** ***** P
      Give: 25MG PO BID
     FLUOROURACIL INJ, SOLN
      Give: 100MG/2ML IV BID
      BACLOFEN TAB
                                 C 02/25 03/27 A
       Give: 10MG ORALSL Q4H
       Instructions too long. See Order View or BCMA for full
       text.
View ORDERS (1-7):
```

#### 4.5.4.4. CD Change Date Range

The "CD" (Change Date Range) action in the Clinic Order Entry view allows the user to change the search date range for the current patient's clinic orders. The user may begin a new search by entering a new Begin Search Date and End Search Date for the current patient and continue with the ECO process. The original date range entry remains unchanged for other patients after completing the CD action for the current patient.

To assist the user in selecting clinics and patients, clinics are displayed alphabetically along with the associated patients, within the selected date range and clinic group. The Clinic Order Entry profile displays after the completion of the patient selection for all the selected clinics.

#### **Example: Clinic and Patient Display**

```
Search by CLINIC (C), CLINIC GROUP (G), or PATIENT (P): gROUP

Select CLINIC GROUP: gROUP ONE

CLINIC ORDERS - PATIENT CLINIC
No. PATIENT

1 CPRSPATIENT, ONE (0091)
2 CPRSPATIENT, TWO (5555)
3 CPRSPATIENT, THREE (0038)
4 CPRSPATIENT, FOUR (0237)

Select 1 - 4: 3

CLINIC ORDERS - CLINIC (45)

No. PATIENT

1 CPRSPATIENT, TWO (5555)
2 CPRSPATIENT, THREE (0038)
Select 1 - 2: 1
```

If the user selects by "Patient," and no active/non-verified orders exist within the entered date range, the message below displays.

#### Example: No Active/Non-Verified Clinic Orders by Patient Message

```
No ACTIVE AND/OR NON-VERIFIED Clinic Orders found for this patient
```

If the user selects by "Clinic," and no active/non-verified orders exist within the entered date range, the message below displays.

#### Example: No Active/Non-Verified Clinic Orders by Clinic Message

NO ACTIVE AND/OR NON-VERIFIED ORDERS FOR SELECTED CLINIC

#### 4.5.4.5. Quit

The entry prompt "Select Action: Quit//" displays on the Clinic Order Entry Patient profile after the Inpatient Medications profile displays for the selected patient(s). The number entered forces the use of the VD action with a "Enter RETURN to continue or '^' to exit:" prompt.

#### Example: Entering a Number Response to "Select Action: Quit//" Prompt

```
Dispense Drugs

U/D Disp'd Ret'd Date

ATENOLOL 100MG TAB

1 0 0

Self Med: NO

Entry By: MCCOY, BONES

Entry Date: 05/31/12 12:28>
Enter RETURN to continue or '^' to exit:
```

## 4.5.5. Entering a New Start Date/Time

The entry prompt, "NEW START DATE/TIME:," displays allowing the user to enter a new Start Date/Time. After the user enters a new Start Date/Time, a prompt displays giving the user the ability to change the calculated Stop Date/Time.

#### **Example: Prompt Entry for New Start Date/Time**

NEW START DATE/TIME: 05/16/2011@1100

## 4.5.6. Order Entry View with New Start Date

The Clinic Order Entry view, based on Begin search date and the NEW end date, if greater than the original entered end date of the search, re-displays after the user enters "YES" to the "CHANGE ALL START DATES/TIME TO" prompt.

#### **Example: Display Clinic Order Entry with New Start Date**

```
Apr 13, 2012@14:21:31 Page: 1 of 1
               Last Admitted: 12/05/08
Discharged: 04/10/12
 Sex: MALE
  Dx: FLUID IN LUNGS
    CLINIC ORDERS: Apr 20, 2013 to Apr 21, 2013@23:59
---- BECKY'S CLINIC ----------
                           C 04/21 04/26 N
   DIPHENHYDRAMINE INJ, SOLN
     Give: 10MG IM WEEKLY
 2 ACETAMINOPHEN TAB
                           R 04/20 04/25 N
    Give: 10 MG PO Q4H
     3 RANITIDINE TAB
    Give: 300 MG PO BID-AM
                            C 04/20 04/23 N
in 5% DEXTROSE 50 ML 100 ml/hr ...Enter 22 few
 4 HEPARIN 11 ML (1)
-----Enter ?? for more actions-----
ES Edit Start Date VD View Order Detail VP View Profile
Select Action:Quit//
```

## 4.5.7. New Start Date Update Confirmation

After the user answers "YES" to the "Are you sure?" confirmation of the new Start Date/Time change, the prompt "NATURE OF ORDER: SERVICE CORRECTION//" displays for an ACTIVE Clinic Order, with a default of SERVICE CORRECTION.

#### **Example: Nature of Order Prompt**

```
NATURE OF ORDER: SERVICE CORRECTION//
```

The selected record(s), along with the applicable message for each order, is updated, using current business functionality.

#### **Example: Update Message**

```
Now working on order:
    BACLOFEN
                                                 07/01/12 11:11
        Give: 10 MG PO QID
NATURE OF ORDER: SERVICE CORRECTION//
                                            S
...discontinuing original order...
 ...creating new order.....
Pre-Exchange DOSES:
Now working on order:
    CEFAMANDOLE
                                                 05/22/12 08:00
        Give: 44 GM IV
...updating order.....
...updating OE/RR...
Now working on order:
    DAPSONE
                                                 04/23/12 12:00
        Give: 50 MG PO QAM
...updating order.....
...updating OE/RR...
Now working on order:
                                                 05/20/12 12:00
    FLUOROURACIL
        Give: 11 MG IM
...updating order.....
...updating OE/RR...
```

After the user enters "QUIT" or when editing by clinic with multiple patients, the system mimics the *Non-Verified/Pending Orders* [PSJU VBW] option when cycling through the remaining selected patient(s).

**Note:** The Nature of Order prompt does not display for edits made to orders that are not active, e.g., orders with a status of non-verified.

## 4.5.8. Conditional Messages Displaying after New Start Date

Individual message prompts may or may not be presented after the new start date/time is entered for the patient. These depend on various validations that are being checked which the user may need to review or act upon. None, one, or more messages may display depending upon the entry.

#### 4.5.8.1. New Start Date No Earlier than Now

A change to a new start date, earlier than "NOW" is not allowed. If the new start date entered is earlier than "NOW" the following prompt displays: "Start Date/Time earlier than NOW is not allowed. Re-enter start date. Enter new Start Date/Time:".

### 4.5.8.2. New Start Date beyond 365 Days

A change to a new Start DATE beyond 365 days is not allowed.

#### **Example: Message Start Date Beyond 365 Days**

```
Start Date cannot be more than 365 days from today. Re-enter Start Date. Enter new Start Date/Time:
```



**Note:** The system cycles back to the enter new start/date prompt entry until the new start/date time is less than 365 days.

#### 4.5.8.3. Other Orders Exist

The message below displays when orders exist for the date entered at the "new Start Date/Time:" prompt. The existing active orders also display.

#### **Example: Message Other Orders Exist**

```
* This patient has active order(s) on Jun 04, 2012. *

PROCHLORPERAZINE 06/01/12 11:11

Give: 5 MG/1 ML IV WEEKLY

Do you want to view the profile?
```

• If the user answers "YES," a Profile View for the selected orders for the Start Date/Time edit for the new date displays followed by the prompt to continue.

## **Example: Display View Profile for Selected Order**

- If the user answers "YES," the process continues.
- If the user answers "NO," the "new Start Date/Time:" prompt to re-enter a new Start Date/Time displays.

# 4.5.8.4. New Start Date After One or More Stop Dates

The message below and prompt display, with no default, when the new start date is after one or more stop date(s).

#### **Example: Display Start Date After Stop Date**

```
* The new start date is after one or more stop date(s). *
The stop date(s) will be automatically changed to reflect the new start date.

Do you want to view the profile?
```

- If the user answers "YES," the process continues.
- If the user answers "NO," the "new Start Date/Time:" prompt to re-enter a new Start Date/Time displays.

The selected changed med orders display followed by the message: "The Start Date/Time for the selected orders will now be changed to mm/dd/yy hh:mm (user entered Start Date/Time.) Are you sure?"

#### **Example: Prompt to Confirm Changed Start Date**

```
Selected Orders:

Current Start Date/Time

TRIHEXYPHENIDYL

Give: 10MG PO SU-MO-TU-WE-TH-FR-SA
BACLOFEN

Give: 20 MG PO Q2H >

The Start Date/Time for the selected orders will

now be changed to <6/1/12 11:00>

Are you sure ?
```

The process returns to the "Enter a new Start Date/Time:" prompt. The existing business rule for a new order is used to calculate the med order stop date from the med start date.

# 4.5.9. Conditional Messages Displaying after Selection of Orders

The following individual message prompts may or may not be presented after the ES selection when selecting the clinic med order(s). These depend on various validations that are being checked, which the user may need to review or act upon. None, one, or more messages display depending upon the entry.

#### 4.5.9.1. ON CALL Orders

ON CALL (OC) status can only be set for IV orders. If the user selects a Clinic IV order with an ON CALL status, the message: "Orders with ON CALL Status cannot be edited....." displays. ES action changes to orders with ON CALL status are not allowed.

### **Example: Selecting ON CALL Orders**

### 4.5.9.2. ON HOLD Orders

If the user selects ON HOLD orders, the message: "ON HOLD orders cannot be edited...." displays. ES action changes to orders ON HOLD are not allowed.

#### **Example: Selecting ON HOLD Orders**

### 4.5.9.3. Complex Orders

If the user selects complex orders, the message: "Complex Orders cannot be edited – no changes will be applied to any of the following Complex order components:......" displays. ES action changes to complex orders are not allowed.

#### **Example: Selecting Complex Orders**

#### 4.5.9.4. Orders for More than One Clinic

If the user selects orders for more than one clinic, the message: "You have selected orders from different clinics do you want to continue?" displays.

- If the user answers "NO," the Clinic Order Entry profile view of order(s) for the selected patient(s) re-displays.
- If the user answers "YES," the process continues.

#### 4.5.9.5. Orders with different Start Date/Times

If the user selects orders for more than one Start Date/Time, the message: "You have selected orders with different Start Date/Time, do you want to proceed?" displays.

- If the user answers "NO," the Clinic Order Entry profile view of order(s) for the selected patient(s) re-displays.
- If the user answers "YES," the process continues.

#### 4.5.9.6. Orders for More than one Clinic with Different Start Date/Times

If the user selects orders for more than one clinic with different Start Date/Times, the message below displays:

#### Example: Orders for More than One Clinic with Different Start Date/Times

```
You have selected orders from different clinics
and with different Start Date/Times.

Do you want to continue?
You have selected orders from different clinics
and with different Start Date/Times.
```

- If the user answers "NO," the Clinic Order Entry profile view of order(s) for the selected patient(s) re-displays.
- If the user answers "YES," the process continues.

#### 4.5.9.7. Pharmacist Selecting Active Orders with Auto Verify Off

The message below, with entry prompt, displays if a pharmacist selects orders from the clinic order entry view, with auto verify off.

#### **Example: Selecting Active Orders with Auto Verify Off**

```
* ATTENTION: One or more selected orders have an ACTIVE status. *
You may choose to have ACTIVE orders remain ACTIVE after editing, or
you may choose to have the status of ACTIVE orders changed to NON-VERIFIED.

Should ACTIVE orders remain ACTIVE after editing?
```

- If the user answers "YES," the med order is auto verified and maintained in active status, after the Start Date/Time update.
- If the user answers "NO," the selected active order(s) is assigned to non-verified status, after the Start Date/Time update.

#### **Example: Active Orders Assigned Non-Verify after Editing**

All selected orders will have a status of NON-VERIFIED after editing

Enter new Start Date/Time:

# 4.5.9.8. Technician Selecting Active Orders with Auto Verify On or Off

The message below, with entry prompt, displays if a technician selects orders from the clinic order entry view, with auto verify on or off. If the technician changes the order(s) start date, the status of Active orders changes to non-verified.

## **Example: Selecting Active Orders with Auto Verify On or Off**

Attention: One or more selected orders have an ACTIVE status. If you continue, the status of ACTIVE orders will be changed to NON-VERIFIED.

Continue editing orders? ?

(This page included for two-sided copying.)

# 5. Maintenance Options

### 5.1. Unit Dose

All of the Unit Dose Maintenance Options are located on the *Unit Dose Medications* menu.

# **5.1.1. Edit Inpatient User Parameters** [PSJ UEUP]

The *Edit Inpatient User Parameters* option allows users to edit various Inpatient User parameters. The prompts that will be encountered are as follows:

#### "PRINT PROFILE IN ORDER ENTRY:"

Enter **YES** for the opportunity to print a profile after entering Unit Dose orders for a patient.

#### • "INPATIENT PROFILE ORDER SORT:"

This is the sort order in which the Inpatient Profile will show inpatient orders. The options will be sorted either by medication or by start date of order. Entering the words "Medication Name" (or the number 0) will show the orders within schedule type (continuous, One-time, and then PRN) and then alphabetically by drug name. Entering the words "Start Date of Order" (or the number 1) will show the order chronologically by start date, with the most recent dates showing first and then by schedule type (continuous, One-time, and then PRN).



**Note**: The Profile first shows orders by status (active, non-verified, and then non-active).

#### "LABEL PRINTER:"

Enter the device on which labels are to be printed.

#### • "USE WARD LABEL SETTINGS:"

Enter **YES** to have the labels print on the printer designated for the <u>ward</u> instead of the printer designated for the <u>pharmacy</u>.



NOTE: Any changes made take effect immediately.

# **5.1.2.** Edit Patient's Default Stop Date [PSJU CPDD]

This option is locked with the PSJU PL key.

The "UD DEFAULT STOP DATE/TIME:" prompt accepts the date and time entry to be used as the default value for the STOP DATE/TIME of the Unit Dose orders during order entry and renewal processes. This value is used only if the corresponding ward parameter is enabled. The order entry and renewal processes will sometimes change this date and time.

Note: If the Unit Dose order, being finished by the user, is received from CPRS and has a duration assigned, the UD DEFAULT STOP DATE/TIME is displayed as the Calc Stop date/time.

When the SAME STOP DATE ON ALL ORDERS parameter is set to yes, the module will assign a default stop date for each patient. This date is initially set when the first order is entered for the patient. A new default stop date is assigned for the patient when an order is renewed and the order's stop date plus three days is greater than the current default stop date. This date is shown as the default value for the stop date of each order entered for the patient. However, if a day or dose limit exists for the selected Orderable Item, and the limit is less than the default stop date, the earlier stop date and time will be displayed.

### 5.2. IV

All of the IV Maintenance Options are located on the *IV Menu* option. Non-Standard Schedules is not an option on a menu, but is listed here for informational purposes.

# 5.2.1. Change Report/Label Devices (IV) [PSJI DEVICE]

The *Change Report/Label Devices (IV)* option allows the user to change the print output devices. When the user first signs into the IV module, the current default devices will be shown. This option <u>does not</u> change the default devices that are defined in the LABEL device or REPORT device site parameters, but will queue the report to the selected device.

This would be useful if the user wishes to print a short report to the screen. The new settings will remain unless the user changes them again or exits the system, at which time the settings will revert to the output devices defined in the site parameters.

# 5.2.2. Change to Another IV Room (IV) [PSJI CHANGE]

The *Change to Another IV Room (IV)* option allows the user to change from one IV room to another. This option can be selected from the main *IV Medications Menu*, which allows the user to change IV rooms, without having to leave and re-enter the IV module, while entering orders in different IV rooms. Once the new IV room has been selected, the current IV label and report devices, as defined in the site parameters, are displayed. However, if the IV label and/or report device has not been defined in the site parameters, the user must select the IV label and/or report device for the output.

(This page included for two-sided copying.)

# 6. Pick List Menu

[PSJU PLMGR]

All options under the *PIck List Menu* are locked with the PSJU PL key.

#### **Example: Pick List Menu**

```
Select Unit Dose Medications Option: PIck List Menu

Select PIck List Menu Option: ?

ENter Units Dispensed
EXtra Units Dispensed
Pick List

RRS Report Returns
RPL Reprint Pick List
Send Pick List to ATC
Update Pick List
```

# 6.1. Plck List

[PSJU PL]

The *PIck List Menu* option is used to create the Pick List report. When selecting this option, the user will encounter several prompts.

- "WARD GROUP:" the ward group for which the pick list is to be run. Only pharmacy-type ward groups are selectable.
- "START DATE/TIME:" the start date and time of the pick list. This is the date and time the nurses will start administering the drugs from this pick list. The user is only prompted for the start date/time on the first pick list run for each ward group. For each pick list run afterwards, the *Pick List* option automatically sets the start date/time as one minute past the stop date/time of the previous pick list.
- "STOP DATE/TIME:" the stop date and time of the pick list. This is the date and time the nurses will stop administering the drugs from this pick list (and start using the next one). The stop date is automatically calculated by the "LENGTH OF PICK LIST (in hours):" parameter located in the *Ward Groups* option under the *SUPervisor's Menu* option.

Each pick list is normally sorted by the following patient information:

- TEAM The administering team (cart).
- WARD The wards found under the selected ward group.

- ROOM-BED The room and bed the patient is currently occupying.
- PATIENT NAME Patients on the wards in the selected ward group.

And for each patient, the orders are sorted by:

- SCHEDULE TYPE The schedule type of the patient's orders.
- DRUG NAME The names of each drug in the patient's orders. If a nurse has verified an order, but it has not been verified by a pharmacist, and no Dispense Drugs have been chosen, the Orderable Item will print. Otherwise, the pick list will print the Dispense Drug.

**Note:** The way the pick list sorts the patient information can be manipulated for each ward. If no data is entered into the INPATIENT WARD PARAMETERS file, the pick list will not sort by TEAM. By editing the corresponding ward parameters, the supervisor can choose not to sort by WARD, to sort by BED-ROOM instead of ROOM-BED, or not to sort by either ROOM or BED.

In addition to the previous sort information, the pick list will show (for each order):

- DOSAGE ORDERED
- MED ROUTE
- SCHEDULE
- ADMIN TIMES (if entered)
- SPECIAL INSTRUCTIONS (if entered)
- START and STOP DATE/TIMES
- UNITS PER DOSE
- UNITS NEEDED
- UNITS DISPENSED

The UNITS NEEDED are calculated by the pick list. Under the "Units Needed" column for an order, the pharmacist will see a number or one of the following codes:

- HD the order has been placed on hold.
- NV the order has been verified by a nurse, but not by a pharmacist.
- OE the order was being edited at the time the pick list was run.
- OI the order is invalid because of missing or invalid data.
- SM the order is a SELF MED.
- WS the drug is a Ward Stock item or a Controlled Substance.

When a patient has orders that have expired or have been discontinued within 24-hours prior to the start date/time, those orders will show either before or after the active orders. This will depend on how the "PRINT NON-ACTIVE ORDERS FIRST" option is set-up in the *Ward Groups* option under the *SUPervisor's Menu*.

For each order that can be dispensed through the ATC, the words ATC will print beside the drug name. Please note that any orders that have fractional units per dose, units needed/dispensed greater than 999, or orders for which units cannot be determined, cannot be sent to the ATC.

The pick list will start a new page for each team, and if sent to a printer, will print "Filled by:" and "Checked by:" lines for signatures after each team.

As with most other Unit Dose reports, the pick list can be queued, but it has an added feature unique to the *Pick List* option. After the pick list has been queued, the "DEVICE:" prompt will be displayed; if a caret (^) or period (.) is entered instead of a device, the pick list will still run and compile its data but will not be printed. This is most useful if the user does not need a printout until after an update has been run. The *RPL Reprint Pick List* option may also be used to print the compiled pick list.

If the start date of the last pick list run for a ward group has not passed, the user can <u>re-run</u> the pick list. After selecting the ward group, the *Pick List* option will automatically ask if the pick list is to be re-run. The user will then be able to enter a new stop date. Re-running a pick list deletes all of the old data and recalculates all of the orders. The user can also update the pick list as long as the start date has not passed.

#### **Example: Pick List Report**

```
Select PIck List Menu Option: Pick List

Select WARD GROUP NAME: TEAM 2 GROUP PHARMACY

The PICK LIST for this WARD GROUP was last run on 02/25/01 21:55
for 04/16/99 15:01 through 02/21/01 21:55

Start date/time for this pick list: 02/21/01 21:56
Enter STOP date/time for this pick list: FEB 23,2001@21:55// <Enter> FEB 23, 2001@21:55)

Print on DEVICE: 0;80;999999 VIRTUAL
...this may take a while...(you really should QUEUE the pick list)...
```

-----report continues------

# **Example: Pick List (continued)**

(101) Ward group: TEAM 2 GROUP For 02/21/01 Team: GENERAL MED ONE	PICK LIST REPORT 21:56 through 02/23/01 21:5		21:56 ge: 1
Room-Bed Patient Medication	ST	Units ( U/D Needed I	
A-1 PSJPATIENT5, FIVE		=========	====
LORAZEPAM 1MG TAB Give: 2MG ORAL TID	С	2 6	
Start: 02/20/01 17:00	09- Stop: 02/22/01 24:00	13-17	
METHYLDOPA 500MG TAB Give: 1000MG ORAL BID	C	2 4	 
Start: 02/20/01 17:00	Stop: 02/22/01 24:00	09-17	
WARFARIN 2MG TABS Give: 2MG ORAL OPM	C	1 1	 —
~	Stop: 02/22/01 24:00	21	
A-2 PSJPATIENT6,SIX (			
No o	rders found for this patient.		

(101) Ward group: TEAM 2 GROUP	PICK LIST REPORT	02/25/01 21:56 Page: 2
	21:56 through 02/23/01 21	
Room-Bed Patient Medication	ST	Units Units U/D Needed Disp'd
B-12 PSJPATIENT1,ONE		
ALLOPURINOL 100MG S.T. Give: 100MG ORAL Q6H	C	1 6
Start: 02/22/01 14:00	02-0 Stop: 02/24/01 24:00	
ASPIRIN BUFFERED 325MG TAI Give: 325MG ORAL QDAI		1 1
Start: 02/20/01 14:40	Stop: 02/22/01 24:00	1440
ASPIRIN BUFFERED 325MG TAI Give: 650MG PO QDAILY		2 0
Start: 02/26/01 14:40 TESTING	Stop: 02/25/01 21:24	

-----report continues-----

# **Example: Pick List (continued)**

	ASPIRIN BUFFERED 325MG TAB Give: 650MG ORAL QDAILY		C		2	HD		
	Start: 02/26/01 14:40	Stop:	02/28/01	24:00	1440			
	ATROPINE 0.4MG H.T. Give: 0.8MG ORAL QDAILY		C		1 1 1440	0		
	Start: 02/24/01 14:40			21:23				
	BACLOFEN 10MG TABS Give: 10MG ORAL Q12H		С	090	1 0-2100	3		
	Start: 02/22/01 21:00	Stop:	02/24/01					
	FLUPHENAZINE 0.5MG/ML ELIXIR Give: 1MG/2ML ORAL QDAIL		С		1 1440	1		
	Start: 02/23/01 14:40	_						
	MULTIVITAMIN TABLETS Give: 1 TABLET IV QDAILY		R		1 1440	0		
====:	Start: 02/26/01 14:40	_					====	
B-1	PSJPATIENT7, SEVEN (00	007):	for this					

# **6.2. ENter Units Dispensed** [PSJU PLDP]

The *ENter Units Dispensed* option allows the pharmacist to enter units actually dispensed to the cart for each selected pick list. The pharmacist can even enter the units dispensed for a pick list that has been run, but for which the start time has not yet come.

The user can choose the length of patient profile needed to view. The long profile lists all orders, while the short profile lists only active orders. The user will be asked to select the order on which an action is to be taken.

**Note:** If an update is run after units dispensed are entered, the units dispensed are lost for those orders actually updated.

The user will be prompted, "DO YOU WANT TO SEE PRN MEDS ONLY?". If the user answers **YES**, only those orders that have PRN as a SCHEDULE TYPE or PRN as part of the schedule will be shown.

This report will print the orders in the sequence that they are printed in the pick list. When using this option, the pharmacist should have a printed copy of the selected pick list, marked with the units dispensed. For each order, the drug name and the number of units needed will be shown. If the units needed show as a code on the printed copy (e.g., **HD** for order placed on hold), they will show as 0 (zero) in this option.

For each order that does not have a WS or ATC or OI code, the pharmacist will be prompted to enter the actual number of units dispensed. There are a variety of ways to facilitate this process, especially if the units dispensed is the same as the units needed:

- If the units dispensed is the same as the units needed, simply press **<Enter>**. The units needed will be accepted as the units dispensed.
- If the pharmacist wants to skip over to the next patient, enter a caret <^>. If the user wants to skip to a specific patient enter a caret and the first few letters of the patient's last name <^XXXXX>. Enter two carets <^^> to jump to the next team. Enter three carets <^^^> to jump to the end of the pick list. Any orders skipped over will use the units needed as the units dispensed when the pick list is filed away.

Once the pharmacist has reached the end of the pick list, the prompt, "ARE YOU FINISHED WITH THIS PICK LIST? YES//" will be displayed. By entering N here, the same pick list is displayed again, giving the pharmacist the chance to edit the data just entered. Simply press **Enter>** at this prompt when finished with the pick list.

Once the pharmacist has finished with a pick list, the prompt, "MAY I FILE THE DATA IN THIS PICK LIST AWAY? NO//" is displayed. Enter **N** (or press **Enter**) if the need to enter or edit the data at a later date is desired. Enter **Y** if no more data is to be entered or edited. When a pick list is filed away, the data is placed in the respective patients' orders and in a file used for printing cost reports. If an order does not have the units dispensed entered, the units needed value is used.

#### **Example: Enter Units Dispensed Report**

```
Select PIck List Menu Option: ENter Units Dispensed

Select WARD GROUP or PICK LIST: <Enter> TEAM 2 GROUP PHARMACY

1 From: 05/12/96 09:01 Through: 05/14/96 09:00
2 From: 05/14/96 09:01 Through: 05/16/96 09:00
3 From: 05/16/96 09:01 Through: 05/18/96 09:00
4 From: 05/18/96 09:01 Through: 05/20/96 09:00
5 From: 05/20/96 09:01 Through: 08/27/98 06:00
6 From: 08/27/98 06:01 Through: 08/29/98 06:00
7 From: 08/29/98 06:01 Through: 08/31/98 06:00
8 From: 08/31/98 06:01 Through: 04/06/99 11:17
9 From: 04/06/99 11:18 Through: 04/08/99 11:17
10 From: 04/08/99 11:18 Through: 04/10/99 11:17
11 From: 04/10/99 11:18 Through: 04/10/99 11:17
12 From: 04/12/99 11:18 Through: 04/12/99 11:17
13 From: 04/14/99 11:18 Through: 04/14/99 15:00
14 From: 04/14/99 15:01 Through: 04/14/99 15:00
15 From: 04/14/99 15:01 Through: 04/16/99 15:00
15 From: 04/16/99 15:01 Through: 04/16/99 15:00
15 From: 04/16/99 15:01 Through: 02/21/01 21:55
16 From: 02/21/01 21:56 Through: 02/23/01 21:55

Select 1 - 16: 16
```

```
TEAM: GENERAL MED ONE
                                      WARD: GEN MED
                          PSJPATIENT5, FIVE (0005)
    ROOM-BED: A-1
                                        NEEDED: 6 DISPENSED: 2
NEEDED: 4 DISPENSED: 4
NEEDED: 1 DISPENSED: 1
LORAZEPAM 1MG TAB
METHYLDOPA 500MG TAB
WARFARIN 2MG TABS
     ROOM-BED: A-2
                            PSJPATIENT, SIX
                                             (0006)
                   (NO ORDERS)
TEAM: GENERAL MED TWO
                                       WARD: 1 EAST
                   PSJPATIENT1,ONE (0001)
    ROOM-BED: B-4
ALLOPURINOL 100MG S.T.
                                        NEEDED: 6
                                                     DISPENSED:
ASPIRIN BUFFERED 325MG TAB
                                        NEEDED: 1
                                                     DISPENSED:
                                       NEEDED: 0 DISPENSED: 0
ASPIRIN BUFFERED 325MG TAB
ASPIRIN BUFFERED 325MG TAB
ASPIRIN BUFFERED 325MG TAB
                                       NEEDED: HD DISPENSED: HD
                                        NEEDED: 0 DISPENSED: 3
ATROPINE 0.4MG H.T.
                                       NEEDED: 3
BACLOFEN 10MG TABS
FLUPHENAZINE 0.5MG/ML ELIXIR (OZ) NEEDED: 1 DISPENSED: 1
MULTIVITAMIN TABLETS
                                        NEEDED: 0 DISPENSED: 0
                      PSJPATIENT7, SEVEN (0007)
    ROOM-BED: B-1
                   (NO ORDERS)
ARE YOU FINISHED WITH THIS PICK LIST? Yes// <Enter> (Yes)
MAY I FILE THE DATA IN THIS PICK LIST AWAY? No// <Enter> (No)
```

# 6.3. EXtra Units Dispensed [PSJU EUD]

The *EXtra Units Dispensed* option allows the pharmacist to enter the number of extra units dispensed for an order, and is used when the nurse on the ward has medications that have been destroyed, lost, etc. and replacements are dispensed. Any data entered here is included in the various cost reports.

The user can choose the length of patient profile needed to view. The long profile lists all orders, but the short profile lists only active orders. The user will be asked to select the order on which an action is to be taken.

If the site is using an ATC for the dispensing of Unit Dose medications, the user will be given the opportunity to use the ATC to dispense any extra units entered for medication designated for the ATC. The prompt "DO YOU WANT TO DISPENSE THESE EXTRA UNITS THROUGH THE ATC: NO//" is displayed. The default is **NO**, but the user can enter **Y** or **YES** for the drug to be dispensed through the ATC.



**Note:** Pick lists are filed away when the user exits this option. Please allow approximately two hours for data to be entered before running any cost reports.

#### **Example: Extra Units Dispensed Report**

```
Select PIck List Menu Option: EXtra Units Dispensed
Select PATIENT: PSJPATIENT1, ONE
                                 000-00-0001 08/18/20
SHORT, LONG, or NO Profile? SHORT// <Enter> SHORT
02/25/01 22:00
                   VAMC: ALBANY (500)
                     Ward: 1 EAST
  PSJPATIENT1,ONE
                                           Ht(cm): ____(_
                                          Admitted: 05/03/00
  Sex: MALE
   Dx: TESTING
                                           BSA (m2): _
  CrCL: <Not Found>
Allergies: No Allergy Assessment
  ADR:
            1 ASPIRIN TAB
                                          C 02/26 02/28 A
  Give: 650MG ORAL QDAILY
2 MULTIVITAMINS TAB
   MULTIVITAMINS TAB R 02/26 02/28 A
Give: 1 TABLET IV QDAILY
---- RECENTLY DISCONTINUED/EXPIRED (LAST 24 HOURS) -----
        Give: 1GM/1VIAL IVPB 3ID
 3 CEFAZOLIN INJ
Select ORDERS 1-3: 1
Give: 650MG ORAL QDAILY
Dispense drug: ASPIRIN BUFFERED 325MG TAB (U/D: 2)
EXTRA UNITS DISPENSED: 3
Select PATIENT: <Enter>
Select PIck List Menu Option:
```

# 6.4. Report Returns [PSJU RET]

The *Report Returns* option allows the pharmacist to enter the number of returned units into the medication order record. Units can be returned when a patient is discharged or when the medication is discontinued, for example. Usually positive numbers are entered; however the system will allow negative numbers to be entered to allow for corrections. Any data entered here is reflected in the various cost reports.

Only active, discontinued, or expired orders are selectable. Once the user selects the patient, the system prompts to choose the length of patient profile needed to view. The profile will list the orders for that patient. The user can then select the order(s) needed to enter returns.

#### **Example: Reporting Medication Returns**

```
Select PIck List Menu Option: RRS Report Returns

Select PATIENT: PSJPATIENT1,ONE 000-00-0001 08/18/20 1 EAST

SHORT, LONG, or NO Profile? SHORT// <Enter> SHORT

VAMC: ALBANY (500)

PSJPATIENT1,ONE Ward: 1 EAST
PID: 000-00-0001 Room-Bed: B-12 Ht(cm): ____ (_____)
DOB: 08/18/20 (80) Wt(kg): ____ (_____)
```

Admitted: 05/03/00

BSA (m2): \_\_\_

2 MULTIVITAMINS TAB R 02/26 02/28 A
Give: 1 TABLET ORAL QDAILY
---- RECENTLY DISCONTINUED/EXPIRED (LAST 24 HOURS) -----3 CEFAZOLIN INJ C 03/03 03/09 DE

Give: 1GM/1VIAL IVPB 3ID
Select ORDERS 1-2: 1

ASPIRIN
Give: 650MG ORAL QDAILY

Sex: MALE
Dx: TESTING
CrCL: <Not Found>

Dispense drug: ASPIRIN BUFFERED 325MG TAB (U/D: 2)

RETURNS: 1

Select PATIENT: <Enter>

Select PIck List Menu Option:

# 6.5. Reprint Pick List [PSJU PLRP]

The *Reprint Pick List* option allows the pharmacist to print or reprint any pick list or pick list update previously run. This option does not recalculate any data; it simply reprints the pick list. If the pick list selected has had an update run for it, the choice of printing the entire pick list or only the last update run will be given. The entire pick list will include any data generated from an update. Any dispensed units that have been entered will also print.

#### **Example: Reprint Pick List**

```
Select PIck List Menu Option: RPL Reprint Pick List
Select WARD GROUP or PICK LIST: <Enter> TEAM 2 GROUP PHARMACY
      From: 05/12/96 09:01
                                          Through: 05/14/96 09:00
  2 From: 05/14/96 09:01 Through: 05/16/96 09:00
  3 From: 05/16/96 09:01 Through: 05/18/96 09:00
  4 From: 05/18/96 09:01 Through: 05/20/96 09:00 5 From: 05/20/96 09:01 Through: 08/27/98 06:00
  6 From: 08/27/98 06:01 Through: 08/29/98 06:00
  7 From: 08/29/98 06:01 Through: 08/31/98 06:00
8 From: 08/31/98 06:01 Through: 04/06/99 11:17
9 From: 04/06/99 11:18 Through: 04/08/99 11:17
 10 From: 04/08/99 11:18 Through: 04/10/99 11:17
11 From: 04/10/99 11:18 Through: 04/12/99 11:17
12 From: 04/12/99 11:18 Through: 04/14/99 11:17
13 From: 04/14/99 11:18 Through: 04/14/99 15:00

    14
    From: 04/14/99
    15:01
    Through: 04/16/99
    15:00

    15
    From: 04/16/99
    15:01
    Through: 02/21/01
    21:55

    16
    From: 02/21/01
    21:56
    Through: 02/23/01
    21:55

Select 1 - 16: 16
Select PATIENT to start from (optional): PSJPATIENT1, ONE PSJPATIENT1, ONE 8-18-20
      ASIAN OR PACIFIC ISLANDER 000000001 YES MILITARY RETIREE
Select PRINT DEVICE: 0;80;999999
...one moment, please...
```

-----report continues------

# **Example: Reprint Pick List (continued)**

(101)			PI	CK LIST	REPORT		02	/25/01	22:04
Ward	group: TI	EAM 2 GROU	JP 02/21/01 21:	56 +bro	1ah 02/22	/n1 21·	5 E		Page: 1
Team:	GENERAL		72/21/01 21.	36 (111.0)	ugii 02/23/	01 21.	55		
Room-	Bed	Patient						Units	Units
1.00	Medio	cation			ST		U/D N		
			======= WA		AST =====				====
D-12			r1,ONE (0001	, .	_		_		_
		INOL 100MC e: 100MG (	FS.T. ORAL Q6H		С		1	6	6
	Start:	02/22/01	14:00	Stop:	02/24/01	02-08 24:00	-14-20		
				_					
	ASPIRIN	BUFFERED	325MG TAB		С				1
	Give	e: 325MG (	DRAL QDAILY				1440		
	Start:	02/20/01	14:40	Stop:	02/22/01	24:00			
		 E 0.4MG H.			 C		 1		
			DRAL QDAILY		C			O	0
	Start:	02/24/01	14:40	Stop:	02/25/01	21:23	1440		
	BACLOFE	N 10MG TAE	3S		C				3
			RAL Q12H				0-2100		
	Start:	02/22/01	21:00	Stop:	02/24/01	24:00			
	FLUPHEN		 MG/ML ELIXIR				 1	 1	1
			CORAL QDAILY				1440		
	Start:	02/23/01	14:40	Stop:	02/25/01	21:23	1440		
		ΓAMIN TABI ≘: 1 TABLE	LETS ET IV QDAILY		R		1	0	0
			14:40	2+02:	02/20/01	24.00	1440		
				_					
			===== WA [7,SEVEN (00		MED =====	======	======	=====	=====
			No order	s found	for this	patient			
			FILLED B	Υ:					
			CHECKED	BY:					

# 6.6. Send Pick List To ATC [PSJU PLATCS]

The Send Pick List To ATC option allows the pharmacist to send pick lists to the ATC, a dispensing machine for Unit Dose medications. Once the option has been entered, the user is asked to select the ward group to activate. Once the ward group is selected, the pick list needed to send to the ATC must be chosen. The pharmacist can only send the pick lists that have not been filed away.

**Note:** Only those medications previously designated as ATC items will be sent to the ATC. The pharmacist can now send the Pick List to the ATC by admin date/time by going into the *SUPervisor's Menu/PARameters Edit Menu/Systems Parameters Edit* option and setting the ATC SORT PARAMETERS to ADMIN TIME or ATC MNEMONIC. Orders with a fractional units per dose, units needed/dispensed over 999, or orders for which units cannot be determined will not be sent to the ATC.

If, for whatever reason, the pick list sent to the ATC does not completely fill, the pharmacist can restart the pick list at the point in which the fill stopped. If a fill has aborted, the pharmacist will need to wait approximately 15 minutes before being able to restart the same pick list.

Note: If a site elects to send Pick Lists to the ATC machine by ADMIN TIME, the following change must be made to the ATC machine parameter: At the password screen, enter <F8> for system parameter. Next, select the SORT parameter. The choices will be Time or Medication. Select Medication and press <Enter>.

# 6.7. Update Pick List [PSJU PLUP]

The *Update Pick List* option allows the pharmacist to update a pick list that has previously been run, but has not yet become active. Updating a pick list adds any new orders and any orders that have been edited since the pick list was first run.

The pharmacist will only be able to select ward groups that have a pick list for which the start date has not passed. The pharmacist can also select the pick list directly by its number, which prints in the upper left corner of every page of the pick list.

The user will enter P to have the entire pick list, including the updated orders, print. Enter U to have only the updated orders print. After the updated orders have printed, they are added to the original pick list.

If the pharmacist prints an update only, and has not queued the report, the prompt: "DO YOU NEED A REPRINT OF THIS UPDATE?" will appear. If the answer is **YES**, the report will prompt for a new device.

(This page included for two-sided copying.)

# 7. Production Options

All of the Production Options are located on the *IV Menu* option.

# 7.1. Ward List (IV) [PSJI WARD]

The *Ward List (IV)* option lists all active orders by patient within a ward. The module will predict how many doses are needed for a time period that is specified.

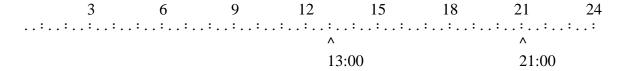
This option will calculate the number of doses due and when the doses are due for each active IV order. The Ward List <u>must</u> be run before the Manufacturing List, because the Manufacturing List is compiled from the Ward List or the updated Ward List (if updating is necessary). The standard sequence is to run a Ward List, send or take the list to the wards to compare against drugs on hand, update the Ward List from information gained on the ward, and then run the Manufacturing List. If a site chooses not to update the list, the Ward List must still be run.

When the Ward List is printed, the header on the sheet will show the date of ward list, the date and time of printing, types (i.e., admixtures, piggybacks, hyperals, chemos, or syringes), coverage time for each type, and manufacturing time for each type.

The coverage time shown gives the user some important information. For each type that is chosen, the coverage time is listed.

Note: PIGGYBACKS covering from FEB 24, 2001 12:00 to FEB 25, 2001 02:59. This Ward List will compile all active piggyback orders for the time frame between 12:00 noon and 02:59 a.m.

The Ward List will determine that a patient, with a Q8H order, will need two doses for this coverage period (e.g., at 13:00 and 21:00).



If any new orders are entered into the system after the Ward List has been run, the user will be instructed to print or suspend enough labels to get to the next coverage time since these orders were not included on this Ward List. For example, if a Q6H piggyback order was placed at 11:00 (administration times 01-07-13-19) and the Ward List shown above has been run, the labels for doses due at 1300, 1900, and 0100 are needed.

The program will check to see if the Ward List has been run and prompt the user to print or suspend three labels for those three doses.

The Ward List prints by ward and IV room, and within ward by type. It includes the patient name, room-bed, order information, stop date and time of the order, quantity needed, and the provider name.

#### **Example: Ward List Report**

```
Select IV Menu Option: Ward List (IV)

Run ward list for DATE: TODAY// <Enter> (MAR 19, 2001)

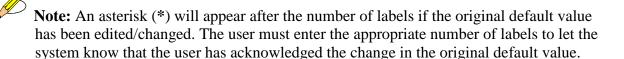
The manufacturing times on file are:

1 14:00 PIGGYBACKS covering 1600 to 1559.
2 11:00 ADMIXTURES AND PRIMARIES covering 0700 to 0659.
3 12:00 HYPERALS covering 1400 to 1359.
4 14:00 SYRINGE covering 1400 to 1359.
5 14:00 CHEMOTHERAPY covering 1400 to 1359.

Enter manufacturing time(s): 1,2
```

# 7.2. Update Daily Ward List (IV) [PSJI UP]

The *Update Daily Ward List (IV)* option allows the pharmacist to edit the doses to be manufactured for a specific patient and order number. It is not necessary to update the Ward List if the number of labels needed does not need to be modified. Using this option, the user can change the number of labels needed, discontinue an order, renew it, or put it on hold. (Of course, any action on the order will be reflected in the Activity Log.) The user can jump to any patient within a ward by using **^[PATIENT NAME]** (**^** alone means end this update).



#### **Example: Update Daily Ward List**

```
Select IV Menu Option: UPdate Daily Ward List (IV)

Edit list for: TODAY// <Enter> (MAR 19, 2001)

The manufacturing times on file are:

1 14:00 PIGGYBACKS covering 1600 to 1559.
2 11:00 ADMIXTURES AND PRIMARIES covering 0700 to 0659.
3 12:00 HYPERALS covering 1400 to 1359.
4 14:00 SYRINGE covering 1400 to 1359.
5 14:00 CHEMOTHERAPY covering 1400 to 1359.

Enter manufacturing time(s): 1,2

Enter a WARD, '^OUTPATIENT' or '^ALL': ^ALL
```

```
Patient: PSJPATIENT1, ONE (000-00-0001)
                                             Wt (kg): ____ (__
  Ward: 1 EAST
                                             Ht (cm): _____ (____
Status: ACTIVE
*(1) Additives:
                                             Type: ADMIXTURE <DIN>
     POTASSIUM CHLORIDE 40 MEQ
*(2) Solutions:
     0.9% SODIUM CHLORIDE 1000 ML
        Duration:
                                     *(4)
                                             Start: 03/19/01 11:30
*(3) Infusion Rate: 100 ml/hr
     Med Route: IV
                                     *(6)
*(5)
                                            Stop: 03/26/01 24:00
*(7)
        Schedule:
                                         Last Fill: 03/19/01 12:06
    Admin Times:
(8)
                                          Quantity: 20
      Provider: PSJPROVIDER,ONE [es]
                                        Cum. Doses: 21
*(9)
(10) Other Print:
(11) Remarks:
     Entry By: PSJPROVIDER, ONE
                                        Entry Date: 03/19/01 11:30
# of labels 20// <Enter>
```

-----report continues------

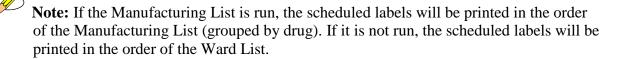
#### **Example: Update Daily Ward List (continued)**

```
Patient: PSJPATIENT1, ONE (000-00-0001)
                                                 Wt (kg): ____ (____
                                                 Ht (cm): _
  Ward: 1 EAST
Status: ACTIVE
______
*(1) Additives:
                                                 Type: PIGGYBACK
     MVI 10 ML
 (2) Solutions:
     0.9% SODIUM CHLORIDE 1000 ML
         Duration:
                                        *(4)
                                                Start: 03/19/01 11:30
(3) Infusion Rate: INFUSE OVER 10 MIN.
                                       *(6) Stop: 03/20/01 24:00
Last Fill: 03/19/01 12:06
*(5) Med Route: IVPB
         Schedule: OID
(8) Admin Times: 09-13-17-21
                                            Quantity: 4
      Provider: PSJPROVIDER,ONE [es]
                                           Cum. Doses: 7
*(10)Orderable Item: MULTIVITAMINS INJ
     Instructions:
(11) Other Print:
 (12) Remarks:
     Entry By: PSJPROVIDER, ONE
                                          Entry Date: 03/19/01 11:30
# of labels 4// 2
Select IV Menu Option:
```

# 7.3. Manufacturing List (IV) [PSJI MAN]

The *Manufacturing List (IV)* option produces a listing by additive and strength or solution, of all orders due to be mixed at a scheduled manufacturing time. The option compiles the updated Ward List into a Manufacturing List to organize the IV room workload more efficiently. IVs are separated by additive (for intermittent orders) or solution (for continuous orders) to help increase pharmacist productivity. The total number of admixtures, piggybacks, hyperals, chemotherapy, and syringes for each additive is shown, as well as how many belong to each patient.

The Ward List <u>must</u> be run before the Manufacturing List, because the Manufacturing List is compiled from the Ward List or the updated Ward List (if updating is necessary). The logical sequence is to run a Ward List, send or take the list to the wards to compare against drugs on hand, update the Ward List from information gained on the ward, and then run the Manufacturing List. If a site chooses not to update the Ward List, the Ward List must still be run.



## **Example: Manufacturing List**

Select IV Menu Option: MANufact	turing List (IV)		
Run manufacturing list for DATE	E: TODAY// <enter> (M</enter>	MAR 19, 2001)	
2 11:00 ADMIXTURES 3 12:00 HYPERALS of 4 14:00 SYRINGE of 5 14:00 CHEMOTHERA	S covering 1600 to 1559 S AND PRIMARIES covering covering 1400 to 1359. Evering 1400 to 1359. APY covering 1400 to 13	ng 0700 to 0659.	
<pre>Enter manufacturing time(s): 1,</pre>	, 2		
MANUFACTURING LIST FOR IV ROOM: Printed on : ADMIXTURE manufacturing time: N	MAR 19,2001 11:45	19,2001	
ADMIXTURES covering from MAR 19	9,2001 07:00 to MAR 20,	,2001 06:59	
Order	Totals	Lot #'s	_
*** ADMIXTURES ***			
0.9% SODIUM CHLORIDE 100 ML POTASSIUM CHLOR in 0.9% SODIUM CHI	RIDE 40 MEQ LORIDE 100 ML	Lot#:	
[65] PSJPATIENT1,ONE (0001)	(1 EAST) 20		
	Overall Total: 20		
MANUFACTURING LIST FOR IV ROOM: Printed on : PIGGYBACK manufacturing time: M	MAR 19,2001 11:45	19,2001	
PIGGYBACKS covering from MAR 19	9,2001 12:00 to MAR 20,	,2001 11:59	
Order	Totals	Lot #'s	_
*** PIGGYBACKS ***			
MVI 10 ML MVI 10 ML in	Total: 4	Lot#:	
0.9% SODIUM CHLC		Lot#:	
	Overall Total: 4		

# 7.4. RETurns and Destroyed Entry (IV) [PSJI RETURNS]

The *RETurns and Destroyed Entry (IV)* option will allow the pharmacist to enter the number of Recycled, Destroyed, and Cancelled IV bags per day in the IV room or satellite.

If a returned IV bag is no longer usable for any reason, it should be recorded as a Destroyed IV bag. If a returned IV bag is reusable, it should be recorded as a Recycled IV bag. If a label for an IV bag is printed but the IV bag is not made, then the IV bag should be recorded as a Cancelled IV bag.

All of the information needed to enter a Recycled, Destroyed, or Cancelled IV into the system is on the label of the IV bag. This information consists of a Bar Code ID, patient name, ward location, and order number. It should be noted that the internal order number of the order is printed on the top left corner of the label in brackets ([]) below the unique Bar Code ID. This number can be used to speed up the entry of returned and destroyed bags by skipping the patient profile and proceeding directly to the order view for that order number.

#### **Example: IV Label**



In the example above, the internal number is four hundred fifty-nine (459).

#### **Example: Entering Returns and Destroyed Medications**

```
Select IV Menu Option: RETurns and Destroyed Entry (IV)
Select PATIENT: PSJPATIENT1, ONE 000-00-0001 08/18/20 1 EAST
Patient Information Feb 20, 2002@15:58:02 Page: 1 of 1
  PID: 000-00-001
DOB: 08/18/20 (80)
Sex: MALE
PSJPATIENT1,ONE
                             Ward: 1 EAST
                                              Ht(cm): _____
                          Room-Bed: B-12
                                              Wt(kg):
  Sex: MALE
                                             Admitted: 05/03/00
                                     Last transferred: ******
   Dx: TESTING
Allergies/Reactions: No Allergy Assessment
Remote:
Adverse Reactions:
 Inpatient Narrative:
Outpatient Narrative:
         Enter ?? for more actions
DA Detailed Allergy/ADR List
PU Patient Record Update
                                    NO New Order Entry
                                    IN Intervention Menu
VP View Profile
Select Action: View Profile// <Enter> View Profile
SHORT, LONG, or NO Profile? SHORT// <Enter> SHORT
IV Profile
             Feb 20, 2002@15:58:50 Page: 1 of 1
PSJPATIENT1, ONE
                          Ward: 1 EAST
  PID: 000-00-0001
                          Room-Bed: B-12
                                              Ht(cm): ____(_
  DOB: 08/18/20 (81)
                                              Wt(kg):
  Sex: MALE
                                           Admitted: 09/10/01
   Dx: TESTING
                                     Last transferred: ******
                                            BSA (m2): _
 CrCL: <Not Found>
                              Last fill Type Start Stop Stat
  Additive
              ----- A c t i v e -----
  1 POTASSIUM CHLORIDE FEB 20 15:55 #1 A 02/20 02/20 A
         XXXXXXXXXXX 35 MEQ
       in DEXTROSE 5% 1/2 NS 1000 ML 80 ml/
         Enter ?? for more actions
PI Patient Information
PU Patient Record Update
                                    SO Select Order
                                    NO (New Order Entry)
Select Action: Quit// 1
    Patient: PSJPATIENT1,ONE
                                                Status: ACTIVE
*(1) Additives:
                          Order number: 445
                                                 Type: ADMIXTURE
      POTASSIUM CHLORIDE XXXXXXXXXX 35 MEQ
*(2) Solutions:
      DEXTROSE 5% 1/2 NS 1000 ML
          Duration:
                                          *(4)
                                               Start: 02/20/02 15:46
*(3) Infusion Rate: 80 ml/hr
        Med Route: IV
                                         *(6)
                                                 Stop: 02/20/02 24:00
BCMA ORDER LAST ACTION: 02/20/02 15:50 Infusing*
*(7) Schedul
(8) Admin Times:
                                              Last Fill: 02/20/02 15:55
                                               Ouantity:
         Provider: PSJPROVIDER,ONE [es]
                                              Cum. Doses: 1
(10) Other Print:
 (11) Remarks:
      Entry By: PSJPROVIDER, ONE
                                             Entry Date: 02/20/02 15:55
Enter RETURN to continue or '^' to exit:
```

## **Example: Entering Returns and Destroyed Medications (continued)**

Return IV Label	s Feb 20, 2002@16:06:39 Page: 1 of 0
PSJPATIENT1, ONE	Ward: 1 EAST
PID: 000-00-	
DOB: 08/18/2	0 (61) wc(kg)
POTASSI	UM CHLORIDE XXXXXXXXXX 35 MEQ C 02/20 02/20 A
in DEXT	ROSE 5% 1/2 NS 1000 ML 80 ml/hr
	Labels available for reprint
	POTASSIUM CHLORIDE XXXXXXXXXXX 35 MEO
	DEXTROSE 5% 1/2 NS 1000 ML
	80 ml/hr
2 7397/4/6	2[3] POTASSIUM CHLORIDE XXXXXXXXXX 35 MEQ
2. 7350440	DEXTROSE 5% 1/2 NS 1000 ML
	80 ml/hr
2 7201147	3[3]
3. /39/44/	POTASSIUM CHLORIDE XXXXXXXXXX 35 MEQ DEXTROSE 5% 1/2 NS 1000 ML
	80 ml/hr
	?? for more actions
	DT Destroyed CA Cancelled Next Screen// RC Recycled
bereet reem(b).	next bereen// <b>kc</b> Recycled
Select from 1 -	3 or <return> to select by BCMA ID: 1</return>
Return IV Label	s Feb 20, 2002@16:07:46 Page: 1 of 0
PSJPATIENT1, ONE	Ward: 1 EAST
	0001 Room-Bed: B-12 Ht(cm):()
DOB: 08/18/2	0 (81) Wt(kg):()
POTASSI	UM CHLORIDE XXXXXXXXXX 35 MEQ C 02/20 02/20 A
	ROSE 5% 1/2 NS 1000 ML 80 ml/hr
	Tabala and labla for more lab
	Labels available for reprint
1. /35 (110	DEXTROSE 5% 1/2 NS 1000 ML
	80 ml/hr
2 72017447	3[3] POTASSIUM CHLORIDE XXXXXXXXXX 35 MEQ
2. /35/44/	DEXTROSE 5% 1/2 NS 1000 ML
	80 ml/hr
	1[3]
	?? for more actions
RC Recycled	DT Destroyed CA Cancelled
RC Recycled	
<pre>RC Recycled Select Item(s): Select from 1 -</pre>	DT Destroyed CA Cancelled Quit// DT Destroyed  2 or <return> to select by BCMA ID: <enter></enter></return>
<pre>RC Recycled Select Item(s):</pre>	DT Destroyed CA Cancelled Quit// DT Destroyed  2 or <return> to select by BCMA ID: <enter></enter></return>

### **Example: Entering Returns and Destroyed Medications (continued)**

Return IV Labels	I	Feb 20, 2002@16:09	:41	Page:	1 of	0
PSJPATIENT1,ONE		Ward: 1 EAST				
PID: 000-00-0	001 Ro	oom-Bed: B-12	Ht(cm):	: (	)	
DOB: 08/18/20	(81)		Wt(kg):	: (	)	
POTASSIUI	M CHLORIDE XXXX	XXXXXXXX 35 MEQ	C 02/20	02/20 A		
in DEXTRO	OSE 5% 1/2 NS 1	1000 ML 80 ml/hr				
	Labels	s available for re	print			
1. 739V447	POTASSIUM CHLOR	RIDE XXXXXXXXXX 3	5 MEQ			
I	DEXTROSE 5% 1/2	2 NS 1000 ML				
:	80 ml/hr					
	1[3]					
	<pre>?? for more act</pre>					
RC Recycled			CA (	Cancelled		
Select Item(s):	Quit// <b>CA</b> Car	ncelled				
Enter ward or ^01	UTPATIENT: 1 E	AST // <enter></enter>				
- 1						
		to select by BCMA	ID: <enter< td=""><td><b>c&gt;</b></td><td></td><td></td></enter<>	<b>c&gt;</b>		
Enter a BCMA ID:	739V447					

Note: Only labels that have not been marked as Infusing, Given, Stopped, or Completed in BCMA may be Recycled, Cancelled, or Destroyed. Reprinted labels may be Recycled, Cancelled, or Destroyed.

# 7.5. Barcode ID – Return and Destroy (IV) [PSJI RETURN BY BARCODE ID]

The *Barcode ID – Return and Destroy (IV)* option allows the pharmacist to scan or enter the Bar Code ID from the specific IV label to recycle, cancel, or destroy those IV medications. This option will save the pharmacist time and assure that the correct labels are returned or destroyed.

#### **Example: Entering Barcode ID for Returns and Destroyed Medications**

```
Select IV Menu Option: Barcode ID - Return and Destroy (IV)
Enter action to take (Recycle/Cancel/Destroy): ?
Enter a code from the list.
     Select one of the following:
                  RECYCLE
                CANCEL
                  DESTROY
Enter action to take (Recycle/Cancel/Destroy): <Enter> RECYCLE
Scan Barcode to Recycle: 730V79
...Invalid ID number. Please try again.
Scan Barcode to Recycle: 739V81
PSJPATIENT1, ONE
POTASSIUM CHLORIDE XXXXXXXXXX 40 MEQ
MULTIVITAMIN 10 ML
DEXTROSE 10% 1000 ML
Recycle: 739V81// <Enter>
...Done!
Scan Barcode to Recycle:
```

## 8. Output Options

## 8.1. Unit Dose

Most of the Output Options are located under the *Reports Menu* option on the *Unit Dose Medications* menu. The other reports are located directly on the *Unit Dose Medications* menu.

## 8.1.1. PAtient Profile (Unit Dose) [PSJU PR]

The *PAtient Profile (Unit Dose)* [PSJU PR] option allows a user to print a profile (list) of a patient's orders for the patient's current or last (if patient has been discharged) admission, by group (**G**), ward (**W**), clinic (**C**), or patient (**P**). When group is selected, a prompt to select by ward group (**W**) or clinic group (**C**) displays. If the user's terminal is selected as the printing device, this option will allow the user to select any of the printed orders to be shown in complete detail, including the activity logs, if any.

The *PAtient Profile (Unit Dose)* [PSJU PR] option also allows for viewing a list of clinic orders. New clinic orders cannot be created. Clinic orders are displayed separately from non-clinic orders.

#### **Example: Patient Profile**

```
Select Unit Dose Medications Option: PAtient Profile (Unit Dose)

Select by GROUP (G), WARD (W), CLINIC (C), or PATIENT (P): P Patient <Enter>

Select PATIENT: PSJPATIENT1,ONE 000-00-0001 08/18/20 1 EAST

Select another PATIENT: <Enter>

SHORT, LONG, or NO Profile? SHORT// <Enter> SHORT

Show PROFILE only, EXPANDED VIEWS only, or BOTH: PROFILE// <Enter>

Select PRINT DEVICE: <Enter> NT/Cache virtual TELNET terminal
```

#### **Example: Patient Profile (continued)**

```
3 CEFAZOLIN INJ C 03/03 03/09 DE Give: 1GM/1VIAL IVPB 3ID
View ORDERS (1-3): 1
```

```
Patient: PSJPATIENT1,ONE
                          Status: ACTIVE
Orderable Item: AMPICILLIN CAP
 Instructions:
Dosage Ordered: 500MG
                                     Start: 09/07/00 15:00
Stop: 09/21/00 24:00
    Duration:
   Med Route: ORAL (PO)
Schedule Type: CONTINUOUS
    Schedule: QID
  Admin Times: 01-09-15-20
    Provider: PSJPROVIDER,ONE [w]
                                 Units Units Inactive
U/D Disp'd Ret'd Date
Dispense Drugs
------
AMPICILLIN 500MG CAP
ORDER NOT VERIFIED
Self Med: NO
Entry By: PSJPROVIDER, ONE
                                       Entry Date: 09/07/00 13:37
```

## 8.1.2. Reports Menu [PSJU REPORTS]

The *Reports Menu* option contains various reports generated by the Unit Dose package. All of these reports are <u>QUEUABLE</u>, and it is <u>strongly suggested</u> that these reports be queued when run.

#### **Example: Reports Menu**

```
Select Unit Dose Medications Option: REPorts Menu

Select Reports Menu Option: ?

7 7 Day MAR
14 14 Day MAR
24 24 Hour MAR
AP1 Action Profile #1
AP2 Action Profile #2
AUthorized Absence/Discharge Summary
Extra Units Dispensed Report
Free Text Dosage Report
INpatient Stop Order Notices
Medications Due Worksheet
Patient Profile (Extended)
```

## 8.1.2.1. 24 Hour MAR [PSJU 24H MAR]

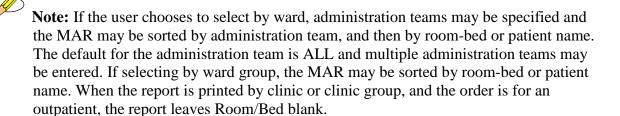
The 24 Hour MAR option creates a report that can be used to track the administration of a patient's medications over a 24-hour period. The 24 Hour MAR report includes:

- Date/time range covered by the MAR using a four-digit year format
- Institution Name
- Ward/Clinic\*
- Patient demographic data
- Time line
- Information about each order

The order information consists of:

- Order date
- Start date
- Stop date
- Schedule type (a letter code next to the administration times)
- Administration times (will be blank if an IV order does not have a schedule)
- Drug name
- Strength (if different from that indicated in drug name)
- Medication route abbreviation
- Schedule
- Verifying pharmacist's and nurse's initials

The MAR is printed by group (G), ward (W), clinic (C), or patient (P). When group is selected, a prompt to select by ward group (W) or clinic group (C) displays. If the user chooses to print by patient, the opportunity to select more than one patient will be given. The system will keep prompting, "Select another PATIENT:". If a caret  $(^{\wedge})$  is entered, the user will return to the report menu. When all patients are entered, press <Enter> at this prompt to continue.



<sup>\*</sup>For Outpatients receiving Inpatient Medication orders in an appropriate clinic.

When selecting by Ward, Ward Group, Clinic, or Clinic Group, the following prompts are included. All orders for a patient are grouped together by the patient's name, regardless of location.

#### **Select by Ward:**

```
Select by GROUP (G), WARD (W), CLINIC (C), or PATIENT (P): WARD

Include Clinic Orders?
```

Entering **YES** for Clinic Orders prints both ward and clinic orders for patients on a ward. Entering **NO** for Clinic Orders prints only the ward orders.

\_\_\_\_\_\_

#### **Select by Ward Group:**

```
Select by GROUP (G), WARD (W), CLINIC (C), or PATIENT (P): GROUP Select by WARD GROUP (W) or CLINIC GROUP (C): WARD

Include Clinic Orders?
```

Entering **YES** for Clinic Orders prints both ward and clinic orders for patients in a Ward Group. Entering **NO** for Clinic Orders prints only the ward orders for patients in a Ward Group.

\_\_\_\_\_\_

#### **Select by Clinic:**

```
Select by GROUP (G), WARD (W), CLINIC (C), or PATIENT (P): CLINIC
Include Ward Orders?
```

Entering **YES** for Ward Orders prints both clinic and ward orders for patients in a clinic. Entering **NO** for Ward Orders prints only the clinic orders.

\_\_\_\_\_\_

#### **Select by Clinic Group:**

```
Select by GROUP (G), WARD (W), CLINIC (C), or PATIENT (P): GROUP Select by WARD GROUP (W) or CLINIC GROUP (C): CLINIC Include Ward Orders?
```

Entering **YES** for Ward Orders prints both clinic and ward orders for patients in a Clinic Group. Entering **NO** for Ward Orders prints only the clinic orders for patients in a Clinic Group.

\_\_\_\_\_\_

(This page included for two-sided copying.)

There are six medication choices. The user may select multiple choices of medications to be printed on the 24 Hour MAR. Since the first choice is ALL Medications, the user will not be allowed to combine this with any other choices. The default choice is "Non-IV Medications only" if:

- 1. The MAR ORDER SELECTION DEFAULT parameter was not defined.
- 2. Selection by Ward group.
- 3. Selected by patients and patients are from different wards.

The MAR is separated into two sheets. The first sheet is for continuous medications and the second sheet is for One-time and PRN medications. When the 24 Hour MAR with orders is run, both sheets will print for each patient, even though the patient might only have one type of order. The user can also print blank MARs and designate which sheets to print. The user can print continuous medication sheets only, PRN sheets only, or both. The blank MARs contain patient demographics, but no order data. Order information can be added manually or with labels.

Each sheet of the 24 Hour MAR consists of three parts:

- 1. The top part of each sheet contains the patient demographics.
- 2. The main body of the MAR contains the order information and an area to record the medication administration.
  - a. The order information prints on the left side of the main body, and is printed in the same format as on labels. Labels can be used to add new orders to this area of the MAR (Labels should <u>never</u> be placed over order information already on the MAR). Renewal dates can be recorded on the top line of each order.
  - b. The right side of the main body is where the actual administration is to be recorded. It is marked in one-hour increments for simplicity.
- The bottom of the form allows space for signatures/titles, initials for injections, allergies, injection sites, omitted doses, reason for omitted doses, and initials for omitted doses.

At the "Enter START DATE/TIME for 24 Hour MAR:" prompt, indicate the date and the time of day, in military time, the 24 Hour MAR is to start, including leading and trailing zeros. The time that is entered into this field will print on the 24 Hour MAR as the earliest time on the time line. If the time is not entered at this prompt, the time will default to the time specified in the ward parameter, "START TIME OF DAY FOR 24 HOUR MAR:". If the ward parameter is blank, then the time will default to 0:01 a.m. system time.

Please keep in mind that the MAR is designed to print on stock 8 ½" by 11" paper at 16 pitch (6 lines per inch).

**Note:** It is strongly recommended that this report be queued to print at a later time.

#### **Example: 24 Hour MAR Report**

```
Select Reports Menu Option: 24 24 Hour MAR
Select the MAR forms: 3// ?
     Select one of the following:
         1 Print Blank MARs only
                   Print Non-Blank MARs only
                   Print both Blank and Non-Blank MARs
Select the MAR forms: 3// <Enter> Print both Blank and Non-Blank MARs
Enter START DATE/TIME for 24 hour MAR: 090700@1200 (SEP 07, 2000@12:00)
Select by GROUP (G), WARD (W), CLINIC (C), or PATIENT (P): PATIENT <Enter>
Select PATIENT:
                  PSJPATIENT1,ONE
                                      000-00-0001 08/18/20 1 EAST
Select another PATIENT: <Enter>
Enter medication type(s): 2,3,6// ?
1. All medications
2. Non-IV medications only
3. IVPB (Includes IV syringe orders with a med route of IV or IVPB.
         All other IV syringe orders are included with non-IV medications).
4. LVPs
5. TPNs
6. Chemotherapy medications (IV)
A combination of choices can be entered here except for option 1.
e.g. Enter 1 or 2-4,5 or 2.
Enter medication type(s): 2,3,6// 1
Select PRINT DEVICE: 0;132 NT/Cache virtual TELNET terminal
```

	NUOUS		r Are sys	TEM			24										D:				0.0	/20	/200	0	11:59 16:15
	PID:	000-	PATIEN	1 DOE	3: 08/18	8/1920	(80)		We He	eight eight	(kg) (cm)	: _ : _		_	(		_)	7	R	oom	Loc -Be	: 1 d:	EAS B-12	T	13:29
	CrcL.	<no c<="" td=""><td>rouna&gt;</td><td></td><td></td><td>ING ADR:</td><td></td><td></td><td></td><td>BSA</td><td>(m2)</td><td>: _</td><td></td><td></td><td></td><td></td><td></td><td>Adii</td><td>IILL</td><td>ea.</td><td>US</td><td>/ 03</td><td>/200</td><td>U</td><td>13.29</td></no>	rouna>			ING ADR:				BSA	(m2)	: _						Adii	IILL	ea.	US	/ 03	/200	U	13.29
			Stop			12						20	21 2	2 2	23 24	01	02	03	04	05	06	07	08 0	9 1	0 11
			 I																						
	1		ı																						
	ı		l																						
	T		l																						
	GNATUF	E/TI	 TLE	 I	INIT	ALLEI	 RGIES	 I	INJ	ECTIO	ON SI	 TES	 I		MED/DO	 OSE	OMI	TTE	 :D	 I	 RE	ASO	 N	   I	 NIT
				 		 		j -			e RIG		İ												
				 		!		 	or 1.	LEFT DELT	(L)		İ												
ļ											OID MEN									ļ				ļ	
				 							C CRE EAL														
									5.	THIGH	H		- 1							ļ					
				 				İ		N=Not	fecti t Eff	ect	ive												
	JPATI					-00-000																			2970

		RN SHEI	ET RE SYSTE	.M				24 1	HOUR	. MAI	R			09/07	7/2	000										11:59
N	Name:	PSJPA	ATIENT1	, ONE		/1020	(00)			We	ight	(kg)	:		_	(		Pr: )	ınt	ea (	on	Lo Lo	7/20 00:	1 E	AST	16:15
S	Sex:	MALE					(80)	,										,	Adı	nit	ted:	05	/03	/200	00	13:29
		<not fo<="" td=""><td>ound&gt; lergy As</td><td></td><td></td><td></td><td>R:</td><td></td><td></td><td></td><td>BSA</td><td>(m2)</td><td>: .</td><td></td><td></td><td></td><td></td><td></td><td></td><td></td><td></td><td></td><td></td><td></td><td></td><td></td></not>	ound> lergy As				R:				BSA	(m2)	: .													
Order	Sta	rt 	Stop		Admi Time	es	12 13	3 14	15	16	17 18	19	20	21 2	22	23 2	4 0	1 02	2 0:	3 04	4 05	06	07	08	09	10 11
	-1		1																							
	- 1																									
	- 1																									
	- 1																									
	CNAT	URE/TI			 INIT	7.7.7	 ERGIES					I SIT				 ED/D										NIT
									ļ					-							-				-	
				-					or	LE	FT (I	RIGHT 」)									-				·	
				-					1.	DE1	LTOIL	1		-							-				·	
									3.	TL.	IAC (	RESI		-							-				·	
				-					5.	TH	IGH			-							-				-	
				· -										-  - ive							-  -				·   -	
		 IENT1,	ONE			0-00-0	001 F	Room	 i-Bed	а: в	-12											V	 A F	ORM :	10-	5568d

CONTINUOUS SHEET SAMPLE HEALTHCARE SYSTEM Name: PSJPATIENT1,ONE PID: 000-00-0001 DOB: 08/18/1920 (80) Sex: MALE Dx: TESTING CrCL: <not found=""> Allergies: No Allergy Assessment ADR:</not>	24 HOUR MAR 09/07/2000 12:00 through 09/08/2000 11 Printed on 09/20/2000 16 Weight (kg): () Loc: 1 EAST Height (cm): () Room-Bed: B-12 BSA (m2):
Admin Order Start Stop Times	12 13 14 15 16 17 18 19 20 21 22 23 24 01 02 03 04 05 06 07 08 09 10 11
09/07   09/07 15:00   09/21/00 24:00(A9111)   09 AMPICILLIN CAP C   15 Give: 500MG PO QID   20 RPH: PI RN:	
09/07   09/07 15:00   09/14/00 16:54(A9111)   09 AMPICILLIN 1 GM	     15 20 01 09
THIS IS AN INPATIENT IV EXAMPLE	
RPH: PI RN:	
09/07   09/07 17:00   09/07/00 12:00(A9111)   HYDROCORTISONE CREAM, TOP C   17 Give: 1% TOP QDAILY	
RPH: PI RN:	<u> </u>
09/07   09/07 17:00   09/07/00 12:50 (A9111)   METHYLPREDNISOLNE INJ C   09 Give: 500MG IV Q12H   21 THIS IS AN INPATIENT IV EXAMPLE   RPH: MLV RN:	
- 09/07   09/07 17:00   09/07/00 12:50 (A9111)   METHYLPREDNISOLNE INJ C   17 Give: 1000MG IV QDAILY	*** ***
THIS IS AN INPATIENT IV EXAMPLE  RPH: MLV RN:	
SIGNATURE/TITLE   INIT   ALLERGIES	S   INJECTION SITES   MED/DOSE OMITTED   REASON   INIT
	Indicate RIGHT (R)
	or LEFT (L) 1. DELTOID
	2. ABDOMEN        3. ILIAC CREST
	4. GLUTEAL         5. THIGH
	PRN: E=Effective N=Not Effective
PSJPATIENT1,ONE 000-00-0001 R	
PSJPATIENT1,ONE 000-00-0001 R	ROOM DOG - D 12 PAGE - 1 VA FORM 10=2970

ONE-TI				T.M				24	HOUR	R MA	R		09	/07/	2000								11:59
SAMPL.	в нвац ame: Р	SJPA	RE SYST	ьм L.ONE					Wei	aht.	(ka)	:		(		)	Pri.	ntea	Loc	09/ : 1	ZU/Z EAST	000	16:15
P	ID: 0	00-00	0-0001	DOB:	08/18/ TESTIN	1920	(80)	)	Hei	ght	(cm)	): _		(				Roc	m-Be	d: E	3-12		
S	ex: M CL: <n< td=""><td>ALE</td><td></td><td>Dx:</td><td>TESTIN</td><td>1G</td><td></td><td></td><td></td><td>DOM</td><td>( 2 \</td><td></td><td></td><td></td><td></td><td></td><td></td><td>Admit</td><td>ted:</td><td>05/</td><td>03/2</td><td>000</td><td>13:29</td></n<>	ALE		Dx:	TESTIN	1G				DOM	( 2 \							Admit	ted:	05/	03/2	000	13:29
Allerg				ssessi	ment	ADF	₹:			DOR	(m2)	,		_									
					Admir	1																	
Order	Start		Stop 		Times		12 13	3 14	15 	16	17 18	3 19	20 2	21 22	23 2	24 0:	1 02	03 0	04 05	06 	07 0	8 09	10 11
	1																						
	1																						
	·	·																					
	1																						
		'																					
	1																						
	·																						
	1																						
SI	 GNATUR	 E/TI]	LLE		INIT	ALI	LERGII	ES	   I	NJE	CTION	I SI	 TES		MED/I	OOSE	OMI'	 TTED		REA	SON		 INIT
į									j					·-					j			j -	<u> </u>
																					·		
									2.	AB	DOMEN	1											
				!					3.   4	. II GT	TAC C	CRES'	I.								·	-	
									5.	TH	IGH	_											
							 				=Not											- 1	
	PATIEN				000-00-														2 .				

## 8.1.2.2. 7 Day MAR [PSJU 7D MAR]

The 7 Day MAR option creates a report form that can be used to track the administration of patients' medications.

The 7 Day MAR report includes:

- Date/time range covered by the MAR using a four-digit year format
- Institution Name
- Ward/Clinic\*
- Patient demographic data
- Time line
- Information about each order

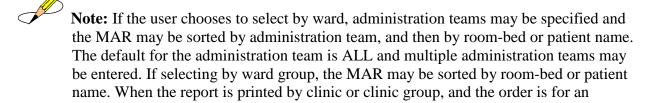
The order information consists of:

- Order date
- Start date
- Stop date
- Schedule type (a letter code next to the administration times)
- Administration times (will be blank if an IV order does not have a schedule)
- Drug name
- Strength (if different from that indicated in drug name)

outpatient, the report leaves Room/Bed blank.

- Medication route abbreviation
- Schedule
- Verifying pharmacist's and nurse's initials

The MAR is printed by group (**G**), ward (**W**), clinic (**C**), or patient (**P**). When group is selected, a prompt to select by ward group (**W**) or clinic group (**C**) displays. If the user chooses to print by patient, the opportunity to select more than one patient will be given. The system will keep prompting, "Select another PATIENT:". If a caret (^) is entered, the user will return to the report menu. When all patients are entered, press **Enter>** at this prompt to continue.



<sup>\*</sup>For Outpatients receiving Inpatient Medication orders in an appropriate clinic.

When selecting by Ward, Ward Group, Clinic, or Clinic Group, the following prompts are included. All orders for a patient are grouped together by the patient's name, regardless of location.

#### **Select by Ward:**

```
Select by GROUP (G), WARD (W), CLINIC (C), or PATIENT (P): WARD

Include Clinic Orders?
```

Entering **YES** for Clinic Orders prints both ward and clinic orders for patients on a ward. Entering **NO** for Clinic Orders prints only the ward orders.

\_\_\_\_\_\_

#### **Select by Ward Group:**

```
Select by GROUP (G), WARD (W), CLINIC (C), or PATIENT (P): GROUP Select by WARD GROUP (W) or CLINIC GROUP (C): WARD

Include Clinic Orders?
```

Entering **YES** for Clinic Orders prints both ward and clinic orders for patients in a Ward Group. Entering **NO** for Clinic Orders prints only the ward orders for patients in a Ward Group.

\_\_\_\_\_

### **Select by Clinic:**

```
Select by GROUP (G), WARD (W), CLINIC (C), or PATIENT (P): CLINIC Include Ward Orders?
```

Entering **YES** for Ward Orders prints both clinic and ward orders for patients in a clinic. Entering **NO** for Ward Orders prints only the clinic orders.

\_\_\_\_\_\_

#### **Select by Clinic Group:**

```
Select by GROUP (G), WARD (W), CLINIC (C), or PATIENT (P): GROUP Select by WARD GROUP (W) or CLINIC GROUP (C): CLINIC Include Ward Orders?
```

Entering **YES** for Ward Orders prints both clinic and ward orders for patients in a Clinic Group. Entering **NO** for Ward Orders prints only the clinic orders for patients in a Clinic Group.

\_\_\_\_\_\_

(This page included for two-sided copying.)

There are six medication choices. The user may select multiple choices of medications to be printed on the 7 Day MAR. Since the first choice is ALL Medications, the user will not be allowed to combine this with any other choices. The default choice is "Non-IV Medications only" if:

- 1. The MAR ORDER SELECTION DEFAULT parameter was not defined.
- 2. Selection by Ward group.
- 3. Selected by patients and patients are from different wards.

The 7 Day MAR option also allows the user to choose whether to print one of the two sheets, continuous, PRN, or both. The MAR is separated into two sheets. The first sheet is for continuous medications and the second sheet is for One-time and PRN medications. When the 7 Day MAR with orders is run, both sheets will print for each patient, even though the patient might only have one type of order. The user can also print blank MARs and designate which sheets to print. The user can print continuous medication sheets only, PRN sheets only, or both. The blank MARs contain patient demographics, but no order data. Order information can be added manually or with labels.

Each sheet of the 7 Day MAR consists of three parts:

- 1. The top part of each sheet contains the patient demographics.
- 2. The main body of the MAR contains the order information and an area to record the medication administration.
  - a. The order information prints on the left side of the main body, printed in the same format as on labels. Labels can be used to add new orders to this area of the MAR (Labels should <u>never</u> be placed over order information already on the MAR). Renewal dates can be recorded on the top line of each order.
  - b. The right side of the main body is where the actual administration is to be recorded. On the continuous medication sheet, the right side will be divided into seven columns, one for each day of the range of the MAR. Asterisks will print at the bottom of the columns corresponding to the days on which the medication is not to be given (e.g., Orders with a schedule of Q3D would only be given every three days, so asterisks would appear on days the medication should not be given).
- 3. The bottom of the form is designed to duplicate the bottom of the current CMR (VA FORM 10-2970), the back of the current PRN and ONE TIME MED RECORD CMR (VA FORM 10-5568d). The MAR is provided to record other information about the patient and his or her medication(s). It is similar to the bottom of the 24 Hour MAR, but lists more injection sites and does not allow space to list allergies.

For IV orders that have no schedule, \*\*\*\*\*\* will print on the bottom of the column corresponding to the day the order is to expire. On the continuous medication sheet only, there might be additional information about each order under the column marked notes. On the first line, SM will print if the order has been marked as a self-med order. The letters HSM will print if the order is marked as a hospital supplied self-med. On the second line, WS will print if the order is found to be a ward stock item, CS will print if the item is a Controlled Substance and/or NF will print if the order is a non-formulary. If the order is printed in more than one block, the RPH and RN initial line will print on the last block.

The answer to the prompt, "Enter START DATE/TIME for 7 Day MAR:" determines the date range covered by the 7 Day MAR. The stop date is automatically calculated. Entry of <u>time</u> is not required, but if a time is entered with the date, only those orders that expire after the date and time selected will print. If no time is entered, all orders that expire on or after the date selected will print.

Please keep in mind that the MAR is designed to print on stock 8 ½" by 11" paper at 16 pitch (6 lines per inch).

**Note:** It is strongly recommended that this report be queued to print at a later time.

#### **Example: 7 Day MAR Report**

```
Select Reports Menu Option: 7 7 Day MAR
Select the MAR forms: 3// <Enter> Print both Blank and Non-Blank MARS

Select TYPE OF SHEETS TO PRINT: BOTH// <Enter>
Enter START DATE/TIME for 7 day MAR: 090700@1200 (SEP 07, 2000@12:00:00)

Select by GROUP (G), WARD (W), CLINIC (C), or PATIENT (P): PATIENT <Enter>
Select PATIENT: PSJPATIENT1,ONE 000-00-0001 08/18/20 1 EAST
Select another PATIENT: <Enter>
Enter medication type(s): 2,3,6// 1

Select PRINT DEVICE: 0;132 NT/Cache virtual TELNET terminal
```

## **Example: 7 Day MAR Report (continued)**

CONTINUOUS SHEET  SAMPLE HEALTHCARE SYSTEM  Name: PSJPATIENT1,ON.  PID: 000-00-0001 D  Sex: MALE  Allergies: No Allergy Asse	OB: 08/18/ Dx: TESTING	1920 (80 G		t (kg): _ t (cm): _		)	Printed Room	through 0 on 09/20/20 Loc: 1 EAST -Bed: B-12 ed: 05/03/20	00 16:14
Order Start Stop	Times	09/07	09/08	09/09	09/10	09/11	09/12	09/13	notes
SIGNATURE/TITLE	INIT	IN	JECTION S	ITES	ļ	MED/DOSE	OMITTED	REASON	INIT
		VENTRAL GI GLUTEUS MI MID(ANTER: VASTUS LA	LUTEAL EDIUS IOR) THIG FERALIS	(SU 6. UPPE 7. ABDO 8. THIG H 9. BUTT 10. UPPE	B Q)   R ARM   MEN   H   OCK   R BACK				
PSJPATIENT1,ONE	000-0	00-0001 F	Room-Bed:	B-12				VA FORM 1	 0-2970

## **Example: 7 Day MAR Report (continued)**

SAMPI Name PID: Sex:	PSJPAT: 000-00-	CARE SYSTEM	: 08/18; : TESTI	/1920 (80) NG	7 DAY MAI Weight Height	(ka):	(	)	09/07/2000 thm Printed on ( Loc: Room-Bed Admitted: (	09/20/2000 1 EAST : B-12	) 16:14
Order St	tart	Stop					Order	Start	Stop		
l	l								l		
	l							l	l		
DATE	TIME	MEDICAT:	ION/DOSI	E/ROUTE	INIT	]1	REASON		RESULTS	TIME	INIT
					-						
		 			-  -			 			 
		ļ			-						
		 			-	·		 			 
					-						
		 			-						
					-						
					-						
		 			-			 			 
		 			-						ii
					-						
					-						
					-						
		 			-			 			 
		¦			-						ii
					-						
					-						
		İ			- j			j			ii
SIGNA	ATURE/TIT	LE	   INIT 		INJECTIO			   	SIGNATURE/TITLE		INIT
				Indicat							
				/>			(				
				(IM)  1. DELTOID			(SUB Q) UPPER ARM	 			
ļ			İ	2. VENTRAL	GLUTEAL	7.	ABDOMEN	i			
				3. GLUTEUS 4. MID(ANT			THIGH				
			İ	5. VASTUS	LATERALIS	3 10.	UPPER BACK				
				PRN: E=Ef	fective	N=Not	Effective				
PSJPATI	ENT1,ONE		000	0-00-0001	Room-Bed	B-12			VI	A FORM 10-	-5568d

## **Example: 7 Day MAR Report (continued)**

CONTINUOUS SHEET SAMPLE HEALTHCARE SYSTEM Name: PSJPATIENTI,ONE PID: 000-00-0001 DOB: 08/18/1 Sex: MALE Dx: TESTING llergies: No Allergy Assessment		0)		AY MA Weigl Heig	ht. (ko	m): _		(	)	)		P	rinte Ro	d on Loc: om-Be	09/2 1 E		16:
Order Start Stop		Admin Times					09/	09							09/	13 n	otes
9/07  09/07 15:00  09/21/00 24:00(A MPICILLIN CAP ive: 500MG PO QID	9111)	01  09  15  20	* * * * *   * * * * *	****		   		   		   		   		-  -  -		     	
RPH: PI RN						 								-			
9/07   09/07 15:00   09/14/00 16:54(A MPICILLIN 1 GM n 0.9% NACL 100 ML VPB QID ee next label for continuation	9111)	01  09  15  20	* * * * *   * * * * * 	****				-   -   -		-   -   -		-   -   -		-   -   -			
HIS IS AN INPATIENT IV EXAMPLE		   				   		  .		  .		  -  -		  .		   	
RPH: PI RN:						_						_				_	
9/07   09/07 17:00   09/07/00 12:34(A YDROCORTISONE CREAM,TOP ive: 1% 0 QDAILY	d	    17 	  ***** 	****	****	****	****	****	****	****	****	* * * *	****	* * * *	****	***	
RPH: MLV RN	· <del></del>	·   	 	<u>'</u>		 !		 	 I	 	 I	 	 I	 I	 I		
9/07  09/07 17:00  09/07/00 12:50 ( ETHYLPREDNISOLNE INJ ive: 500MG IV Q12H HIS IS AN INPATIENT IV EXAMPLE RPH: MLV R	N:			1		1	1	1			****					1 1	
9/07   09/07 17:00   09/07/00 12:50 ( ETHYLPREDNISOLNE INJ ive: 1000MG IV QDAILY HIS IS AN INPATIENT IV EXAMPLE RPH: MLV R	A9111)	C 17		    **** 		    **** 	    **** 	     **** 	     **** 	    ****	   ****     *	     **** 	     **** 	     ****	     ****	       ****   	
SIGNATURE/TITLE   INIT	1	I					<u> </u>	M	ED/DOS	SE OM	ITTED	<u> </u>	1	REASO	N	INI	т
	I ( 1. D	ndicate IM) ELTOID ENTRAL	RIGHT	(R) L	or LE: (; 6. U: 7. A:	FT (L SUB Q PPER BDOME	)   ARM   N									-	
	4. M  5. V	LUTEUS ID(ANTE ASTUS L : E=Eff	RIOR) '	THIGH IS	9. B	UTTOC PPER	K   BACK									-     -	

## 8.1.2.3. 14 Day MAR [PSJU 14D MAR]

The 14 Day MAR option is a report form that can be used to track the administration of patients' medications.

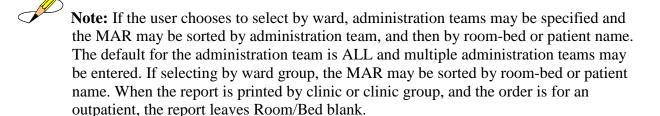
### The 14 Day MAR includes:

- Date/time range covered by the MAR using a four-digit year format
- Institution Name
- Ward/Clinic\*
- Patient demographic data
- Time line
- Information about each order

#### The order information consists of:

- Order date
- Start date
- Stop date
- Schedule type (a letter code next to the administration times)
- Administration times (will be blank if an IV order does not have a schedule)
- Drug name
- Strength (if different from that indicated in drug name)
- Medication route abbreviation
- Schedule
- Verifying pharmacist's and nurse's initials

The MAR is printed by group (**G**), ward (**W**), clinic (**C**), or patient (**P**). When group is selected, a prompt to select by ward group (**W**) or clinic group (**C**) displays. If the user chooses to print by patient, the opportunity to select more than one patient will be given. The system will keep prompting, "Select another PATIENT:". If a caret (^) is entered, the user will return to the report menu. When all patients are entered, press **Enter>** at this prompt to continue.



<sup>\*</sup>For Outpatients receiving Inpatient Medication orders in an appropriate clinic.

When selecting by Ward, Ward Group, Clinic, or Clinic Group, the following prompts are included. All orders for a patient are grouped together by the patient's name, regardless of location.

#### **Select by Ward:**

```
Select by GROUP (G), WARD (W), CLINIC (C), or PATIENT (P): WARD

Include Clinic Orders?
```

Entering **YES** for Clinic Orders prints both ward and clinic orders for patients on a ward. Entering **NO** for Clinic Orders prints only the ward orders.

\_\_\_\_\_\_

#### **Select by Ward Group:**

```
Select by GROUP (G), WARD (W), CLINIC (C), or PATIENT (P): GROUP Select by WARD GROUP (W) or CLINIC GROUP (C): WARD

Include Clinic Orders?
```

Entering **YES** for Clinic Orders prints both ward and clinic orders for patients in a Ward Group. Entering **NO** for Clinic Orders prints only the ward orders for patients in a Ward Group.

\_\_\_\_\_

#### **Select by Clinic:**

```
Select by GROUP (G), WARD (W), CLINIC (C), or PATIENT (P): CLINIC Include Ward Orders?
```

Entering **YES** for Ward Orders prints both clinic and ward orders for patients in a clinic. Entering **NO** for Ward Orders prints only the clinic orders.

\_\_\_\_\_

#### **Select by Clinic Group:**

```
Select by GROUP (G), WARD (W), CLINIC (C), or PATIENT (P): GROUP Select by WARD GROUP (W) or CLINIC GROUP (C): CLINIC Include Ward Orders?
```

Entering **YES** for Ward Orders prints both clinic and ward orders for patients in a Clinic Group. Entering **NO** for Ward Orders prints only the clinic orders for patients in a Clinic Group.

\_\_\_\_\_\_

(This page included for two-sided copying.)

There are six medication choices. The user may select multiple choices of medications to be printed on the 14 Day MAR. Since the first choice is ALL Medications, the user will not be allowed to combine this with any other choices. The default choice is "Non-IV Medications only" if:

- 1. The MAR ORDER SELECTION DEFAULT parameter was not defined.
- 2. Selection by Ward group.
- 3. Selected by patients and patients are from different wards.

The *14 Day MAR* option allows the user to choose whether to print continuous, PRN, or both. The MAR is separated into two sheets. The first sheet is for continuous medications and the second sheet is for One-time and PRN medications. When the 14 Day MAR with orders is run, both sheets will print for each patient, even though the patient might only have one type of order. The user can also print blank MARs and designate which sheets to print. The user can print continuous medication sheets only, PRN sheets only, or both. The blank MARs contain patient demographics, but no order data. Order information can be added manually or with labels.

Each sheet of the MAR consists of three parts:

- 1. The top part of each sheet contains the patient demographics.
- 2. The main body of the MAR contains the order information and an area to record the medication administration.
  - a. The order information prints on the left side of the main body, printed in the same format as on labels. Labels can be used to add new orders to this area of the MAR (Labels should <u>never</u> be placed over order information already on the MAR). Renewal dates can be recorded on the top line of each order.
  - b. The right side of the main body is where the actual administration is to be recorded. On the continuous medication sheet, the right side will be divided into 14 columns, one for each day of the range of the MAR. Asterisks will print at the bottom of the columns corresponding to the days on which the medication is not to be given (e.g., Orders with a schedule of Q3D would only be given every three days, so asterisks would appear on two days out of three).
- 3. The bottom of the MAR is provided to record other information about the patient and his or her medication(s). It is similar to the bottom of the 24-hour MAR, but lists more injection sites.
  - For IV orders that have no schedule, \*\*\*\* will print on the bottom of the column corresponding to the day the order is to expire. On the continuous medication sheet only, there might be additional information about each order under the column marked notes. On the first line, SM will print if the order has been marked as a self-med order. The letters HSM will print if the order is marked as a hospital supplied self-med. On the second line, WS will print if the order is found to be a ward stock item, CS will print if the item is a Controlled Substance and/or NF will print if the order is a non-formulary. If the order is printed in more than one block, the RPH and RN initial line will print on the last block.

The answer to the prompt, "Enter START DATE/TIME for 14 Day MAR:" determines the date range covered by the 14 Day MAR. The stop date is automatically calculated. Entry of time is not required, but if a time is entered with the date, only those orders that expire after the date and time selected will print. If no time is entered, all orders that expire on or after the date selected will print.

Please keep in mind that the MAR is designed to print on stock 8 ½" by 11" paper at 16 pitch (6 lines per inch).



**Note:** It is strongly recommended that this report be queued to print at a later time.

#### **Example: 14 Day MAR Report**

```
Select Reports Menu Option: 14 Day MAR
Select the MAR forms: 3// <Enter> Print both Blank and Non-Blank MARS

Select TYPE OF SHEETS TO PRINT: BOTH// <Enter>

Enter START DATE/TIME for 14 day MAR: 090700@1200 (SEP 07, 2000@12:00:00)

Select by GROUP (G), WARD (W), CLINIC (C), or PATIENT (P): PATIENT <Enter>

Select PATIENT: PSJPATIENT1,ONE 000-00-0001 08/18/20 1 EAST
Select another PATIENT: <Enter>
Enter medication type(s): 2,3,6// 1
Select PRINT DEVICE: 0;132 NT/Cache virtual TELNET terminal
```

## **Example: 14 Day MAR Report (continued)**

CONTINUOUS SHEET SAMPLE HEALTHC? Name: PSJPATII PID: 000-00-0 Sex: MALE Llergies: No Aller	ONT1,ONE ONT1,ONE DOB: 08/I Dx: TEST	L8/1920 FING ADR:	(80)		ht (kg					P ) )	rinte Ro Admi	d on Loc om-Be tted:	09/2 : 1 EA d: B- 05/0	0/200 AST 12 3/200	
rder Start St			08 09	10	11	12	13	14	15	16	17	18	19	20	notes
				-  -  -					   	   				   	
l l							         		     	     	     			     	       
l l				 -  -			       		   	     				     	         
I		-   -   -			     	     	       		     	     	     	     		     	<u></u>       
SIGNATURE/TITI			INJE				 	MI	ED/DO	SE OM	ITTED		REAS	ON	   INIT 
	·  ·		OID TAL GLU EUS MED ANTERIO US LATE	TEAL IUS R) THI RALIS	6. 7. 8. GH 9. 10.	(SUB UPPE ABDO THIG BUTT UPPE	Q) R ARM MEN H OCK R BACK	    				       			       

## **Example: 14 Day MAR Report (continued)**

SAMPI Name PID:	e: PSJPAT	CARE SYSTEM IENT1,ONE -0001 DOB:	08/18/1	W 1920 (80) H		kg):	_ (	)	09/07/2000 t Printed on Loc Room-Be Admitted:	09/20/200 : 1 EAST d: B-12	0 16:11
Allergies: Order St		ergy Assess				Order	Start		Stop		
<sub> </sub>		 							 		
				<u> </u>							
DATE	TIME	MEDICA	ATION/DO	SE/ROUTE	INIT	REAS	SON	 	RESULTS	TIME	INIT
						 				-	
										-	
		 								-	
		 								-	ii
ji		j			j	j		j		-i	ii
										-	
										-	
		 								-	
										-	ii
ji		j			j	İ				-	ii
										-	
										-	
		 								-	
										-	
		j			İ	İ				-	
										-	
		 								-	
										-	
					İ	İ				-	ii
										-	
										-	
SIG	NATURE/T	ITLE	INIT	INJ	ECTION S		 		SIGNATURE/T	ITLE	INIT
				Indicate R	IGHT (R	) or LEFT (	L)				ii
							İ				
				(IM)		(SUB					
				1. DELTOID 2. VENTRAL GL	IITEAI.	6. UPPER 7. ABDOM					
				3. GLUTEUS ME		8. THIGH					
İ				4. MID(ANTERI	OR) THI	GH 9. BUTTO	ck j				
				5. VASTUS LAT							
				PRN: E=Effec	tive l	N=Not Effec	tive				
PSJPATI	ENT1,ONE		000-00	-0001 Room-Be	ed: B-12	2			VA	FORM 10-556	<b>-</b>

## **Example: 14 Day MAR Report (continued)**

CONTINUOUS SHEET SAMPLE HEALTHCARE SYSTEM Name: PSJPATIENT1,ONE PID: 000-00-0001 DOB: 08/18/1920 (Sex: MALE Dx: TESTING Allergies: No Allergy Assessment ADR:	30)				nt (kg			(		) )	Pr	inted Roo	on Loc: n-Bed	09/20 1 EAS : B-1	/2000 ST 2	20/2000 16:11 13:29
	Admin Times	07	08	09	10	11	12	13	14	15	16	17	18	19	20	notes
09/07   09/07 15:00   09/21/00 24:00 (A9111) AMPICILLIN CAP Give: 500MG PO QID	01  09  C 15  20	* * * *   * * * * 	     	     	     	    	     	     	     	     	     	     	     	     	     	         
RPH: PI RN:	_  -	i			i			i	i	i	i	i	i	i	l	İ
09/07   09/07 15:00   09/14/00 16:54 (A9111)	01  09  15  20	* * * *   * * * * 		     	     			     	     ****	* * * *   * * * *	* * * *   * * * *   * * * *   * * * *	   * * * *   * * * *	   * * * *   * * * *	   * * * *   * * * *	****	 
THIS IS AN INPATIENT IV EXAMPLE	     	 	   	   	   		   	   	   	   	   	   	   	   	   	     
RPH: PI RN:									 			 	 	 		 
		  **** 	  ****	    **** 	    **** 	****	  ****	    **** 	    **** 	   **** 	  **** 	    **** 	    **** 	    **** 	    **** 	     
RPH: MLV RN:	_  	 	 	 	 	 	 	 	 	 	 	 	 	 	 	 
09/07 09/07 17:00 09/07/00 12:50 (A9111) METHYLPREDNISOLNE INJ Give: 500MG IV Q12H THIS IS AN INPATIENT IV EXAMPLE RPH: MLV RN:									l .		   ****   ****			  ****  ****		       
1	-! 	<u>-</u>		 I	'  I		 I	'  I	 I		<u>-</u>	'  I	'  I	 I	'  I	'   
09/07   09/07 17:00   09/07/00 12:50 (A9111) METHYLPREDNISOLNE INJ Give: 1000MG IV QDAILY THIS IS AN INPATIENT IV EXAMPLE RPH: MLV RN:		   **** 	****	   * * * * 	   * * * * 	****	****	   * * * * 	   * * * * 	   * * * * 	****	  ****   	  ****   	   * * * * 	   * * * * 	       
SIGNATURE/TITLE   INIT		INJEC	rion :	SITES			 	MED/I	DOSE	OMITT	ED	 	REA	SON	 	INIT
	Indicat (IM) DELTOID VENTRAL GLUTEUS MID(ANT	e RIGH GLUTI MEDIU ERIOR LATER	HT (R EAL JS ) THIO	6. 7. 8. GH 9.	LEFT (SUB UPPE) ABDOI THIGI BUTT(	Q) R ARM MEN H DCK R BACE	   					-				
PSJPATIENT1,ONE 000-00-0									AST P	AGE:	1		VA	FORM	<u>'</u> - 10-29	70

## 8.1.2.4. Action Profile #1 [PSJU AP-1]

The Action Profile #1 [PSJU AP-1] option creates a report form that contains all of the active inpatient medication orders for one or more patients. These patients may be selected by ward group (G), ward (W), or patient (P). If selection by ward is chosen, the administration teams may be specified. The default for the administration team is ALL and multiple administration teams may be entered. If selecting by ward or ward group, the profile may be sorted by patient name or room-bed. Entering a Ward Group of ^OTHER will automatically sort by patient and print a report for Outpatients that are receiving Inpatient Medications and that meet the report parameters. If the user chooses to run this option by patient, the opportunity is given to select as many patients as needed, but only those that have active orders will print.

The Action Profile #1 [PSJU AP-1] option also allows for viewing a list of clinic orders. New clinic orders cannot be created. Clinic orders are displayed separately from non-clinic orders.

There are six medication choices. The user may select multiple choices of medications to be printed on the Action Profile #1 report. Since the first choice is ALL Medications, the user will not be allowed to combine this with any other choices. The default choice is "Non-IV Medications only" if:

- 1. The MAR ORDER SELECTION DEFAULT parameter was not defined.
- 2. Selection by Ward group.
- 3. Selected by patients and patients are from different wards.

The form is printed so the attending provider will have a method of periodically reviewing these active medication orders.

Also on this profile, the provider can renew, discontinue, or not take any action regarding the active orders for each patient. A new order will be required for any new medication prescribed or for any changes in the dosage or directions of an existing order. If no action is taken, a new order is not required.

It is recommended that the action profiles be printed on two-part paper, if possible. Using two-part paper allows a copy to stay on the ward and the other copy to be sent to the pharmacy.

**Note:** This report uses a four-digit year format.

#### **Example: Action Profile #1 Report**

```
Select Reports Menu Option: AP1 Action Profile #1

Select by WARD GROUP (G), WARD (W), or PATIENT (P): Patient <Enter>

Select PATIENT: PSJPATIENT1,ONE 000-00-0001 08/18/20 1 EAST

Select another PATIENT: <Enter>
Enter medication type(s): 2,3,6// 1
...this may take a few minutes...(you should QUEUE this report)...

Select PRINT DEVICE: <Enter> NT/Cache virtual TELNET terminal

Enter RETURN to continue or '^' to exit: <Enter>
```

	FION PROFILE #1	09/11/2000 11:03
(Continuation of	THCARE SYSTEM f VA FORM 10-1158) 	Page: 1
This form is to be used to REVIEW/RI orders for inpatients. Review the accircle one of the following:  R - to RI D - to DI N - to ta	ENEW/CANCEL existing a	ctive medication beside each order der will remain
A new order must be written for any in dosage or directions on an existing	g order.	make any changes
PSJPATIENT1,ONE Ward: 1 1 PID: 000-00-0001 Room-Bed: B-1 DOB: 08/18/1920 (80) Sex: MALE Dx: TESTING CrCL: <not found=""> Allergies: No Allergy Assessment ADR:</not>	EAST  12 Ht(cm): Wt(kg): Admitted:  BSA (m2):	
No. Action Drug	ST Start	Stop Status/Info
A C 1 R D N AMPICILLIN 1 GM in 0.9% NACL 100 ML QID Special Instructions: THIS	C 09/07	09/14 A
2 R D N AMPICILLIN CAP Give: 500MG PO QID	C 09/07	09/21 A
3 R D N HYDROCORTISONE CREAM, TOP Give: 1% TOP QDAILY	C 09/07	09/21 A
4 R D N MULTIVITAMINS 5 ML in 0.9% NACL 1000 ML 20 ml/l		09/12 A
5 R D N PROPRANOLOL 10MG U/D Give: PO QDAILY	C 09/07	09/21 A
Date AND Time	PHYSICIAN'S SIGNATUR	E
MULTIDISCIPLINARY REVIEW (WHEN APPROPRIATE)	PHARMACIST'S SIGNATU	RE
	NURSE'S SIGNATURE	

#### **Example: Action Profile #1 Report (continued)**

ADDITIONAL N	MEDICATION ORDERS:				
	Date AND Time	_	PHYSICIAN'S SIGNATUR	RE	
PSJPATIENT1.	NF:	000-0	0-0001	08/18/1920	

## 8.1.2.5. Action Profile #2 [PSJU AP-2]

The Action Profile #2 [PSJU AP-2] option is similar to the Action Profile #1 option (see previous report) with the added feature that the pharmacist can show only expiring orders, giving in effect, stop order notices (see INpatient Stop Order Notices).

The *Action Profile #2* [PSJU AP-2] option also allows for viewing a list of clinic orders. New clinic orders cannot be created. Clinic orders are displayed separately from non-clinic orders.

The user can run the *Action Profile #2* [PSJU AP-2] option by group (**G**), ward (**W**), clinic (**C**), or patient (**P**). When group is selected, a prompt to select by ward group (**W**) or clinic group (**C**) displays. If this option is run by patient, the opportunity to select as many patients as desired is given, but the user will not get a report if the patient has no <u>active</u> orders.

If the option for a ward or a ward group is chosen, a prompt to choose the ward or ward group for which the user wants to run the option is displayed. The user will then be asked to sort (print) Action Profiles by team (**T**) or treating provider (**P**). If Ward Group of ^OTHER is entered, the user will not be given a sort (print) option; it will automatically sort by treating provider and print a report of Outpatients that are receiving Inpatient Medications and that meet the report parameters.

Start and stop dates will be prompted next. Only those patients with at least one active order that has a stop date between the dates chosen will print. If entered, the start and stop dates must be in the future (**NOW** is acceptable). Time is required only if the current date of **TODAY** or **T** is entered. A future date does not require time to be entered.

At the "Print (A)ll active orders, or (E)xpiring orders only? A//" prompt, the user can choose to print all active orders for the patient(s) selected, or print only orders that will expire within the date range selected for the patient(s) selected.

There are six medication choices. The user may select multiple choices of medications to be printed on the Action Profile #2 report. Since the first choice is ALL Medications, the user will not be allowed to combine this with any other choices.

It is recommended that the action profiles be printed on two-part paper, if possible. Using two-part paper allows a copy to stay on the ward and the other copy to be sent to the pharmacy.



**Note:** This report uses a four-digit year format.

### **Example: Action Profile #2 Report**

```
Select Reports Menu Option: AP2 Action Profile #2

Select by GROUP (G), WARD (W), CLINIC (C), or PATIENT (P): PATIENT <Enter>

Select PATIENT: PSJPATIENT1,ONE 000-00-0001 08/18/20 1 EAST

Select another PATIENT: <Enter>
Enter START date/time: NOW// <Enter> (SEP 11, 2000@11:02)
Enter STOP date/time: SEP 11,2000@11:02// T+7 (SEP 18, 2000)

Print (A)ll active orders, or (E)xpiring orders only? A// <Enter> (ALL)

Enter medication type(s): 2,3,6// 1

Select PRINT DEVICE: <Enter> NT/Cache virtual TELNET terminal
...this may take a few minutes...(you really should QUEUE this report)...
Enter RETURN to continue or '^' to exit: <Enter>
```

## **Example: Action Profile #2 Report (continued)**

	((	SAMPLE HEALTI Continuation of	HCARE SYSTEM VA FORM 10-11		Page: 1
i	A new order must be w n dosage or directions	ritten for any mon an existing	new medication order.		
	SJPATIENT1,ONE PID: 000-00-0001 DOB: 08/18/1920 (80) Sex: MALE Dx: TESTING lergies: No Allergy Ass ADR:	Team: Now Ward: 1 Room-Bed: B-	OT FOUND EAST -12	Ht(cm): Wt(kg): dmitted: 05/03/2	
No	. Action Drug		OT Object	rt Stop Status/	Info
1	AMPICILLIN 1 GM in 0.9% NACL 100 ML Special Instructions	QID	C 09/0	07 09/14 A	
	TAKE NO ACTION	DISCONTINUE	RENEW	COST/DOSE: 1.3	2
2	AMPICILLIN CAP Give: 500MG PO QID		C 09/0	07 09/21 A	
	TAKE NO ACTION	DISCONTINUE	RENEW	COST/DOSE: 0.7	31
3	HYDROCORTISONE CREAM, Give: 1% TOP QDAILY		C 09/0	07 09/21 A	
	TAKE NO ACTION	DISCONTINUE	RENEW	COST/DOSE: 0.8	6 
4	MULTIVITAMINS 5 ML in 0.9% NACL 1000 MI	L 20 ml/hr	C 09/0	07 09/12 A	
	TAKE NO ACTION	DISCONTINUE	RENEW	COST/DOSE: 468	.795
	Date AND	Time	PHYSICIAN'S S	SIGNATURE	
	MULTIDISCIPLINA (WHEN API	ARY REVIEW PROPRIATE)			
	(	,	PHARMACIST'S	SIGNATURE	
			NURSE'S SIGNA	ATURE	
	ADDITIONAL MEDICATION	ORDERS:			
	Date AND	Time	PHYSICIAN'S	SIGNATURE	
	PSJPATIENT1,ONE	000-00-	-0001	08/18/1	920

# 8.1.2.6. AUthorized Absence/Discharge Summary [PSJU DS]

The AUthorized Absence/Discharge Summary option creates a report to allow the user to determine what action to take on a patient's Unit Dose orders if the patient is discharged from the hospital or will leave the hospital for a designated period of time (authorized absence). The form is printed so that the provider can place the active orders of a patient on hold, not take any action on the order, or continue the order upon discharge or absence. If the provider wishes to continue the order upon discharge, then he or she can identify the number of refills, the quantity, and the number of days for the order to remain active. If no action is taken on the order, it will expire or be discontinued.

The user can run the Authorized Absence Discharge Summary by ward group, ward, or by patient. If the user chooses to run this report by patient, the opportunity is given to select as many patients as desired, but only patients with <u>active</u> orders will print.

If the option by ward or ward groups is chosen, the user will be prompted for start and stop date. Entry of these dates is not required, but if a start and stop date is entered, a discharge summary will print only for those patients that have at least one order that will be active between those dates. If the user does not enter a start date, all patients with active orders will print (for the ward or ward group chosen). If a clinic visit has been scheduled, the date will print. If more than one has been scheduled, only the first one will print. It is recommended that this report be queued to print when user demand for the system is low.

For co-payment purposes, information related to the patient's service connection is shown on the first page of the form (for each patient). If the patient is a service-connected less than 50% veteran, the provider is given the opportunity to mark each non-supply item order as either SERVICE CONNECTED (SC) or NON-SERVICE CONNECTED (NSC).



**Note:** This report uses a four-digit year format.

#### **Example: Authorized Absence/Discharge Summary Report**

```
Select Reports Menu Option: AUthorized Absence/Discharge Summary

Print BLANK Authorized Absence/Discharge Summary forms? NO// <Enter>

Select by WARD GROUP (G), WARD (W), or PATIENT (P): Patient <Enter>

Select PATIENT: PSJPATIENT2,TWO 000-00-0002 02/22/42 1 West

Select another PATIENT: <Enter>
...this may take a few minutes...(you should QUEUE this report)...

Select PRINT DEVICE: <Enter> TELNET
```

AUTHORIZED ABSENCE/DISCHARGE ORD: VAMC: REGION 5 (660)	ERS 09/19/2000 12:43
VA FORM: 10-7978M Effective Date:	Page: 1
Instructions to the physician:  A. A prescription blank (VA FORM 10-2577F) must be  1. all class II narcotics  2. any medications marked as 'nonrenewable'  3. any new medications in addition to those es  B. If a medication is not to be continued, mark "TO"  C. To continue a medication, you MUST:  1. enter directions, quantity, and refills  2. sign the order, enter your DEA number, and	used for: ntered on this form. AKE NO ACTION". enter the date AND time.
PATIENT, IN Ward: NHCU PID: 666-00-9999 Room-Bed: * NF * H DOB: 12/31/1962 (49) Sex: MALE Adm. Dx: NEEDS NHCU	t(cm): () t(kg): () itted: 04/08/2003  (m2): PENTAZOCINE, CHOCOLATE,
*** THIS PATIENT HAS NON-VERIFIED OR	DERS. ***
AUTHORIZED ABSENCE <96 HOURS AUTHORIZED AND AUTHORIZED OF DAYS: (NO REFILLS allowed on	
REGULAR DISCHARGE OPT NSC SC	
SC Percent: % Disabilities: NONE STATED	
Next scheduled clinic visit:	
No. Medication	Schedule Cost per Type Dose
1 ACETAMINOPHEN 650 MG SUPP Inpt Dose: 650MG RECTALLY QDAILY	CONTINUOUS 0.088
TAKE NO ACTION (PATIENT WILL NOT RECEIVE MEDICA	ATION)
Outpatient Directions:	
SCNSC Qty: Refills: 0 1 2 3	4 5 6 7 8 9 10 11
Physician's Signature DEA #	Date AND Time
Enter RETURN to continue or '^' to exit:report continue	

10 5050	AUTHORIZED VAM	ABSENCE/D				RDI	ERS						Page	e: 2
VA FORM: 10-7978M PSJPATIENT2,TWO				0-00										
No. Medication							S		dul					per
2 BENZOYL PEROXIDE Inpt Dose: APPLY Special Instruct TAKE NO ACT	E 10% GEL (20 Y SMALL AMOUN tions: TEST	Z) T TOP QDAI	LY				C			ous	;		3.78	3
Outpatient Direct						_ 0.		J21,						
SCNSC			0	1	2	3	4	5	6	7	8	9	10	11
Physician's Sign							Dat	te	AND	Ti	me			
3 RANITIDINE 150MC Inpt Dose: 150MC	G PO BID									OUS	;		0.5	
TAKE NO ACT			ECE	IVE	MED	IC	ATI	(MC						
Outpatient Direct				1									1.0	11
SCNSC	Ora.	Rellis.	U	1	2	3	4	Э	О	,	8	9	10	11
Physician's Sign	nature						Dat	te	AND	Ti	.me			
4 THEO-24 200MG Inpt Dose: 400MC Special Instruct TAKE NO ACT: Outpatient DirectSCNSC	tions: TESTINION (PATIENT	WILL NOT R					ATI(	ON)					0.08	
SCNSC	QLy	Rellis.	U	1	۷	3	4	5	0	,	0	9	10	11
Physician's Sigr														
OTHER MEDICATION	NS:													
5 Medication:														
Outpatient Direc														
SCNSC	Qty:	Refills:	0	1	2	3	4	5	6	7	8	9	10	11
Physician's Sign	nature	DE	A #	:			Dat	te	AND	Ti	me			
6 Medication:														
Outpatient Direc														
_	ctions:													
SCNSC			0	1	2	3	4	5	6	7	8	9	10	11
SCNSC	Qty:	Refills:	0 :A #		2	3			6 AND			9	10	11

AUTHORIZED ABSENCE/DISCHARGE INSTRUCTIONS 09/19/2000 12:43  VAMC: REGION 5 (660)
VA FORM: 10-7978M  Effective Date:
PSJPATIENT2,TWO Ward: 1 West  PID: 000-00-0002 Room-Bed: A-6 Ht(cm): 167.64 (04/21/1999  DOB: 02/22/1942 (58) Team: * NF * Wt(kg): 85.00 (04/21/1999)  Sex: MALE Admitted: 09/16/1999  Dx: TEST PATIENT  Allergies: CARAMEL, CN900, LOMEFLOXACIN, PENTAMIDINE, PENTAZOCINE, CHOCOLATE,  NUTS, STRAWBERRIES, DUST  NV Aller: AMOXICILLIN, AMPICILLIN, TAPE, FISH, FLUPHENAZINE DECANOATE  ADR:
Next scheduled clinic visit:
DIETARY INSTRUCTIONS: (Check One) NO RESTRICTIONS RESTRICTIONS (Specify)
PHYSICAL ACTIVITY LIMITATIONS: (Check One)  NO RESTRICTIONS RESTRICTIONS (Specify)
SPECIAL INSTRUCTIONS: (list print information, handouts, or other instructions pertinent to patient's condition)
DIAGNOSES:
Enter RETURN to continue or '^' to exit: <enter></enter>

VA FORM: 10-7978M Effective Date:	AUTHORIZED ABSENCE/DISCHARGE INSTR VAMC: REGION 5 (660)		
PSJPATIENT2,TWO PID: 000-00-000 DOB: 02/22/1942 Sex: MALE Dx: TEST PATIE Allergies: CARAMEI NUTS, S NV Aller: AMOXICI ADR:	Ward: 1 West 02 Room-Bed: A-6 2 (58) Team: * NF * Ad	Ht(cm): 167.64 (04/21/1999) Wt(kg): 85.00 (04/21/1999) mitted: 09/16/1999 , PENTAZOCINE, CHOCOLATE, HENAZINE DECANOATE	
	aled clinic visit:		
	Nurse's Signature	Date AND Time	
	Physician's Signature	Date AND Time	
	>>>> I HAVE RECEIVED AND UNDERSTA	ND <<<<<	
	Patient's Signature	Date And Time	
PSJPATIENT2,TWO	000-00-0002	02/22/1942	

# 8.1.2.7. Extra Units Dispensed Report [PSJU EUDD]

The *Extra Units Dispensed Report* option allows the user to print a report showing the amounts, date dispensed, and the initials of the person who entered the dispensed drug. This can be printed by ward group, ward, or patient. If the user chooses to select by ward, the administration teams may be specified. The default for the administration team is ALL and multiple administration teams may be entered. If selecting by ward or ward group, the profile may be sorted by patient name or room-bed.

#### **Example: Extra Units Dispensed Report**

```
Enter Start Date and Time: T@1000 (SEP 19, 2000@10:00)
Enter Ending Date and Time: T@2400 (SEP 19, 2000@24:00)

Select by WARD GROUP (G), WARD (W), or PATIENT (P): Patient <Enter>
Select PATIENT: PSJPATIENT2,TWO 2-22-42 000000002 YES ACTIVE DUTY

Select another PATIENT: <Enter>
Select output device: 0;80 TELNET

this may take a while...(you should QUEUE the Extra Units Dispensed report)
```

EXTRA UNITS DI				PAGE: 1	
REPORT FROM: 09/19/00 10:0	0 TO: 09	/19/00 24	:00		
	Bed: A-6				
000-00-0002 W	Ward: 1 W	est			
DRUG NAME	UNIT	DATE			
		DISPENSED		BY	
ACETAMINOPHEN 650 MG SUPP	າ	09/19/00	12.54	MT 7	
ACETAMINOPHEN 650 MG SUPP		09/19/00			
	8	09/19/00	12.34	I <sup>V</sup> I V	
	0				
BENZOYL PEROXIDE 10% GEL (20Z)	2	09/19/00	12:58	DМ	
DENZOTE TERONIDE TO GEE (202)	2	03/13/00	12.30		
RANITIDINE 150MG	3	09/19/00	12:54	MV	
	3	09/19/00	12:58	PM	
	6				
TOTAL FOR PSJPATIENT2, TWO	16				
Press Return to continue					

# 8.1.2.8. Free Text Dosage Report [PSJU DOSAGE REPORT]

The *Free Text Dosage Report* option creates a report to track commonly ordered free text dosages over a date range. This report evaluates Unit Dose orders that were active during the specified dates against the DISPENSE DRUG file. If the applicable Possible Dosages or Local Possible Dosages do not match the Dosage Ordered, then this is considered a Free Text Dosage Entry and is contained in this report. This report includes the:

- Dispense Drug
- Free Text Dosage Entry
- Total number of occurrences of each Free Text Dosage Entry
- Number of occurrences by the Provider Name

Each entry in the Free Text Dosage Report consists of at least two lines of display. The first line shows the Dispense Drug name, followed by the drug internal entry number in parentheses. The first line continues with the Free Text Dosage Entry and the total number of occurrences of this entry. The second line shows the name of the Providers that used this Free Text Dosage Entry during the requested date range, and the number of times Providers used this free text dosage. Since all Providers are listed, multiple lines will be displayed.

Unit Dose orders that were active during the specified date range and have free text dosages are included in this report. The user is prompted to enter the "Beginning Date:" and an "Ending Date:" for the report to print. If no value is entered in either of the two prompts, the report will not print. The date range will be listed in the "Period:" section of the report header with the beginning date appearing as the first date and the ending date appearing as the second date.

It is strongly recommended that this report be queued to print at a later time.

### **Example: Free Text Dosage Report**

### **Example: Free Text Dosage Report (continued)**

Inpatient Free Text Dos		Page 1
Period: Sep 29, 2001 Drug Provider:Count	fo Jan 07, 2002 Free Text Entry	Count
A-METHYL-PARA-TYROSINE CAPS,25 (5098) PSJPROVIDER,ONE:1	100MG	1
ACETAMINOPHEN 325MG C.T. (263) PSJPROVIDER,TWO:1	1000MG	1
PSJPROVIDER, THREE: 1 PSJPROVIDER,	100MG FOUR:1	2
PSJPROVIDER, FOUR: 1	100mg	1
PSJPROVIDER, TWO:1	300MG	1
PSJPROVIDER, TWO: 1  PSJPROVIDER, TWO: 1  PSJPROVIDER, TWO: 1	325MG O:4	7
PSJPROVIDER, FIVE: 2	<b>~</b> -	
Press Return to Continue or ^ to Exit	:	

# 8.1.2.9. INpatient Stop Order Notices [PSJ EXP]

The *INpatient Stop Order Notices* option produces a list of patients' medication orders that are about to expire. Action must be taken (using VA FORM 10-1158) if these medications are to be re-ordered.

The next prompt allows the pharmacist to select by group (**G**), ward (**W**), clinic (**C**), or patient (**P**). When group is selected, a prompt to select by ward group (**W**) or clinic group (**C**) displays.

Start and stop dates will be prompted next.

This option will list both Unit Dose orders and IV orders. The user may choose to print All, which is the default, or either the Unit Dose or IV orders

Special Instructions for Unit Dose orders and Other Print Information for IV orders are listed on the report. IV orders are sorted by the Orderable Item of the first additive or solution in the order. The Orderable Item with each additive and solution is displayed along with the strength/volume specified. The schedule type for all IV orders is assumed to be continuous.

If the user chooses to print by ward, the selection to sort by administration teams is displayed. ALL teams, which is the default, multiple teams, or one administration team may be chosen.

#### **Example: Inpatient Stop Order Notices**

```
Select Reports Menu Option: INpatient Stop Order Notices
Select by GROUP (G), WARD (W), CLINIC (C), or PATIENT (P): PATIENT <Enter>
Select PATIENT: PSJPATIENT2,TWO 000-00-0002 02/22/42 1 West
Enter start date: T (SEP 19, 2000)
Enter stop date: T+7 (SEP 26, 2000)
List IV orders, Unit Dose orders, or All orders: ALL// <Enter>
Select PRINT DEVICE: 0;80 TELNET
...this may take a few minutes...
                       ...you really should QUEUE this report, if possible...
Enter RETURN to continue or '^' to exit: <Enter>
AS OF: 09/19/00 13:14
                                                                 Page: 1
                  THE FOLLOWING MEDICATIONS WILL EXPIRE
                FROM 09/19/00 00:01 THROUGH 09/26/00 24:00
         TO CONTINUE MEDICATIONS, PLEASE REORDER ON VA FORM 10-1158.
PSJPATIENT2,TWO
                           Ward: 1 West
   PID: 000-00-0002 Room-Bed: A-6
                                                 Ht(cm): 167.64 (04/21/99)
   DOB: 02/22/42 (58)
                                                 Wt(kg): 85.00 (04/21/99)
   Sex: MALE
                                                Admitted: 09/16/99
    Dx: TEST PATIENT
  CrCL: <Not Found>
                                                BSA (m2): 1.59
Allergies: CARAMEL, CN900, LOMEFLOXACIN, PENTAMIDINE, PENTAZOCINE, CHOCOLATE,
         NUTS, STRAWBERRIES, DUST
NV Aller.: AMOXICILLIN, AMPICILLIN, TAPE, FISH, FLUPHENAZINE DECANOATE
      ADR:
                                       ST Start Stop
Medication
                                                              Provider
  Dosage
              ______
                             C 09/19 09/22/00 18:00 A
AMPICILLIN 1 GM
  in 0.45% NACL 100 ML QID
                                                     PSJPROVIDER, ONE
IV
PENTAMIDINE ISETHIONATE 1 MG C 09/19 09/22/00 18:00 A in 0.45% NACL 1000 ML 8 MG/HR PSJPROVIDER,
                                                     PSJPROVIDER, ONE
 IV 8 MG/HR@1
ACETAMINOPHEN 300/CODEINE 30 TAB C 09/16 09/22/00 22:00 A
Give: 2TABS PO QDAILY
                                                     PSJPROVIDER, ONE
BENZOYL PEROXIDE GEL, TOP
                                     C 09/19 09/22/00 22:00 A
Give: APPLY SMALL AMOUNT TOP QDAILY
                                                     PSJPROVIDER, ONE
    Special Instructions: TEST
RANITIDINE TAB
                                      C 09/18 09/22/00 22:00 A
Give: 150MG PO BID
                                                     PSJPROVIDER, ONE
THEOPHYLLINE CAP, SA
                                     C 09/18 09/22/00 22:00 A
 Give: 400MG PO QID
                                                     PSJPROVIDER, ONE
    Special Instructions: TESTING
                000-00-0002 1 West A-6
PSJPATIENT2, TWO
```

# 8.1.2.10. Medications Due Worksheet [PSJ MDWS]

The *Medications Due Worksheet* option creates a report that lists active medications (Unit Dose and IV) that are due within a selected 24-hour period. The user will be able to select by ward group, ward, or individual patients. If the user chooses to select by ward, the administration teams may be specified. The default for the administration team is ALL and multiple administration teams may be entered. If selecting by ward or ward group, the Medications Due Worksheet may be sorted by administration time, room-bed, or patient name. However, if the user chooses to select by patient, multiple patients can be entered.

**Note:** If you specify ^OTHER as the ward group, it will select orders for outpatients in clinics that allow inpatient medication orders.

For IV orders that have no schedule, the projected administration times will be calculated based on the order's volume, flow rate, and start time. An asterisk (\*) will be printed for the administration times instead of the projected administration times.

If the MAR ORDER SELECTION DEFAULT prompt for the ward parameter is defined, the default will be displayed at the "Enter medication type(s):" prompt.

The default choice is 2 or Non-IV Medications only if:

- 1. The MAR ORDER SELECTION DEFAULT parameter was not defined.
- 2. Selection by Ward group.
- 3. Selected by patients and patients are from different wards.

The PRN medication orders will be printed if the user enters **YES** at the "Would you like to include PRN Medications (Y/N)? NO//" prompt. PRN orders will be listed after all continuous and one-time orders are printed.

### **Example: Medications Due Worksheet**

```
Select Reports Menu Option: MEDications Due Worksheet

Would you like to include PRN Medications (Y/N)? NO// YES

Enter Start Date and Time: T@1000 (SEP 19, 2000@10:00)

Enter Ending Date and Time: T@2400 (SEP 19, 2000@24:00)

Select by WARD GROUP (G), WARD (W), or PATIENT (P): Patient <Enter>

Select PATIENT: PSJPATIENT2,TWO 2-22-42 000000002 YES ACTIVE DUTY

Select another PATIENT: <Enter>
Enter medication type(s): 2// 1
Select output device: 0;80 TELNET
```

### **Example: Medications Due Worksheet (continued)**

```
MEDICATIONS DUE WORKSHEET For: PSJPATIENT2, TWO
                                                          Page: 1
                                                      Report Date: 09/19/00
Report from: 09/19/00 10:00 to: 09/19/00 24:00
Continuous/One time Orders for: ALL MEDS
For date: 09/19/00
                               12:00 09/18 | 09/18 12:00 | 09/22/00 22:00
PSJPATIENT2, TWO
                  A-6
000-00-0002
                                     RANITIDINE TAB
1 West
                                     Give: 150MG PO BID
                                     RN/LPN Init: _
                                     09/18 | 09/18 12:00 | 09/22/00 22:00
                                     THEOPHYLLINE CAP, SA
                                     Give: 400MG PO QID
                                     TESTING
                                     RN/LPN Init:
                                     09/19 | 09/19 12:00 | 09/22/00 18:00
                                     AMPICILLIN 1 GM
                                     0.45% NACL 1000 ML QID
                                     IV QID
                                     RN/LPN Init: _
                               15:00 09/18 | 09/18 12:00 | 09/22/00 22:00
                                     RANITIDINE TAB
                                     Give: 150MG PO BID
                                     RN/LPN Init:
                                     09/18 | 09/18 12:00 | 09/22/00 22:00
                                     THEOPHYLLINE CAP, SA
                                     Give: 400MG PO QID
                                     TESTING
                                     RN/LPN Init: ___
                                20:00 09/18 | 09/18 12:00 | 09/22/00 22:00
                                     RANITIDINE TAB
                                     Give: 150MG PO BID
                                     RN/LPN Init:
                                     09/18 | 09/18 12:00 | 09/22/00 22:00
                                     THEOPHYLLINE CAP, SA
                                     Give: 400MG PO QID
                                     TESTING
                                     RN/LPN Init: _
* Projected admin. times based on order's volume, flow rate, and start time.
Enter RETURN to continue or '^' to exit:
```

# 8.1.2.11. Patient Profile (Extended) [PSJ EXTP]

The *Patient Profile (Extended)* option creates a report to allow the viewing of all the orders on file for a patient. The user can view all of the orders that have not been purged or enter a date to start searching from.

#### **Example: Extended Patient Profile Report**

```
Select Reports Menu Option: PATient Profile (Extended)

Select PATIENT: PSJPATIENT1,ONE 000-00-0001 08/18/20 1 EAST

Date to start searching from (optional): 083101

Select another PATIENT: <Enter>
Show PROFILE only, EXPANDED VIEWS only, or BOTH: PROFILE// BOTH

Show SHORT, LONG, or NO activity log? NO// SHORT

Select PRINT DEVICE: <Enter> DECSERVER
```

```
INPATIENT MEDICATIONS 02/28/02 14:12
               VAMC: ALBANY, NY (500)
Last transferred: ******
  Dx: TESTING
 CrCL: <Not Found>
                                   BSA (m2): __
Allergies: No Allergy Assessment
       - - - - - - - - - - - A C T I V E - -
  1 MULTIVITAMINS 5 ML
                                    C 02/28/02 03/30/02 A
      in 0.9% SODIUM CHLORIDE 1000 ML Q8H
                                    C 02/20/02 03/06/02 A
  2
     BACLOFEN TAB
      Give: 10MG PO QDAILY
        PATIENT SPITS OUT MEDICINE
  3 PREDNISONE TAB
                                    C 02/25/02 03/11/02 A
       Give: 5MG PO TU-TH-SA@09
  4 RESERPINE TAB
                                    C 02/20/02 03/06/02 A
  Give: 1MG PO QDAILY
5 PANCREATIN CAP,ORAL
                                    O 02/21/02 03/23/02 A
       Give: 1 CAPSULE PO ONCE
        ----NON-VERIFIED----
  6 CEFTAZIDIME INJ
       Give: 1 GM IV QDAILY
 Give: 1 ML IV QDAILY
                                     > ****** ****** M
           C 11/02/01 12/07/01 E
  8 CEFAZOLIN 1 GM
in 5% DEXTROSE 1000 ML QID
     zC2TESTDRUG 1 LITER
                                    C 12/14/01 12/21/01 E
      in 5% DEXTROSE 1000 ML QDAILY
Enter RETURN to continue or '^' to exit: <Enter>
```

### **Example: Extended Patient Profile Report (continued)**

```
Patient: PSJPATIENT1.ONE
                                               Status: ACTIVE
                         Order number: 29
*(1) Additives:
                                                 Type: PIGGYBACK
      MULTIVITAMINS 5 ML
 (2) Solutions:
     0.9% SODIUM CHLORIDE 1000 ML
Duration:
(3) Infusion Rate: INFUSE OVER 8 HOURS.
                                         *(4) Start: 02/28/02 13:56
    Med Route: IV *(6) Stop: 03/30/02 24:00
Schedule: QDAILY Last Fill: ******
Admin Times: 09-13-17-21 Quantity: 0
Provider: PSJPROVIDER,ONE [w] Cum. Doses:
Orderable Item: MULTIVITAMINS INJ
(8)
*(10)Orderable Item: MULTIVITAMINS INJ
Instructions: (11) Other Print:
 (12) Remarks:
      Entry By: PSJPROVIDER, ONE
                                             Entry Date: 02/28/02 13:56
ACTIVITY LOG:
# DATE TIME REASON USER
______
1 FEB 28,2002 13:58:30 VERIFY
                                           PSJPHARMACIST, ONE
  Comment: ORDER VERIFIED BY PHARMACIST
Patient: PSJPATIENT1,ONE
                                         Status: ACTIVE
Orderable Item: BACLOFEN TAB
 Instructions:
Dosage Ordered: 10MG
                                          Start: 02/20/02 15:20
Stop: 03/06/02 24:00
     Duration:
    Med Route: ORAL (PO)
Schedule Type: CONTINUOUS
    Schedule: QDAILY
  Admin Times: 1440
     Provider: PSJPROVIDER,ONE [w]
Special Instructions: PATIENT SPITS OUT MEDICINE
                                     Units Units Inactive
U/D Disp'd Ret'd Date
Dispense Drugs
BACLOFEN 10MG TABS 1 0 0
Entry By: PSJPROVIDER, ONE
                                              Entry Date: 02/20/02 15:20
ACTIVITY LOG:
# DATE TIME REASON
                                           USER
______
  (THE ORDERABLE ITEM IS CURRENTLY LISTED AS INACTIVE.)
   Date: 02/20/02 15:20 User: PSJPHARMACIST, ONE
Activity: ORDER ENTERED AS ACTIVE BY PHARMACIST
Patient: PSJPATIENT1,ONE
Orderable Item: PREDNISONE TAB
Patient: PSJPATIENT1,ONE
                                         Status: ACTIVE
 Instructions:
Dosage Ordered: 5MG
                                          Start: 02/25/02 10:58
Stop: 03/11/02 24:00
     Duration:
    Med Route: ORAL (PO)
Schedule Type: CONTINUOUS
     Schedule: TU-TH-SA@09
  Admin Times: 09
     Provider: PSJPROVIDER,ONE [w]
                    Units Units Inactive
U/D Disp'd Ret'd Date
Dispense Drugs
PREDNISONE 5MG TAB
Self Med: NO
Entry By: PSJPROVIDER, ONE
                                               Entry Date: 02/25/02 10:58
ACTIVITY LOG:
# DATE TIME REASON
                                  USER
Date: 02/25/02 10:58 User: PSJPHARMACIST,ONE
Activity: ORDER VERIFIED BY PHARMACIST
```

# 8.1.3. Align Labels (Unit Dose) [PSJU AL]

The *Align Labels (Unit Dose)* option allows the user to align the label stock on a printer so that Unit Dose order information will print within the physical boundaries of the label.

### **Example: Align Labels (Unit Dose)**

# 8.1.4. Label Print/Reprint [PSJU LABEL]

The *Label Print/Reprint* option allows the user to print new unprinted labels and/or reprint the latest label for any order containing a label record. When entering this option, the pharmacist will be informed if there are any unprinted new labels from auto-cancelled orders (i.e., due to ward or service transfers). The pharmacist will be shown a list of wards to choose from if these labels are to be printed at this time. The pharmacist can delete these auto-cancel labels; however, deletion will be for all of the labels.

Next, the pharmacist will be instructed if there are any unprinted new labels. The pharmacist can then decide whether to print them now or later.

The pharmacist can choose to print the labels for a group (**G**), ward (**W**), clinic (**C**), or patient (**P**). When group is selected, a prompt to select by ward group (**W**) or clinic group (**C**) displays. If ward, ward group, clinic, or clinic group is chosen, the label start date will be entered and the labels will print on the specified printer device. When the option to print by individual patient is chosen, an Inpatient Profile will be displayed and the pharmacist can then choose the labels from the displayed Unit Dose and IV orders to be printed on a specified printer.

# 8.1.5. Patients on Specific Drug(s) [PSJ PDV]

The *Patients on Specific Drug(s)* option creates a report that lists patients on specific Orderable Item(s), Dispense Drug(s), or Veterans Affairs (VA) class(es) of drugs. When more than one of these drugs is chosen, the user will have the option to only display patients with orders containing ALL of the selected drugs or classes. The default behavior will be to display patients with orders of ANY of the selected drugs or classes.

This option can be found under the *Supervisor's* menu or may have been added to a locally created pharmacist's menu.

The user will be prompted for the start and stop dates. Orders that are active between these two dates will be listed on the report. The user then has the choice to see only IV orders, Unit Dose orders, or both types of orders. These orders may be sorted by patient name or by the start date of the orders. The user will choose to sort by Orderable Items, Dispense Drug, or VA class of drugs and then choose one or multiple drugs or classes. If a single drug or class is chosen, the orders for that drug or class will be listed. If multiple matches for drugs or classes are designated, the report will only include patients for whom orders are found meeting the designated number of matches to drugs or classes. By using the "Select number of matches" prompt, the user may select how many of the items entered must be on the patient's record in order for the patient to be displayed in the report.

For example: Patient A has an order for ACETAMINOPHEN TAB, patient B has an order for ASPIRIN TAB, and patient C has orders for both. If the user chooses two Orderable Items (ACETAMINOPHEN TAB and ASPIRIN TAB), and enters '1' (default) on the number of matches screen, the orders of all three patients will print. If the user chooses two Orderable Items and enters '2' on the number of matches screen, only patient C's orders will print.

Selecting a parent VA class will function as if the user had selected all of its children classes manually. Users will also be able to select one or more divisions and/or wards, which will limit the results to print only patients from the locations entered. When selecting all divisions and all wards, an additional prompt is shown to allow selection of one pharmacy ward group for selected locations.

#### **Example: Patients on Specific Drug(s) Report**

```
Select MANagement Reports Menu Option: Patients on Specific Drug(s)

Enter start date: T-9 (JAN 30, 2001)

Enter stop date: T (FEB 08, 2001)

List IV orders, Unit Dose orders, or All orders: ALL// <Enter>

Do you wish to sort by (P)atient or (S)tart Date: Patient// <Enter>

List by (O)rderable Item, (D)ispense Drug, or (V)A Class of Drugs: Orderable Item

Select PHARMACY ORDERABLE ITEM NAME: WARFARIN TAB
```

### **Example: Patients on Specific Drug(s) Report (continued)**

```
Dispense Drugs for WARFARIN are:
WARFARIN 10MG U/D
WARFARIN 5MG U/D
WARFARIN 2.5MG U/D
WARFARIN 2MG U/D
WARFARIN 5MG
WARFARIN 7.5MG U/D
WARFARIN 2.5MG
WARFARIN 2MG
WARFARIN 7.5MG
WARFARIN 10MG
Select PHARMACY ORDERABLE ITEM NAME: <Enter>
Select number of matches: 1// <Enter>
Select division: ALL// <Enter>
Select ward: ALL// <Enter>
You may optionally select a ward group...
Select a Ward Group: <Enter>
Select PRINT DEVICE: NT/Cache virtual TELNET terminal
...this may take a few minutes...
...you really should QUEUE this report, if possible... Press RETURN to continue "^" to exit: {\tt <Enter>}
```

02/08/01 PAGE: 1

LISTING OF PATIENTS WITH ORDERS CONTAINING ORDERABLE ITEM(S):

WARFARIN

FROM 01/30/01 00:01 TO 02/08/01 24:00

Start Stop
Patient Order Date Date

PSJPATIENT, ONE WARFARIN TAB 01/30 01/31
000-00-0001 Give: 5MG PO QPM PRN
1 EAST

WARFARIN TAB

Give: 5MG PO QPM PRN

01/30 01/31

### 8.2. IV

All of the IV Output Options are located under the specified menus on the IV Menu option.

# 8.2.1. Label Menu (IV) [PSJI LBLMENU]

The *Label Menu (IV)* option allows the printing or reprinting of labels for all IV orders. All labels will have a unique Bar Code ID. This ID number is comprised for the patient internal entry number (IEN), a "V" as a delimiter, and the label sequetial number for the patient (not the order). Orders suspended for a particular delivery time; however, cannot be printed from here, but must be printed from the suspense functions. This option contains five sub-options.

### **Example: IV Label Menu**

```
Select IV Menu Option: LABel Menu (IV)

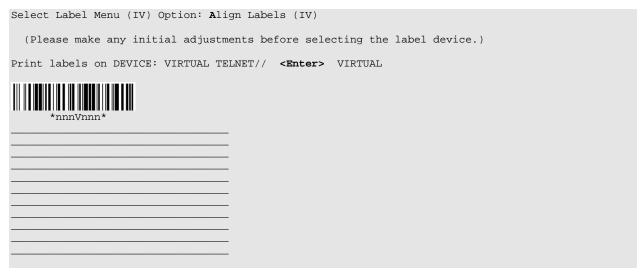
Select Label Menu (IV) Option: ?

Align Labels (IV)
Individual Labels (IV)
Scheduled Labels (IV)
Reprint Scheduled Labels (IV)
Test Control Codes (IV)
```

## 8.2.1.1. Align Labels (IV) [PSJI ALIGNMENT]

The *Align Labels (IV)* option allows the user to align the labels on the Label printer. It will always print three test labels which display a generic Bar Code ID.

### **Example: IV Align Labels**



### **Example: IV Align Labels (continued)**

*nnnVnnn*			
*nnnVnnn* 			
Is the label alignment correct? Yes	s// <b><enter></enter></b> (Yes	3)	

# 8.2.1.2. Individual Labels (IV) [PSJI LBLI]

The *Individual Labels (IV)* option allows the printing of labels for a patient's order. The pharmacist can choose whether or not the labels are to be counted as daily usage. This is often used for On-call orders or those not automatically delivered.

Once an order is selected from the patient profile, all of the printed labels that have not been marked as Completed or Given by BCMA, or have not been Reprinted, Recycled, Cancelled, or Destroyed, display on the order view. The pharmacist can select to print new labels or reprint IV labels.

### **Example: IV Individual Labels**

Patient Informat	cion Apr	19, 20	10@09:05:03	Pag	re:	1 of	1	
BCMA, ONE HUNDREI	O-PATIENT	Ward:	BCMA			A		
PID: 666-33-0	)100 Roc	m-Bed:	14-C	Ht(cm):	(		)	
DOB: 04/07/35	5 (75)			Wt(kg):	(		)	
Sex: FEMALE			Admi	tted: 02/08	3/02			

```
Last transferred: ******
   Dx: SEVERA ANEMIA
Allergies - Verified: STRAWBERRIES
      Non-Verified:
   Adverse Reactions:
 Inpatient Narrative:
Outpatient Narrative:
         Enter ?? for more actions
PU Patient Record Update NO New Order Entry
DA Detailed Allergy/ADR List IN Intervention Menu
VP View Profile
Select Action: View Profile// View Profile
SHORT, LONG, or NO Profile? SHORT// SHORT
### Apr 19, 2010@09:05:31 Page:

BCMA,ONE HUNDRED-PATIENT Ward: BCMA

PID: 666-33-0100 Room-Bed: 14-C Ht(cm):

DOB: 04/07/35 (75)

Sex: FFMALE
                                                                       1 of
                                                                       Α
   Sex: FEMALE
                                                Admitted: 02/08/02
                                        Last transferred: ******
   Dx: SEVERA ANEMIA
  CrCL: <Not Found>
                                                 BSA (m2): _
                              Last fill Type Start Stop Stat Renew
# Additive
          ----- A c t i v e ---
  1 CALCIUM GLUCONATE 5 GM (1) ** N/P ** #0 H 04/19 04/22 A
    MAGNESIUM SULFATE 8 GM (2)
    POTASSIUM CHLORIDE 20 MEQ
    in DEXTROSE 10% IN WATER 1000 ML 150
         Enter ?? for more actions
Enter ?? for more actions
PI Patient Information SO Select Order
PU Patient Record Update NO (New Order Entry)
Select Action: Quit// 1
    Patient: BCMA,ONE HUNDRED-PATIENT
                                                     Status: ACTIVE
                             Order number: 9
                                                       Type: HYPERAL
*(1) Additives:
      CALCIUM GLUCONATE 5 GM 1
       MAGNESIUM SULFATE 8 GM 2
       POTASSIUM CHLORIDE 20 MEQ
*(2) Solutions:
      DEXTROSE 10% IN WATER 1000 ML
                                                      Start: 04/19/10 13:30
          Duration:
                                               *(4)
*(3) Infusion Rate: 150 ml/hr
                                                      Stop: 04/22/10 24:00
*(5) Med Route: IV
                                               *(6)
                                                   Last Fill: ******
*(7)
          Schedule:
     Admin Times:
Provider:
(8)
                                                     Quantity: 0
*(9)
       Provider: PHARMACIST, SEVENTEEN [w]
                                                  Cum. Doses:
(10) Other Print:
 (11) Remarks:
       IV Room: ONE BCMA
       Entry By: PHARMACIST, SEVENTE
                                                  Entry Date: 04/19/10 07:30
Enter RETURN to continue or '^' to exit:
```

#### **Example: IV Individual Labels (Print New Labels)**

```
Individual IV Labels Apr 19, 2010@09:06:27

BCMA,ONE HUNDRED-PATIENT Ward: BCMA

PID: 666-33-0100 Room-Bed: 14-C Ht(cm)
                                                         Page:
                                                                 1 of
                                                                  Α
                                                Ht(cm): _
  DOB: 04/07/35 (75)
                                                  Wt(kg): _
       CALCIUM GLUCONATE 5 GM (1)
                                            C 04/19 04/22 A
       MAGNESIUM SULFATE 8 GM (2)
       POTASSIUM CHLORIDE 20 MEQ
       in DEXTROSE 10% IN WATER 1000 ML 150 ml/
  Enter ?? for more actions
NL Print New Labels
                                    RL Reprint IV Labels
Select Item(s): Quit// NL     Print New Labels
Number of labels to print: 8
Count as daily usage? Yes// (Yes)
```

**Note:** This order needs four bags per day. In this example, printing eight labels will cover two days of usage. The usage count is stored in the order and is part of the calculation for placing the correct additive(s) in the appropriate bag(s).

```
Labels for Day 1

100115V56
[9] 0100 BCMA 04/19/10
BCMA, ONE HUNDRED-PATIENT 14-C

EXTROSE 10% IN WATER 1000 ML
CALCIUM GLUCONATE 5 GM
POTASSIUM CHLORIDE 20 MEQ

EXAMPLE: INTRAVENOUS
150 ml/hr
Fld by: ____Chkd by: ____
1[8]
```

**Note:** Label 1[8] showed only two additives and a solution. The reason for this was CALCIUM GLUCONATE 5 GM was specified for bottle (bag) 1 only. POTASSIUM CHLORIDE 20 MEQ appeared on all of the labels because it supposed to be included in all of the bags.





**Note:** Label 2[8] showed only two additives and a solution. The reason for this was MAGNESIUM SULFATE 8 GM was specified for bottle (bag) 2 only. The POTASSIUM CHLORIDE 20 MEQ appeared on all of the labels because it supposed to be included in all of the bags. CALCIUM GLUCONATE 5 GM was omitted since it was not to be added to the second bag.

```
100115V58
[9] 0100 BCMA 04/19/10
BCMA, ONE HUNDRED-PATIENT 14-C
_____
DEXTROSE 10% IN WATER 1000 ML
POTASSIUM CHLORIDE 20 MEQ
_____
ROUTE: INTRAVENOUS
150 ml/hr
        _Chkd by:_
Fld by:___
3[8]
100115V59
[9] 0100 BCMA 04/19/10
BCMA, ONE HUNDRED-PATIENT 14-C
______
DEXTROSE 10% IN WATER 1000 MI.
POTASSIUM CHLORIDE 20 MEQ
______
ROUTE: INTRAVENOUS
150 ml/hr
Fld by:____
        _Chkd by:_
4[8]
```



**Note:** Label 3[8] and 4[8] show only one additive and a solution. The POTASSIUM CHLORIDE 20 MEQ appeared on the label because it supposed to be included in all of the bags. The CALCIUM GLUCONATE 5 GM and MAGNESIUM SULFATE 8 GM were omitted since they were not specified to be added to the third or fourth bag.

```
100115V61
[9] 0100 BCMA 04/19/10
BCMA, ONE HUNDRED-PATIENT 14-C
_____
DEXTROSE 10% IN WATER 1000 ML
MAGNESIUM SULFATE 8 GM
POTASSIUM CHLORIDE 20 MEQ
_____
ROUTE: INTRAVENOUS
150 ml/hr
Fld by:____Chkd by:__
6[8]
100115V62
[9] 0100 BCMA 04/19/10
BCMA, ONE HUNDRED-PATIENT 14-C
DEXTROSE 10% IN WATER 1000 ML
POTASSIUM CHLORIDE 20 MEQ
_____
ROUTE: INTRAVENOUS
150 ml/hr
Fld by:___
        _Chkd by:__
7[8]
100115V63
[9] 0100 BCMA 04/19/10
BCMA, ONE HUNDRED-PATIENT 14-C
DEXTROSE 10% IN WATER 1000 ML
POTASSIUM CHLORIDE 20 MEQ
_____
ROUTE: INTRAVENOUS
150 ml/hr
Fld by:___
        _Chkd by:__
8[8]
```

### **Example: IV Individual Labels (Reprint IV Labels)**

```
Admitted: 02/08/02
  Sex: FEMALE
  Dx: SEVERA ANEMIA
                              Last transferred: ******
 CrCL: <Not Found>
                                     BSA (m2): _
                      Last fill
 Additive
                                   Type Start Stop Stat Renew
   ----- A c t i v e -----
  1 CALCIUM GLUCONATE 5 GM (1) APR 19 09:07 #8 H 04/19 04/22 A
   MAGNESIUM SULFATE 8 GM (2)
   POTASSIUM CHLORIDE 20 MEQ
   in DEXTROSE 10% IN WATER 1000 ML 150
      ml/hr
       Enter ?? for more actions
PI Patient Information SO Select Order
PU Patient Record Update NO (New Order Entry)
Select Action: Quit// 1
```

```
Patient: BCMA, ONE HUNDRED-PATIENT
                                                  Status: ACTIVE
                           Order number: 9
*(1) Additives:
                                                    Type: HYPERAL
      CALCIUM GLUCONATE 5 GM 1
      MAGNESIUM SULFATE 8 GM 2
      POTASSIUM CHLORIDE 20 MEO
*(2) Solutions:
      DEXTROSE 10% IN WATER 1000 ML
         Duration:
                                                   Start: 04/19/10 13:30
*(3) Infusion Rate: 150 ml/hr
                                            *(6) Stop: 04/22/10 24:00
      Med Route: IV
*(5)
                                                Last Fill: 04/19/10 09:07
*(7)
         Schedule:
                                                 Quantity: 8
(8)
     Admin Times:
*(9)
        Provider: PHARMACIST, SEVENTEEN [w]
                                               Cum. Doses: 8
(10) Other Print:
 (11) Remarks:
       IV Room: ONE BCMA
      Entry By: PHARMACIST, SEVENTE
                                               Entry Date: 04/19/10 07:30
```

```
Apr 19, 2010@09:30:57
Individual IV Labels
                                                     Page:
                                                             1 of
BCMA, ONE HUNDRED-PATIENT
                         Ward: BCMA
                                                             Α
  PID: 666-33-0100
                         Room-Bed: 14-C
                                               Ht(cm):
  DOB: 04/07/35 (75)
                                               Wt(kg):
       CALCIUM GLUCONATE 5 GM (1)
                                          C 04/19 04/22 A
       MAGNESIUM SULFATE 8 GM (2)
       POTASSIUM CHLORIDE 20 MEQ
       in DEXTROSE 10% IN WATER 1000 ML 150 ml/
  ------ Labels available for reprint ------
 1. 100115V56 CALCIUM GLUCONATE 5 GM (1)
               POTASSIUM CHLORIDE 20 MEQ
               DEXTROSE 10% IN WATER 1000 ML
               150 ml/hr
               1[8]
 2. 100115V57
               MAGNESIUM SULFATE 8 GM (2)
               POTASSIUM CHLORIDE 20 MEQ
               DEXTROSE 10% IN WATER 1000 ML
        Enter ?? for more actions
  Print New Labels
                                  RL Reprint IV Labels
Select Item(s): Next Screen// RL Reprint IV Labels
Count as daily usage? Yes// NO (No)
Select from 1 - 8 or <RETURN> to select by BCMA ID: 1
100115V64
[9] 0100 BCMA 04/19/10
BCMA, ONE HUNDRED-PATIENT 14-C
-----
DEXTROSE 10% IN WATER 1000 ML
CALCIUM GLUCONATE 5 GM
POTASSIUM CHLORIDE 20 MEQ
______
ROUTE: INTRAVENOUS
150 ml/hr
Fld by:___
         _Chkd by:_
1[8]
```

**Note:** This label is an exact copy of the one printed in the 'Print New Labels' above for Label 1 with the exception of the barcode ID.

(This page included for two-sided copying.)

# 8.2.1.3. Scheduled Labels (IV) [PSJI LBLS]

The *Scheduled Labels (IV)* option prints labels for a particular scheduled manufacturing time. Usually a Manufacturing List has been run prior to the printing of the labels. If this has been done, the labels will print immediately and in the same order as on the Manufacturing List. The use of this option also causes workload counts in the IV STATS file the first time they are printed. If they are printed a second time (e.g., due to a paper jam), the system knows they have been previously counted and will not count them in workload counts again. However, if the Ward List is re-run, and scheduled labels are printed again, the labels will be counted again in the workload.

This option displays the unique Bar Code ID for each label printed.

### **Example: IV Scheduled Labels**

### **Example: IV Scheduled Labels (continued)**



4[4]

09 Fld by: \_\_\_\_ Chkd by: \_

# 8.2.1.4. Reprint Scheduled Labels (IV) [PSJI LBLR]

The *Reprint Scheduled Labels (IV)* option allows scheduled labels to be reprinted in case of printer problems, or other occurrences, in which a portion of the scheduled labels failed to print. Labels printed with the reprint option will only be counted as usage if they were not counted during the original printing of scheduled labels. Each IV label will contain a unique Bar Code ID printed as the first line of the label.

Once a date has been selected, only manufacturing times for which scheduled labels have been attempted will be displayed for reprinting. The pharmacist is prompted for the patient's name(s) and the order number of the last and next usable labels. If ?? is entered at a prompt for order number, a profile will be displayed showing only orders for that patient which are on the current ward list. If no entry is made for the patient's name and order number on the "NEXT usable label:" prompt, labels will be printed from the "LAST usable label" selected, to the end.



**Note:** The *Ward List (IV)* and *Scheduled Labels (IV)* options <u>MUST</u> be run for the chosen date before the user can use this option.

This option also checks the status of the order. If the order has been documented as Completed or Given by BCMA, the label will not be re-printed.

# 8.2.1.5. Test Control Codes (IV) [PSJI CONTROL CODES]

The *Test Control Codes (IV)* option allows the user to print an IV label for the purpose of verifying the control code definitions. These control code definitions are needed for the Zebra printers and are input by IRM into the TERMINAL TYPE file. An entire label is not printed, just a Bar Code ID and one line of underscores.

#### **Example: Testing Control Codes**

```
Select Label Menu (IV) Option: TESt Control Codes (IV)
Select IV ROOM NAME: <Enter> TST ISC ROOM

You are signed on under the TST ISC ROOM IV ROOM


Current IV LABEL device is: <Enter> ZEBRA 1

Current IV REPORT device is: <Enter> NT TELNET TERMINAL

(Please make any initial adjustments before selecting the label device.)

Print labels on DEVICE: ZEBRA 1// <Enter> Zebra Barcode Printer
```

### **Example: Testing Control Codes (continued)**



Is the label alignment correct? Yes//

# 8.2.2. REPorts (IV) [PSJI REPORTS]

The *REPorts (IV)* option leads to the selection of one of the pre-set reports of the IV module. This option contains five sub-options.

### **Example: IV Reports**

```
Select IV Menu Option: REPorts (IV)

Select REPorts (IV) Option: ?

Active Order List (IV)

INpatient Stop Order Notices

IV Drug Formulary Report (IV)

Patient Profile Report (IV)

Renewal List (IV)
```

# 8.2.2.1. Active Order List (IV) [PSJI ACTIVE]

The Active Order List (IV) creates a report to show all orders that are active at the time that this report is run. This report is similar to the Ward List (IV) option, since the Ward List report also contains all active orders when it is run; however, this report maintains the following attributes:

- Can be run at any time rather than only at a start of coverage time
- Will not affect the calculation of number of labels needed after order entry (Running the *Ward List (IV)* affects the count of labels needed in label prompt, Action (PBS))
- Will contain all types of IV orders (hyperals, admixtures, piggybacks, chemos, and syringes)
- Can be run for specific ward(s)

**Note:** At the "Start at WARD:" or "Stop at WARD:" prompts, the user can enter **^OUTPATIENT** to get reports for Outpatient IVs. The user can enter ward location, synonym, or name of service. The IV module prints this report in alphabetical order. Therefore, the user should carefully select the beginning and ending wards to make sure the beginning ward is alphabetically before the ending ward.

### **Example: IV Active Order List**

```
Select REPorts (IV) Option: Active Order List (IV)
Start at WARD: BEG// ?

Press <RETURN> to start from the first ward
or enter "^Outpatient" for Outpatient IV
or enter any ward.

Start at WARD: BEG// 1 EAST
Stop at WARD: END// ?

Press <RETURN> to stop at the last ward
or enter "^Outpatient" for Outpatient IV
or enter any ward.

Stop at WARD: END// 1 EAST
```

### **Example: IV Active Order List (continued)**

```
Active order list
Printed on: MAR 19,2001 13:51

Patient name Order Stop date Provider

**** Ward: 1 EAST ****

B-12 MVI 10 ML MAR 20,2001 24:00 PSJPROVIDER,ONE

PSJPATIENT1,ONE 0.9% SODIUM CHLORIDE 1000 ML

0001 [64] INFUSE OVER 8 HOURS.
QDAILY (09)

B-12 POTASSIUM CHLORIDE 40 MEQ MAR 26,2001 24:00 PSJPROVIDER,ONE

PSJPATIENT1,ONE 0.9% SODIUM CHLORIDE 1000 ML

0001 [65] 100 ml/hr

Select REPorts (IV) Option:
```

# 8.2.2.2. INpatient Stop Order Notices [PSJ EXP]

The *INpatient Stop Order Notices* option produces a list of patients' medication orders that are about to expire. Action must be taken (using VA FORM 10-1158) if these medications are to be re-ordered.

The next prompt allows the pharmacist to select by group (**G**), ward (**W**), clinic (**C**), or patient (**P**). When group is selected, a prompt to select by ward group (**W**) or clinic group (**C**) displays. If the user chooses to print by ward, the selection to sort by administration teams is displayed. ALL teams (default selection), multiple teams, or one administration team may be chosen.

Start and stop dates will be prompted next.

This option will list both Unit Dose orders and IV orders. The user may choose to print All, which is the default, or either the Unit Dose or IV orders.

Special Instructions for Unit Dose orders and Other Print Information for IV orders are listed on the report. IV orders are sorted by the Orderable Item of the first additive or solution in the order. The Orderable Item with each additive and solution is displayed along with the strength/volume specified. The schedule type for all IV orders is assumed to be continuous.

### **Example: Inpatient Stop Order Notices**

```
Select Reports Menu Option: INpatient Stop Order Notices
Select by GROUP (G), WARD (W), CLINIC (C), or PATIENT (P): PATIENT <Enter>
Select PATIENT: PSJPATIENT2,TWO 000-00-0002 02/22/42 1 West
Enter start date: T (SEP 19, 2000)
Enter stop date: T+7 (SEP 26, 2000)
List IV orders, Unit Dose orders, or All orders: ALL// <Enter>
Select PRINT DEVICE: 0;80 TELNET
...this may take a few minutes...
                       ...you really should QUEUE this report, if possible...
Enter RETURN to continue or '^' to exit: <Enter>
AS OF: 09/19/00 13:14
                                                                 Page: 1
                  THE FOLLOWING MEDICATIONS WILL EXPIRE
               FROM 09/19/00 00:01 THROUGH 09/26/00 24:00
         TO CONTINUE MEDICATIONS, PLEASE REORDER ON VA FORM 10-1158.
PSJPATIENT2,TWO
                           Ward: 1 West
   PID: 000-00-0002 Room-Bed: A-6
                                                 Ht(cm): 167.64 (04/21/99)
   DOB: 02/22/42 (58)
                                                 Wt(kg): 85.00 (04/21/99)
   Sex: MALE
                                                Admitted: 09/16/99
    Dx: TEST PATIENT
  CrCL: <Not Found>
                                                BSA (m2): 1.59
Allergies: CARAMEL, CN900, LOMEFLOXACIN, PENTAMIDINE, PENTAZOCINE, CHOCOLATE,
         NUTS, STRAWBERRIES, DUST
 NV Aller.: AMOXICILLIN, AMPICILLIN, TAPE, FISH, FLUPHENAZINE DECANOATE
      ADR:
                                       ST Start Stop
Medication
                                                              Provider
  Dosage
             _____
                             C 09/19 09/22/00 18:00 A
AMPICILLIN 1 GM
  in 0.45% NACL 100 ML QID
                                                     PSJPROVIDER, ONE
IV QID
PENTAMIDINE ISETHIONATE 1 MG C 09/19 09/22/00 18:00 A in 0.45% NACL 1000 ML 8 MG/HR PSJPROVIDER,
                                                     PSJPROVIDER, ONE
 IV 8 MG/HR@1
ACETAMINOPHEN 300/CODEINE 30 TAB C 09/16 09/22/00 22:00 A
Give: 2 TABS PO QDAILY
                                                     PSJPROVIDER, ONE
BENZOYL PEROXIDE GEL, TOP
                                     C 09/19 09/22/00 22:00 A
Give: APPLY SMALL AMOUNT TOP QDAILY
                                                     PSJPROVIDER, ONE
    Special Instructions: TEST
RANITIDINE TAB
                                      C 09/18 09/22/00 22:00 A
Give: 150MG PO BID
                                                     PSJPROVIDER, ONE
                                     C 09/18 09/22/00 22:00 A
THEOPHYLLINE CAP, SA
 Give: 400MG PO QID
                                                     PSJPROVIDER, ONE
    Special Instructions: TESTING
PSJPATIENT2,TWO 000-00-0002 1 West A-6
```

# 8.2.2.3. IV Drug Formulary Report (IV) [PSJI DRUG FORM]

The *IV Drug Formulary Report (IV)* option creates a report to allow the user to print out all information on any of the defined IV drugs. It is a VA FileMan report; therefore, the user can choose which fields to print.

#### **Example: IV Drug Formulary Report**

```
Select REPorts (IV) Option: IV Drug Formulary Report (IV)
Are you printing drug information from ...
the IV ADDITIVE file or IV SOLUTION file ? ADDITIVE// <Enter> ADDITIVE
SORT BY: PRINT NAME// <Enter>
START WITH PRINT NAME: FIRST// <Enter>
FIRST PRINT FIELD: ??
   Choose from:
   .01 PRINT ....
GENERIC DRUG
           DRUG UNIT
               NUMBER OF DAYS FOR IV ORDER
  3
  USUAL IV SCHEDULE
ADMINISTRATION TIMES
QUICK CODE (multiple)
AVERAGE DRUG COST PER UNIT
ELECTROLYTES (multiple)
SYNONYM (multiple)
DRUG INFORMATION (word-processing)

*STATUS
               INACTIVATION DATE
   13
               CONCENTRATION
   14
                 MESSAGE
               PHARMACY ORDERABLE ITEM
   15
                *PRIMARY DRUG
                USED IN IV FLUID ORDER ENTRY
   17
     TYPE '&' IN FRONT OF FIELD NAME TO GET TOTAL FOR THAT FIELD,
        '!' TO GET COUNT, '+' TO GET TOTAL & COUNT, '#' TO GET MAX & MIN,
         ']' TO FORCE SAVING PRINT TEMPLATE
     TYPE '[TEMPLATE NAME]' IN BRACKETS TO USE AN EXISTING PRINT TEMPLATE
     YOU CAN FOLLOW FIELD NAME WITH ';' AND FORMAT SPECIFICATION(S)
FIRST PRINT FIELD: .01 PRINT NAME
THEN PRINT FIELD: DRUG INFORMATION (word-processing)
THEN PRINT FIELD: <Enter>
DEVICE: VIRTUAL Right Margin: 80// <Enter>
```

```
IV ADDITIVES LIST MAR 19,2001 13:54 PAGE 1
PRINT NAME DRUG INFORMATION

10% DEXTROSE
10% DEXTROSE
5% DEXTROSE
5-FLUOURACIL
50% DEXTROSE
ACETAMINOPHEN
```

### **Example: IV Drug Formulary Report (continued)**

AMPICILLIN	Trade Name: Polycillin-N Omnipen-N Fluid Compatibility: D5W, NS Stability: In NS 8 hrs. at room temp., 72 hrs. refrigerated In D5W 2 hrs. at room temp., 4 hrs. refrigerated Administration: iGM or less in 50ML over 30 minutes Over iGM in 100ML over 60 minutes
AMPICILLIN C2TESTDRUG CEFAMANDOLE	
CEFAZOLIN	

```
IV ADDITIVES LIST
                                              MAR 19,2001 13:54 PAGE 2
PRINT NAME
                               DRUG INFORMATION
CEFOXITIN
CEFTRIAXONE
CEPHAPIRIN
CIMETIDINE
FUROSEMIDE
FUROSEMIDE
GENTAMICIN
GENTAMYCIN
HEPARIN
KCL
MVI
OXACILLIN
PENICILLIN G
POTASSIUM CHLORIDE XXXXXXXXXX
```

# 8.2.2.4. Patient Profile Report (IV) [PSJI PROFILE REPORT]

The *Patient Profile Report (IV)* option will allow a patient profile to be printed. With each profile printed, a view of each order within the profile can also be printed. Additionally, with each view the user can choose to have the activity log and the label log printed.

### **Example: IV Patient Profile Report**

```
Select REPorts (IV) Option: Patient Profile Report (IV)
View each order in the profile? Yes// <Enter> (Yes)
View each activity log in the profile? Yes// <Enter> (Yes)
View the label log in the profile? Yes// <Enter> (Yes)
Select PATIENT: PSJPATIENT1,ONE 000-00-0001 08/18/20 1 EAST
```

### **Example: IV Patient Profile Report (continued)**

```
IV PATIENT PROFILE
                            03/19/01 14:35
                     VAMC: ALBANY (500)
PSJPATIENT1,ONE Ward: 1 EAST PID: 000-00-0001 Room-Bed: B-12
                                       Ht(cm): ____(___
   DOB: 08/18/20 (80)
                                        Wt(kg):
                                      Admitted: 05/03/00
  Sex: MALE
   Dx: TESTING
  CrCL: <Not Found>
                                      BSA (m2): _
Pharmacy Narrative:
Allergies: No Allergy Assessment
    ADR:
                                   Type Start Stop Stat
 Additive
                          Last fill
in 0.9% SODIUM CHLORIDE 1000 ML 100
   ml/hr
                         MAR 19 12:06 #4 P 03/19 03/20 A
2 MVI 10 ML
  in 0.9% SODIUM CHLORIDE 1000 ML 125 ml/hr
                          ** N/P ** #0 A 02/15 02/22 H
 CEFAMANDOLE 1 GM
  in 0.9% SODIUM CHLORIDE 100 ML QID ON CALL
Give: 100MG/2ML PO QDAILY
 TIMOLOL SOLN, OPH
                          ** N/P ** #0 P
                                             Give: OU Q12H
       ----- Not Active -----
6 MVI 5 ML
                          MAR 15 12:47 #3 P 03/15 03/16 E
  in 0.9% SODIUM CHLORIDE 500 ML QDAILY
                          MAR 15 12:40 #1 P 03/15 03/15 D
 MVI 10 ML
  in NORMAL SALINE 1000 ML QDAILY
                          ** N/P ** #0 C 03/02 03/03 E
 C2TESTDRUG 1 LITER
  in 0.9% SODIUM CHLORIDE 100 ML QDAILY
   Patient: PSJPATIENT1,ONE
                                        Status: ACTIVE
*(1) Additives:
                      Order number: 65
                                         Type: ADMIXTURE <DIN>
    POTASSIUM CHLORIDE 40 MEQ
*(2) Solutions:
    0.9% SODIUM CHLORIDE 1000 ML
                                   *(4) Start: 03/19/01 11:30
       Duration:
*(3) Infusion Rate: 100 ml/hr
                                         Stop: 03/26/01 24:00
*(5) Med Route: IV
                                   *(6)
*(7)
       Schedule:
                                     Last Fill: 03/19/01 12:06
(8) Admin Times: *(9) Provider:
                                       Ouantity: 20
      Provider: PSJPROVIDER,ONE [es]
                                    Cum. Doses: 21
(10) Other Print:
(11) Remarks:
     Entry By: PSJPROVIDER, ONE
                                     Entry Date: 03/19/01 11:30
ACTIVITY LOG:
# DATE TIME REASON
                                     USER
______
No activity LOG to report.
```

#### **Example: IV Patient Profile Report (continued)**

LABEL LOG:						
#	DATE/TIME	ACTION	USER	#LABELS	TRACK	COUNT
==	=========	========	=======================================	:=======	:=========	=====
1	MAR 19,2001@11		PSJPHARMACIST, ONE	20	ORDER ACTION	
2	MAR 19,2001@11	:47:58 DISPENSED	PSJPHARMACIST,ONE	2	INDIVIDUAL	YES
3	MAR 19,2001@11	:50:12 RECYCLED	PSJPHARMACIST, ONE	2		
4	MAR 19,2001@12	:05:35 DISPENSED	PSJPHARMACIST,ONE	1	INDIVIDUAL	YES
5	MAR 19,2001@12		PSJPHARMACIST,ONE	20	SCHEDULED	YES
6	MAR 19,2001@13	:45:31 DISPENSED	PSJPHARMACIST, ONE	20	SCHEDULED	NO
Enter RETURN to continue or '^' to exit: ^						
Se	elect REPorts (I	V) Option:				

# 8.2.2.5. Renewal List (IV) [PSJI RNL]

The *Renewal List (IV)* option prints a list of all orders that need to be renewed on the date the user has specified. These orders will expire on the given date if they are not renewed.

The user will enter the beginning date and ending date of the renewal list. For example, if the user wants to know what orders will expire from noon today to noon tomorrow, T@1200 can be entered as the beginning date and T+1@1200 can be entered as the ending date.

**Note:** At the "Start at WARD:" or "Stop at WARD:" prompts, the user can enter ^OUTPATIENT to get reports for Outpatient IVs.

#### **Example: IV Renewal List**

```
Select REPorts (IV) Option: Renewal List (IV)

Enter beginning date: T@0001// <Enter> 3/20@0001 (MAR 20, 2001@00:01)

Enter ending date: T@2400// <Enter> 3/20@2400 (MAR 20, 2001@24:00)

Start at WARD: BEG// 1 EAST

Stop at WARD: END// 1 EAST
```

-----report continues-----

#### **Example: IV Renewal List (continued)**

```
Renewal list from MAR 20,2001 00:01 to MAR 20,2001 24:00

Printed on: MAR 19,2001 14:44

Patient name Order Stop date Provider

**** Ward: 1 EAST ****

B-12 MVI 10 ML MAR 20,2001 24:00 PSJPROVIDER,ONE
PSJPATIENT1,ONE 0.9% SODIUM CHLORIDE 1000 ML

1NFUSE OVER 8 HOURS.
QDAILY (09-)

Select REPorts (IV) Option:
```

# 8.2.3. SUSpense Functions (IV) [PSJI SUSMENU]

The *SUSpense Functions (IV)* menu option will allow the user to choose from the available suspense options within the IV module. This option contains six sub-options.

#### **Example: IV Suspense Functions Menu**

```
Select IV Menu Option: SUSpense Functions (IV)

Select SUSpense Functions (IV) Option: ?

Delete Labels from Suspense (IV)
    Individual Order Suspension (IV)
    Labels from Suspense (IV)
    Manufacturing Record for Suspense (IV)
    Reprint Labels from Suspense (IV)
    Suspense List (IV)
```

# 8.2.3.1. Delete Labels from Suspense (IV) [PSJI SUSLBDEL]

The *Delete Labels from Suspense (IV)* option allows the user to delete labels for orders that have been placed on suspense. The order is not affected by this option, only the labels are deleted.

#### **Example: Delete IV Labels from Suspense**

#### **Example: Delete IV Labels from Suspense (continued)**

```
Patient Name PSJPATIENT1, ONE (1 EAST)
Order Number
                             Order
                                                                    Suspended
                                             4 labels MAR 19,2001 11:30:49
                             MVI 10 ML
                             0.9% SODIUM CHLORIDE 1000 ML
                             INFUSE OVER 8 HOURS.
                             ODAILY (09)
65
                                              20 labels MAR 19,2001 11:31:21
                             POTASSIUM CHLORIDE 40 MEQ
                             0.9% SODIUM CHLORIDE 1000 ML
                             100 ml/hr
Select Order Number: 64
Deleted.
Select SUSpense Functions (IV) Option:
```

# 8.2.3.2. Individual Order Suspension (IV) [PSJI INDIVIDUAL SUSPENSE]

The *Individual Order Suspension (IV)* option allows the user to suspend labels for a specific active order. The user can only suspend ten labels at a time.

These labels will then be available for the IV room to release for doses due within the present coverage interval or for the next coverage interval if the Ward List for that batch has already been run.

#### **Example: IV Individual Order Suspension**

```
Select SUSpense Functions (IV) Option: Individual Order Suspension (IV)
Select PATIENT: PSJPATIENT1, ONE 000-00-0001 08/18/20 1 EAST
Patient Information Mar 19, 2001@14:55:29 Page: 1 of
  PSJPATIENT1,ONE
                          Ward: 1 EAST
                                          Ht(cm): _
                                          Wt(kg):
                                       Admitted: 05/03/00
   Dx: TESTING
                                 Last transferred: ******
Allergies/Reactions: No Allergy Assessment
Adverse Reactions:
Inpatient Narrative:
Outpatient Narrative:
        Enter ?? for more actions
PU Patient Record Update
DA Detailed Allergy/ADR List
                                 NO New Order Entry
                                 IN Intervention Menu
VP View Profile
Select Action: View Profile// <Enter> View Profile
SHORT, LONG, or NO Profile? SHORT// <Enter> SHORT
-----report continues-----
```

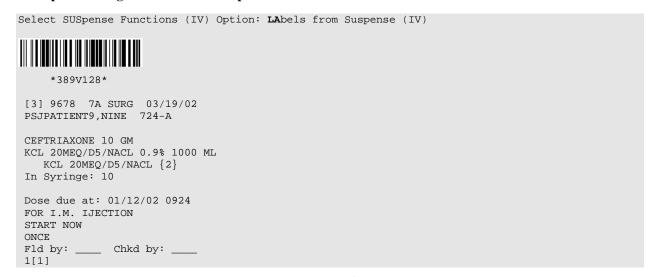
#### **Example: IV Individual Order Suspension (continued)**

IV Profile	Mar 19, 2001@14:55:57 Page: 1 of 1
PSJPATIENT1,ONE	Ward: 1 EAST
PID: 000-00-0001	Room-Bed: B-12 Ht(cm):()
DOB: 08/18/20 (80)	Wt(kg):()
Sex: MALE	Admitted: 05/03/00
Dx: TESTING	Last transferred: *******
CrCL: <not found=""></not>	BSA (m2):
# Additive	Tagt fill Type Chart Chan Chat
# Additive	Last fill Type Start Stop Stat A c t i v e
1 POTASSIUM CHLORIDE 40 ME in 0.9% SODIUM CHLORIDE ml/hr	Q MAR 19 12:06 #2 A 03/19 03/26 A
2 MVI 10 ML in 0.9% SODIUM CHLORIDE	MAR 19 12:06 #4 P 03/19 03/20 A 1000 ML QDAILY Pending2
3 FLUOROURACIL INJ, SOLN	** N/P ** #0
4 TIMOLOL SOLN,OPH Give: OU Q12H	ILY ** N/P ** #0 P **** P
Enter ?? for more	
	SO Select Order
PU Patient Record Update Select Action: Quit// 2	NO (New Order Entry)
Number of labels to suspend	: 2 2 Labels suspended !

# 8.2.3.3. Labels from Suspense (IV) [PSJI SUSLBLS]

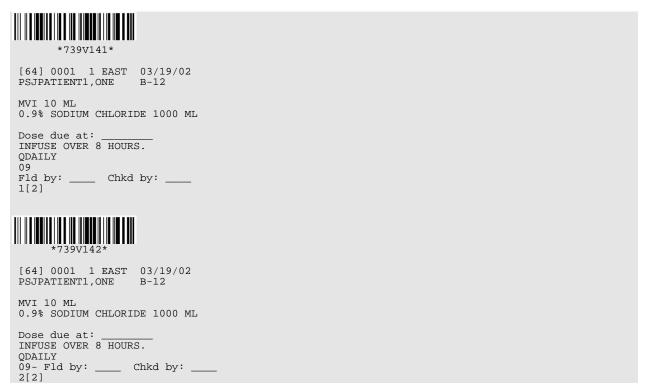
The Labels from Suspense (IV) option prints all labels that have been suspended since the last print of labels from suspense. Once labels have been printed, they are erased from this file and may not be printed again using this option. Use the Reprint Labels from Suspense (IV) option if the labels need to be reprinted.

#### **Example: Printing IV Labels from Suspense**



-----report continues-----

## **Example: Printing IV Labels from Suspense (continued)**



# 8.2.3.4. Manufacturing Record for Suspense (IV) [PSJI SUSMAN]

The *Manufacturing Record for Suspense (IV)* option will compile all orders that are on suspense and print a Manufacturing List similar to the list produced by the *Manufacturing List (IV)* option. If the IV room fills a large number of IV orders from suspense, the user might want to use this Manufacturing Record to help organize this workload.

#### **Example: Manufacturing Record for Suspense**

```
Select SUSpense Functions (IV) Option: MANufacturing Record for Suspense (IV)

MANUFACTURING LIST FROM SUSPENSE
Printed on : MAR 19,2001 15:01

*** PIGGYBACKS ***

MVI 100 ML Total: 4

MVI 10 ML Lot#: ______
in
0.9% SODIUM CHLORIDE 1000 ML Lot#: _____
[64] PSJPATIENT1,ONE (0001) (1 EAST) 1
```

# 8.2.3.5. Reprint Labels from Suspense (IV) [PSJI SUSREP]

The *Reprint Labels from Suspense (IV)* option will allow suspended labels that have been printed to be reprinted (e.g., if IV label printer was off line during initial printing). Each time labels are printed from suspense, they are assigned a batch number. When a batch of labels has to be reprinted, that batch number is entered and the labels reprinted. The default will always be the most recent batch number.

#### **Example: Reprint IV Labels from Suspense**

```
Select SUSpense Functions (IV) Option: REprint Labels from Suspense (IV)
     1) Labels printed on: MAR 19,2002 14:57:26
Reprint batch # 1//
                      Labels printed on MAR 19,2002 14:57:26
      *389V128*
 [3] 9678 7A SURG 03/19/02
PSJPATIENT9, NINE
                     724-A
CEFTRIAXONE 10 GM
KCL 20MEQ/D5/NACL 0.9% 1000 ML
   KCL 20MEQ/D5/NACL {2}
In Syringe: 10
Dose due at: 01/12/02 0924
FOR I.M. IJECTION
 START NOW
 ONCE
Fld by: ___ Chkd by: _
1[1]
      *739V141*
 [64] 0001 1 EAST 03/19/02
PSJPATIENT1, ONE
MVI 100 ML
0.9% SODIUM CHLORIDE 1000 ML
Dose due at:
 INFUSE OVER 8 HOURS.
 QDAILY
 09 Fld by: ___
               _ Chkd by: _
1[2]
```

# 8.2.3.6. Suspense List (IV) [PSJI SUSLIST]

The *Suspense List (IV)* option allows the user to view the future workload of orders that have been placed on suspense (to help plan and organize the IV workload). This list can be viewed on the computer screen, or printed on the report printer device. Multiple printings of this list do not affect the suspense Manufacturing Record or suspense labels.

# **Example: IV Suspense List**

Select SUSpense Functions (IV) Option: SUSpense List (IV)

Suspense list for: MAR 19,200 Patient name	2 15:04 Order		Suspended	
PSJPATIENT1,ONE (1 EAST) 0001 [64]	MVI 10 ML	3 labels CHLORIDE 1000	MAR 19,2002 15:00:35	
PSJPATIENT1,ONE (1 EAST) 0001 [64]	MVI 10 ML 0.9% SODIUM INFUSE OVER QDAILY ()	CHLORIDE 1000	MAR 19,2002 15:01:37 ML	
*739V142*				
[64] 0001 1 EAST 03/19/02 PSJPATIENT1,ONE B-12				
MVI 10 ML 0.9% SODIUM CHLORIDE 1000 ML				
Dose due at: INFUSE OVER 8 HOURS. QDAILY 09				
Fld by: Chkd by:				

(This page included for two-sided copying.)

214

# 9. Inquiries Option

# 9.1. Unit Dose

All of the Inquiries Options are located under the *INQuiries Menu* option on the *Unit Dose Medications* menu.

# 9.1.1. INQuiries Menu [PSJU INQMGR]

The *INQuiries Menu* option allows the user to view information concerning standard schedules and drugs. No information in this option can be edited, so there is no danger of disrupting the Unit Dose Medications module's operation. The *INQuiries Menu* contains the following suboptions:

### **Example: Inquiries Menu**

```
Select Unit Dose Medications Option: INQuiries Menu

Select INQuiries Menu Option: ?

Dispense Drug Look-Up
Standard Schedules
```

# 9.1.2. Dispense Drug Look-Up

[PSJU INQ DRUG]

The *Dispense Drug Look-Up* option allows the pharmacist to see what drugs are in the DRUG file, and any Unit Dose information pertaining to them.

At the "Select DRUG:" prompt, the pharmacist can answer with drug number, quick code, or VA drug class code (for IV, solution print name, or additive print name). Information about the selected drug will be displayed.

#### **Example: Dispense Drug Look-Up**

```
Select Unit Dose Medications Option: INQuiries Menu
Select INQuiries Menu Option: DIspense Drug Look-Up
2 ASPIRIN 325MG CN103 N/F *90-DAY FILL*
3 ASPIRIN 325MG E.C. CN103 *90-DAY FILL*
4 ASPIRIN 325MG E.C. U/D CN103 N/F TAB
5 ASPIRIN 325MG U/D CN103
Press <RETURN> to see more, '^' to exit this list, OR
CHOOSE 1-5: 5 ASPIRIN 325MG U/D CN103
FORMULARY ITEM
A UNIT DOSE DRUG
Select DRUG: ASP
                                                                                        02-18-98
                                                                                                           INPATIENT
  A UNIT DOSE DRUG
   DAY (nD) or DOSE (nL) LIMIT:
              UNIT DOSE MED ROUTE:
         UNIT DOSE SCHEDULE TYPE:
                UNIT DOSE SCHEDULE:
CORRESPONDING OUTPATIENT DRUG:
                        ATC MNEMONIC:
ATC CANISTER: WEST WING
                                                                                12
                                            SOUTH WING
                                                                                12
                                            JUNK ONE
                                            TESSS
                                                                                12
                                             11;PS(57.5,
                                                                                12
                                             13;PS(57.5,
                                             14; PS(57.5,
                                             15;PS(57.5,
                                             16;PS(57.5,
                                             17;PS(57.5,
                                             18;PS(57.5,
                                                                                12
                                             21;PS(57.5,
                                                                                12
                                             22; PS(57.5,
                                                                                12
Select DRUG:
```

# 9.1.2.1. Standard Schedules [PSJU INQ STD SCHD]

It is extremely important for all users to know the method of schedule input. When the user enters a standard schedule, the system will echo back the corresponding Administration times.

At the "Select STANDARD SCHEDULE:" prompt, enter an administration schedule abbreviation to view information pertaining to that schedule. An explanation of the selected schedule will be displayed. To view a list of the available administration schedule abbreviations, enter a question mark (?) at the prompt "Select STANDARD SCHEDULE:".

### **Example: Standard Schedules**

```
Select INQuiries Menu Option: STandard Schedules

Select STANDARD SCHEDULE: q4H 01-05-09-13-17-21

Schedule: Q4H Type: CONTINUOUS
Standard Admin Times: 01-05-09-13-17-21

Select STANDARD SCHEDULE:
```

## 9.2. IV

The *Drug Inquiry (IV)* option is located under the *IV Menu* option.

# 9.2.1. Drug Inquiry (IV) [PSJI DRUG INQUIRY]

By means of the *Drug Inquiry (IV)* option, pharmacists and nurses on the wards will have pertinent information concerning IV additives and solutions at their fingertips. At the "Select PRINT NAME:" prompt, the user can enter the print name, synonym, or quick code. If there is no information in the DRUG INFORMATION field of these files, the following message will be displayed:

#### **Example 1: IV Drug Inquiry with No Information**

```
Drug information on: 5-FLUOURACIL
Last updated: N/A

*** No information on file. ***
```

If there is information, the system displays the date when the drug information was last updated and the drug information on file for the additive or solution chosen. This information originates from a field called DRUG INFORMATION in both the IV ADDITIVES file and the IV SOLUTIONS file. Data entered may include recommended diluent, concentration, rate of administration, stability, compatibility, precautions, cost, or other current drug information.

#### **Example 2: IV Drug Inquiry with Information**

**Note:** Drug Inquiry is allowed during order entry by entering two question marks (??) at the STRENGTH field of the "Select ADDITIVE:" prompt.

(This page included for two-sided copying.)

# 10. CPRS Order Checks – How They Work

In CPRS, Order Checks occur by evaluating a requested order against existing patient data. Most order checks are processed via the CPRS Expert System. A few are processed within the Pharmacy, Allergy Tracking System, and Order Entry packages. Order Checks are a real-time process that occurs during the ordering session and is driven by responses entered by the ordering provider. Order Check messages are displayed interactively in the ordering session.

Order Checks review existing data and current events to produce a relevant message, which is presented to patient caregivers. Order Checks use the CPRS Expert System (OCX namespace), to define logical expressions for this evaluation and message creation. In addition to the expert system, Order Checks have some hard-coded algorithms. For example, the drug-drug interaction order check is made via an entry point in the pharmacy package whereas Renal Functions for Patients Over 65 is defined as a rule in the CPRS Expert System.

# 10.1. Order Check Data Caching

Data caching was recently added to improve the speed of order checks. Before data caching, order checks could be slow because each order check retrieved data from the other VISTA packages—even if the order checks used the same data. With data caching, the first order check in an ordering session retrieves data from other VISTA packages, uses the data to evaluate whether it should display a warning, and then stores the retrieved data in the ^XTMP("OCXCACHE" global for five minutes. The order checks that occur in the next five minutes can use the cached data, if it is the appropriate data, instead of retrieving data from the other packages. After five minutes, the cached data expires, and order checks must retrieve new data from the VISTA packages.

For example, before data caching was implemented, if an order check took 3 seconds to retrieve data from other VISTA packages, and there were 12 order checks, clinicians might wait 36 seconds to sign orders. With data caching, the first order check might take 3 seconds to retrieve the data, but subsequent order checks could use the cache and might take only .03 seconds each. That would be 3.33 seconds compared to 36 seconds. The numbers in this example are for illustration only and do not reflect real system speed. However, data caching should speed up order checks.

To avoid using all available disk space for storing data from order checks, there are several ways to clear the ^XTMP( "OCXCACHE" global. ORMTIME removes data from the global when it runs. The suggested frequency for running ORMTIME is every 30 minutes, but not every site runs it that frequently. Kernel clean up utilities also remove data from the cache when they run, which is usually every 24 hours. If needed, users that have access to the programmer's prompt can manually clear the cache from that prompt by using PURGE^OCXCACHE.

(This page included for two-sided copying.)

# 11. Error Messages

Error Level	Error Message	Reason	Why message is being displayed
System	No Enhanced Order Checks can be performed.	Vendor Database cannot be reached.	The connectivity to the vendor database has gone down. A MailMan message is sent to the G. PSS ORDER CHECKS mail group when the link goes down and when it comes back up.
System	No Enhanced Order Checks can be performed.	The connection to the vendor database has been disabled.	A user has executed the Enable/Disable Vendor Database Link [PSS ENABLE/DISABLE DB LINK] option and disabled the interface.
System	No Enhanced Order Checks can be performed	Vendor database updates are being processed	The vendor database (custom and standard data) is being updated using the DATUP (Data Update) process.
Drug	Enhanced Order Checks cannot be performed for Local or Local Outpatient Drug: <drug name=""></drug>	Drug not matched to NDF	The local drug being ordered/ or on profile has not been matched to NDF.  Matching the drug to a VA Product will eliminate this message.
Drug	Order Checks could not be done for Remote Drug: <drug name="">, please complete a manual check for Drug Interactions and Duplicate Therapy.  Remote order indicator.</drug>		If this error message is displayed, it means that the VA product that the local or remote drug being ordered/or on the local or remote profile does not have a GCNSEQNO or in rare cases, the GCNSEQNO assigned to the VA Product does not match up with a GCNSEQNO in the vendor database.
Drug	Enhanced Order Checks cannot be performed for Orderable Item: <oi name=""></oi>	No active Dispense Drug found	Highly unlikely that this error would be seen. At the time the order check was being performed the orderable item did not have an active dispense drug associated.
Drug	Enhanced Order Checks cannot be performed for Orderable Item: <oi name=""></oi>	No active, marked for IV Fluid Order Entry IV Additive/Solution found	The orderable item associate with an IV Fluid order did not have an active IV Additive/IV Solution marked for IV fluid order entry use at the time the order check was executed. This is another error the user will probably not see.

# 11.1. Error Information

The text in the error message and reason column will be displayed to the user. The type of error is displayed in Column 1.

# There are three levels of error messages:

**System** 

When such an error occurs, no drug interaction or duplicate therapy order checks will be performed. Other order checks that do not use the COTS database (FDB) will still be performed such as allergy/ADRs, duplicate drug (for outpatient only) and new CPRS order checks, etc.

Drug

The second error level is for the drug and no drug interaction/duplicate therapy order checks will be performed for a specific drug. When you are processing an order, you may see a drug level error for a drug that is on the profile. This indicates that a drug interaction or duplicate therapy order check will not be performed for the drug in the order you are processing against this profile drug. Profile drug errors will only be shown once per patient session. So if you process several more orders, you will not see the error again. However, if you exit the option and at some later time reselect this patient to process new orders or take action on any existing orders, you will be shown the profile drug error once again.

If a drug level error occurs on the drug in the order you are processing, no profile drug errors will be displayed. No order checks (duplicate therapy or drug interaction) will occur for the processing drug (prospective drug). The only exception to this is when you are processing an IV order with multiple prospective drugs (i.e. multiple additives).

**Order** 

There is only one type of order level error for Drug Interactions and Duplicate Therapy Order checks that you will see. However, functionally it is treated as a drug level error and will be displayed with other drug level errors. Most of the order level errors that you will see will be generated when dosage order checks are performed.

# 12. Glossary

# **Action Prompts**

There are three types of Inpatient Medications "Action" prompts that occur during order entry: ListMan, Patient/Order, and Hidden action prompts.

# **ListMan Action Prompts**

+ Next Screen

- Previous Screen

UP Up a Line

DN Down a Line

Shift View to Right
Shift View to Left

FS First screen
LS Last Screen
GO Go to Page

RD Re Display Screen

PS Print Screen
PT Print List
SL Search List

Q Quit

ADPL Auto Display (on/off)

# **Patient/Order Action Prompts**

PU Patient Record Updates

DA Detailed Allergy/ADR List

VP View Profile

NO New Orders Entry
IN Intervention Menu
PI Patient Information

SO Select Order DC Discontinue

ED Edit
FL Flag
VF Verify
HD Hold

# **Patient/Order Action Prompts**

(	continued)	RN	Renew

AL Activity Logs

OC On Call

NL Print New IV LabelsRL Reprint IV Labels

RC Recycled IV
DT Destroyed IV
CA Cancelled IV

#### **Hidden Action Prompts**

LBL Label Patient/Report

JP Jump to a Patient

OTH Other Pharmacy Options

MAR MAR Menu

DC Speed Discontinue

RN Speed Renew SF Speed Finish SV Speed Verify

CO Copy

N Mark Not to be Given

I Mark Incomplete
DIN Drug Restr/Guide

DA Display Drug AllergiesOCI Overrides/Interventions

CK Check Interactions

#### **Active Order**

Any order which has not expired or been discontinued. Active orders also include any orders that are on hold or on call.

#### **Activity Reason Log**

The complete list of all activity related to a patient order. The log contains the action taken, the date of the action, and the user who took the action.

#### **Activity Ruler**

The activity ruler provides a visual representation of the relationship between manufacturing times, doses due, and order start times. The intent is to provide the onthe-floor user with a means of tracking activity in the IV room and determining when to call for doses before

the normal delivery. The activity ruler can be enabled or disabled under the *SIte Parameters (IV)* option.

#### **Additive**

A drug that is added to an IV solution for the purpose of parenteral administration. An additive can be an electrolyte, a vitamin or other nutrient, or an antibiotic. Only electrolyte or multivitamin type additives can be entered as IV fluid additives in CPRS.

# ADMINISTRATION SCHEDULE file

File #51.1. This file contains administration schedule names and standard dosage administration times. The name is a common abbreviation for an administration schedule type (e.g., QID, Q4H, PRN). The administration time entered is in military time, with each time separated from the next by a dash, and times listed in ascending order.

# **Administering Teams**

Nursing teams used in the administration of medication to the patients. There can be a number of teams assigned to take care of one ward, with specific rooms and beds assigned to each team.

#### **Admixture**

An admixture is a type of intravenously administered medication comprised of any number of additives (including zero) in one solution. It is given at a specified flow rate; when one bottle or bag is empty, another is hung.

#### **APSP INTERVENTION file**

File #9009032.4. This file is used to enter pharmacy interventions. Interventions in this file are records of occurrences where the pharmacist had to take some sort of action involving a particular prescription or order. A record would record the provider involved, why an intervention was necessary, what action was taken by the pharmacists, etc.

#### **Average Unit Drug Cost**

The total drug cost divided by the total number of units of measurement.

#### **BCMA**

A VistA computer software package named Bar Code Medication Administration. This package validates medications against active orders prior to being administered to the patient.

#### **BSA**

Body Surface Area. The Dubois formula is used to calculate the Body Surface Area using the following formula:

BSA (m<sup>2</sup>) =  $0.20247 \text{ x Height (m)}^{0.725} \text{ x Weight (kg)}^{0.425}$ 

The equation is performed using the most recent patient height and weight values that are entered into the vitals package.

The calculation is not intended to be a replacement for independent clinical judgment.

#### **Calc Start Date**

Calculated Start Date. This is the date that would have been the default Start Date/Time for an order if no duration was received from CPRS. Due to the existence of a duration, the default Start Date/Time of the order becomes the expected first dose.

# **Calc Stop Date**

Calculated Stop Date. This is the date that would have been the default Stop Date/Time for an order if no duration was received from CPRS. Due to the existence of a duration, the default Stop Date/Time of the order becomes the <u>expected first dose</u> plus the duration.

# Chemotherapy

Chemotherapy is the treatment or prevention of cancer with chemical agents. The chemotherapy IV type administration can be a syringe, admixture, or a piggyback. Once the subtype (syringe, piggyback, etc.) is selected, the order entry follows the same procedure as the type that corresponds to the selected subtype (e.g., piggyback type of chemotherapy follows the same entry procedure as regular piggyback IV).

# Chemotherapy "Admixture"

The Chemotherapy "Admixture" IV type follows the same order entry procedure as the regular admixture IV type. This type is in use when the level of toxicity of the chemotherapy drug is high and is to be administered continuously over an extended period of time (e.g., seven days).

# Chemotherapy "Piggyback"

The Chemotherapy "Piggyback" IV type follows the same order entry procedure as the regular piggyback IV type. This type of chemotherapy is in use when the chemotherapy drug does not have time constraints on how fast it must be infused into the patient. These types are normally administered over a 30 - 60 minute interval.

# Chemotherapy "Syringe"

The Chemotherapy "Syringe" IV type follows the same order entry procedure as the regular syringe IV type. Its administration may be continuous or intermittent. The pharmacist selects this type when the level of toxicity of the chemotherapy drug is low and needs to be infused directly into the patient within a short time interval (usually 1-2 minutes).

#### **Child Orders**

One or more Inpatient Medication Orders that are associated within a Complex Order and are linked together using the conjunctions AND and OR to create combinations of dosages, medication routes, administration schedules, and order durations.

#### **CLINIC DEFINITION File**

File #53.46. This file is used in conjunction with Inpatient Medications for Outpatients (IMO) to give the user the ability to define, by clinic, default stop dates, whether to auto-dc IMO orders, and whether to send IMO orders to BCMA.

# **Clinic Group**

A clinic group is a combination of outpatient clinics that have been defined as a group within Inpatient Medications to facilitate processing of orders.

# **Complex Order**

An order that is created from CPRS using the Complex Order dialog and consists of one or more associated Inpatient Medication orders, known as "child" orders. Inpatient Medications receives the parent order number from CPRS and links the child orders together. If an action of FN (Finish), VF (Verify), DC (Discontinue), or RN (Renew) is taken on one child order, the action must be taken on all of the associated child orders. For example:

- If one child order within a Complex Order is made active, all child orders in the Complex Order must be made active.
- If one child order within a Complex Order is discontinued, all child orders in the Complex Order must be discontinued.
- If one child order within a Complex Order is renewed, all child orders in the Complex Order must be renewed.

#### **Continuous IV Order**

Inpatient Medications IV order not having an administration schedule. This includes the following IV types: Hyperals, Admixtures, Non-Intermittent Syringe, and Non-Intermittent Syringe or Admixture Chemotherapy.

# **Continuous Syringe**

A syringe type of IV that is administered continuously to the patient, similar to a hyperal IV type. This type of syringe is commonly used on outpatients and administered automatically by an infusion pump.

# **Coverage Times**

The start and end of coverage period designates administration times covered by a manufacturing run. There must be a coverage period for all IV types: admixtures and primaries, piggybacks, hyperals, syringes, and chemotherapy. For one type, admixtures for example, the user might define two coverage periods; one from 1200 to 0259 and another from 0300 to 1159 (this would mean that the user has two manufacturing times for admixtures).

#### **CPRS**

A VistA computer software package called Computerized Patient Record Systems. CPRS is an application in VistA that allows the user to enter all necessary orders for a patient in different packages from a single application. All pending orders that appear in the Unit Dose and IV modules are initially entered through the CPRS package.

### **CrCL**

Creatinine Clearance. The CrCL value which displays in the pharmacy header is identical to the CrCL value calculated in CPRS. The formula approved by the CPRS Clinical Workgroup is the following:

Modified Cockcroft-Gault equation using Adjusted Body Weight in kg (if ht > 60in)

This calculation is not intended to be a replacement for independent clinical judgment.

# **Critical Drug-Drug Interaction**

One of two types of drug-drug interactions identified by order checks. The other type is a "significant" drug-drug interaction

# **Cumulative Doses**

The number of IV doses actually administered, which equals the total number of bags dispensed less any Recycled, Destroyed, or Cancelled bags.

**DATUP** Data Update (DATUP). Functionality that allows the

Pharmacy Enterprise Customization System (PECS) to send out VA custom and standard commercial-off-theshelf (COTS) vendor database changes to update the production and pre-production centralized MOCHA

databases at Austin and Philadelphia.

**Default Answer** The most common answer, predefined by the system to

save time and keystrokes for the user. The default answer appears before the two slash marks (//) and can

be selected by the user by pressing **Enter**>.

**Dispense Drug**The Dispense Drug name has the strength attached to it

(e.g., Acetaminophen 325 mg). The name alone without

a strength attached is the Orderable Item name.

**Delivery Times** The time(s) when IV orders are delivered to the wards.

**Dosage Ordered** After the user has selected the drug during order entry,

the dosage ordered prompt is displayed.

**DRUG ELECTROLYTES File** File #50.4. This file contains the names of

anions/cations, and their concentration units.

**DRUG File** File #50. This file holds the information related to each

drug that can be used to fill a prescription.

**Duration** The length of time between the Start Date/Time and

Stop Date/Time for an Inpatient Medications order. The default duration for the order can be specified by an ordering clinician in CPRS by using the Complex Dose

tab in the Inpatient Medications ordering dialog.

**Electrolyte** An additive that disassociates into ions (charged

particles) when placed in solution.

**Entry By** The name of the user who entered the Unit Dose or IV

order into the computer.

**Hospital Supplied Self Med**Self med which is to be supplied by the Medical

Center's pharmacy. Hospital supplied self med is only prompted for if the user answers Yes to the SELF MED

prompt during order entry.

**Hyperalimentation (Hyperal)** Long term feeding of a protein-carbohydrate solution.

Electrolytes, fats, trace elements, and vitamins can be

added. Since this solution generally provides all necessary nutrients, it is commonly referred to as Total Parenteral Nutrition (TPN). A hyperal is composed of many additives in two or more solutions. When the labels print, they show the individual electrolytes in the hyperal order.

**Infusion Rate** 

The designated rate of flow of IV fluids into the patient.

INPATIENT USER PARAMETERS file

File #53.45. This file is used to tailor various aspects of the Inpatient Medications package with regards to specific users. This file also contains fields that are used as temporary storage of data during order entry/edit.

INPATIENT WARD PARAMETERS file

File #59.6. This file is used to tailor various aspects of the Inpatient Medications package with regards to specific wards.

**Intermittent Syringe** 

A syringe type of IV that is administered periodically to the patient according to an administration schedule.

**Internal Order Number** 

The number on the top left corner of the label of an IV bag in brackets ([]). This number can be used to speed up the entry of returns and destroyed IV bags.

IV ADDITIVES file

File #52.6. This file contains drugs that are used as additives in the IV room. Data entered includes drug generic name, print name, drug information, synonym(s), dispensing units, cost per unit, days for IV order, usual IV schedule, administration times, electrolytes, and quick code information.

IV CATEGORY file

File #50.2. This file allows the user to create categories of drugs in order to run "tailor-made" IV cost reports for specific user-defined categories of drugs. The user can group drugs into categories.

**IV Duration** 

The duration of an order may be entered in CPRS at the IV DURATION OR TOTAL VOLUME field in the IV Fluids order dialog. The duration may be specified in terms of volume (liters or milliliters), or time (hours or days). Inpatient Medications uses this value to calculate a default stop date/time for the order at the time the order is finished.

#### **IV Label Action**

A prompt, requesting action on an IV label, in the form of "Action ()", where the valid codes are shown in the parentheses. The following codes are valid:

P – Print a specified number of labels now.

B – Bypass any more actions.

S – Suspend a specified number of labels for the IV room to print on demand.

#### IV Room Name

The name identifying an IV distribution area.

#### IV SOLUTIONS file

File #52.7. This file contains drugs that are used as primary solutions in the IV room. The solution must already exist in the DRUG file (#50) to be selected. Data in this file includes: drug generic name, print name, status, drug information, synonym(s), volume, and electrolytes.

#### IV STATS file

File #50.8. This file contains information concerning the IV workload of the pharmacy. This file is updated each time the *COmpile IV Statistics* option is run and the data stored is used as the basis for the AMIS (IV) report.

#### **Label Device**

The device, identified by the user, on which computergenerated labels will be printed.

# **Local Possible Dosages**

Free text dosages that are associated with drugs that do not meet all of the criteria for Possible Dosages.

# LVP

Large Volume Parenteral — Admixture. A solution intended for continuous parenteral infusion, administered as a vehicle for additive(s) or for the pharmacological effect of the solution itself. It is comprised of any number of additives, including zero, in one solution. An LVP runs continuously, with another bag hung when one bottle or bag is empty.

# **Manufacturing Times**

The time(s) that designate(s) the general time when the manufacturing list will be run and IV orders prepared. This field in the *SIte Parameters (IV)* option (IV ROOM file, (#59.5)) is for documentation only and does not affect IV processing.

# MEDICATION ADMINISTERING TEAM file

File #57.7. This file contains wards, the teams used in the administration of medication to that ward, and the rooms/beds assigned to that team.

**MEDICATION INSTRUCTION file** File #51. This file is used by Outpatient Pharmacy and Unit Dose Special Instructions. (Not used by IV Other Print Info.) It contains the medication instruction name, expansion and intended use.

#### **MEDICATION ROUTES file**

File #51.2. This file contains medication route names. The user can enter an abbreviation for each route to be used at their site. The abbreviation will most likely be the Latin abbreviation for the term.

# **Medication Routes/ Abbreviations**

Route by which medication is administered (e.g., oral). The MEDICATION ROUTES file (#51.2) contains the routes and abbreviations, which are selected by each VAMC. The abbreviation cannot be longer than five characters to fit on labels and the MAR. The user can add new routes and abbreviations as appropriate.

# **Non-Formulary Drugs**

The medications that are defined as commercially available drug products not included in the VA National Formulary.

#### Non-VA Meds

Term that encompasses any Over-the-Counter (OTC) medications, Herbal supplements, Veterans Health Administration (VHA) prescribed medications but purchased by the patient at an outside pharmacy, and medications prescribed by providers outside VHA. All Non-VA Meds must be documented in patients' medical records.

#### Non-Verified Orders

Any order that has been entered in the Unit Dose or IV module that has not been verified (made active) by a nurse and/or pharmacist. Ward staff may not verify a non-verified order.

#### **Orderable Item**

An Orderable Item name has no strength attached to it (e.g., Acetaminophen). The name with a strength attached to it is the Dispense Drug name (e.g., Acetaminophen 325mg).

#### **Order Check**

Order checks (drug-allergy/ADR interactions, drugdrug, duplicate drug, and duplicate drug class) are performed when a new medication order is placed through either the CPRS or Inpatient Medications applications. They are also performed when medication orders are renewed, when Orderable Items are edited, or during the finishing process in Inpatient Medications. This functionality will ensure the user is alerted to possible adverse drug reactions and will reduce the possibility of a medication error.

Order Sets

An Order Set is a set of N pre-written orders. (N indicates the number of orders in an Order Set is variable.) Order Sets are used to expedite order a

variable.) Order Sets are used to expedite order entry for drugs that are dispensed to all patients in certain

medical practices and procedures.

Order View Computer option that allows the user to view detailed

information related to one specific order of a patient. The order view provides basic patient information and

identification of the order variables.

Parenteral Introduced by means other than by way of the digestive

track.

Patient Profile A listing of a patient's active and non-active Unit Dose

and IV orders. The patient profile also includes basic patient information, including the patient's name, social security number, date of birth, diagnosis, ward location,

date of admission, reactions, and any pertinent remarks.

PECS Pharmacy Enterprise Customization System. A

Graphical User Interface (GUI) web-based application used to research, update, maintain, and report VA customizations of the commercial-off-the-shelf (COTS) vendor database used to perform Pharmacy order

checks such as drug-drug interactions, duplicate

therapy, and dosing.

**Pending Order** A pending order is one that has been entered by a

provider through CPRS without Pharmacy or Nursing finishing the order. Once Pharmacy or Nursing has

finished and verified the order, it will become active.

**PEPS** Pharmacy Enterprise Product System. A re-engineering

of pharmacy data and its management practices developed to use a commercial off-the-shelf (COTS) drug database, currently First DataBank (FDB) Drug Information Framework (DIF), to provide the latest identification and safety information on medications.

#### **Pharmacist Intervention**

A recommendation provided by a pharmacist through the Inpatient Medications system's Intervention process acknowledging the existence of a critical drug-drug interaction and/or allergy/ADR interaction, and providing justification for its existence. There are two ways an intervention can be created, either via the Intervention Menu, or in response to Order Checks.

#### PHARMACY SYSTEM file

File # 59.7. This file contains data that pertains to the entire Pharmacy system of a medical center, and not to any one site or division.

### **Piggyback**

Small volume parenteral solution for intermittent infusion. A piggyback is comprised of any number of additives, including zero, and one solution; the mixture is made in a small bag. The piggyback is given on a schedule (e.g., Q6H). Once the medication flows in, the piggyback is removed; another is not hung until the administration schedule calls for it.

### **Possible Dosages**

Dosages that have a numeric dosage and numeric dispense units per dose appropriate for administration. For a drug to have possible dosages, it must be a single ingredient product that is matched to the VA PRODUCT file (#50.68). The VA PRODUCT file (#50.68) entry must have a numeric strength and the dosage form/unit combination must be such that a numeric strength combined with the unit can be an appropriate dosage selection.

# **Pre-Exchange Units**

The number of actual units required for this order until the next cart exchange.

# **Primary Solution**

A solution, usually an LVP, administered as a vehicle for additive(s) or for the pharmacological effect of the solution itself. Infusion is generally continuous. An LVP or piggyback has only one solution (primary solution). A hyperal can have one or more solutions.

#### **Print Name**

Drug generic name as it is to appear on pertinent IV output, such as labels and reports. Volume or Strength is not part of the print name.

#### **Print Name{2}**

Field used to record the additives contained in a commercially purchased premixed solution.

**Profile** The patient profile shows a patient's orders. The Long

profile includes all the patient's orders, sorted by status: active, non-verified, pending, and non-active. The Short profile will exclude the patient's discontinued and

expired orders.

**Prompt** A point at which the system questions the user and

waits for a response.

**Provider** Another term for the physician/clinician involved in the

prescription of an IV or Unit Dose order for a patient.

**Provider Override Reason** A reason supplied by a provider through the CPRS

system, acknowledging a critical drug-drug interaction

and/or allergy/ADR interaction and providing

justification for its existence.

**PSJI MGR** The name of the *key* that allows access to the supervisor

functions necessary to run the IV medications software. Usually given to the Inpatient package coordinator.

**PSJI PHARM TECH** The name of the *key* that must be assigned to pharmacy

technicians using the IV module. This key allows the technician to finish IV orders, but not verify them.

**PSJI PURGE** The key that must be assigned to individuals allowed to

purge expired IV orders. This person will most likely be

the IV application coordinator.

**PSJI RNFINISH** The name of the *key* that is given to a user to allow the

finishing of IV orders. This user must also be a holder

of the PSJ RNURSE key.

**PSJI USR1** The primary menu option that may be assigned to

nurses.

**PSJI USR2** The primary menu option that may be assigned to

technicians.

**PSJU MGR** The name of the *primary menu option* and of the *key* 

that must be assigned to the pharmacy package coordinators and supervisors using the Unit Dose

Medications module.

**PSJU PL** The name of the *key* that must be assigned to anyone

using the *Pick List Menu* options.

PSJ PHARM TECH

The name of the *key* that must be assigned to pharmacy technicians using the Unit Dose Medications module.

**PSJ RNFINISH** 

The name of the *key* that is given to a user to allow the finishing of a Unit Dose order. This user must also be a holder of the PSJ RNURSE key.

**PSJ RNURSE** 

The name of the *key* that must be assigned to nurses using the Unit Dose Medications module.

**PSJ RPHARM** 

The name of the *key* that must be assigned to a pharmacist to use the Unit Dose Medications module. If the package coordinator is also a pharmacist he/she must also be given this key.

**Quick Code** 

An abbreviated form of the drug generic name (from one to ten characters) for IV orders. One of the three drug fields on which lookup is done to locate a drug. Print name and synonym are the other two. Use of quick codes will speed up order entry, etc.

**Report Device** 

The device, identified by the user, on which computergenerated reports selected by the user will be printed.

**Schedule** 

The frequency of administration of a medication (e.g., QID, QDAILY, QAM, STAT, Q4H).

**Schedule Type** 

Codes include: **O** - one time (i.e., STAT - only once), **P** - PRN (as needed; no set administration times). **C**-continuous (given continuously for the life of the order; usually with set administration times). **R** - fill on request (used for items that are not automatically put in the cart - but are filled on the nurse's request. These can be multidose items (e.g., eye wash, kept for use by one patient and is filled on request when the supply is exhausted). And **OC** - on call (one time with no specific time to be given, e.g., 1/2 hour before surgery).

**Scheduled IV Order** 

Inpatient Medications IV order having an administration schedule. This includes the following IV Types: IV Piggyback, Intermittent Syringe, IV Piggyback Chemotherapy, and Intermittent Syringe Chemotherapy.

**Self Med**Medication that is to be administered by the patient to

himself.

Standard Schedule Standard medication administration schedules stored in

the ADMINISTRATION SCHEDULE file (#51.1).

**Start Date/Time** The date and time an order is to begin.

Status A - active, E - expired, R - renewed (or reinstated), D -

discontinued,  $\mathbf{H}$  - on hold,  $\mathbf{I}$  - incomplete, or  $\mathbf{N}$  - non-verified,  $\mathbf{U}$  - unreleased,  $\mathbf{P}$  - pending,  $\mathbf{O}$  - on call,  $\mathbf{DE}$  - discontinued edit,  $\mathbf{RE}$  - reinstated,  $\mathbf{DR}$  - discontinued

renewal.

**Stop Date/Time** The date and time an order is to expire.

**Stop Order Notices** A list of patient medications that are about to expire and

may require action.

**Syringe** Type of IV that uses a syringe rather than a bottle or

bag. The method of infusion for a syringe-type IV may

be continuous or intermittent.

**Syringe Size** The syringe size is the capacity or volume of a

particular syringe. The size of a syringe is usually measured in number of cubic centimeters (ccs).

**TPN** Total Parenteral Nutrition. The intravenous

administration of the total nutrient requirements of the patient. The term TPN is also used to mean the solution

compounded to provide those requirements.

**Units per Dose** The number of Units (tablets, capsules, etc.) to be

dispensed as a Dose for an order. Fractional numbers

will be accepted.

VA Drug Class Code A drug classification system used by VA that separates

drugs into different categories based upon their

characteristics. IV cost reports can be run for VA Drug

Class Codes.

**VDL** Virtual Due List. This is a Graphical User Interface

(GUI) application used by the nurses when

administering medications.

**Ward Group** A ward group indicates inpatient nursing units (wards)

that have been defined as a group within Inpatient

Medications to facilitate processing of orders.

WARD GROUP file File #57.5. This file contains the name of the ward

> group, and the wards included in that group. The grouping is necessary for the pick list to be run for

specific carts and ward groups.

**Ward Group Name** A field in the WARD GROUP file (#57.5) used to

assign an arbitrary name to a group of wards for the

pick list and medication cart.

WARD LOCATION file File #42. This file contains all of the facility ward

> locations and their related data, e.g., Operating beds, Bedsection, etc. The wards are created/edited using the

Ward Definition option of the ADT module.

# 13. Index

### 1

14 Day MAR, 168, 169, 17014 Day MAR Report Example, 170

# 2

24 Hour MAR, 155, 156, 163 24 Hour MAR Report Example, 157

# 7

7 Day MAR, 162, 163, 164 7 Day MAR Report Example, 164

# Α

Abbreviated Order Entry, 19, 20

Action Area, 6, 12, 18, 17, 18, 40, 65, 66, 85, 86

Action Profile #1, 174, 176

Action Profile #1 Report Example, 175

Action Profile #2, 176

Action Profile #2 Report Example, 177

Active Order List (IV), 201

Active Order List (IV) Example, 201

Activity Log, 40, 43, 47, 55, 59, 62a, 62b, 87, 98, 104, 113, 118, 119, 121b, 144, 153, 205

Activity Log Example, 55, 104, 105, 106, 150, 151

Activity Ruler, 74, 224

Additive, 68, 69, 93, 98, 111, 112, 115, 116, 117, 118, 119, 123, 146, 186, 202, 215, 217, 225, 229, 231, 233

Administration Schedule, 24, 44, 70, 94

Administration Team, 61, 121, 155, 162, 168, 174, 184, 186, 188, 202

Administration Times, 25, 24, 43, 49, 50, 51, 58, 70, 71, 89, 99, 100, 101, 110, 111, 119, 130, 140, 143, 155, 162, 168, 188, 225, 228, 230, 235

Admixture, 68, 69, 112, 114, 116, 117, 118, 143, 146, 201, 225, 226, 228, 231

Adverse Reaction Tracking (ART) Package, 29, 75

Align Labels (IV), 193

Align Labels (IV) Example, 193

Align Labels (Unit Dose), 192

Align Labels (Unit Dose) Example, 192

Allergy Indicator, 5

Allergy/ADR Example Order Checks, 124i

Asterisk, 39, 42, 43, 74, 85, 89, 144, 188

ATC, 131, 134, 136, 140

Authorized Absence, 179

Authorized Absence/Discharge Summary, 179

Authorized Absence/Discharge Summary Report Example, 179

Auto-Verify, 44, 94, 97

# В

Bar Code ID, 148, 152, 193, 197, 199

Barcode ID – Return and Destroy (IV), 152

Barcode ID – Return and Destroy (IV) Example, 152

BCMA, 1, 22, 23, 40, 44, 71, 85, 94, 151, 194, 199

BCMA Units Per Dose, 22

BCMA Virtual Due List (VDL), 44, 94

# C

```
Change Report/Label Devices (IV), 126
Change to Another IV Room (IV), 127
Check Drug Interactions, 124bb
Chemotherapy, 68, 117, 118, 143, 146, 201, 226, 228
Clinic, 13, 14, 153, 155, 162, 168, 186, 192, 202
CLINIC DEFINITION file, 114, 115, 227
Clinic Group, 13, 14, 153, 155, 162, 168, 176, 186, 192, 202, 227
Clinic Location, 72
Clinic Orders, 124f
Complex Orders, 52
   Active Complex Order, 37
   Non-Verified Complex Order, 36, 81, 82
   Pending Complex Order, 36, 81, 82
Controlled Substance, 130, 164, 169
Coverage Times, 74
CPRS, 1, 13, 25, 23, 28, 39, 44, 47, 56, 58, 59, 71, 72, 85, 94, 98, 106, 111, 113, 123, 225, 228, 233
CPRS Med Order, 24, 71
CPRS Order Checks - How They Work, 219
CPRS Provider Overrides, 23
Critical Drug-Drug Interaction, 229
CWAD Indicator, 6
 D
Default Start Date Calculation, 24, 71, 111, 114, 115, 116
   Default Start Date Calculation = CLOSEST, 24, 71, 114, 115, 116
   Default Start Date Calculation = NEXT, 24, 71, 114, 115, 116
   Default Start Date Calculation = NOW, 19
   Default Start Date Calculation = NOW, 24
   Default Start Date Calculation = NOW, 68
   Default Start Date Calculation = NOW, 68
   Default Start Date Calculation = NOW, 71
   Default Start Date Calculation = NOW, 71
   Default Start Date Calculation = NOW, 114
   Default Start Date Calculation = NOW, 115
   Default Start Date Calculation = NOW, 116
   Default Start Date Calculation = NOW, 176
Default Start Date/Time, 71
Default Stop Date, 18, 19, 67, 71, 126
Default Stop Date/Time, 71
Delete Labels from Suspense (IV), 208
Delete Labels from Suspense (IV) Example, 208
Detailed Allergy/ADR List, 29, 75, 223
Discharge, 179
Discontinue All of a Patient's Orders, 60
Discontinue an Order, 12, 17, 20, 39, 40, 42, 59, 60, 64, 65, 81, 85, 87, 89, 113, 114, 118, 119, 131, 137, 144, 174, 179, 224, 234,
Discontinue an Order Example, 40, 41, 87
Discontinuing a Pending Renewal, 104
Discontinuing Duplicate Inpatient Orders, 124h
Dispense Drug, 19, 20, 21, 22, 23, 43, 44, 46, 47, 58, 69, 93, 95, 98, 111, 123, 130, 192a, 192b, 228, 232
Dispense Drug Look-Up, 215
Dispense Drug Look-Up Example, 216
Dispense Log, 55
Dispense Units Per Dose, 22
DONE Order, 24, 71, 96, 97
Dosage Ordered, 19, 21, 22, 23, 24, 25, 43, 130, 228
Drug File, 19, 58, 111, 215
Drug Inquiry (IV), 217
Drug Inquiry (IV) With Information Example, 217
```

Drug Inquiry (IV) With No Information Example, 217 Drug Name, 130 Drug Prompt, 3, 19, 20, 68, 215 Drug Text Indicator, 20, 69

# Ε

Edit an Order, 42, 89 Edit an Order and Create a New Order Example, 91 Edit an Order Example, 42, 43, 89, 90 Edit Inpatient User Parameters, 125 Edit Patient's Default Stop Date, 126 Enter Units Dispensed, 134 Enter Units Dispensed Report Example, 135 Enter/Edit Allergy/ADR Data, 29, 75 Entering Barcode ID for Returns and Destroyed Medications Example, 152 Entering Returns and Destroyed Medications Example, 149 Error Information, 222 Error Messages, 221 Exiting the Order Process, 124i Expected First Dose, 58, 111 Extra Units Dispensed, 136 Extra Units Dispensed Report, 184 Extra Units Dispensed Report Example, 136, 184

# F

Finish an Order, 44, 56, 58, 94, 106, 111
Finish an Order Example, 57
Finish an Order With a Duration Example, 109
Finish an Order Without a Duration Example, 107
Flag an Order Example, 59, 113
Free Text Dosage, 185
Free Text Dosage Report, 185
Free Text Dosage Report Example, 185, 186

### G

Glossary, 223

#### Н

Header Area, 6
Hidden Actions, 4, 7, 8
History Log, 42, 55, 89, 104
Hold, 3, 12, 17, 29, 47, 48, 60, 61, 64, 65, 98, 106, 118, 130, 134, 144, 179, 224, 236
Hold All of a Patient's Orders, 60
Hold All of a Patient's Orders Example, 60
Hold an Order, 47
Hold an Order Example, 47, 48, 98
Take All of a Patient's Orders Off of Hold Example, 61
Hyperal, 68, 69, 115, 116, 117, 118, 143, 146, 201, 227, 228, 229, 233

Individual Labels (IV), 194 Individual Labels (IV) Example, 194, 196, 196b Individual Order Suspension (IV), 209 Individual Order Suspension (IV) Example, 209 Infusion Rate, 69, 70, 112, 118, 119, 229 Inpatient Duplicate Therapy, 124g

```
Inpatient Medication Orders for Outpatients, 114, 115, 116, 155, 162, 168, 174, 176, 201, 207
Inpatient Order Entry, 11, 12, 17, 19, 20, 58, 63, 64, 65, 68, 81, 111
Inpatient Order Entry Example, 17, 65
Inpatient Profile, 61, 120a, 192
Inpatient Profile Example, 62b, 122
Inpatient Stop Order Notices, 176, 186, 202
Inpatient Stop Order Notices Example, 187, 203
Inpatient User Parameters, 19, 36, 44, 60, 82, 94
Inpatient Ward Parameters, 25, 24, 28, 71, 114, 115, 116, 130
Inquiries Menu, 215
Inquiries Menu Example, 215
Inquiries Option, 215
Intermittent Syringe, 70, 117
Internal Order Number, 148
Intervention, 29, 75, 225
Intervention Menu, 29, 75, 223
   Delete an Intervention Example, 32, 78
   Edit an Intervention Example, 31, 77
   New Intervention Example, 30, 76
   Print an Intervention Example, 19, 80
   View an Intervention Example, 33, 79
Introduction, 1
IRMS, 68
IV Additives, 68, 71, 114, 115, 116, 217, 230
IV Bag, 8, 148, 229
IV Drug Formulary Report (IV), 204
IV Drug Formulary Report (IV) Example, 204
IV Duration, 230
IV Flag, 58, 111
IV Fluid Orders, 112
IV Label Example, 148
IV Label Menu Example, 193
IV Menu, 63, 64, 126, 143, 193, 217
IV Menu Example, 63
IV Order
   Continuous Type, 71
   Intermittent Type, 71
IV Room, 17, 61, 65, 71, 75, 119, 121, 127, 144, 146, 148, 209, 211, 224, 230
IV Solution, 69, 217, 225
IV Stats File, 197
IV Type, 68, 69, 71, 114
 L
Label Log, 104, 119, 205
Label Menu (IV), 193
Label Print/Reprint, 192
Labels from Suspense (IV), 210
Labels from Suspense (IV) Example, 210
Large Volume Parenteral (LVP), 68, 114, 231
List Area, 6
List Manager, 5, 6, 7, 18, 40, 66, 86
Local Possible Dosages, 21, 22, 23, 24, 25, 231
Local Possible Dosages Example, 21
 M
```

Maintenance Options, 125 Maintenance Options - IV, 126 Maintenance Options - Unit Dose, 125 Manufacturing List, 143, 146, 197, 211 Manufacturing List (IV), 146 Manufacturing List Example, 147
Manufacturing Record for Suspense (IV), 211
Manufacturing Record for Suspense (IV) Example, 211
Medication Administration Records (MARs), 1
Medication Routes, 23, 58, 111, 119, 130, 231
Medications Due Worksheet, 188
Medications Due Worksheet Example, 188
Menu Tree
IV Menu Tree, x
Unit Dose Menu Tree, ix
Message Window, 6

### N

Nature of Order, 20, 28, 72 New Order Entry, 19, 68 New IV Order Entry Example, 73 New Unit Dose Order Entry Example, 27, 56 Non-Formulary Status, 21, 43, 44, 47, 58, 69, 93, 95, 98, 111 Non-Standard Schedules, 126 Non-Verified/Pending Orders, 11, 13, 18, 19, 20, 61, 67, 81 Non-Verified/Pending Orders Example, 13 NUMBER OF DAYS UNTIL STOP, 114, 115, 116

# 0

OCXCACHE, 219 On Call, 113 Order Actions, 40, 86 Order check, 234 data caching, 219 OCXCACHE, 219 XTMP, 219 Order Check, 123, 124 Drug-Allergy Interactions, 123, 124 Drug-Drug Interactions, 123 Duplicate Class, 123 Duplicate Drug, 123 Order Check Data Caching, 219 Order Checks, 19, 123 Drug-Allergy Interactions, 19 Drug-Drug Interactions, 19 Duplicate Class, 19 Overrides/Interventions (OCI), 23 Order Entry, 3, 6, 7, 11, 12, 19, 61, 63, 64 Order Lock, 11, 64 Order Options, 11 Order Set, 19, 20, 232 Orderable Item, 19, 20, 21, 23, 24, 25, 43, 44, 46, 47, 58, 69, 70, 93, 95, 98, 111, 126, 130, 186, 192a, 202, 228, 232 Orientation, 3 Other Print Info, 71

#### P

Parenteral, 68, 114, 115, 225, 231, 233
Patient Action, 12, 18, 17, 18, 65, 66
Patient Information, 6, 12, 17, 37, 64, 66, 83, 223
Patient Information Example, 12, 37, 65, 66, 83, 84
Patient Lock, 11, 19, 64, 68
Patient Profile (Extended), 190
Patient Profile (Extended) Report Example, 190

Patient Profile (Unit Dose), 117, 153 Patient Profile (Unit Dose) Example, 153 Patient Profile Report (IV), 117, 205 Patient Profile Report (IV) Example, 205 Patient Profiles, 11, 63 Patient Record Update, 18, 67 Patient Record Update Example, 18, 67 Patients on Specific Drug(s) Report Example, 192a, 192b Pharmacist Intervention, 232 Pharmacy - Edit Clinic Med Orders Start Date/Time, 124cc Pick List, 1, 44, 94, 129, 130, 131, 134, 135, 136, 138, 140, 141, 237 Pick List Menu, 3, 129 Pick List Menu Example, 129 Pick List Report, 129 Pick List Report Example, 131 Piggyback, 68, 69, 70, 115, 117, 118, 143, 146, 201, 226, 228, 233 Possible Dosages, 21, 22, 231, 233 Possible Dosages Example, 21 Pre-Exchange Units Report, 46 Production Options, 143 Profile (IV), 64, 117 Profile Report Example, 119, 120, 207 Priority 6, 14, 15a, 36a Provider, 20, 28, 112, 234 Provider Comments, 23, 24, 71 Provider Override Reason, 233 PSJ RNFINISH Key, 59, 113 PSJ RPHARM Key, 18, 29, 75, 106 PSJI PHARM TECH Key, 106 PSJU PL Key, 3, 126, 129

# Q

Quick Code, 68, 116, 117, 215, 217, 230, 235

#### R

Regular Order Entry, 19, 20 Renew an Order, 49, 99 Active Orders, 49, 99 Complex Orders, 52 Discontinued Orders, 50, 100 Expired Continuous IV Orders, 51, 101 Expired Scheduled IV Orders, 51, 101 Expired Unit Dose Orders, 50, 100 Viewing Renewed Orders, 54 Viewing Renewed Orders, 53 Viewing Renewed Orders, 103 with CPRS Overrides/Pharmacist Interventions, 50 Renewal List (IV), 207 Renewal List (IV) Example, 207 Report Returns, 137 Reporting Medication Returns Example, 137 Reports (IV), 200 Reports (IV) Example, 200 Reports Menu, 153, 154 Reports Menu Example, 154 Reprint Labels from Suspense (IV), 210, 212 Reprint Labels from Suspense (IV) Example, 212 Reprint Pick List, 138 Reprint Pick List Example, 138 Reprint Scheduled Labels (IV), 199

Requested Start Date/Time, 57, 58, 108, 111 Returns and Destroyed Entry (IV), 148 Revision History, i

# S

Sample Drug/Drug Interactions, 124o Sample Therapeutic Order Check Displays, 124s Schedule, 24, 25, 70, 118, 119, 130, 155, 162, 168, 235 Schedule Type, 25, 81, 130, 134, 186, 202, 225, 235 Scheduled Labels (IV), 197, 199 Scheduled Labels (IV) Example, 197 Screen Title, 5, 6 Select Action, 6, 7, 12, 18, 17, 56, 65, 66 Select Allergy, 29, 75 Select Order, 35b, 37, 81, 84, 223 Select Order Example, 38, 39, 84, 85 Self Med, 28 Send Pick List To ATC, 140 Service Connection, 179 Solution, 68, 69, 93, 98, 111, 112, 114, 115, 117, 119, 123, 146, 186, 202, 215, 217, 225, 229, 230, 231, 233, 234, 236 Special Instructions, 23, 24, 186, 202 Speed Actions, 59, 114 Speed Discontinue, 59, 114, 224 Speed Finish, 56, 59, 224 Speed Renew, 59, 224 Speed Verify, 59, 224 Standard Schedule, 216, 236 Standard Schedule Example, 216 Start Date/Time, 24, 40, 43, 71, 87, 114, 115, 116, 129, 130, 131, 192, 236 Stop Date/Time, 18, 24, 40, 42, 43, 55, 56, 67, 71, 72, 87, 89, 114, 115, 116, 126, 129, 130, 236 Strength, 23, 69, 118, 119, 146, 186, 202, 217, 228, 232, 233 Suspense Functions (IV), 208 Suspense Functions (IV) Menu Example, 208 Suspense List (IV), 213 Suspense List (IV) Example, 213 Syringe, 68, 93, 117, 118, 143, 146, 201, 226, 227, 228, 229, 236 Syringe Size, 117

#### Т

Table of Contents, v
Team, 129
Test Control Codes (IV), 199
Test Control Codes (IV) Example, 199, 200
Three levels of error messages, 222
Topic Oriented Section, ix, x
Total Parenteral Nutrition (TPN), 115, 229

# U

Unit Dose Medications, 3, 11, 12, 125, 153, 215 Unit Dose Menu Example, 11 Units Dispensed, 130, 134, 135 Units Needed, 130 Units Per Dose, 22, 23, 24, 25, 130, 131, 140, 233 Update Daily Ward List (IV), 144 Update Daily Ward List Example, 145 Update Pick List, 141

# ٧

VA Class, 192a
VA Drug Class Code, 215
VA FORM 10-1158, 175, 178, 186, 202
VA FORM 10-2970, 163
VA FORM 10-5568d, 163
VDL, 24, 44, 71, 94
Verify a DONE Order (CPRS Med Order) Example, 96, 97
Verify an Order, 44, 94
Verify an Order Example, 45, 46, 95
View Profile, 12, 17, 20, 65, 66, 81, 223
View Profile Example, 20, 81
VISTA, 11, 19, 64, 68, 228
Volume, 68, 69, 93, 112, 115, 117, 118, 186, 188, 202, 230, 233, 236
Change the Volume of a Solution Example, 93

# W

Ward, 14, 61, 121, 129, 153, 155, 174, 176, 184, 186, 188, 192, 202

Ward Group, 13, 14, 61, 121, 129, 130, 131, 140, 153, 155, 162, 168, 174, 176, 179, 184, 186, 188, 192, 202, 236, 237

Ward Group File, 237

Ward Group Sort

^OTHER, 13, 14, 15, 174, 176

Ward List, 63, 74, 143, 144, 146, 197, 209

Ward List (IV), 143, 199, 201

Ward List Report Example, 144

Ward Stock, 130, 164, 169

# X

XTMP, 219