

Clinical Reminders

Patches PXRM*2*15 and TIU*1*246

National TBI/Polytrauma Rehabilitation Dialog

INSTALLATION & SETUP GUIDE

March 2009

Office of Information and Technology Department of Veterans Affairs

Contents

INTRODUCTION	.1
Web Sites	. 2
PRE-INSTALLATION	.3
Required Software	. 3
Estimated Installation Time	
INSTALLATION	.4
1. Retrieve the PXRM*2.0*15 build	. 4
2. Install the build first in a training or test account.	.4
3. Load the distribution	
a. Backup a Transport Global	.4
b. Compare Transport Global to Current System	.4
c. Verify Checksums in Transport Global	
d. Print Transport Global (optional)	. 5
4. Install the build.	. 5
5. Install File Print	6
6. Build File Print	
7. Post-installation routines	6
8. Deletion of init routines	6
SETUP	.7
APPENDIX A: INSTALLATION EXAMPLE1	6
APPENDIX B: REMINDER DIALOG1	8
APPENDIX C: FAQ	22

Introduction

The National Defense and Authorization Act (NDAA) calls for VA Medical Centers to use standardized documentation that outlines the plan of rehabilitation care and community reintegration for patients who have experienced a Traumatic Brain Injury (TBI). To meet the needs of the NDAA, Patient Care Services (PCS) supports the development of a standardized progress note title and associated documentation method for TBI Rehabilitation Care and Community Reintegration for use in the Computerized Patient Record System or in Veterans Health Information Systems & Technology Architecture (VistA) Order Entry/Results Reporting (OE/RR).

Ultimately, the addition of a standardized note title and documentation will ensure all patients receive the same level of care. It will also allow for national monitoring of the program as standardized data can be rolled up and extracted to those individuals who monitor the program directly.

This project consists of patch numbers PXRM*2.0*15 and TIU*1*246.

PXRM*2.0*15 Patch Description

The Reminder patch installs the Reminder Dialog VA-TBI/POLYTRAUMA REHAB/ REINTEGRATION PLAN OF CARE on your local system. The dialog will be used by Rehab clinicians to document the interdisciplinary treatment plan of care. The clinician will document the Type of Plan: an Initial plan, Interim Plan, or Discharge plan. The Type of Plan will be stored as a PCE Health Factor. In a future patch, the type of plan will be used to trigger a reminder for a follow-up review of the plan.

The remainder of the reminder dialog contains required topics that one clinician will use to collect word processing responses to meet requirements specified by the Office of Rehabilitation Services at VACO and the Secretary's office.

TIU*1*246 description

This patch deploys the TBI/POLYTRAUMA DOCUMENTS / TBI/POLYTRAUMA REHABILITATION/REINTEGRATION PLAN OF CARE Document Class/Title Pair in support of NSR #20080818. It maps the newly introduced TBI/POLYTRAUMA REHABILITATION/REINTEGRATION PLAN OF CARE National Title to the TBI TREATMENT PLAN NOTE Enterprise Standard Title, and if possible, activates the new title. It will optionally allow the site to attach the new TBI/POLYTRAUMA REHABILITATION/ REINTEGRATION PLAN OF CARE National Title to a local document class at the Clinical Application Coordinator's discretion.

Environment Check ROUTINE: TIUE246

Prior to installation, the routine checks to see whether the user is a member of the Clinical Application Coordinator (CAC) User Class. If not, it will prompt the user to affirm that they either have a CAC present with them, or have consulted a CAC, in order to offer an informed

decision as to which Document Class the new Title should be assigned to (with the new National TBI/POLYTRAUMA DOCUMENTS as default). It will also detect the case where the installation is complete, and if necessary, allow the site to move the Title to a different Document Class, cleaning up any residue in the process.

Pre- and post-install routine: TIUP246

Before the installation, it cleans out any prior instances of the REMINDERS EXCHANGE FILE ENTRY that deploys the TBI/POLYTRAUMA DOCUMENTS / TBI/POLYTRAUMA REHABILITATION/REINTEGRATION PLAN OF CARE Document Class / Title Pair. Following installation, the routine installs the new TIU DOCUMENT DEFINITION entries into file 8925.1, maps the new TBI/POLYTRAUMA REHABILITATION/REINTEGRATION PLAN OF CARE Title to the TREATMENT PLAN NOTE Enterprise Standard Title, activates the new title, and attaches the new Document Class to the PROGRESS NOTES class.

Web Sites

Site	URL	Description
National Clinical	http://vista.med.va.gov/reminders	Contains manuals, PowerPoint
Reminders site		presentations, and other information about
		Clinical Reminders
VistA Document Library	http://www.va.gov/vdl/	Contains manuals for Clinical Reminders
		and

NOTE: In this document you will see references to both PXRM*2*15 and PXRM*2.0*15. The difference is that PXRM*2*15 is the name of the patch and PXRM*2.0*15 is the name of the build.

This patch can be loaded with users on the system. Installation will take less than 2 minutes. Installation should be coordinated with the person who manages Clinical Reminders at your site and be scheduled during a time of lower system usage.

Pre-Installation

This manual describes how to install and set up Clinical Reminders patch PXRM*2*15 and Text Integration Utilities patch, TIU*1*246.

Before proceeding with installation of this patch, you need to either have a CAC present with you, or have consulted the CAC as to the Document Class under Progress Notes in which the new TBI/POLYTRAUMA REHABILITATION/REINTEGRATION PLAN OF CARE Title should be placed..

Package/Patch	Namespace	Version	Comments
Clinical Reminders	PXRM	2.0	Fully patched
Health Summary	GMTS	2.7	Fully patched
HL7	HL	1.6	Fully patched
Kernel	XU	8.0	Fully patched
MailMan	XM	7.1	Fully patched
Mental Health	YS	5.01	
YS*5.01*85			
Text Integration Utilities (TIU)			
VA FileMan	DI	22	Fully patched

Required Software

Estimated Installation Time

Installation Setup after installation by the Reminder Manager or CAC to address local implementation About 2 minutes Approximately 20 minutes (depending partly on the experience level of the manager or CAC)

Installation

This build can be installed with users on the system, but it should be done during non-peak hours.

NOTE: Before proceeding with installation of this patch, make sure a CAC is present or has been consulted about the Document Class under Progress Notes in which the new TBI/POLYTRAUMA REHABILITATION/REINTEGRATION PLAN OF CARE Title should be placed.

The installation needs to be done by a person with DUZ(0) set to "@."

1. Retrieve the PXRM*2.0*15 build

Use ftp to access the build, the name of the host file is PXRM_2_0_15.KID, from one of the following locations:

Albany	ftp.fo-albany.med.va.gov	<ftp: ftp.fo-albany.med.va.gov=""></ftp:>
Hines	ftp.fo-hines.med.va.gov	<ftp: ftp.fo-hines.med.va.gov=""></ftp:>
Salt Lake City	ftp.fo-slc.med.va.gov	<ftp: ftp.fo-slc.med.va.gov=""></ftp:>

2. Install the build first in a training or test account.

Installing in a non-production environment will give you time to get familiar with new functionality and complete the setup for reminders and dialogs prior to installing the software in production.

3. Load the distribution.

In programmer mode type, D ^XUP, select the Kernel Installation & Distribution System menu (XPD MAIN), then the Installation option, and then the option LOAD a Distribution. Enter your directory name and PXRM_2_0_15.KID at the Host File prompt.

Example

```
Select Installation Option: LOAD a Distribution
Enter a Host File:<your directory name> PXRM_2_0_15.KID
KIDS Distribution saved on Dec 14, 2007@11:53:53
Comment: PXRM*2.0*15
```

From the Installation menu, you may elect to use the following options:

a. Backup a Transport Global

This option will create a backup message of any routines exported with the patch. It will NOT back up any other changes such as DDs or templates.

b. Compare Transport Global to Current System

This option will allow you to view all changes that will be made when the patch is installed. It compares all components of the patch (routines, DDs, templates, etc.).

c. Verify Checksums in Transport Global

This option will allow you to ensure the integrity of the routines that are in the transport global. If there are any discrepancies, do not run the Install Package(s) option. Instead, run the Unload a Distribution option to remove the Transport Global from your system. Retrieve the file again from the anonymous directory (in case there was corruption in FTPing) and Load the Distribution again. If the problem still exists, log a Remedy ticket and/or call the national Help Desk (1-888-596-HELP) to report the problem.

d. Print Transport Global (optional)

This option will allow you to view the components of the KIDS build.

4. Install the build.

From the Installation menu on the Kernel Installation and Distribution System (KIDS) menu, run the option Install Package(s). Select the build PXRM*2.0*15 and proceed with the install. If you have problems with the installation, log a Remedy ticket and/or call the National Help Desk to report the problem.

```
Select Installation & Distribution System Option: Installation
Select Installation Option: INSTALL PACKAGE(S)
Select INSTALL NAME: PXRM*2.0*15
```

Answer "NO" to the following prompt:

Want KIDS to INHIBIT LOGONs during install? NO// NO

NOTE: DO NOT QUEUE THE INSTALLATION, because this installation may ask questions requiring responses and queuing will stop the installation. The most common are replacements for finding items or quick orders during the installation of Reminder Exchange file entries.

NOTE: If you need to reinstall the build, you should answer No to the prompt "Is this acceptable" when you see this message:

```
You are not known to the system to be a Clinical Application Coordinator (CAC).
Before proceeding with installation of this patch, you need to either
have a CAC present with you, or have consulted the CAC as to the Document
Class under Progress Notes in which the new TBI/POLYTRAUMA
REHABILITATION/REINTEGRATION PLAN OF CARE Title should be placed.
Are You Prepared to Continue? NO// YES
The TBI/POLYTRAUMA REHABILITATION/REINTEGRATION PLAN OF CARE Title has
already been installed on your system...
It currently descends from the TBI/POLYTRAUMA DOCUMENTS Document Class.
Is this Acceptable? YES// NO
TIU*1.0*246 Build will not be installed, Transport Global deleted!
Feb 11, 2009@09:41:03
```

Installation Example

See <u>Appendix A</u>.

```
Setting up programmer environment
Terminal Type set to: C-VT220
Select OPTION NAME: XPD MAIN Kernel Installation & Distribution System menu
Select Kernel Installation & Distribution System Option: Installation
Select Installation Option: Install Package(s) [XPD INSTALL BUILD]
Select INSTALL NAME: PXRM*2.0*15
```

5. Install File Print

Use the KIDS Install File Print option to print out the results of the installation process.

```
Select Utilities Option: Install File Print
Select INSTALL NAME: PXRM*2.0*15
```

6. Build File Print

Use the KIDS Build File Print option to print out the build components.

```
Select Utilities Option: Build File Print
Select BUILD NAME: PXRM*2.0*15 CLINICAL REMINDERS
DEVICE: HOME//
```

7. Post-installation routines

TIUP246

This is the pre- and post-install routine for patch TIU*1*246. Before the installation, it cleans out any prior instances of the REMINDERS EXCHANGE FILE ENTRY that deploys the TBI/POLYTRAUMA DOCUMENTS / TBI/POLYTRAUMA INDIVIDUALIZED REHABILITATION/REINTEGRATION PLAN OF CARE Document Class /Title Pair. After installation, the routine installs the new TIU DOCUMENT DEFINITION entries into file 8925.1, maps the new TBI/POLYTRAUMA INDIVIDUALIZED REHABILITATION/REINTEGRATION PLAN OF CARE Title to the TREATMENT PLAN NOTE Enterprise Standard Title, activates the new title, and attaches the new Document Class to the PROGRESS NOTES class.

PXRMP15I

This is the pre- and post-install routine for patch PXRM*2.0*15. Before the installation, it cleans out any prior instances of the REMINDERS EXCHANGE FILE ENTRY that deploy the VA-TBI/POLYTRAUMA REHAB/REINTEGRATION PLAN OF CARE reminder dialog. Following installation, it invokes the Reminders Exchange Utility's Silent Installer to install the new VA-TBI/POLYTRAUMA REHAB/REINTEGRATION PLAN OF CARE reminder dialog.

8. Deletion of init routines

After everything has been successfully installed you may delete the init routines.

Setup

The VA-TBI/POLYTRAUMA REHAB/REINTEGRATION PLAN OF CARE reminder dialogs needs to be attached to the National Note TBI/POLYTRAUMA REHABILITATION/ REINTEGRATION PLAN OF CARE. This is done by assigning the reminder to a TIU Template, then attaching the template to the note title.

Steps to assign a reminder dialog to a TIU Template.

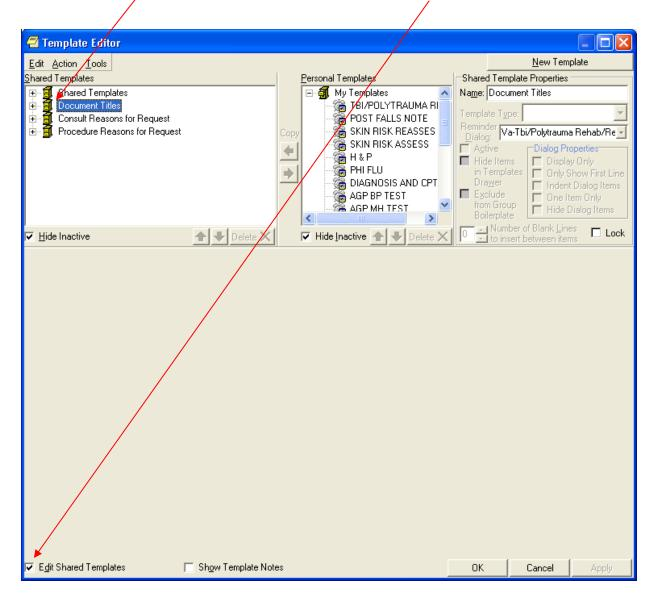
1. Set the dialog to be used in a TIU Template. This is done by using the TIU Template Reminder Dialog Parameter under the CPRS Reminder Configuration option. Example is below.

```
Select OPTION NAME: PXRM MANAGERS MENU
                                            Reminder Managers Menu
Select Reminder Managers Menu Option: CP CPRS Reminder Configuration
Select CPRS Reminder Configuration Option: TIU TIU Template Reminder Dialog
Parameter
Reminder Dialogs allows as Templates may be set for the following:
                     USR
                             [choose from NEW PERSON]
     1
       User
                     SRV
     3 Service
                             [choose from SERVICE/SECTION]
        Service
Division
System
     4
                      DIV
                             [choose from INSTITUTION]
     5
        System
                      SYS
                             [CPRS27.FO-SLC.MED.VA.GOV]
                            CPRS27.FO-SLC.MED.VA.GOV
Enter selection: 5 System
Select Display Sequence: 2
Are you adding 2 as a new Display Sequence? Yes//
                                                   YES
Display Sequence: 2//
                        2
Clinical Reminder Dialog: VA-TBI/POLYTRAUMA REHAB/REINTEGRATION PLAN OF CARE
reminder dialog
                  NATIONAL
         ...OK? Yes// <Enter> (Yes)
Select Display Sequence: <Enter>
   CA
         Add/Edit Reminder Categories
   CL
         CPRS Lookup Categories
   CS
         CPRS Cover Sheet Reminder List
  MH
         Mental Health Dialogs Active
   PN
         Progress Note Headers
   RA
         Reminder GUI Resolution Active
   TIU
         TIU Template Reminder Dialog Parameter
         Default Outside Location
  DL
  РТ
         Position Reminder Text at Cursor
  NP
         New Reminder Parameters
   GEC
         GEC Status Check Active
   WH
         WH Print Now Active
```

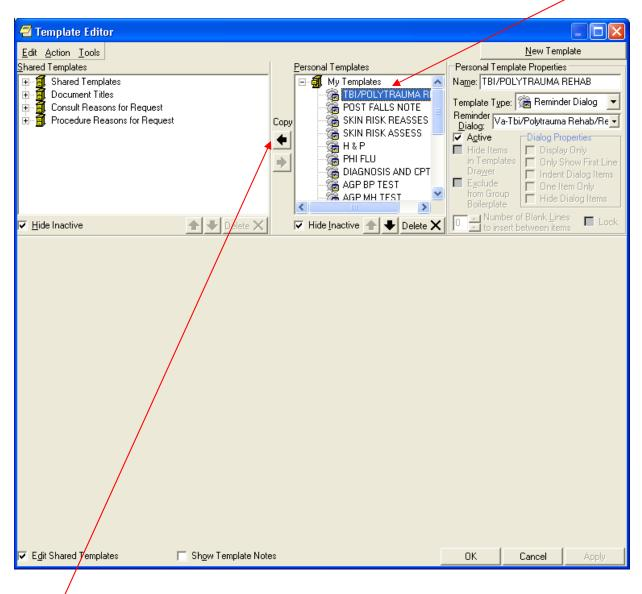
- 2. In CPRS, create the new template and assign the reminder dialog to it. This is done by accessing the template editor from the Notes Tab in CPRS Options|Create New Template.
- 3. In the Template Editor, enter a unique name in the Name field.
- 4. Select Reminder Dialog in the Template Type field
- 5. Select the VA-TBI/POLYTRAUMA REHAB/REINTEGRATION PLAN OF CARE entry in the Reminder Dialog field.

🖅 Template Editor				
Edit Action Tools			New Tem	plate
Shared Templates	Personal Templates	Personal Te	mplate Propertie	
 Shared Templates Document Titles Consult Reasons for Request P Procedure Reasons for Request 	Copy	Name: TB/ Template Ty Reminder Dialog: ✓ Agtive Hide Iter in Templ Drawer	POLYTRAUMA	REHAB der Dialog 💌 a Rehab/Re 💌 operties
	AGP BP TEST	Exclude from Gro Boilerpla	up 🔲 Une l	tem Only Dialog Items
Edit Shared Templates 📃 Show Template Not	es	OK	Cancel	Apply

6. In the template editor, click on the Document Titles category in the Shared Templates window pane.



7. Make sure Edit Shared Templates checkbox is "checked."



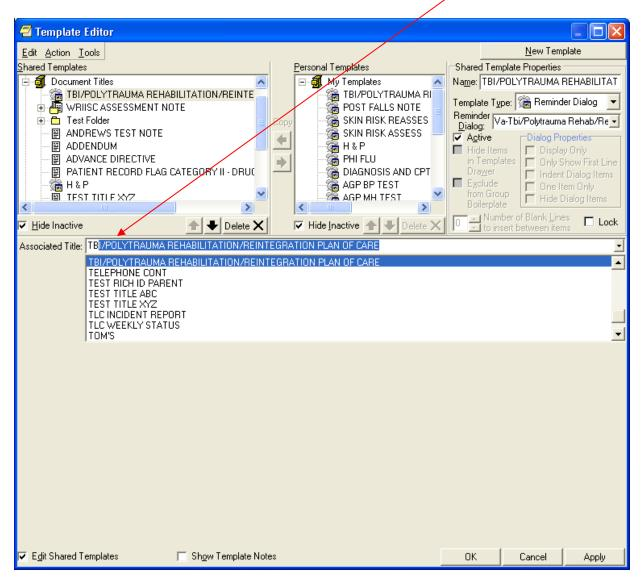
8. Click on the template created in Step 3 in the Personal Templates window panes.

- 9. Click on the arrow pointing to the left to move the new template under the Document Title category.
- 10. Click OK.

11. Verify that the new template is listed under the Document Titles category; then highlight it by clicking on the template.

🖆 Template Editor		
<u>E</u> dit <u>A</u> ction <u>I</u> ools		<u>N</u> ew Template
Shared Templates	<u>P</u> ersonal Templates	Shared Template Properties
Shared Templates	Personal Templates TBI/POLYTRAUMA RI POST FALLS NOTE SKIN RISK REASSES SKIN RISK ASSESS H & P PHI FLU DIAGNOSIS AND CPT AGP MH TFST Hide Inactive Hide Inactive	Shared Template Properties Name: TBI/POLYTRAUMA REHAB Template Type: Reminder Dialog Active Hide Items Templates Template Items Templates Template Items Templates Template Items Templates Template Templates Template Tem
✓ Edit Shared Templates ☐ Show Template Note	es	OK Cancel Apply

12. Pick the title TBI/POLYTRAUMA REHABILITATION/REINTEGRATION PLAN OF CARE in the Associated Title field, and click OK.



- 13. Test the template by selecting the TBI/POLYTRAUMA REHABILITATION/ REINTEGRATION PLAN OF CARE when writing a new note.
 - In the CPRS GUI, open the NOTES tab.
 - Click on New Note.
 - When the Progress Note Properties box opens, type TBI in the Title box.
 - The TBI dialog template is displayed; click on it and click OK.

Progress Note P	roperties				
Progress Note Title: Date/Time of Note: Author:	TELEHEALTH <care coof<="" td=""><td>HABILITATION/RE LITATION/REINTEG ANDICAP ASSESSM RDINATION HOME RDINATION HOME RDINATION HOME</td><td>INTEGRATIO GRATION PL/ IENT&REPOI TELEHEALTH TELEHEALTH TELEHEALTH</td><td>IN PLAN A AN OF C RTING T I DISCH I EDUC: I EVALL</td><td>OK Cancel</td></care>	HABILITATION/RE LITATION/REINTEG ANDICAP ASSESSM RDINATION HOME RDINATION HOME RDINATION HOME	INTEGRATIO GRATION PL/ IENT&REPOI TELEHEALTH TELEHEALTH TELEHEALTH	IN PLAN A AN OF C RTING T I DISCH I EDUC: I EVALL	OK Cancel
The following consult Consult Request Date May 12,08 12:38 Feb 11,08 15:26 Feb 11,08 15:26 Feb 11,08 15:22 Feb 11,08 13:46	s are currently awaiting resoluti Service ADVANCED DIRECTIVE PULMONARY CARDIOLOGY CARDIOLOGY CARDIOLOGY	on: Procedure THORACENTESI: CARDIOLOGY-OL	-	Status PENDING PENDING ACTIVE PENDING ACTIVE	Show Details # Notes 0 0 0 0 0

• The dialog opens up. Select the Plan of Care Type: Initial, Interim, or Discharge.

NOTE: It's okay to answer "No" to the statement, "Plan Has Been Communicated to Military."

🖅 Reminder Dialog Template: TBI/POLYTRAUMA REHABILITATION/REINTEGRATION PLAN OF CARE	×
The sections included in the TBI/Polytrauma Rehabilitation and Reintegration Plan of Care are mandated as per the National Defense and Authorization Act of FY '08, Section 1702, paragraph 1710C. Content areas cannot be replaced based on prior local templates in order to maintain compliance with the language of the NDAA. -Select Plan of Care Type Thitial Thereim Discharge Please answer all of the following questions.	
Patient's current Military Status: *	
Brief History of injuries: [date, where, how, injuries sustained]	
Current problems:	
	≡
Patient and Family Goals:	
Summary of Interdisciplinary Treatment (IDT) evaluations: [list disciplines involved]	
Consults requested and/or follow-up on consults:	
Interdisciplinary Treatment Goals:	
Rehabilitation and Reintegration Plan: [treatments, frequency, duration, location, discharge/transition]	
Date of IDT conference with patient and family to review plan: * Written copy provided: * Yes No	
Family education and support needs:	
Current location/living arrangements:	
Current Vocational Status: [select one and detail status in free text area]	
	×

🔫 кентниег лашу тетрице: тымчост ткас	MA KEHADILITA HONAKE	INTEGRATION PEAN O	I' GARE		
Current Vocational Status: [select one *	and detail status in	i free text area]	-		
Vocational Rehabilitation Plan: [VBA, *	State, DoD]				
Physician responsible for managing the *	treatment plan: (nam	e/contact informati	lonj		
Polytrauma/TBI Case Manager responsibl *	e for monitoring impl	ementation: [name/d	contact inform	ation]	
Military Case Manager: [name/contact i *	nformation]				
				okay to	
Plan has been communicated to military Other care coordination information: [transition patient ad	lvocate, federal	chec	k "no"	
*	ecovery coordinator]				-
					×
	⊻isit Info			Finish	Cancel
Patient's current Military Status:	⊻isit Info			Finish	
Patient's current Military Status: Brief History of injuries:	⊻isit Info			Finish	Cancel
	⊻isit Info			Finish	Cancel
Brief History of injuries:	⊻isit Info			Finish	Cancel
Brief History of injuries: Current problems:				Finish	Cancel
Brief History of injuries: Current problems: Patient and Family Goals:	(IDT) evaluations:			Finish	Cancel
Brief History of injuries: Current problems: Patient and Family Goals: Summary of Interdisciplinary Treatment	(IDT) evaluations:			Finish	Cancel
Brief History of injuries: Current problems: Patient and Family Goals: Summary of Interdisciplinary Treatment of Consults requested and/or follow-up on o	(IDT) evaluations:			Finish	Cancel
Brief History of injuries: Current problems: Patient and Family Goals: Summary of Interdisciplinary Treatment of Consults requested and/or follow-up on of Interdisciplinary Treatment Goals:	(IDT) evaluations:	n:		Finish	Cancel
Brief History of injuries: Current problems: Patient and Family Goals: Summary of Interdisciplinary Treatment of Consults requested and/or follow-up on of Interdisciplinary Treatment Goals: Rehabilitation and Reintegration Plan: Date of IDT conference with patient and Written copy provided:	(IDT) evaluations:	n:		Finish	Cancel
Brief History of injuries: Current problems: Patient and Family Goals: Summary of Interdisciplinary Treatment of Consults requested and/or follow-up on of Interdisciplinary Treatment Goals: Rehabilitation and Reintegration Plan: Date of IDT conference with patient and Written copy provided:	(IDT) evaluations:	n:		Finish	Cancel

- Ensure that selecting a Plan of Care Type creates one of the following Health Factors for the visit: TBI/POLYTRAUMA INITIAL PLAN OF CARE, TBI/POLYTRAUMA INTERIM PLAN OF CARE, TBI/POLYTRAUMA DISCHARGE PLAN OF CARE.
- Ensure the progress note text generated by the reminder dialog is appropriate.

Appendix A: Installation Example

Loaded from Distribution 2/3/09@16:18:16 => PXRM*2.0*15 and TIU*1.0*246 ;Created on Feb 03, 2009@16:11:21 This Distribution was loaded on Feb 03, 2009@16:18:16 with header of PXRM*2.0*15 and TIU*1.0*246 ;Created on Feb 03, 2009@16:11:21 It consisted of the following Install(s): PXRM*2.0*15 TIU*1.0*246 Checking Install for Package PXRM*2.0*15 Install Questions for PXRM*2.0*15 Incoming Files: 811.8 REMINDER EXCHANGE (including data) Note: You already have the 'REMINDER EXCHANGE' File. I will OVERWRITE your data with mine. Checking Install for Package TIU*1.0*246 Will first run the Environment Check Routine, TIUE246 You are not known to the system to be a Clinical Application Coordinator (CAC). Before proceeding with installation of this patch, you need to either have a CAC present with you, or have consulted the CAC as to the Document Class under Progress Notes in which the new TBI/POLYTRAUMA REHABILITATION/REINTEGRATION PLAN OF CARE Title should be placed. Are You Prepared to Continue? NO// YES Install Questions for TIU*1.0*246 Incoming Files: 811.8 REMINDER EXCHANGE (including data) Note: You already have the 'REMINDER EXCHANGE' File. I will OVERWRITE your data with mine. To be selectable, the new TBI/POLYTRAUMA REHABILITATION/REINTEGRATION PLAN OF CARE title must be added to an appropriate Document Class. If you don't specify a local Document Class, the title will be associated with a new National one called TBI/POLYTRAUMA DOCUMENTS. Select Document Class for TBI/POLYTRAUMA: <== select local Document class or press Enter Want KIDS to INHIBIT LOGONs during the install? NO// Want to DISABLE Scheduled Options, Menu Options, and Protocols? NO// Enter the Device you want to print the Install messages. Don't queue You can queue the install by enter a 'Q' at the device prompt. the install. Enter a '^' to abort the install. DEVICE: HOME// HOME Install Started for PXRM*2.0*15 :

```
Feb 03, 2009@16:19:32
Build Distribution Date: Feb 03, 2009
 Installing Routines:
               Feb 03, 2009@16:19:32
 Running Pre-Install Routine: PRE^PXRMP15I
 Installing Data Dictionaries:
                Feb 03, 2009@16:19:32
 Installing Data:
               Feb 03, 2009@16:19:32
 Running Post-Install Routine: POST^PXRMP15I
Installing reminder VA-TBI/POLYTRAUMA REHAB/REINTEGRATION PLAN OF CARE
 Updating Routine file...
 Updating KIDS files...
 PXRM*2.0*15 Installed.
               Feb 03, 2009@16:19:41
 Not a production UCI
 NO Install Message sent
                                TIU*1.0*246
 Install Started for TIU*1.0*246 :
               Feb 03, 2009@16:19:41
Build Distribution Date: Feb 03, 2009
 Installing Routines:
               Feb 03, 2009@16:19:41
 Running Pre-Install Routine: PRE^TIUP246
 Installing Data Dictionaries:
               Feb 03, 2009@16:19:41
 Installing Data:
               Feb 03, 2009@16:19:41
 Running Post-Install Routine: POST^TIUP246
Installing Reminder Exchange entry TIU*1*246 2009
 Updating Routine file...
 Updating KIDS files...
 TIU*1.0*246 Installed.
               Feb 03, 2009@16:19:41
Not a production UCI
NO Install Message sent
Install Completed
```

Appendix B: Reminder Dialog

REMINDER	DIALOG		J.	an 15, 2009 3:27:58 pm 	-
N	IUMBER:	1538			
DIALOG	NAME :	VA-TBI/POLYT	RAUMA REHAB/REINTEGR	ATION PLAN OF CARE	
	Type:	reminder dia	log		
	Associa	ated reminder: Class: Sponsor: Review Date:	NATIONAL Office of Rehabilit	ation Services in VACO	
Edit Hi	story:				
		JAN 15,2009 14 ts: Exchange I	:45 Edit By: C nstall	RUSER, FIFTEEN	
DIA	LOG CO	MPONENTS:			
Seg	4.	Dialog			
		Reintegration Defense and paragraph 171 prior local t language of t	Plan of Care are ma Authorization Act of OC. Content areas emplates in order to he NDAA.	Polytrauma Rehabilitati ndated as per the Natic FY '08, Section 1702, cannot be replaced base maintain compliance w	onal ed on
3	Text		PLAN OF CARE TYPE S, SHOW, ONE ONLY] ENCOUNTER		
3.	T(F) (1	ext: Initial Pl	YTRAUMA INITIAL PLAN	OF CARE [660172]	
3.	T(F) (1	ext: Interim Pl	YTRAUMA INTERIM PLAN	OF CARE [660177]	
3.	T(F) (1	ext: Discharge	YTRAUMA DISCHARGE PL	AN OF CARE [660178]	
5		: Please answer	PLAN OF CARE QUESTIO all of the followin S, SHOW, NO SELECTIO	g questions.	

5.1 Element: VA-TBI/POLY MILITARY STATUS Text: Patient's current Military Status: {FLD:TBI/POLY MILITARY STATUS } 5.3 Element: VA-TEXT BLANK LINE PN TEXT ONLY Text: Element: VA-TBI/POLY HISTORY OF INJURIES 5.5 Text: Brief History of injuries: {FLD:TBI/POLY INJURIES INFO} {FLD:TBI/POLY WORD PROCESSING} 5.8 Element: VA-TEXT BLANK LINE PN TEXT ONLY Text: Element: VA-TBI/POLY PROBLEMS 5.10 Text: Current problems: {FLD:TBI/POLY WORD PROCESSING} 5.12 Element: VA-TEXT BLANK LINE PN TEXT ONLY Text: 5.15 Element: VA-TBI/POLY PATIENT GOALS Text: Patient and Family Goals: {FLD:TBI/POLY WORD PROCESSING} 5.17 Element: VA-TEXT BLANK LINE PN TEXT ONLY Text: 5.20 Element: VA-TBI/POLY IDT EVALUATIONS Text: Summary of Interdisciplinary Treatment (IDT) evaluations: {FLD:TBI/POLY IDT INFO} {FLD:TBI/POLY WORD PROCESSING} 5.22 Element: VA-TEXT BLANK LINE PN TEXT ONLY Text: 5.25 Element: VA-TBI/POLY CONSULTS Text: Consults requested and/or follow-up on consults: {FLD:TBI/POLY WORD PROCESSING} Element: VA-TEXT BLANK LINE PN TEXT ONLY 5.28 Text: 5.30 Element: VA-TBI/POLY IDT GOALS Text: Interdisciplinary Treatment Goals: {FLD:TBI/POLY WORD PROCESSING} Element: VA-TEXT BLANK LINE PN TEXT ONLY 5.32 Text: 5.35 Element: VA-TBI/POLY REHAB AND REINTEGRATION PLAN Text: Rehabilitation and Reintegration Plan: {FLD:TBI/POLY REHAB INFO} {FLD:TBI/POLY WORD PROCESSING} 5.37 Element: VA-TEXT BLANK LINE PN TEXT ONLY Text: 5.40 Element: VA-TBI/POLY IDT CONF DATE Text: Date of IDT conference with patient and family to review plan: {FLD:TBI/POLY DATE} Written copy provided: {FLD:TBI/POLY YESNO}

5.	Element: VA-TEXT BLANK LINE PN TEXT ONLY Text:
5.	Element: VA-TBI/POLY FAMILY ED AND SUPPORT NEEDS Text: Family education and support needs: {FLD:TBI/POLY WORD PROCESSING}
5.	Element: VA-TEXT BLANK LINE PN TEXT ONLY Text:
5.	Element: VA-TBI/POLY CURRENT LIVING ARRANGEMENTS Text: Current location/living arrangements: {FLD:TBI/POLY WORD PROCESSING}
5.	Element: VA-TEXT BLANK LINE PN TEXT ONLY Text:
5.	Element: VA-TBI/POLY VOCATIONAL STATUS Text: Current Vocational Status: {FLD:TBI/POLY VOCATIONAL INFO} {FLD:TBI/POLY VOCATIONAL STATUS} {FLD:TBI/POLY WORD PROCESSING}
5.	Element: VA-TEXT BLANK LINE PN TEXT ONLY Text:
5.	Element: VA-TBI/POLY VOCATIONAL REHAB PLAN Text: Vocational Rehabilitation Plan: {FLD:TBI/POLY VOCATIONAL REHAB INFO} {FLD:TBI/POLY WORD PROCESSING}
5.	Element: VA-TEXT BLANK LINE PN TEXT ONLY Text:
5.	Element: VA-TBI/POLY PHYSICIAN MANAGING IDT PLAN Text: Physician responsible for managing the treatment plan: {FLD:TBI/POLY CONTACT INFO} {FLD:TBI/POLY WORD PROCESSING}
5.	Element: VA-TEXT BLANK LINE PN TEXT ONLY Text:
5.	Element: VA-TBI/POLY CASE MANAGER Text: Polytrauma/TBI Case Manager responsible for monitoring implementation: {FLD:TBI/POLY CONTACT INFO} {FLD:TBI/POLY WORD PROCESSING}
5.	Element: VA-TEXT BLANK LINE PN TEXT ONLY Text:
5.	Element: VA-TBI/POLY MILITARY CASE MANAGER Text: Military Case Manager: {FLD:TBI/POLY CONTACT INFO} {FLD:TBI/POLY WORD PROCESSING}
5.	Element: VA-TEXT BLANK LINE PN TEXT ONLY Text:
5.	Element: VA-TBI/POLY PLAN COMM TO MILITARY Text: Plan has been communicated to military: {FLD:TBI/POLY YESNO}
5.	Element: VA-TEXT BLANK LINE PN TEXT ONLY Text:
5.	Element: VA-TBI/POLY OTHER CARE COORD INFO

Text: Other care coordination information: {FLD:TBI/POLY OTHER INFO}
 {FLD:TBI/POLY WORD PROCESSING}
5.135 Element: VA-TEXT BLANK LINE PN TEXT ONLY
 Text:
5.140 Element: VA-TBI/POLY NEXT REVIEW DATE
 Text: Date care plan will be reviewed {FLD:TBI/POLY DATE}
5.145 Element: VA-TEXT BLANK LINE PN TEXT ONLY
 Text:
5.150 Element: VA-TBI/POLY ADDITIONAL INFO
 Text: Additional Information: {FLD:TBI/POLY ADD INFO}
 {FLD:TBI/POLY WORD PROCESSING}

Appendix C: FAQ

Q: What is meant by Current Problems (physical, mental, spiritually, etc...)

A: The purpose of the template is to document the Rehabilitation and Reintegration plan of care. Community reintegration refers to the resumption of age, gender, and culturally appropriate roles in the family, community and workplace. Community reintegration should emphasize a multidisciplinary approach, which also includes peers and family, in the attempt to close the gap between treatment activities and functional competence in the individual's natural environment. The primary focus of community reintegration should be on what the individual with polytrauma and TBI needs to achieve for returning to home, community, work, or school. That being said, the current problems section of the template should be used to address any barriers the patient is facing, which are limiting their ability to successfully resume the roles mentioned above. There is intentional flexibility to allow the treatment team to document the primary problems for each individual patient, but this could refer to physical, mental, spiritual problems, or even be broken down further into memory, balance, strength, cognition, etc., problems.

Q: Who is supposed to be the managing physician if the patient is seen by multiple specialists, such as MH, TBI, primary care, and what if the patient is being discharged from the hospital.

- A: The managing physician should be the physiatrist on the Polytrauma/TBI Interdisciplinary Team.
- Q: Who is the Military Case Manager if the patient is discharged from the military? Does the document need to be sent to the military if the patient is a veteran? This raises the question: why are these fields required?
- A: This would not be applicable if the patient has been discharged from the military. The law says VA is to assume case management roles if they are discharged.

Q: What is the date of review if the patient is being discharged from the hospital? This raises the question: why is this field required?

A: The template is to document the Rehabilitation and Reintegration plan of care for a patient as s/he transitions back into the community. It is not an inpatient-specific tool, but rather a tool for the IDT to document their plan as patients resume their roles or 'reintegrates' back into the community.

Q: Is the Discharge Plan of Care for being discharged from the hospital or from the program?

A: This can be either, depending upon the overall plan for the patient. If the IDT feels an inpatient does not have future issues to be addressed related to their rehabilitation and

reintegration back into the community, it may take place at the time of DC from the hospital. In many cases, these individuals may continue to require services as they resume their roles in the community, and the Discharge plan of care would then be utilized when they are ultimately DC'd from the IDT program while an outpatient.