Kernel



Technical Manual

Version 8.0

July 1995

Revised May 2013

Department of Veterans Affairs (VA)

Office of Information and Technology (OIT)

Product Development (PD)

Revision History

Table 1. Documentation revision history

| Table 1. Documentation revision history | | | |
|---|----------|---|-----------|
| Date | Revision | Description | Author |
| 05/31/2013 | 4.1 | Updates: | T. Blom |
| | | Updates for Patch XU*8.0*614 based on feedback from Herlan Westra: | H. Westra |
| | | Added the Single User Menu Tree Rebuild option [XQBUILDUSER] to the "XUMAINT" section and menu tree diagram in Figure 8 and in Table 21. It was attached to the Menu Rebuild Menu option [XQBUILDMAIN]. | |
| | | Added the XQBUILDMAIN option to <u>Table 21</u>. | |
| | | Added the XQ LIST UNREFERENCED OPTIONS option to <u>Table 21</u>. | |
| | | Added the XQ MENUMANAGER PROMPT parameter to <u>Table 6</u>. | |
| | | Updated menu diagrams in the "Systems Manager Menu [EVE]" section for: | |
| | | XUTIO in <u>Figure 7</u>. | |
| | | o XUMAINT in <u>Figure 8</u> . | |
| | | XUSITEMGR in <u>Figure 9</u>. | |
| | | o XUPROG in <u>Figure 10</u> . | |
| | | o XU-SPL-MGR in <u>Figure 11</u> . | |
| | | o XUSPY in <u>Figure 12</u> | |
| | | o XUTM MGR in <u>Figure 13</u> . | |
| | | o XUSER in <u>Figure 14</u> . | |
| | | ZTMQUEUABLE OPTIONS in Figure 15. | |
| | | XUCOMMAND in <u>Figure 16</u>. | |
| | | Added the IP SECURITY ON field parameter to <u>Table 4</u> . | |
| | | Reviewed and updated any missing APIs in the "Callable Entry Points" section. | |

| Date | Revision | Description | Author | |
|------------|----------|---|-------------------------------------|--|
| | | Added bookmarks (identifiers) to tables for Section 508 conformar | | |
| 04/30/2013 | 4.0 | Updates: | T. Blom | |
| | | Updated the following sections at tables for Kernel Patch XU*8.0*5 | | |
| | | Added the new XUEPCS REPORT DEVICE paramete Table 6. | .l lvev | |
| | | Added the following new ePC | · · | |
| | | routines to "Routines" section Table 10: | | |
| | | - XUEPCSED | R. Metcalf | |
| | | - XUEPCSRT | M. Turian | |
| | | Added the following new ePO files to the "Files" section in 1/15: | | |
| | | XUEPCS DATA FILE (#8991.6) | | |
| | | XUEPCS PSDRPH AUD FILE (#8991.7) | OIT | |
| | | Added the new ePCS options the "Exported Options" sections Table 21. | | |
| | | Added the following new and modified ePCS APIs to the "<u>Callable Entry Points</u>" section <u>Table 24</u>: | | |
| | | - \$\$DEA^XUSER | | |
| | | - \$\$DETOX^XUSE | | |
| | | - \$\$SDEA^XUSER | | |
| | | - \$\$VDEA^XUSER | | |
| | | Added the following new and modified RPCs to the "Remo Procedure Calls (RPCs)" sec in <u>Table 26</u>: | <u>ote</u> | |
| | | XU EPCS EDIT | | |
| | | XUS PKI SET UPN | | |
| | | | XUS PKI GET UPN | |
| | | XWB GET VARIABLE VALUE | | |
| | | Added the XUSSPKI SAN but to the "<u>Bulletins</u>" section in <u>T</u> | | |

| Date | Revision | Description | Author |
|------|----------|---|--------|
| | | 33. Added the XUEPCSEDIT security key to the "Security Keys" section in Table 34. | |
| | | Reformatted document to follow current style guides and standards. | |
| | | Replaced references from "VA FileMan Getting Started Manual" to "VA FileMan User Manual," since the next VA FileMan 22.n software version will be creating a new "VA FileMan Getting Started Manual." | |
| | | Added the " <u>Kernel Parameters—</u> <u>Stored in File #8989.51</u> " section and <u>Table 6</u> . | |
| | | Added the "Remote Procedure Calls (RPCs)" section and Table 26. | |
| | | Added the " <u>Bulletins</u> " section and <u>Table 33</u> . | |
| | | Patch XU*8.0*546: Support for Device Hunt Groups was removed. This includes removal of the *HUNT GROUP (#29) and HUNT GROUP DEVICE (#30) fields in the DEVICE file (#3.5). Sites had to remove any HUNT GROUP devices before installing this patch using VA FileMan to find any existing Hunt Groups. Chapter 18, "Hunt Groups" was deleted from this manual. Also, any references to "Hunt Groups" were removed. | |
| | | Patches XU*8.0*285: Added the ALERT RECIPIENT TYPE file (#8992.2) to Table 12 and Table 15. | |
| | | Patch XU*8.0*513: Added the ALERT CRITICAL TEXT file (#8992.3) to Table 12 and Table 15. | |
| | | Merging Toolkit Technical Manual content into Kernel Technical Manual. The Kernel Toolkit documentation set is being combined with the Kernel documentation set. All Kernel Toolkit content will eventually be moved to the appropriate Kernel manual, section, and chapter. | |
| | | In the <i>Kernel Technical Manual</i> , all of the Kernel Toolkit references for | |

| Date | Revision | Description | Author |
|------|----------|---|--------|
| | | routines, files, options, APIs, Direct Mode Utilities, etc. have been added to the appropriate chapter/section. | |
| | | Updated <u>Table 21</u> option descriptions. | |
| | | Changed Kernel document title references. | |
| | | Kernel Developer's Guide (previously known as the Kernel Programmer Manual). | |
| | | Kernel Systems Management Guide (previously known as the Kernel Systems Manual). | |
| | | Updates based on functionality/changes added with Kernel Patch XU*8.0*593: | |
| | | Added the "XU USER START-UP" entry in <u>Table 17</u> . | |
| | | Added the "XU USER START-UP" entry in <u>Table 21</u> . | |
| | | Updated references to the VDL. | |
| | | Updated all organizational references as needed (e.g., Product Development [PD], removed all HSD&D references) | |
| | | Removed obsolete references to MSM, PDP, 486, VAX Alpha, etc. and changed/updated references to DSM for OpenVMS to Caché where appropriate. | |
| | | Updated "Orientation" section. | |
| | | Updated the overall document for current national documentation standards and style guides. For example: | |
| | | Changed all Heading <i>n</i> styles to use Arial font. | |
| | | Changed all Heading <i>n</i> styles to be left justified. | |
| | | Added blue font highlighting and underline to signify internal links to figures, tables, or sections for ease of use, similar to what one sees to hyperlinks on a Web page. | |
| | | Updated document for Section 508 conformance using word's built-in | |

| Deta | Devision | Description | Author |
|------------|----------|---|---|
| Date | Revision | Description | Author |
| | | Accessibility check: | |
| | | Added table bookmarks. | |
| | | Added screen tips for all URL links. | |
| | | Changed all floating callout boxes to in-line, causing reformatting of numerous dialogue screen captures. | |
| | | Software Versions: | |
| | | Kernel 8.0 | |
| | | Toolkit 7.3 | |
| 01/24/2006 | 3.0 | Updates: | Oakland, CA OIFO: |
| | | Reformatted document to follow the latest ISS SOP Guidelines. | Maintenance Project Manager—Jack Schram |
| | | Updated files, routines, options, APIs, security keys, etc. | Developer—Wally Fort |
| | | Software Version: 8.0 | Technical Writer—Thom Blom |
| 02/03/2005 | 2.0 | Reformatted document to follow the latest ISS styles and guidelines. No other content updates have been made in regards to released patches at this time. | Technical Writer—Thom Blom, Oakland, CA OIFO |
| | | Reviewed document and edited for the "Data Scrubbing" and the "PDF 508 Compliance" projects. | |
| | | Data Scrubbing—Changed all patient/user TEST data to conform to OIT standards and conventions as indicated below: | |
| | | The first three digits (prefix) of any Social Security Numbers (SSN) start with "000" or "666." | |
| | | Patient or user names are formatted as follows: KRNPATIENT,[N] or KRNUSER,[N] respectively, where the N is a number written out and incremented with each new entry (e.g., KRNPATIENT, ONE, KRNPATIENT, TWO, etc.). | |
| | | Other personal demographic-related data (e.g., addresses, phones, IP addresses, etc.) were also changed to be generic. | |
| | | PDF 508 Compliance—The final PDF document was recreated and now supports the minimum requirements to be 508 compliant (i.e., accessibility tags, | |

| Date | Revision | Description | Author |
|----------|----------|--|--|
| | | language selection, alternate text for all images/icons, fully functional Web links, successfully passed Adobe Acrobat Quick Check). | |
| | | Software Version: 8.0 | |
| 07//1995 | 1.0 | Initial Kernel 8.0 software and documentation release | San Francisco, CA Office of Information Field Office |
| | | Software Version: 8.0 | (OIFO): |
| | | | Project Manager—Hans Von Blanckensee |
| | | | Developers—Kernel Development Team |
| | | | Technical Writer—Kyle Clarke |

Patch Revisions

For the current patch history related to this software, see the Patch Module on FORUM.

Contents

| Rev | ision H | istory | iii |
|------|----------|---|------|
| Figu | ures and | Tables | xiii |
| Orio | entation | | xv |
| 1 | Intro | ductionduction | 1 |
| 2 | Impl | ementation and Maintenance | 3 |
| | 2.1 | Kernel Site Parameters | 3 |
| | 2.2 | Kernel 8.0 Site Parameters File Changes | 3 |
| | 2.3 | Kernel System Parameters—Stored in File #8989.3 | 4 |
| | 2.4 | Kernel Parameters—Stored in File #8989.2 | 7 |
| | 2.5 | Kernel Parameters—Stored in File #8989.51 | 7 |
| | | 2.5.1 XPAREDIT Routine | 10 |
| | 2.6 | Audit-related Site Parameters | 10 |
| | 2.7 | Spooler Site Parameters | 12 |
| | 2.8 | TaskMan Site Parameters | 12 |
| 3 | Rout | ines | 13 |
| | 3.1 | Manager Account Routines | 13 |
| | 3.2 | Production Account Routines | 15 |
| | 3.3 | Additional Routines Installed by Virgin Install | 30 |
| | 3.4 | Mapping Routines | 30 |
| 4 | Files | | 33 |
| | 4.1 | Globals | 34 |
| | | 4.1.1 Globals—VA-FileMan-compatible Storage | 34 |
| | | 4.1.2 Globals—Non-VA-FileMan-compatible Storage | 37 |
| | | 4.1.3 Globals—Storage Used for Additional Files during Virgin Install | 37 |
| | 4.2 | Files | 38 |
| | | 4.2.1 Kernel and Kernel Toolkit Export Files | 38 |
| | | 4.2.2 Additional Files Installed During Virgin Installation | 59 |

| 5 | Expo | rted Optio | ons | 61 |
|----|-------|------------|--|-----|
| | 5.1 | Menu T | ree Roots | 61 |
| | 5.2 | Menu T | ree Diagrams | 61 |
| | | 5.2.1 | Generating Menu Diagrams | 62 |
| | | 5.2.2 | Systems Manager Menu [EVE] | 64 |
| | | 5.2.3 | XUCORE | 64 |
| | | 5.2.4 | XUTIO | 65 |
| | | 5.2.5 | XUMAINT | 67 |
| | | 5.2.6 | XUSITEMGR | 72 |
| | | 5.2.7 | XUPROG | 76 |
| | | 5.2.8 | XU-SPL-MGR | 83 |
| | | 5.2.9 | XUSPY | 84 |
| | | 5.2.10 | XUTM MGR | 90 |
| | | 5.2.11 | XUSER | 93 |
| | | 5.2.12 | Parent of Queuable Options [ZTMQUEUABLE OPTIONS] | 97 |
| | | 5.2.13 | SYSTEM COMMAND OPTIONS [XUCOMMAND] | 98 |
| | | 5.2.14 | Extended-Action Options | 101 |
| | | 5.2.15 | Server Options | 102 |
| | | 5.2.16 | Options Attached to Menus for Other Software | 102 |
| | | 5.2.17 | DEA ePCS Utility | 103 |
| | 5.3 | Options | —Listed Alphabetically by Name | 105 |
| | | 5.3.1 | Kernel | 105 |
| | | 5.3.2 | Toolkit | 213 |
| 6 | Arch | iving and | Purging | 226 |
| | 6.1 | Archivi | ng | 226 |
| | 6.2 | Purging | Ţ | 226 |
| 7 | Calla | ble Entry | Points | 228 |
| 8 | Direc | t Mode U | tilities | 244 |
| 9 | Remo | ote Proced | lure Calls (RPCs) | 248 |
| 10 | Exter | nal Relati | ions | 254 |
| | 10.1 | Externa | l Relations with Other VistA Software | 254 |

| | 10.2 | External Relations with M Operating Systems | 254 |
|-------|--------|---|-----|
| | 10.3 | Required Software | 255 |
| | 10.4 | DBA Approvals and Integration Agreements (IAs) | 255 |
| | 10.5 | IAs—Current List for Kernel or Kernel Toolkit as Custodian | 256 |
| | 10.6 | IAs—Detailed Information | 256 |
| | 10.7 | IAs—Current List for Kernel or Kernel Toolkit as Subscriber | 257 |
| 11 | Interr | nal Relations | 258 |
| | 11.1 | Independence of Options | 258 |
| 12 | Softw | vare-wide Variables | 260 |
| 13 | SACC | C Exemptions | 262 |
| 14 | Globa | al Protection, Translation, and Journaling | 266 |
| | 14.1 | Globals in VAH | 266 |
| | 14.2 | Globals in MGR | 267 |
| 15 | Softw | vare Product Security | 270 |
| | 15.1 | Security Management | 270 |
| | 15.2 | Mail Groups, Alerts, and Bulletins | 270 |
| | | 15.2.1 Mail Groups | 270 |
| | | 15.2.2 Alerts | 270 |
| | | 15.2.3 Bulletins | 271 |
| | 15.3 | Remote Systems | 279 |
| | 15.4 | Interfaces | 279 |
| | 15.5 | Electronic Signatures | 280 |
| | 15.6 | Security Keys | 280 |
| | 15.7 | File Security | 282 |
| | 15.8 | Official Policies | 285 |
| Gloss | sary | | 286 |
| Index | x | | 292 |

Contents

Figures and Tables

Figures

| Figure 1. Parameters—Enter/ | Edit Kernel Site Parameters menu option | 4 |
|-------------------------------|--|------|
| | REDIT Routine: Editing parameters in the PARAMETER | |
| Figure 3. Parameters—Audit- | -related menu options | 10 |
| Figure 4. Spooler Site Parame | eters Edit menu option | 12 |
| Figure 5. Menus—Generating | g menu diagrams | 63 |
| Figure 6. XUCORE—Menu t | tree diagram | 64 |
| Figure 7. XUTIO—Menu tree | e diagram | 65 |
| Figure 8. XUMAINT—Menu | ı tree diagram | 67 |
| Figure 9. XUSITEMGR—Me | enu tree diagram | 72 |
| Figure 10. XUPROG—Menu | tree diagram | 76 |
| Figure 11. XU-SPL-MGR—N | Menu tree diagram | 83 |
| Figure 12. XUSPY—Menu tr | ree diagram | 84 |
| Figure 13. XUTM MGR—M | enu tree diagram | 90 |
| Figure 14. XUSER—Menu tr | ree diagram | 93 |
| Figure 15. ZTMQUEUABLE | OPTIONS—Menu tree diagram | 97 |
| Figure 16. XUCOMMAND— | -Menu tree diagram | 98 |
| Figure 17. Security Keys—O | btaining security key information for Kernel | 280 |
| Figure 18. File Security—Sar | mple user dialogue to obtain file security | 283 |
| Figure 19. File Security—Rec | commended Kernel file security access | 284 |
| Tables | | |
| Table 1. Documentation revis | sion history | iii |
| Table 2. Documentation syml | bol descriptions | xvii |
| Table 3. Parameters—Kernel | site parameter files | 3 |
| Table 4. Parameters—KERN | EL SYSTEM PARAMETERS file (#8989.3) | 4 |
| Table 5. Parameters—KERN | EL PARAMETERS file (#8989.2) | 7 |
| July 1995 Revised May 2013 | Kernel Technical Manual Version 8.0 | xiii |

Figures and Tables

| Table 6. Parameters—PARAMETER DEFINITION file (#8989.51) | 7 |
|---|-----|
| Table 7. Parameters—Audit-related parameters | 11 |
| Table 8. Parameters—Spooler-related parameters | 12 |
| Table 9. Routines—Manager account routines | 13 |
| Table 10. Routines—Kernel and Toolkit Production account routines | 15 |
| Table 11. Routines—Virgin installs | 30 |
| Table 12. Globals—VA FileMan-compatible storage | 34 |
| Table 13. Globals—Not VA FileMan-compatible storage | 37 |
| Table 14. Globals—Storage used for additional files during virgin installation | 37 |
| Table 15. Files—Distributed with Kernel and Kernel Toolkit | 38 |
| Table 16. Files—Kernel virgin installation files | 59 |
| Table 17. Protocols—Extended-action options | 101 |
| Table 18. Options—Server options | 102 |
| Table 19. Options—Attached to menus for other software | 102 |
| Table 20. Options—DEA ePCS Utility | 103 |
| Table 21. Options—Exported Kernel options | 105 |
| Table 22. Options—Exported Toolkit options | |
| Table 23. Options—Kernel purging options | 226 |
| Table 24. APIs (Callable Entry Points)—Supported and controlled subscription | 228 |
| Table 25. Direct Mode Utilities | 244 |
| Table 26. Remote Procedure Calls (RPCs)—Kernel and Kernel Toolkit | 248 |
| Table 27. Variables—Defined at all times | 260 |
| Table 28. Variables—Defined while a user is in the menu system | 260 |
| Table 29. Variables—Defined while a user is in the menu system with alpha-beta tracking | 261 |
| Table 30. SAC Exemptions | 262 |
| Table 31. Globals in VAH account—Protection, translation and journaling information | 266 |
| Table 32. Globals in MGR account—Protection, translation and journaling information | 267 |
| Table 33. Bulletins—Kernel and Kernel Toolkit | 271 |
| Table 34 Security Keys—Kernel and Kernel Toolkit | 280 |

Orientation

How to Use this Manual

Throughout this manual, advice and instruction are offered about Kernel 8.0 and Kernel Toolkit 7.3 routines, files, options, application program interfaces (APIs), direct mode utilities, and other system-related information provided for overall Veterans Health Information Systems and Technology Architecture (VistA) system management and application developers.

Intended Audience

The intended audience of this manual is the following stakeholders:

- Information Resource Management (IRM)—System administrators at Department of Veterans Affairs (VA) sites who are responsible for computer management and system security on the VistA M Servers.
- Product Development (PD)—VistA legacy development teams.
- Information Security Officers (ISOs)—Personnel at VA sites responsible for system security.
- Product Support (PS).

Legal Requirements



CAUTION: To protect the security of VistA systems, distribution of this software for use on any other computer system by VistA sites is prohibited. All requests for copies of Kernel for non-VistA use should be referred to the VistA site's local Office of Information Field Office (OIFO).

Otherwise, there are no special legal requirements involved in the use of Kernel.

Disclaimers

This manual provides an overall explanation of the Kernel software; however, no attempt is made to explain how the overall VistA programming system is integrated and maintained. Such methods and procedures are documented elsewhere. We suggest you look at the various VA home pages on the Internet and VA Intranet for a general orientation to HealtheVet-VistA. For example, go to the Office of Information and Technology (OIT) VistA Development Intranet Website: http://vista.med.va.gov



DISCLAIMER: The appearance of any external hyperlink references in this manual does not constitute endorsement by the Department of Veterans Affairs (VA) of this Website or the information, products, or services contained therein. The VA does not exercise any editorial control over the information you may find at these locations. Such links are provided and are consistent with the stated purpose of this VA Intranet Service.

Documentation Conventions

This manual uses several methods to highlight different aspects of the material:

• Various symbols are used throughout the documentation to alert the reader to special information. The following table gives a description of each of these symbols:

Table 2. Documentation symbol descriptions

| Symbol | Description |
|------------|--|
| (1) | NOTE/REF: Used to inform the reader of general information including references to additional reading material. |
| A | CAUTION/DISCLAIMER: Used to caution the reader to take special notice of critical information. |

- Descriptive text is presented in a proportional font (as represented by this font).
- Conventions for displaying TEST data in this document are as follows:
 - The first three digits (prefix) of any Social Security Numbers (SSN) will begin with either "000" or "666".
 - o Patient and user names will be formatted as follows: [Application Name]PATIENT,[N] and [Application Name]USER,[N] respectively, where "Application Name" is defined in the Approved Application Abbreviations document and "N" represents the first name as a number spelled out and incremented with each new entry. For example, in Kernel (KRN) test patient and user names would be documented as follows: KRNPATIENT,ONE; KRNPATIENT,TWO; KRNPATIENT,THREE; etc.
- "Snapshots" of computer commands and online displays (i.e., screen captures/dialogues) and computer source code, if any, are shown in a *non*-proportional font and may be enclosed within a box.
 - User's responses to online prompts will be **bold** typeface and highlighted in yellow (e.g., <<u>Enter></u>).
 - Emphasis within a dialogue box will be **bold** typeface and highlighted in blue (e.g., STANDARD LISTENER: RUNNING).
 - o Some software code reserved/key words will be **bold** typeface with alternate color font.
 - References to "<Enter>" within these snapshots indicate that the user should press the
 Enter> key on the keyboard. Other special keys are represented within <> angle brackets.
 For example, pressing the PF1 key can be represented as pressing <PF1>.
 - o Author's comments are displayed in italics or as "callout" boxes.



NOTE: Callout boxes refer to labels or descriptions usually enclosed within a box, which point to specific areas of a displayed image.

- This manual refers to the M programming language. Under the 1995 American National Standards Institute (ANSI) standard, M is the primary name of the MUMPS programming language, and MUMPS will be considered an alternate name. This manual uses the name M.
- Descriptions of direct mode utilities are prefaced with the standard M ">" prompt to emphasize that the call is to be used *only in direct mode*. They also include the M command used to invoke the utility. The following is an example:

>D ^XUP

• All uppercase is reserved for the representation of M code, variable names, or the formal name of options, field/file names, and security keys (e.g., the XUPROGMODE security key).

Documentation Navigation

This document uses Microsoft® Word's built-in navigation for internal hyperlinks. To add **Back** and **Forward** navigation buttons to your toolbar, do the following:

- 1. Right-click anywhere on the customizable Toolbar in Word 2007 (not the Ribbon section).
- 2. Select **Customize Quick Access Toolbar** from the secondary menu.
- 3. Press the drop-down arrow in the "Choose commands from:" box.
- 4. Select **All Commands** from the displayed list.
- 5. Scroll through the command list in the left column until you see the **Back** command (green circle with arrow pointing left).
- 6. Click/Highlight the **Back** command and press **Add** to add it to your customized toolbar.
- 7. Scroll through the command list in the left column until you see the **Forward** command (green circle with arrow pointing right).
- 8. Click/Highlight the Forward command and press **Add** to add it to your customized toolbar.
- 9. Press **OK**.

You can now use these **Back** and **Forward** command buttons in your Toolbar to navigate back and forth in your Word document when clicking on hyperlinks within the document.



NOTE: This is a one-time setup and will automatically be available in any other Word document once you install it on the Toolbar.

How to Obtain Technical Information Online

Exported VistA M Server-based software file, routine, and global documentation can be generated through the use of Kernel, MailMan, and VA FileMan utilities.



NOTE: Methods of obtaining specific technical information online will be indicated where applicable under the appropriate section.

REF: For further information, see the *Kernel Technical Manual*.

Help at Prompts

VistA M Server-based software provides online help and commonly used system default prompts. Users are encouraged to enter question marks at any response prompt. At the end of the help display, you are immediately returned to the point from which you started. This is an easy way to learn about any aspect of VistA M Server-based software.

Obtaining Data Dictionary Listings

Technical information about VistA M Server-based files and the fields in files is stored in data dictionaries (DD). You can use the List File Attributes option on the Data Dictionary Utilities submenu in VA FileMan to print formatted data dictionaries.



REF: For details about obtaining data dictionaries and about the formats available, see the "List File Attributes" chapter in the "File Management" section of the *VA FileMan Advanced User Manual*.

Assumptions

This manual is written with the assumption that the reader is familiar with the following:

- VistA computing environment:
 - o Kernel—VistA M Server software
 - o VA FileMan data structures and terminology—VistA M Server software
- Microsoft Windows environment
- M programming language

Reference Materials

Readers who wish to learn more about Kernel should consult the following:

- Kernel Release Notes
- Kernel Installation Guide
- Kernel Systems Management Guide
- Kernel Developer's Guide
- Kernel Technical Manual (this manual)
- Kernel Security Tools Manual
- Kernel VA Intranet Website: http://vista.med.va.gov/kernel/index.asp
 This site contains other information and provides links to additional documentation.

VistA documentation is made available online in Microsoft® Word format and in Adobe® Acrobat Portable Document Format (PDF). The PDF documents *must* be read using the Adobe® Acrobat Reader, which is freely distributed by Adobe® Systems Incorporated at the following Website: http://www.adobe.com/

VistA documentation can be downloaded from the VHA Software Document Library (VDL) Website: http://www.va.gov/vdl/

VistA documentation and software can also be downloaded from the Product Support (PS) anonymous directories:

Preferred Method download.vista.med.va.gov



NOTE: This method transmits the files from the first available FTP server.

Albany OIFO ftp.fo-albany.med.va.gov
 Hines OIFO ftp.fo-hines.med.va.gov
 Salt Lake City OIFO ftp.fo-slc.med.va.gov

1 Introduction

Kernel provides VistA's computing environment. Users of VistA software work in a computing environment structured by Kernel. Managers of VistA computer systems track the users of their systems and resolve problems by using Kernel options. Developers of VistA application software rely on tools provided by Kernel to perform routine programming tasks.

By offering a computing environment that hides the non-standard features of M, Kernel frees VistA users, programmers, and system managers from dependence on any one vendor's implementation of M. This allows VistA to shift easily to new hardware and software platforms as computer science advances into the twenty-first century.

The purpose of this manual is to provide information about the structure of the set of software utilities known as Kernel. Two major affiliated software applications, VA FileMan and MailMan, are excluded since they are documented elsewhere. This material is presented for reference by VistA system managers and application programmers and by others who are using Kernel.

Introduction

2 Implementation and Maintenance

The *Kernel Installation Guide* has detailed information regarding the installation of Kernel. Installing Kernel both on a system having a previous version of Kernel present and on a system without Kernel (a "virgin" install) is explained in the *Kernel Installation Guide*. It also contains many requirements and recommendations regarding how Kernel should be configured. Be sure to read it before attempting to install Kernel.

Other sections in this manual contain recommendations for global mapping, journaling, translation, and replication. There is also a section containing recommendations for purging in Kernel.

2.1 Kernel Site Parameters

This section lists the site parameters that can be set to customize the operation of the various components of Kernel.

2.2 Kernel 8.0 Site Parameters File Changes

Kernel 8.0 exports three central site parameter files, where before it only exported one. The three files are:

Table 3. Parameters—Kernel site parameter files

| File | Description |
|---------------------------------------|---|
| MAILMAN SITE PARAMETERS (#4.3) | Stored in ^XMB, this file formerly contained Kernel's site parameters along with Mailman's. Due to software separation and namespace considerations, Mailman's site parameters continue to be stored in this file, but Kernel's site parameters have been moved to the KERNEL SYSTEM PARAMETERS file (#8989.3). |
| KERNEL SYSTEM PARAMETERS (#8989.3) | Kernel's main site parameters that were formerly stored in the MAILMAN SITE PARAMETERS file (#4.3) are now stored in this file. |
| KERNEL PARAMETERS (#8989.2) | This file holds parameters that Kernel uses, which the site is allowed to change. It is not restricted solely to site parameters. The file makes use of a DEFAULT value field and a REPLACEMENT value field for each parameter. |

2.3 Kernel System Parameters—Stored in File #8989.3

The Kernel system parameters are stored in the KERNEL SYSTEM PARAMETERS file (#8989.3).

Figure 1. Parameters—Enter/Edit Kernel Site Parameters menu option

Operations Management ... [XUSITEMGR]
Kernel Management Menu... [XUKERNEL]
Enter/Edit Kernel Site Parameters [XUSITEPARM]

Table 4. Parameters—KERNEL SYSTEM PARAMETERS file (#8989.3)

| Parameters (Fields) | Description |
|--------------------------------|---|
| AGENCY CODE | This field defines what agency uses this computer. It sets a flag which can be accessed by applications programs which need to know this information. |
| ASK DEVICE TYPE AT SIGN- ON | This is the default for whether a user/terminal should be asked for their Terminal Type at signon. This is overridden by a similar field in the DEVICE (#3.5) and NEW PERSON (#200) files. If set to YES, then an ANSI DA is sent to the terminal to collect the terminal's DEVICE ATTRIBUTES message. If it is a known one, then the Terminal Type is set to this. Otherwise the user is prompted. If set to NO, then the one from the LAST SIGN-ON field or device subtype is used. |
| AUTO-GENERATE ACCESS CODES | If this field is set to YES , the person assigning access codes must choose one of the automatically generated codes that are presented. Other codes are only accepted if this field is set to NO . |
| BYPASS DEVICE LOCK-OUT | Setting this field to YES causes all device lockout checking to be bypassed. This means that during signon the checks against the DEVICE file (#3.5) for OUT OF SERVICE?, SECURITY and PROHIBITED TIMES FOR SIGN-ON will be skipped. Can be overridden by the PERFORM DEVICE CHECKING field in the DEVICE file (#3.5). |
| DEFAULT # OF ATTEMPTS | This is the default number of attempts that a user is allowed when trying to sign on before the device is locked. This field is overridden by a similar field in the DEVICE file (#3.5). ALL checking for device lockout can be bypassed by setting the BYPASS DEVICE LOCK-OUT field. |
| DEFAULT AUTO-MENU | This is the default for whether auto-menu is turned ON or OFF. It is overridden by a similar field in the DEVICE file (#3.5). |
| DEFAULT INSTITUTION | This field is used to define a default institution that will be assigned to the user's institution (DUZ(2)) for any user that does not have one. |
| DEFAULT LANGUAGE | This is the default language used to set the DUZ("LANG") flag for each user. VA FileMan uses this setting to enable the display of language-specific dates and times, numeric formats, and dialogues. |

| Parameters (Fields) | Description |
|--------------------------------|--|
| DEFAULT LOCK-OUT TIME | This is the default time in seconds that a locked device <i>must</i> be idle before another signon attempt is allowed. This time is overridden by a similar field in the DEVICE file (#3.5). ALL checking for device lockout is ignored if the BYPASS DEVICE LOCK-OUT field is set to YES . |
| DEFAULT MULTIPLE SIGN- ON | This is the default value for whether users may sign on at more than one terminal at a time. It is overridden by similar fields in the DEVICE (#3.5) and NEW PERSON (#200) files. |
| DEFAULT TIMED-READ (SECONDS))) | This is the default time-out for all READs and is overridden by a similar field in the DEVICE file (#3.5). |
| DEFAULT TYPE-AHEAD | This is the default as to whether or not Type-Ahead is allowed. It is overridden by a similar field in the DEVICE file (#3.5). |
| DEVICE TO AUDIT | REF: For information on this parameter, see the "Kernel System Parameters—Stored in File #8989.3" section in this chapter. |
| FAILED ACCESS ATTEMPTS | REF: For information on this parameter, see the "Kernel System Parameters—Stored in File #8989.3" section in this chapter. |
| INITIATE AUDIT | REF: For information on this parameter, see the "Kernel System Parameters—Stored in File #8989.3" section in this chapter. |
| INTERACTIVE USER'S PRIORITY | This field changes the priority of interactive users on the system at signon time. There is a danger that using this field will cause the users to have poor response time from the computer. |
| IP SECURITY ON | This field turns on or off the IP security "Three strikes and you are out" code. This is used to lock an IP address if there are too many failed/invalid signon attempts. It is similar to the device lockout. |
| | Use the Release IP lock option [XU IP RELEASE] to release the lock on an IP address. |
| | Use the Edit Site IP lockout option [XU SITE LOCKOUT] to edit the Kernel System Parameters for IP lockout and/or User lockout and Terminal server list entry. |
| LIFETIME OF VERIFY CODE | This is the number of days that a Verify code remains valid. After this time the user must choose a new Verify code. |
| LOG RESOURCE USAGE? | This YES/NO field is used to indicate whether resource usage data such as CPU seconds, DIO, BIO, etc. will be collected in ^XUCP(. |
| LOG SYSTEM RT? | A subfield in the VOLUME SET multiple. Setting this field to YES enables system response time logging, which only takes place if the necessary code exists in the application software. |

| Parameters (Fields) | Description |
|--|--|
| MAX SIGNON ALLOWED | A subfield in the VOLUME SET multiple. This field defines the maximum number of jobs that XUS allows to sign on to this VOLUME SET or CPU. It is the number of processes (interactive, background, and system) that can be active on the machine at any one time. When reached, Kernel will prohibit logons. |
| MAX SPOOL DOCUMENTS PER USER | REF: For information on this parameter, see the "Spooler Site Parameters" section in this chapter. |
| MAX SPOOL DOCUMENT LIFE-SPAN | REF: For information on this parameter, see the "Spooler Site Parameters" section in this chapter. |
| MAX SPOOL LINES PER USER | REF: For information on this parameter, see the "Spooler Site Parameters" section in this chapter. |
| NAMESPACE TO AUDIT | REF: For information on this parameter, see the "Kernel System Parameters—Stored in File #8989.3" section in this chapter. |
| NEW PERSON IDENTIFIERS | Holds M code to Set the DR variable to the string of fields (not a template) to be used as identifiers when adding entries to the NEW PERSON file (#200). |
| OPTION AUDIT | REF: For information on this parameter, see the "Kernel System Parameters—Stored in File #8989.3" section in this chapter. |
| OPTION TO AUDIT (Multiple) | REF: For information on this parameter, see the "Kernel System Parameters—Stored in File #8989.3" section in this chapter. |
| ROUTINE MONITORING, ROUTINE N-SPACE TO MONITOR | These fields support routine auditing. REF: For more information, see the Kernel Security Tools Manual. |
| TERMINATE AUDIT | REF: For information on this parameter, see the "Kernel System Parameters—Stored in File #8989.3" section in this chapter. |
| USER TO AUDIT | REF: For information on this parameter, see the "Kernel System Parameters—Stored in File #8989.3" section in this chapter. |
| VOLUME SET (Multiple) | This is the name of each CPU or Volume Set in the domain. Within each Volume Set, you can set: MAX SIGN-ON ALLOWED and LOG SYSTEM RT?. |

2.4 Kernel Parameters—Stored in File #8989.2

Kernel does *not* export an option to edit these parameters. The KERNEL PARAMETERS file (#8989.2) holds parameters that Kernel uses and the site is allowed to change. It is not restricted solely to site parameters. The file makes use of a DEFAULT value field and a REPLACEMENT value field for each parameter. Rather than having a specific field for each parameter, one multiple holds all parameters.

Kernel currently stores the following active parameters in this file:

Table 5. Parameters—KERNEL PARAMETERS file (#8989.2)

| Parameters (Fields) | Description |
|------------------------|---|
| XUEDIT CHARACTERISTICS | You can enter the name of a replacement for the standard Edit User Characteristics template in the REPLACEMENT field. Kernel will then use the replacement for the Edit User Characteristics option. |
| XUNEW USER | You can enter the name of a template to use in the Add a New User to the System option in the REPLACEMENT field. Kernel will then use the replacement template for the Add a New User to the System option. |
| XUREACT USER | You can enter the name of a template to use in the Reactivate a User option in the REPLACEMENT field. Kernel will then use the replacement template for the Reactivate a User option. |
| XUSER COMPUTER ACCOUNT | You can enter the name of a help frame in the REPLACEMENT field. Kernel will then use the replacement help frame instead of the standard one when printing the computer access letter from the Add a New User to the System option. |

2.5 Kernel Parameters—Stored in File #8989.51

Additional Kernel parameters are stored in the PARAMETER DEFINITION file (#8989.51).

Table 6. Parameters—PARAMETER DEFINITION file (#8989.51)

| Parameters (Fields) | Description |
|---------------------|---|
| XPAR ALL ENTITIES | All Entities: This is a "dummy" parameter definition that is used by XPARLIST to get a list of all entities. The Allowable Entities multiple for this parameter should list all entities defined in PARAMETERS. |
| XPAR MY NEW PARAM | Test MY new parameters |
| XPAR TEST DATE/TIME | Test Date/Time: Test parameter entry for a single valued date. |

| Parameters (Fields) | Description |
|------------------------|--|
| XPAR TEST FREE TEXT | Test Free Text: Test parameter entry for single valued free text. |
| XPAR TEST ME | TEST ME. |
| XPAR TEST MULTIPLE | Test Everything: This is a test of a parameter that allows multiple instances and multiple entities. |
| | PRECEDENCE: 1 ENTITY FILE: SYSTEM |
| | PRECEDENCE: 2 ENTITY FILE: DIVISION |
| | PRECEDENCE: 3 ENTITY FILE: SERVICE |
| | PRECEDENCE: 4 ENTITY FILE: LOCATION |
| | PRECEDENCE: 5 ENTITY FILE: PACKAGE |
| | PRECEDENCE: 6 ENTITY FILE: CLASS |
| | PRECEDENCE: 7 ENTITY FILE: TEAM |
| | PRECEDENCE: 8 ENTITY FILE: USER |
| XPAR TEST MULTIPTR | Test Multiple Pointer. |
| XPAR TEST NUMERIC | Test Numeric: Test parameter entry for numeric data. |
| XPAR TEST POINTER | Test Pointer: Test parameter entry for pointer types. |
| XPAR TEST PWP | Test Multiple WP with Pointer Instance |
| XPAR TEST SET OF CODES | Test Set of Codes: Test parameter entry of a set of codes. |
| XPAR TEST WP | Test WP: Test parameter entry for word-processing (WP) values. |
| XPAR TEST YES/NO | Test Yes/No. |
| XPD PATCH HFS SERVER | Patch module HFS server: This parameter holds the name of the server to send email to when a KIDS Host File Server (HFS) file is made. |

| Parameters (Fields) | Description |
|--------------------------|---|
| XQ MENUMANAGER PROMPT | (Released with Kernel Patch XU*8.0*614) This parameter allows sites to change the default < TEST ACCOUNT> prompt to another value, such as <legacy system=""> in menu prompts of non-production VistA systems. The text defined by this parameter is inserted in the MenuMan (Menu Manager) prompts. If no text is defined, the hard-coded default is " < TEST ACCOUNT>". Alternatives could be:</legacy> |
| | " <legacy system="">"</legacy> |
| | • " <contingency>"</contingency> |
| | • " <read only="">"</read> |
| | Or, any other value from 3 to 20 characters, depending on the purpose of the non-production VistA system. |
| XQAL BACKUP REVIEWER | Backup Reviewer for Unprocessed Alerts: This parameter contains information about the Backup Reviewer for unprocessed alerts. This person will be sent the alerts for the specified entity that remain unprocessed by the original recipients. |
| | PRECEDENCE: 50 ENTITY FILE: SYSTEM |
| | PRECEDENCE: 40 ENTITY FILE: DIVISION |
| | PRECEDENCE: 35 ENTITY FILE: SERVICE |
| | PRECEDENCE: 1 ENTITY FILE: USER |
| XUEPCS REPORT DEVICE | (Released with Kernel Patch XU*8.0*580) ePCS Device Definition for Reports: Enter a device from the DEVICE file (#3.5) for the ePCS report output. |
| XUS CCOW VAULT PARAM | CCOW Vault Parameter: This parameter holds the application passcode for the CCOW vault. |
| XUS-XUP SET ERROR TRAP | Set error trap in XUP: This parameter controls if XUP will set up an ERROR trap for the user. |
| | PRECEDENCE: 1 ENTITY FILE: USER |
| | PRECEDENCE: 2 ENTITY FILE: SYSTEM |
| XUS-XUP VPE | Drop into VPE: This parameter controls if a user when exiting XUP is dropped into VPE or right to the ">" prompt. |
| | PRECEDENCE: 1 ENTITY FILE: USER |
| | PRECEDENCE: 2 ENTITY FILE: SYSTEM |
| XUSC1 DEBUG | Set Debug mode for XUSC1: This parameter controls if the XUSC1 client code records debug information into the ^TMP global. |

| Parameters (Fields) | Description |
|-----------------------------|---|
| XUSNPI QUALIFIED IDENTIFIER | NPI QUALIFIED IDENTIFIER: This is a mapping of NPI ID name to the files that hold the data. |

2.5.1 XPAREDIT Routine

Use the **XPAREDIT** routine to update the parameters in the PARAMETER DEFINITION file (#8989.51).

To edit the DEA ePCS Utility parameter, perform the following procedure:

- 1. From the programmer prompt, enter the following code:
 - D ^XPAREDIT
- 2. At the "Select PARAMETER DEFINITION NAME:" prompt, enter the parameter you want to edit.

Figure 2. Parameters—XPAREDIT Routine: Editing parameters in the PARAMETER DEFINITION file (#8989.51)

```
>D ^XPAREDIT

--- Edit Parameter Values ---

Select PARAMETER DEFINITION NAME:
```

2.6 Audit-related Site Parameters

Figure 3. Parameters—Audit-related menu options

```
System Security... [XUSPY]
Audit Features ... [XUAUDIT MENU]
Maintain System Audit Options... [XUAUDIT MAINT]
Establish System Audit Parameters [XUAUDIT]
```

You can edit audit-related site parameters using the Establish System Audit Parameters option (the fields are also reachable from the Enter/Edit Kernel Site Parameters option).



REF: For more information on auditing, see the *Kernel Security Tools Manual*.

Table 7. Parameters—Audit-related parameters

| Parameters (Fields) | Description |
|---------------------------------|--|
| INITIATE AUDIT | This field indicates the date when an audit begins. The OPTION AUDIT field defines the nature of the audit that will be performed. Auditing is only done if there is both INITIATE AUDIT and TERMINATE AUDIT data. |
| TERMINATE AUDIT | This field indicates when audits will end. The start date is set in the INITIATE AUDIT field. |
| OPTION AUDIT | This field indicates what should be audited between the INITIATE AUDIT date and TERMINATE AUDIT date fields. The OPTION TO AUDIT Multiple along with the NAMESPACE TO AUDIT Multiple holds the lists of specific options that would be audited (choosing "s"). The USER TO AUDIT Multiple holds the list of users that would be audited (choosing "u"). The choices are: |
| | • n—NO AUDIT |
| | a—ALL OPTIONS AUDITED |
| | s—SPECIFIC OPTIONS AUDITED |
| | u—USERS AUDITED |
| DEVICE TO AUDIT (Multiple) | This field is referenced when the FAILED ACCESS ATTEMPT AUDIT field is set to "D" or "DR." It is used to specify the logical names of the devices on which to audit failed attempts. |
| NAMESPACE TO AUDIT (Multiple) | This field holds a software namespace. All options within that namespace will be audited if the OPTION AUDIT Field is set to "s" (specific options). |
| OPTION TO AUDIT (Multiple))) | This field holds the name of an option that will be audited if the OPTION AUDIT field is set to "s" (specific options). |
| USER TO AUDIT (Multiple) | This field identifies a user whose use of options will be audited if the OPTION AUDIT field is set to "u" (users audited). |
| FAILED ACCESS ATTEMPT AUDIT | This field indicates whether an audit log is to be generated for failed access attempts. Audits can be done for all devices or specified devices only. Recording of what is entered is optional: |
| | A—ALL DEVICES/NO TEXT RECORDED |
| | D—SPECIFIED DEVICES/NO TEXT RECORDED |
| | AR—ALL DEVICES/TEXT RECORDED |
| | DR—SPECIFIED DEVICES/TEXT RECORDED |
| | N—NO AUDIT |

2.7 Spooler Site Parameters

Figure 4. Spooler Site Parameters Edit menu option

```
Spool Management... [XU-SPL-MGR]
Spooler Site Parameters Edit [XU-SPL-SITE]
```

You can edit spooler-related site parameters with the Spooler Site Parameters Edit option (the fields are also reachable from the Enter/Edit Kernel Site Parameters option).



REF: For more information on the Spooler, see the "Spooling" chapter in the *Kernel Security Tools Manual*.

Table 8. Parameters—Spooler-related parameters

| Parameters (Fields) | Description |
|---------------------------------|---|
| MAX SPOOL LINES PER USER | This field holds the maximum number of lines of spooled output a user is allowed. If the user has more than this number then they will not be allowed to spool any more until some of their spool documents are deleted. This only controls the granting of new spool documents and does <i>not</i> terminate a job that is running that has gone over the limit. Recommended value 9999. |
| MAX SPOOL DOCUMENTS PER USER | This field limits the number of spool documents that any user can have on the system. Recommended value 10-100. |
| MAX SPOOL DOCUMENT LIFE-SPAN | This field controls the number of days that a spooled document will be allowed to remain in the spooler before deletion by the XU-SPL-PURGE option that needs to be setup to run in the background. |

2.8 TaskMan Site Parameters

There are three separate groups of site parameters for TaskMan. They are stored in the following files:

- TASKMAN SITE PARAMETERS (#14.7)
- UCI ASSOCIATION (#14.6)
- VOLUME SET (#14.5)



REF: For information about configuring TaskMan's site parameters, see the "TaskMan System Management: Configuration" chapter in the *Kernel Systems Management Guide*.

3 Routines

This chapter provides information related to all executable routines exported with Kernel and Kernel Toolkit. Do *not* delete any routines with the exception of any initialization routines, which *can* be deleted *after* installation.



NOTE: This chapter lists the routines alphabetically and by category. Other routine information, such as the Routine Description, Size Histogram, Routine %Index, etc., can be generated through the use of Kernel Utilities.

3.1 Manager Account Routines

<u>Table 9</u> lists the Manager Account routines:

Table 9. Routines—Manager Account routines

| Routine | Description |
|----------|--|
| %ZIS | Device Handler. |
| %ZIS1 | Device Handler: Device input. |
| %ZIS2 | Device Handler: Checks. |
| %ZIS3 | Device Handler: Device types and parameters. |
| %ZIS5 | Device lookup. |
| %ZIS6 | Device Handler: Resources. |
| %ZIS7 | Device Handler: Help. |
| %ZISC | Close logic for devices. |
| %ZISP | Collect screen parameters: Graphic set. |
| %ZISS | Collect screen parameters. |
| %ZISS1 | Collect screen parameters (continued). |
| %ZISS2 | Collect screen parameters: Graphic set. |
| %ZISUTL | Device Handler: Utility routine. |
| %ZTER | Kernel Error Trap to log errors. |
| %ZTER1 | Kernel Error Trap to log errors (continued). |
| %ZTLOAD | TaskMan: Application Program Interface: Entry Points. |
| %ZTLOAD1 | TaskMan: Application Program Interface: Part 1: Queue. |
| %ZTLOAD2 | TaskMan: Application Program Interface: Part 2: Queue. |

| Routine | Description |
|----------|---|
| %ZTLOAD3 | TaskMan: Task Requeue. |
| %ZTLOAD4 | TaskMan: Application Program Interface: Is Queued? |
| %ZTLOAD5 | TaskMan: Application Program Interface: Task status. |
| %ZTLOAD6 | TaskMan: Application Program Interface: Dequeue. |
| %ZTLOAD7 | TaskMan: Utilities. |
| %ZTM | TaskMan: Manager: Part 1: Main Loop. |
| %ZTM0 | TaskMan: Manager: Part 2: Begin. |
| %ZTM1 | TaskMan: Manager: Part 3: Validate Task. |
| %ZTM2 | TaskMan: Manager: Part 4: Link Handling 1. |
| %ZTM3 | TaskMan: Manager: Part 5: Link Handling 2. |
| %ZTM4 | TaskMan: Manager: Part 6: Waiting List. |
| %ZTM5 | TaskMan: Manager: Part 7: Short Subroutines. |
| %ZTM6 | TaskMan: Manager: Part 8: Load Balancing. |
| %ZTMOVE | Easier multi-CPU routine transfers. |
| %ZTMS | TaskMan: Submanager: Part 1: Entry and Trap functions. |
| %ZTMS0 | TaskMan: Submanager: Part 2: Trap functions. |
| %ZTMS1 | TaskMan: Submanager: Part 3: Loop and Get Task. |
| %ZTMS2 | TaskMan: Submanager: Part 4: Unload, Get Device. |
| %ZTMS3 | TaskMan: Submanager: Part 5: Run Task. |
| %ZTMS4 | TaskMan: Submanager: Part 6: Setup, Cleanup. |
| %ZTMS7 | TaskMan: Submanager: GetNext. |
| %ZTMSH | TaskMan: Submanager: Utility: Header Page. |
| XUCIDTM | Swap UCIs DSM-11. |
| XUCIMSM | Swap UCIS for MSM-UNIX. |
| XUCIMSQ | Swap UCIs M/SQL. |
| XUCIVXD | Swap UCIs VAX/DSM. |
| ZIS4VXD | Device Handler: Spool specific code (VAX DSM). |
| ZISETDTM | Initialize DEVICE file (#3.5) for D7. This routine initializes the DEVICE file (#3.5) with the current port number or updates the device file if new hardware has been added. |
| ZISETMSM | Initialize DEVICE file (#3.5) for MSM-68. This routine initializes the DEVICE file (#3.5) with the current port number. |
| ZISETVXD | Initialize DEVICE file (#3.5). This routine initializes the DEVICE file (#3.5) with the current port number. |
| ZISFMSM | HOST files: Code for MSM. |
| ZISFVXD | HOST files: Code for VAX DSM. |
| ZISHMSM | Host files: Control for MSM. |

| Routine | Description |
|----------|---|
| ZISHVXD | VAX DSM Host file control. |
| ZISX | Executes nodes in the ^%ZIS global. |
| ZOSFMSM | Sets up ^%ZOSF for MSM-UNIX systems. |
| ZOSFVXD | ZOSF table for VAX DSM 3.3, 4, and 6. |
| ZOSV2VXD | Capacity Management: Performance Data. |
| ZOSVMSM | MSM-PC/PLUS: \$View commands. |
| ZOSVVXD | View commands and special functions. |
| ZTBKCDTM | DTM: Block count. |
| ZTBKCMSM | MSM: Block count. |
| ZTBKCVXD | VAX DSM: Block count. |
| ZTMB | TaskMan: Manager: Boot/ Option: ZTMRESTART. |
| ZTMCHK | TaskMan: Option: ZTMCHECK: Part 1. |
| ZTMCHK1 | TaskMan: Option: ZTMCHECK: Part 2. |
| ZTMDCL | TaskMan: Run TaskMan with a DCL context. |
| ZTMGRSET | Set up the MGR account for the system. |
| ZTMKU | TaskMan: Option: ZTMWAIT/RUN/STOP. |
| ZTMON | TaskMan: Option: ZTMON: Part 1: Main Loop. |
| ZTMON1 | TaskMan: Option: ZTMON: Part 2: Main Loop. |
| ZUA | Audit access. |

3.2 Production Account Routines

<u>Table 10</u> lists the Production account routines for Kernel and Toolkit:



 $NOTE: \label{eq:note:the Kernel and Kernel Toolkit routine names paces include "XDR*," "XG*", "XI*," "XLF*", "XPAR*," "XPD*," "XQ*," "XT*", "XU*" "ZIS*, "" "ZOS*", "ZTM*", and "ZU*".$

Table 10. Routines—Kernel and Toolkit Production account routines

| Routine | Description |
|----------|---|
| XGF | Graphics functions. |
| XGFDEMO | Demonstrate graphics functions. |
| XGFDEMO1 | Demonstrate graphics functions (continued). |
| XGKB | Read with escape processing. |

| Routine | Description |
|----------|--|
| XGKB1 | Read with escape processing (continued). |
| XGS | Screen primitives. |
| XGSA | Screen attribute primitives. |
| XGSBOX | Screen rectangular region primitives. |
| XGSETUP | Set up KWAPI environment. |
| XGSW | Screen window primitives. |
| XLFDT | Date/Time functions. |
| XLFDT1 | Date/Time functions (continued). |
| XLFDT2 | Date/Time functions: Schedule. |
| XLFDT3 | Date/Time functions: Schedule (continued). |
| XLFDT4 | Date/Time functions: Exclude time. |
| XLFHYPER | Hyperbolic math functions. |
| XLFLTR | Print big letters. |
| XLFLTR1 | Set up letters. |
| XLFMSMT | Measurement functions. |
| XLFMSMT2 | Measurement functions (continued). |
| XLFMTH | Math functions. |
| XLFMTH1 | Math functions (continued). |
| XLFSTR | String functions. |
| XLFUTL | Utility functions: Check digit. |
| XPAR | |
| XPAR1 | |
| XPAR2 | |
| XPAR3 | |
| XPARDD | |
| XPARDD1 | |
| XPARDD2 | |
| XPARDDAC | |
| XPAREDIT | |
| XPAREDT1 | |
| XPAREDT2 | |
| XPAREDT3 | |
| XPARLIST | |
| XPARTPV | |
| XPARTPV1 | |

| Routine | Description |
|----------|--|
| XPARY26 | |
| XPDB1 | |
| XPDCOM | Compare transport global. |
| XPDCOMF | |
| XPDCOMG | Compare globals. |
| XPDCOML | |
| XPDCPU | Code that updates each CPU. |
| XPDDCS | Display checksum for a package. |
| XPDDI | KIDS: Display an installation. |
| XPDDP | KIDS: Display a package. |
| XPDDP1 | KIDS: Display a package. |
| XPDDPCK | |
| XPDE | KIDS: Package edit. |
| XPDER | |
| XPDET | KIDS: Input transforms and help for the BUILD file (#9.6) and INSTALL file (#9.7). |
| XPDGCDEL | KIDS: Delete specified objects, if not required. |
| XPDH | KIDS: Help for answering installation questions. |
| XPDI | KIDS: Installation process. |
| XPDI1 | KIDS: Installation process (continued). |
| XPDIA | KIDS: Install pre/post actions for Kernel Files. |
| XPDIA0 | KIDS: Install pre/post actions for Kernel Files (continued). |
| XPDIA1 | KIDS: Install pre/post actions for Kernel Files (continued). |
| XPDIA2 | KIDS: Delete options and clean up pointers. |
| XPDIA3 | KIDS: Delete options and clean up pointers. |
| XPDIB | |
| XPDID | KIDS: Display installation progress. |
| XPDIGP | KIDS: Load global distribution. |
| XPDIJ | KIDS: Installation job. |
| XPDIJ1 | KIDS: Installation job. |
| XPDIK | KIDS: Install Kernel files and VA FileMan files. |
| XPDIL | KIDS: Load distribution global. |
| XPDIL1 | KIDS: Load distribution global (continued). |
| XPDIN001 | KIDS: Init routine. |
| XPDIN002 | KIDS: Init routine. |

| Routine | Description |
|----------|---|
| XPDIN003 | KIDS: Init routine. |
| XPDIN004 | KIDS: Init routine. |
| XPDIN005 | KIDS: Init routine. |
| XPDIN006 | KIDS: Init routine. |
| XPDIN007 | KIDS: Init routine. |
| XPDIN008 | KIDS: Init routine. |
| XPDIN009 | KIDS: Init routine. |
| XPDIN00A | KIDS: Init routine. |
| XPDIN00B | KIDS: Init routine. |
| XPDIN00C | KIDS: Init routine. |
| XPDIN00D | KIDS: Init routine. |
| XPDIN00E | KIDS: Init routine. |
| XPDIN00F | KIDS: Init routine. |
| XPDIN00G | KIDS: Init routine. |
| XPDIN00H | KIDS: Init routine. |
| XPDIN00I | KIDS: Init routine. |
| XPDIN00J | KIDS: Init routine. |
| XPDIN00K | KIDS: Init routine. |
| XPDIN00L | KIDS: Init routine. |
| XPDIN00M | KIDS: Init routine. |
| XPDIN00N | KIDS: Init routine. |
| XPDIN00O | KIDS: Init routine. |
| XPDIN00P | KIDS: Init routine. |
| XPDIN00Q | KIDS: Init routine. |
| XPDIN00R | KIDS: Init routine. |
| XPDIN00S | KIDS: Init routine. |
| XPDIN00T | KIDS: Init routine. |
| XPDINIT | KIDS: Init routine. |
| XPDINIT1 | KIDS: Init routine. |
| XPDINIT2 | KIDS: Init routine. |
| XPDINIT3 | KIDS: Init routine. |
| XPDINIT4 | KIDS: Init routine. |
| XPDINIT5 | KIDS: Init routine. |
| XPDIP | KIDS: Install PACKAGE (#9.4) and ROUTINE file (#9.8). |
| XPDIPM | KIDS: Load a Packman message. |

| Routine | Description |
|----------|--|
| XPDIQ | KIDS: Install questions. |
| XPDIR | KIDS: Install restart. |
| XPDIST | KIDS: Site tracking. |
| XPDIU | KIDS: Unload/Convert/Rollup distribution global. |
| XPDKEY | KIDS: Tools to work on keys. |
| XPDKRN | KIDS: Installation program. |
| XPDMENU | KIDS: Manage menu items. |
| XPDNTEG | KIDS: Package checksum checker. |
| XPDPINIT | KIDS: Load a Packman message using KIDS. |
| XPDR | KIDS: Routine file edit. |
| XPDRSUM | KIDS: Routine checksum utilities. |
| XPDT | KIDS: Transport a package. |
| XPDTA | KIDS: Build actions for Kernel files. |
| XPDTA1 | KIDS: Build actions for Kernel files (continued). |
| XPDTA2 | KIDS: Build actions for Kernel files (continued). |
| XPDTC | KIDS: Transport calls. |
| XPDTP | KIDS: Transport using a Packman message. |
| XPDUTL | KIDS: Returns parameters of check point. |
| XPDUTL1 | KIDS: Returns parameters of check point. |
| XPDV | KIDS: Verify build. |
| XQ | MenuMan: Menu driver: Part 1. |
| XQ1 | MenuMan: Menu driver: Part 2. |
| XQ11 | MenuMan: Menu utilities. |
| XQ12 | MenuMan: Utilities. |
| XQ2 | MenuMan: Menu lister and utilities. |
| XQ21 | MenuMan: Option: XUUSERDISP. |
| XQ3 | MenuMan: Clean up dangling pointers in option or help frame files. |
| XQ31 | MenuMan: Menu management reports. |
| XQ32 | MenuMan: List users with specified menu. |
| XQ33 | MenuMan: Remove unreferenced options. |
| XQ4 | MenuMan: Menu diagram with entry/exit actions. |
| XQ41 | MenuMan: Menu diagram with entry/exit actions (continued). |
| XQ5 | MenuMan: Menu edit utilities [XUEDITOPT]. |
| XQ55 | MenuMan: Search for user's access to an option. |
| XW55SPEC | |

| Routine | Description |
|----------|---|
| XQ6 | MenuMan: Bulk key distribution. |
| XQ61 | MenuMan: Bulk editorship assignment. |
| XQ62 | MenuMan: Generalized file lookup utility. |
| XQ6A | MenuMan: Bulk key distribution (continued). |
| XQ6B | MenuMan: Bulk key distribution (continued). |
| XQ7 | MenuMan: Microsurgery of XUTL menu trees. |
| XQ71 | MenuMan: Lookup response to menu prompt. |
| XQ72 | MenuMan: Jump ("^) utilities: Part 1. |
| XQ72A | MenuMan: Jump ("^) utilities: Part 2. |
| XQ73 | MenuMan: Rubber Band Jump ("^") processor. |
| XQ74 | MenuMan: Phantom Jump processor. |
| XQ75 | MenuMan: Lookup response for jumps. |
| XQ8 | MenuMan: Build menu trees. |
| XQ81 | MenuMan: Build menu trees (continued). |
| XQ82 | MenuMan: Clean old \$JOB data out of XUTL("XQ", and others. |
| XQ83 | MenuMan: Find ^XUTL nodes needing surgery. |
| XQ83A | MenuMan: Microsurgery on menu trees to add a new item to a menu. |
| XQ83D | MenuMan: Microsurgery on menu trees for item deleted from menu. |
| XQ83R | MenuMan: Microsurgery on ^XUTL("XQO", nodes for regular modifications to options. |
| XQ8A | MenuMan: Rebuild menus in all production accounts. |
| XQ9 | MenuMan: Restrict availability of options. |
| XQ91 | MenuMan: Restrict availability of options (continued). |
| XQ92 | MenuMan: Date/Time for prohibited Time/Day. |
| XQ93 | MenuMan: Date/Time for prohibited Time/Day (continued). |
| XQA366PO | |
| XQABELOG | Alpha/Beta: Log alpha/beta errors received. |
| XQABERR | Alpha/Beta: Track errors in alpha/beta routines back to OIFO. |
| XQABLIST | Alpha/Beta: List usage of options in alpha/beta test. |
| XQABLOAD | Alpha/Beta: Set up if alpha/beta test site. |
| XQABTMP | |
| XQAL173P | |
| XQAL285P | |
| XQALBUTL | Alerts: Utilities for OE/RR notifications. |
| XQALDATA | Alerts: Provide data on alerts. |

| Routine | Description |
|----------|--|
| XQALDEL | Alerts: Delete. |
| XQALDOIT | Alerts: Handler. |
| XQALERT | Alerts: Handler. |
| XQALERT1 | Alerts: Handler. |
| XQALFWD | Alerts: Forward. |
| XQALGUI | |
| XQALMAKE | Alerts: High level setup. |
| XQALSET | Alerts: Setup. |
| XQALSET1 | Alerts: Setup. |
| XQALSUR1 | |
| XQALSUR2 | |
| XQALSURO | |
| XQARPRT1 | |
| XQARPRT2 | |
| XQCHK | MenuMan: Check security on option # XQCY. |
| XQCHK1 | |
| XQCHK2 | |
| XQCHK3 | |
| XQCS | |
| XQDATE | MenuMan: Return Human readable date. |
| XQH | MenuMan: Help Processor. |
| XQH0 | MenuMan: Help Processor (continued). |
| XQH1 | MenuMan: Help Processor (continued). |
| XQH2 | MenuMan: Help Processor (continued). |
| XQH3 | MenuMan: Help frame cross-reference by parent. |
| XQH4 | MenuMan: Help frame lister. |
| XQH5 | MenuMan: Help frame lister (continued). |
| XQHLP | MenuMan: Menu helper. |
| XQKEY | MenuMan: Key and lock utilities. |
| XQLOCK | MenuMan: Find all the keys in the tree. |
| XQLOCK1 | MenuMan: Utilities for keys in the tree. |
| XQOO | MenuMan: Out-of-Order, man. |
| XQ001 | MenuMan: Out-of-Order set calls. |
| XQOO2 | MenuMan: Out-of-Order manager utilities. |
| XQOO3 | MenuMan: Out-of-Order utilities. |

| Routine | Description |
|----------|--|
| XQOPED | |
| XQOR | MenuMan: Prepare to unwind options. |
| XQOR1 | MenuMan: Main unwinding loop. |
| XQOR2 | MenuMan: Process extended actions: Protocols. |
| XQOR3 | MenuMan: Process Menus: Protocol menus. |
| XQOR4 | MenuMan: Process "^^" jump. |
| XQORD | MenuMan: Dialogue utility. |
| XQORD1 | MenuMan: Process Menus: WP during dialogue. |
| XQORD101 | |
| XQORDD1 | |
| XQORM | MenuMan: Menu utility. |
| XQORM1 | MenuMan: Display selections and prompt. |
| XQORM2 | MenuMan: Lookup for menu utility. |
| XQORM3 | MenuMan: Lookup for menu utility (continued). |
| XQORM4 | MenuMan: Menu messages. |
| XQORM5 | MenuMan: Menu help. |
| XQORMX | MenuMan: Compile formatted menus. |
| XQORO | MenuMan: Order Entry calls. |
| XQOROP | |
| XQP46INI | |
| XQP50 | |
| XQSET | MenuMan: Rebuild display/user XUTL("XQO"). |
| XQSMD | MenuMan: Secure Menu Delegation (SMD): Part 1. |
| XQSMD1 | MenuMan: Secure Menu Delegation: Part 2. |
| XQSMD2 | MenuMan: Secure Menu Delegation: Part 3. |
| XQSMD21 | MenuMan: Secure Menu Delegation: Part 4. |
| XQSMD3 | MenuMan: Secure Menu Delegation utilities. |
| XQSMD31 | MenuMan: Secure Menu Delegation utilities (continued). |
| XQSMD4 | MenuMan: Edit a user's options. |
| XQSMD5 | MenuMan: Secure menu delegate edit user options. |
| XQSMDCPY | MenuMan: Copy one user (primary and secondary menus, keys, files) to another user. |
| XQSMDFM | MenuMan: Permit user to build limited VA FileMan options. |
| XQSMDP | MenuMan: Post Init for XQSMD Kernel 6. |
| XQSRV | MenuMan: Server message processor. |
| | |

| Routine | Description |
|----------|---|
| XQSRV1 | MenuMan: Server option utilities. |
| XQSRV2 | MenuMan: Server task handler. |
| XQSRV3 | MenuMan: Server to MailMan utilities. |
| XQSRV4 | MenuMan: Server utilities. |
| XQSRV5 | MenuMan: Check out a server option server. |
| XQSTCK | MenuMan: Stack utilities. |
| XQT | MenuMan: Menu template loader. |
| XQT1 | MenuMan: Menu template processor. |
| XQT2 | MenuMan: Define a path template. |
| XQT3 | MenuMan: Create menu templates (continued). |
| XQT4 | MenuMan: Menu template utilities. |
| XQT5 | MenuMan: Menu template utilities (continued). |
| XQTOC | MenuMan: Time Out/Continue/Jump Start. |
| XQUIT | |
| XQUSR | MenuMan: Option: Display User Characteristics [XUUSERDISP]. |
| XQUTL | |
| XTEDTVXD | |
| XTER | Error Processing: Option: Error Trap Display [XUERTRAP]. |
| XTER1 | Error Processing: Kernel Error Trap Display. |
| XTER1A | Error Processing: VA error reporting. |
| XTER1A1 | Error Processing: VA error reporting (continued). |
| XTER1B | Error Processing: Package-specific variable identification. |
| XTER2 | Error Processing: Modification of %XTER for use with VAX DSM. |
| XTERPUR | Error Processing: Delete entries from error trap. |
| XTERSUM | |
| XTERSUM1 | |
| XTERSUM3 | |
| XTERSUM4 | |
| XTFC1 | |
| XTFCE | |
| XTFCE1 | |
| XTHC | |
| XTHC10 | |
| XTHC10A | |
| XTHCDEM | |

| Routine | Description |
|----------|--|
| XTHCURL | |
| XTHCUTL | |
| XTID | |
| XTID1 | |
| XTIDCTX | |
| XTIDSET | |
| XTIDTBL | |
| XTIDTERM | |
| XTIDTRM | |
| XTLATSET | |
| XTPMKPCF | |
| XTPMKPP | |
| XTPMKPTC | |
| XTPMNEX7 | |
| XTPMSTA2 | |
| XTPMSTAT | |
| XTPOST | |
| XTRCMP | |
| XTRMON | Watch for changes in routine checksums. |
| XTRUTL | |
| XTRUTL1 | |
| XTRUTL2 | |
| XTSUMBLD | |
| XTSUMCK | |
| XTSUMCK1 | |
| XTVNUM | |
| XUA4A7 | Give entries into F6 a Provider key. |
| XUA4A71 | Better Soundex. Extrinsic function call with string, returns converted string. |
| XUA4A72 | Better Soundex. Extrinsic function call with string, returns converted string. |
| XUA4A73 | Better Soundex. Extrinsic function call with string, returns converted string. |
| XUAF4 | |
| XUAPURGE | Purge %ZUA global files. |
| XUBA | |
| XUCIDTM | Swap UCIs: DSM-11. |
| XUCIGTM | |

| Routine | Description |
|----------|---|
| XUCIMSM | Swap UCIs: MSM-UNIX. |
| XUCIMSQ | Swap UCIs: M/SQL. |
| XUCIONT | |
| XUCIVXD | Swap UCIs: VAX/DSM. |
| XUEPCSED | EPCS Utilities and Reports. RPC to handle ePCS data changes (Released with XU*8.0*580). |
| XUEPCSRT | EPCS Utilities and Reports (Released with XU*8.0*580). |
| XUFILE | Assign and delete file access. |
| XUFILE0 | Assign and delete file access (continued). |
| XUFILE1 | Assign and delete file access (continued). |
| XUFILE3 | File access control for Kernel 8. |
| XUGET | Package integrity checker. |
| XUINCON | Builds accessible file multiple. |
| XUINEACH | Code that needs to be run on each CPU. |
| XUINEND | Post Install for Kernel 8.0. |
| XUINENV | |
| XUINOK | Check to see if OK to load. |
| XUINPCH | |
| XUINPCH2 | |
| XUINPCH3 | |
| XUINPCH4 | |
| XUINPRE | Kernel 8 pre-initialization. |
| XUINPRE1 | Kernel 8 pre-initialization. |
| XUINTSK | TaskMan: Version 7.1 post-Init. |
| XUINTSK1 | TaskMan: Version 7.1 post-Init. |
| XUINTSK2 | Reschedule tasks in IO, JOB, LINK queues. |
| XUMF | |
| XUMF0 | |
| XUMF04 | |
| XUMF04H | |
| XUMF04P | |
| XUMF04Q | |
| XUMF1H | |
| XUMF4 | |
| XUMF4A | |

| Routine | Description |
|----------|-------------|
| XUMF4H | |
| XUMF4L0 | |
| XUMF4L1 | |
| XUMF4L2 | |
| XUMF5AT | |
| XUMF5AU | |
| XUMF5BYT | |
| XUMF5I | |
| XUMF5II | |
| XUMFEIMF | |
| XUMFENV | |
| XUMFH | |
| XUMFH4 | |
| XUMFHM | |
| XUMFHPQ | |
| XUMFHPR | |
| XUMFI | |
| XUMFI0 | |
| XUMFMD5 | |
| XUMFMFE | |
| XUMFMFI | |
| XUMFP | |
| XUMFP4 | |
| XUMFP4C | |
| XUMFP4Z | |
| XUMFPFT | |
| XUMFPMFS | |
| XUMFPOST | |
| XUMFPZL7 | |
| XUMFQR | |
| XUMFR | |
| XUMFX | |
| XUMFXACK | |
| XUMFXH | |
| XUMFXHL7 | |

| Routine | Description |
|----------|--|
| XUMFXI | |
| XUMFXP | |
| XUMFXP1 | |
| XUMFXP2 | |
| XUMFXR | |
| XUP | Set up environment for programmers. |
| XUPARAM | Look up parameter substitute, KSP values. |
| XUPCF | |
| XUPROD | |
| XUS | Signon. |
| XUS1 | Signon. |
| XUS11 | Read and store DA from terminals. |
| XUS1A | Signon: Overflow from XUS1. |
| XUS2 | Check or return user attributes. |
| XUS3 | Signon. |
| XUS3A | Change UCIs. |
| XUS4 | Access code generator. |
| XUS5 | Resume logic for continue. |
| XUS6 | Clear users at startup. |
| XUS9 | Find a user. |
| XUS91 | Report of users signed on. |
| XUSCLEAN | Cleanup before exit. |
| XUSER | A common set of user functions. |
| XUSERBLK | Bulk user (NEW PERSON) computer access. |
| XUSERNEW | Add a new user. |
| XUSESIG | Enter or change electronic signature code. |
| XUSG | Signon from GUI screen. |
| XUSG1 | Signon from GUI screen (continued). |
| XUSHSH | Password encryption. |
| XUSHSHP | Hashing routine for sig block in NEW PERSON file (#200). |
| XUSMGR | Security utilities. |
| XUSPURGE | Purge routine for XUSEC. |
| XUSRA | Remote access control. |
| XUSTAT | User/CPU stats from signon log: Part 1. |
| XUSTAT1 | User/CPU stats from signon log: Part 2. |

| Routine | Description |
|----------|---|
| XUSTAT2 | User/CPU stats from signon log: Part 3. |
| XUSTERM | Deactivate user. |
| XUSTERM1 | Deactivate user (continued). |
| XUSTERM2 | User terminate, package file run |
| XUSTZ | Security Twilight Zone. |
| XUTMD | TaskMan: Option: XUTMDEL: Part 1: Single. |
| XUTMD1 | TaskMan: Option: XUTMDEL: Part 2: Bulk Delete. |
| XUTMDEVQ | Device call and queue in one place. |
| XUTMDQ | TaskMan: Option: XUTMDQ: Part 1: Single. |
| XUTMDQ1 | TaskMan: Option: XUTMDQ: Part 2: Bulk DQ. |
| XUTMG145 | TaskMan: Globals: Code for VOLUME SET file (#14.5). |
| XUTMG146 | TaskMan: Globals: Cross-references for UCI ASSOCIATION file (#14.6). |
| XUTMG14P | TaskMan: Globals: Cross-references for VOLUME SET (#14.5) and MUMPS OPERATING SYSTEM (#.7) files. |
| XUTMG19 | TaskMan: Code for OPTION SCHEDULING file (#19.2). |
| XUTMG43 | TaskMan: Globals: Cross-references for KERNEL SYSTEM PARAMETERS file (#8989.3). |
| XUTMK | TaskMan: Option: ZTMCLEAN/ZTMQCLEAN. |
| XUTMKE | TaskMan: Option: XUTME LOG*. |
| XUTMKE1 | TaskMan: Option: XUTME SCREEN*: Part 1. |
| XUTMKE2 | TaskMan: Option: ZTME SCREEN*: Part 2. |
| XUTMONH | TaskMan: Option: XUTMON: Part 3: Help Driver. |
| XUTMONH1 | TaskMan: Option: XUTMON: Part 4: Help Modules. |
| XUTMONH2 | TaskMan: Option: XUTMON: Part 5: Help Modules. |
| XUTMOPT | One-time queue and Schedule option code. |
| XUTMQ | TaskMan: Option: XUTMINQ: Show task lists. |
| XUTMQ0 | TaskMan: Option: ZTMINQ: Part 2: Modules. |
| XUTMQ1 | TaskMan: Option: ZTMINQ: Part 3: Modules. |
| XUTMQ2 | TaskMan: Option: XUTMINQ: Part 4: Modules. |
| XUTMQ3 | TaskMan: Option: ZTMINQ: Part 5: Modules. |
| XUTMQH | |
| XUTMR | |
| XUTMR1 | |
| XUTMRJD | |
| XUTMRJD1 | |
| XUTMSYNC | |

| Routine | Description |
|----------|--|
| XUTMT | |
| XUTMTA | |
| XUTMTAL | |
| XUTMTD | |
| XUTMTDL | |
| XUTMTED | |
| XUTMTEIO | |
| XUTMTEP | |
| XUTMTES | |
| XUTMTL | |
| XUTMTLD | |
| XUTMTLU | |
| XUTMTP | |
| XUTMTP0 | |
| XUTMTP1 | |
| XUTMTPD | |
| XUTMTPU | |
| XUTMTR1 | |
| XUTMTR2 | |
| XUTMTR3 | |
| XUTMTR4 | |
| XUTMTS | |
| XUTMTU | |
| XUTMTUL | |
| XUTMTZ | |
| XUTMTZ1 | |
| XUTMTZ2 | |
| XUTMTZ3 | |
| XUTMUSE | TaskMan: Option: XUTMUSER: Part 1: Driver. |
| XUTMUSE1 | TaskMan: Option: XUTMUSER: Part 2: Print. |
| XUTMUSE2 | TaskMan: Option: XUTMUSER: Part 3: Edit. |
| XUTMUSE3 | TaskMan: Option: XUTMUSER: Part 3: Help. |
| XUTMUTL | TaskMan: Utility. |
| XUVERIFY | Checks a user's Access and Verify codes. |
| XUWORKDY | Workdays: Monday – Friday. |

| Routine | Description |
|---------|--|
| ZISEDIT | Device edit. |
| ZISPL | Utilities for spooling. |
| ZISPL1 | Utilities for spooling (continued). |
| ZISPL2 | Spooler cleanup. |
| ZISX | Executes nodes in ^%ZIS global. |
| ZTMB | TaskMan: Manager: Boot/ Option: ZTMRESTART. |
| ZTMCHK | TaskMan: Option: ZTMCHECK: Part 1. |
| ZTMCHK1 | TaskMan: Option: ZTMCHECK: Part 2. |
| ZTMKU | TaskMan: Option: ZTMWAIT/RUN/STOP. |
| ZTMON | TaskMan: Option: ZTMON: Part 1 (Main Loop). |
| ZTMON1 | TaskMan: Option: ZTMON: Part 2 (Main Loop). |
| ZUA | Audit access. |
| ZUMSM | MSM-NT and MSM-UNIX: Tie all user terminals to this routine. |
| ZUVXD | DSM: Tie all terminals to this routine. |

3.3 Additional Routines Installed by Virgin Install

<u>Table 11</u> lists the additional "**XV**" routines that are brought in by a virgin installation for the production account:

Table 11. Routines—Virgin installs

| Routine | Description |
|----------|---|
| XVIRENV | Environment check for virgin Installations. |
| XVIRPOST | Post Init for virgin installations. |

3.4 Mapping Routines

Routine mapping is at the discretion of the systems manager. The RTHIST routines provide a method for each site to determine the extent to which certain routines are used.



30

REF: For a list of recommended routine mapping, see the "Installing Kernel 8.0 in a 7.1 Environment" section in the *Kernel Installation Guide*. Under the "Installation Instructions"

section, see the "Implement Routine Mapping (DSM for OpenVMS only)" section. Recommended routines to map are listed there.

Routines

4 Files

This chapter contains information on all files and globals distributed with Kernel and Kernel Toolkit. The file information includes: file numbers, file names, global location, and brief file descriptions.



REF: Table 14 lists other files that are brought in during a virgin installation.

File number ranges for Kernel and Kernel Toolkit are as follows:

| 3.05 - 3.084 | 19.00 - 19.2 |
|--------------|-------------------|
| 3.1 - 3.54 | 40.5 |
| 4.00 - 4.11 | 49 |
| 5.00 - 5.00 | 101.00 |
| 7 - 7.1 | 200 - 201 |
| 9.2 - 9.8 | 8932.10 - 8935.91 |
| 10 | 8980 - 8980.22 |
| 11 | 8984.1 – 8984.4 |
| 13 | 8989.2 – 8989.3 |
| 14.4 - 14.8 | 8991 – 8992.1 |
| 15 – 15.1 | |



REF: For a detailed list of the files exported with Kernel and Kernel Toolkit, see <u>Table 15</u>.

4.1 Globals

4.1.1 Globals—VA-FileMan-compatible Storage

These Kernel/Kernel Toolkit globals are compatible with VA FileMan files. The Kernel/Kernel Toolkit files are listed in order of the global in which they are stored:



NOTE: In <u>Table 12</u>, those globals specific to Kernel Toolkit are notated under the "Global Name" column and those files specific to Kernel Toolkit within other globals are noted under the "File Number" column.

Table 12. Globals—VA FileMan-compatible storage

| Global Name | File Number | File Name |
|-------------------|-------------|--------------------------|
| ^DIC | 3.1 | TITLE |
| | 4 | INSTITUTION |
| | 4.1 | FACILITY TYPE |
| | 4.11 | AGENCY |
| | 9.2 | HELP FRAME |
| | 9.4 | PACKAGE |
| | 9.8 | ROUTINE |
| | 19 | OPTION |
| | 19.1 | SECURITY KEY |
| | 19.2 | OPTION SCHEDULING |
| | 49 | SERVICE/SECTION |
| ^DIZ (Toolkit) | 8980 | KERMIT HOLDING |
| ^HOLIDAY | 40.5 | HOLIDAY |
| ^XPD | 9.6 | BUILD |
| | 9.7 | INSTALL |
| ^XT | 8984.1 | LOCAL KEYWORD |
| (Toolkit) | 8984.2 | LOCAL SHORTCUT |
| | 8984.3 | LOCAL SYNONYM |
| | 8984.4 | LOCAL LOOKUP |
| ^XTV | 8989.2 | KERNEL PARAMETERS |
| | 8989.3 | KERNEL SYSTEM PARAMETERS |

| Global Name | File Number | File Name |
|-------------|----------------------|----------------------------|
| | 8991 (Toolkit) | XTV ROUTINE CHANGES |
| | 8991.19 (Toolkit) | XTV VERIFICATION PACKAGE |
| | 8991.2 (Toolkit) | XTV GLOBAL CHANGES |
| | 8991.5 | XQAB ERRORS LOGGED |
| | 8992 | ALERT |
| | 8992.1 | ALERT TRACKING |
| | 8992.2 | ALERT RECIPIENT TYPE |
| | 8992.3 | ALERT CRITICAL TEXT |
| | 8995.9 | BINARY OBJECT |
| ^XUSEC | 3.081 | SIGN-ON LOG |
| | 19.081 | AUDIT LOG FOR OPTIONS |
| ^VA | 15 (Toolkit) | DUPLICATE RECORD |
| | 15.1 (Toolkit) | DUPLICATE RESOLUTION |
| | 200 | NEW PERSON |
| ^%ZIS | 3.2 | TERMINAL TYPE |
| | 3.22 | DA RETURN CODES |
| | 3.23 | LINE/PORT ADDRESS |
| | 3.5 | DEVICE |
| | 14.5 | VOLUME SET |
| | 14.6 | UCI ASSOCIATION |
| | 14.7 | TASKMAN SITE PARAMETERS |
| | 14.71 | TASKMAN MONITOR |
| | 14.72 | TASKMAN SNAPSHOT |
| ^%ZISL | 3.54 | RESOURCE |
| | 14.8 | TASK SYNC FLAG |
| ^%ZTER | 3.075 | ERROR LOG |
| | 3.076 | ERROR MESSAGES |
| ^%ZTSK | 14.4 | TASKS |
| ^%ZUA | 3.05 | FAILED ACCESS ATTEMPTS LOG |
| | 3.07 | PROGRAMMER MODE LOG |



REF: There are other VA FileMan files stored in the ^DIC global. You should review the *VA FileMan Technical Manual* for information on those files.

4.1.2 Globals—Non-VA-FileMan-compatible Storage

There are several additional Kernel/Kernel Toolkit globals that are *not* compatible with VA FileMan files. These include the following:

Table 13. Globals—Not VA FileMan-compatible storage

| Global | Description |
|---------|---|
| ^XTMP | Storage location for inter-process temporary data |
| ^XUTL | Compiled menu system |
| ^%ZOSF | Operating system-specific information |
| ^%ZTSCH | TaskMan schedule of tasks |

In addition, many Kernel and Kernel Toolkit routines make use of the ^TMP global for temporary storage space.

4.1.3 Globals—Storage Used for Additional Files during Virgin Install

The following additional global storage is used by files brought in by Kernel 8.0 Virgin Install:

Table 14. Globals—Storage used for additional files during virgin installation

| Global Name | File Number | File Name |
|-------------|-------------|------------------------------------|
| ^DIC | 4.2 | (Exported with MailMan) DOMAIN |
| | 5 | STATE |
| 7.1 | | PROVIDER CLASS |
| | | SPECIALITY |
| | | RACE |
| | 11 | MARITAL STATUS |
| | 13 | RELIGION |
| ^XMB | 3.8 | (Exported with MailMan) MAIL GROUP |

4.2 Files

4.2.1 Kernel and Kernel Toolkit Export Files

<u>Table 15</u> lists the files exported with Kernel and Kernel Toolkit:



NOTE: In <u>Table 15</u>, those files exported with Kernel Toolkit are noted under the "File #" column. Those files that are *not* notated are exported with Kernel.

Table 15. Files—Distributed with Kernel and Kernel Toolkit

| File # | File Name | Global Location | Description | Data w/ File | Data Setting |
|--------|-------------------------------------|--------------------|---|-----------------|-----------------|
| 3.05 | FAILED ACCESS ATTEMPTS LOG | ^%ZUA(3.05, | Once the maximum signon attempts limit has been exceeded, an entry is made in this file to record all available information about the failed signon attempt. Information includes the date/time, CPU, UCI, device, and, if known, user. The text entered for each attempt is recorded when it does not match existing codes. This file is not cross-referenced. | NO | N/A |
| 3.07 | PROGRAMME R MODE LOG | ^%ZUA(3.07, | Entrance into programmer mode via the menu system is automatically logged in this file. It points to the NEW PERSON file (#200) to identify the user. It is not cross-referenced. | NO | N/A |
| 3.075 | ERROR LOG | ^%ZTER(1, | This file is used to maintain a log of the errors occurring during use of the system. Errors are entered into this log by the error trap established for the user by ZU or application programs calling %ZTER when an error occurs. The entries are all entered by the routine %ZTER. There is no need for a user to make a manual entry into this file. | NO | N/A |
| 3.076 | ERROR | ^%ZTER(2, | This file contains a number of the abbreviations used to | YES | Merge |

| File # | File Name | Global Location | Description | Data w/ File | Data Setting |
|--------|------------------------------|--------------------|--|-----------------|-----------------|
| | MESSAGES | | indicate the type of error encountered. The most important ones are those which are indicated as fatal errors warranting termination of the job after logging of the error. | | |
| 3.077 | ERROR TRAP SUMMARY | ^%ZTER(3.077, | This file captures the VistA errors at each site. These findings can be used locally and pushed to a central repository to help prioritize the efforts to seal up the hot spots in the applications. | NO | N/A |
| 3.081 | SIGN-ON LOG | ^XUSEC(0, | This file records signon/signoff times by user, device, job, UCI, and CPU. It is cross-referenced by user, device, and signoff time. | NO | N/A |
| 3.083 | LOCKED IP or DEVICE | ^XUSEC(3, | This file holds the IP address or domain name of a system that has failed to successfully signon within the limits imposed. | NO | N/A |
| | | | Once the lock out time has passed, the record is removed, so it would be normal for this file to have no records most of the time. | | |
| 3.084 | FAILED SIGNON ATTEMPTS | ^XUSEC(4, | This file holds the count of signon attempts from an IP address or domain. This is to prevent a user from disconnecting after each try. | NO | N/A |
| | | | Once a signon is successful, the record is removed, so it would be normal for this file to have no records most of the time. | | |
| 3.1 | TITLE | ^DIC(3.1, | This file can be used to indicate a user's title. It is pointed to by the NEW PERSON file (#200). It is only cross-referenced by name. | NO | N/A |
| 3.2 | TERMINAL TYPE | ^%ZIS(2, | This file is pointed to by the Subtype field of the Device File (#3.5). This file can hold vendor-specific code to characterize a terminal type. For example, escape | YES | Overwrite |

| File # | File Name | Global Location | Description | Data w/ File | Data Setting |
|--------|----------------------|--------------------|--|-----------------|-----------------|
| | | | sequences can be entered in the Open and Close Execute fields to set pitch or font. This file is also pointed to by the NEW PERSON file (#200) to record signon subtype characteristics by user. Data is distributed with this file to support screen-handling capabilities. This data overwrites existing data for those terminal types of the same name. However, terminal types for printers are not affected, since the data that is distributed is for a subset of known CRTs. The Kernel Virgin Install distribution will seed a more complete set of terminal types including those for printers as well as CRTs. However, the Kernel Virgin Install should only be performed once and only on a system where there is no pre-existing Kernel. The data in this file is cross-referenced by name and synonym. | | |
| 3.22 | DA RETURN CODES | ^%ZIS(22, | This file holds the translation between the ANSI DA return code and the name in the TERMINAL TYPE file (#3.2) that should be associated with the return code. | YES | Merge |
| 3.23 | LINE/PORT ADDRESS | ^%ZIS(3.23, | This file is used to associate device(s)/subtype(s) with line/port addresses. The line/port address should be entered when editing the name field of this file. This address can be obtained by using the OS-specific function \$ZIO on VAX DSM. To establish an association with a Device and Terminal Type, the DEVICE and SUBTYPE fields of this file must store the appropriate values that correspond to entries in the DEVICE (#3.5) and TERMINAL TYPE (#3.2) files. This file is cross-referenced | NO | N/A |

| File # | File Name | Global Location | Description | Data w/ File | Data Setting |
|--------|----------------|--------------------|---|-----------------|-----------------|
| | | | by name and device. | | |
| 3.5 | DEVICE | ^%ZIS(1, | This file defines all input/output devices that can be accessed from this CPU (definitions are not account-specific). Each device is identified with a unique name. Each is associated with a \$I value which may correspond with a hardware port or, on layered systems, a host file or directory. If there are several devices for the same volume set and \$I, one may be given signon system status. This file is cross-referenced by name, \$I, volume set (CPU), and signon/system device. It is also cross-referenced by local synonym, mnemonic, subtype, and form currently mounted. | NO | N/A |
| 3.51 | SPOOL DOCUMENT | ^XMB(3.51, | This file stores the name of spool documents created by the Kernel spooler (i.e., %ZIS4) for all operating systems. It does <i>not</i> hold the text of the documents themselves. That text is first spooled to spool space, then moved into the ^XMB global as a mail message. This file does, however, provide the mechanism for securing spool space for and during spooling. It is cross-referenced by NAME, USER, OTHER AUTHORIZED USERS, SPOOL DATA, and SPOOL NUMBER. | NO | N/A |
| 3.519 | SPOOL DATA | ^XMBS(3.519, | This is the holding file for spool documents until moved to a mail message or deleted. | NO | N/A |
| 3.54 | RESOURCE | ^%ZISL(3.54 | This file is for internal use by TaskMan and the Device Handler in the sequential processing of tasks. Jobs that have been sent to a resource-type device are monitored according to fields in this file. To accommodate the Device Handler's need to write to but | NO | N/A |

| File # | File Name | Global Location | Description | Data w/ File | Data Setting |
|--------|---------------------------|--------------------|---|-----------------|-----------------|
| | | | rarely read from this file, the translated ^%ZISL global is used. This file is cross-referenced by name and job number. | | |
| 3.6 | BULLETIN | ^XMB(3.6, | Bulletins are "Super" messages. Each Bulletin has a text and a subject just like a normal message. But, embedded within either the subject or the text can be variable fields that can be filled in with parameters. There is also a standard set of recipients in the form of a Mail Group that is associated with the bulletin. | NO | N/A |
| | | | Bulletins are processed by MailMan either because of a special cross reference type of VA FileMan, or because of a direct call in a routine. The interface for the direct call is described in the documentation on programmer entry points. | | |
| | | | VA FileMan sets up code that issues a bulletin automatically when the special cross-reference type is created. In either case, the parameters that go into the text and/or the subject make each bulletin unique. | | |
| 4 | INSTITUTION | ^DIC(4, | This file contains a listing of VA institutions. It is cross-referenced by name and station number. The Number field is no longer meaningful (it previously referenced the station number). | NO | N/A |
| 4.001 | MASTER FILE PARAMETERS | ^DIC(4.001, | The file holds parameters related to the Master File Server (MFS). | YES | Overwrite |
| | | | The parameters map HL7 segment data to standard FileMan data files. Local modifications to this file will seriously disrupt standard file updating and have negative consequences to existing | | |

| File # | File Name | Global Location | Description | Data w/ File | Data Setting |
|--------|---------------------------------------|--------------------|---|-----------------|-----------------|
| | | | VistA applications. | | |
| | | | CAUTION: Do not edit this file! | | |
| 4.005 | MD5 Signature | ^DIC(4.005, | This file stores parameters related to the MD5 signature of the Master File Server (MFS). | YES | |
| | | | For each domain (Allergy, Vitals), the parameters defines the file's fields to be included in MD5 hash procedure. Local modifications to this file will seriously disrupt standard file updating and have negative consequences to existing VistA applications. | | |
| | | | CAUTION: Do not edit this file! | | |
| 4.009 | STANDARD TERMINOLOG Y VERSION F | ^DIC(4.009, | This file stores the last Version of Standard Terminology update. | YES | |
| | | | The file entry is set within MFS. Local modifications to this file will seriously disrupt standard file updating and have negative consequences to existing VistA applications. | | |
| | | | CAUTION: Do not edit this file! | | |
| 4.05 | INSTITUTION ASSOCIATION TYPES | ^DIC(4.05, | This file is used to link entries in the INSTITUTION file (#4) into associations that are meaningful. | YES | Merge |
| 4.1 | FACILITY TYPE | ^DIC(4.1, | This file is pointed to by the Institution file. It contains a list of facility codes that were previously stored in the VA Type Code field of the Institution file. This file is distributed with data, and the new data should overwrite the old. It is cross-referenced by | YES | Merge |

| File # | File Name | Global Location | Description | Data w/ File | Data Setting |
|--------|----------------|--------------------|--|-----------------|-----------------|
| | | | name and full name. | | |
| 4.11 | AGENCY | ^DIC(4.11, | This file replaces the Set of Codes field AGENCY that had been used in the INSTITUTION file (#4). | YES | Overwrite |
| 5 | STATE | ^DIC(5, | This file contains the name of the state (or outlying area) as issued by the Department of Veterans Affairs (VA) and issued in M-1, Part I, Appendix B. CAUTION: These entries should remain as distributed and should not be edited or updated unless done via a software upgrade or under direction of VA Central Office. | YES | |
| 5.12 | POSTAL CODE | ^XIP(5.12 | This file stores all known Postal Codes as well as other associated information related to the Postal Code. Although the original data in this file only contains US Postal Codes, the file has been designed to allow non-US Postal Codes to be added in the future if desired. CAUTION: Do not point directly to this file until you get an Integration Agreement (IA). | YES | Replace |
| 5.13 | COUNTY | ^XIP(5.13, | This file contains all known US County Federal Information Processing Standards (FIPS) codes according to the United States Geological Survey (USGS), Department of Housing and Urban Development (HUD), and the United States Postal Service (USPS). | YES | Replace |

| File # | File Name | Global Location | Description | Data w/ File | Data Setting |
|--------|-------------------|--------------------|---|-----------------|-----------------|
| | | | CAUTION: Do not point directly to this file until you get an IA. The only file that is allowed to point directly to this file is the POSTAL CODE file (#5.12). | | |
| 7 | PROVIDER CLASS | ^DIC(7, | This file stores the provider classes. It is pointed to by the PROVIDER CLASS field (#53.5) of the NEW PERSON File (#200). | | |
| 7.1 | SPECIALITY | ^DIC(7.1, | This file stores the specialties. It is pointed to by the SPECIALTY sub-field (#442121.04) of the of the CONSULTANT'S LICENSES File (#442121). | | |
| 9.2 | HELP FRAME | ^DIC(9.2, | This file contains the text of help frames created via the Help Processor (XQH). Help frames can be associated with options or with data dictionary fields to provide online instruction. The file is cross-referenced by name, header, date entered, author, and editor. | NO | N/A |
| 9.4 | PACKAGE | ^DIC(9.4, | The top level of a PACKAGE file (#9.4) entry for software now stores static software information. The PACKAGE file (#9.4) stores mainly static software information that is not version-specific, as well as the patch history of the software. KIDS updates the VERSION (Multiple) field. Patch installations update the PATCH APPLICATION HISTORY (Multiple) field, which is within the VERSION (Multiple) field. Most other fields have been designated for removal at the top level of the PACKAGE file (#9.4). | NO | N/A |
| 9.6 | BUILD | ^XPD(9.6, | This file identifies the elements of a software | NO | N/A |

| File # | File Name | Global Location | Description | Data w/ File | Data Setting |
|--------|-------------------|--------------------|---|-----------------|-----------------|
| | | | application that will be transported by the Kernel Installation & Distribution System (KIDS). All components of the software (i.e., templates, options, Security Keys, etc.) must be listed in this file. | | |
| 9.7 | INSTALL | ^XPD(9.7, | This file contains the installation information for a site from the Kernel Installation & Distribution System (KIDS). This file should not be edited. All information is updated when new software is installed at a site. | NO | N/A |
| 9.8 | ROUTINE | ^DIC(9.8, | This file is used to document system routines. Parameters and entry points can be described. When running %INDEX, some fields will be given values as the %INDEX verification tool locates variables, globals, and routine references. When using the %Z editor, the EDIT HISTORY (Multiple) field will be filled in with date, device, user, and UCI. The %ZOSF("TEST") node can be executed, checking \$T, to determine whether a routine listed in this file exists in the current account. This file is cross-referenced by name. | NO | N/A |
| 10 | RACE | ^DIC(10, | This file contains the list of valid races. The allowable entries are maintained by VA Central Office and, as such, alteration and/or addition of entries is not allowed. | YES | |
| 11 | MARITAL STATUS | ^DIC(11, | This file currently consists of six entries that are distributed by the MAS development team. Alteration of any of the six entries or addition of entries to this file that are not distributed by the MAS developers may have a negative impact on the performance of the MAS | YES | |

| File # | File Name | Global Location | Description | Data w/ File | Data Setting |
|--------|--------------------|--------------------|--|-----------------|-----------------|
| | | | module as well as other modules. | | |
| 13 | RELIGION | ^DIC(13, | This file currently contains 84 entries. These entries are determined by VACO MAS. This file should not be added to nor should entries in it be altered or deleted by the facility. Entry, edit, or deletion of these entries could have severe negative effects on the performance of the MAS module. | YES | |
| 14.4 | TASKS | ^%ZTSK(| This file describes TaskMan's main file of jobs to start. Because TaskMan works on this file from many UCIs, it does not use VA FileMan to manipulate it. There are no cross-references on this file and there are no fields that can be edited; use TaskMan options for that. The file can be searched, sorted and printed. The third piece of the zero node is only updated when the XUTM QCLEAN option runs. Some applications still do their own setting into this global and wipe out the zero node. The storage of the symbol table is not in a VA FileMancompatible format. | NO | N/A |
| 14.5 | VOLUME SET | ^%ZIS(14.5 | This file describes the volume sets available in the current multiprocessor network. The information pertaining to each volume set is used primarily by Kernel, especially TaskMan. The UCIs that make up each volume set can be determined by using the cross-reference in the UCI Association Table file. | NO | N/A |
| 14.6 | UCI ASSOCIATION | ^%ZIS(14.6, | This file contains information that indicates which UCIs on different volume sets are equivalent. This information allows the running of tasks that need a device only available on a different | NO | N/A |

| File # | File Name | Global Location | Description | Data w/ File | Data Setting |
|-------------------|-------------------------------|--------------------|--|-----------------|-----------------|
| | | | volume set, even if the UCI on the other volume set has another name. | | |
| 14.7 | TASKMAN SITE PARAMETERS | ^%ZIS(14.7, | This file should be used by the system manager to tune TaskMan to the site's specific needs. Entries are identified by the CPU and volume set, so that parameters can be set differently for different nodes that share a single volume set, etc. Changes to any of the fields automatically causes all accessible Task Managers on the system to update their local copies of the parameters. | NO | N/A |
| 14.72 | TASKMAN SNAPSHOT | ^%ZIS(14.72, | This file holds TaskMan Snapshot data. This is a snapshot of the counts in the TaskMan ^%ZTSCH global. There should be no user entry of this data. It is just for reporting. | NO | N/A |
| 14.8 | TASK SYNC FLAG | ^%ZISL(14.8, | This file holds the task synchronization flags that control if a task can run or must wait. | NO | N/A |
| 15 (Toolkit) | DUPLICATE RECORD | ^VA(15, | This file is designed to analyze and resolve duplicate record problems from various data files (e.g., PATIENT file [#2]). The "from" and "to" records are identified, the match status is reported, and the user initiating the process is noted. This file is cross-referenced by Status and From-record. | NO | N/A |
| 15.1 (Toolkit) | DUPLICATE RESOLUTION | ^VA(15.1, | This file facilitates duplicate checking and merging of files that have entries in the DUPLICATE RECORD file (#15). It provides the overall control information that software developers need to identify duplicates within their files and then to merge the duplicate entries. | NO | N/A |
| 19 | OPTION | ^DIC(19, | Information in this file is used to drive the menu system. | NO | N/A |

| File # | File Name | Global Location | Description | Data w/ File | Data Setting |
|--------|--------------------------|--------------------|--|-----------------|-----------------|
| | | | Options are created, associated with others on menus, locked, set out-of-order, assigned prohibited times or devices, or given entry/exit actions. The Edit Options of Menu Management should be used (instead of VA FileMan) so that the global root (DIC) and other such fields are given the correct values. Options can be tailored by setting VA FileMan variables via this file. The Order Enter/Results Reporting (OE/RR) software is accessed by using the appropriate option type. It is cross-referenced by name, menu text, uppercase menu text, type, item, synonym, help frame, out-of-order message, lock, prohibited times, restricted devices, and priority. | | |
| 19.081 | AUDIT LOG FOR OPTIONS | ^XUSEC(19, | The KERNEL SYSTEM PARAMETERS file (#8989.3) establishes when and how a log of option usage will be recorded in this file. For the indicated time period, all specified options, namespaces, and users will be audited. It is recommended that when audits are run, the number of audited entities be minimized so that disk space is not inadvertently wasted. This file is cross-referenced by option. | S | N/A |
| 19.1 | SECURITY KEY | ^DIC(19.1, | This file holds the names of security keys that are used to lock options. To lock an option, the name of the key is entered in the Lock field of the OPTION file. To permit a user to unlock the option, the user's name is entered in the Holder field of this file. It is cross-referenced by name and holder. | NO | N/A |
| 19.2 | OPTION SCHEDULING | ^DIC(19.2, | This file holds records that relate to the scheduling of | NO | N/A |

| | | Global | | Data | Data |
|--------|------------------------|------------|---|---------|-----------|
| File # | File Name | Location | Description | w/ File | Setting |
| | | | options to run on a schedule or occasionally on a one-time basis. There is one record for each time that an option is scheduled. This allows one option to be scheduled to run on more than one CPU or at more than one time without having to duplicate the option in the OPTION file (#19). | | |
| 19.8 | MENUMAN QUICK HELP | ^DIC(19.8, | This file holds help text to be displayed in the ScreenMan edit form for the menu file. It only changes when there are changes to the Menu system. | YES | Overwrite |
| 20 | NAME COMPONENT S | ^VA(20, | This file, introduced with Name Standardization (Patch XU*8.0*134), stores the component parts of a person's name in the following fields: | NO | N/A |
| | | | FAMILY (LAST) NAME (#1) | | |
| | | | GIVEN (FIRST) NAME (#2) | | |
| | | | MIDDLE NAME (#3) | | |
| | | | • PREFIX (#4) | | |
| | | | SUFFIX (#5) | | |
| | | | DEGREE (#6) | | |
| | | | The "source name" that has these components is identified by the following three fields: | | |
| | | | • FILE (#.01) | | |
| | | | • FIELD (#.02) | | |
| | | | • IENS (#.03) | | |
| | | | The "ANAME" cross- reference on the FAMILY (LAST) NAME, GIVEN (FIRST) NAME, MIDDLE NAME, and SUFFIX fields keep each component in synchronization with the corresponding source name. In the case of Patch XU*8.0*134, the source name is the NAME field (#.01) of the | | |

| File # | File Name | Global Location | Description | Data w/ File | Data Setting |
|--------|---------------------|--------------------|---|-----------------|-----------------|
| | | | NEW PERSON file (#200). The DEGREE and PREFIX fields are not considered part of a standard name, but can be used to build formatted names for display. | | |
| 40.5 | HOLIDAY | ^HOLIDAY(| This file is used to record institutional holidays. It is referenced by the XUWORKDY routine and is not distributed with data. It is cross-referenced by date. | NO | N/A |
| 46.11 | RAI MDS MONITOR | ^DGRU(46.11, | This file stores the modified and original contents of the #.01 field of the Master file entry and file reference information. | NO | N/A |
| | | | NOTE: RAI/MDS = Resident Assessment Instrument/Minimum Data Set. | | |
| 49 | SERVICE/ SECTION | ^DIC(49, | This file is a list of the services and sections within the services. Some of the entries may be "MIS COSTING SECTIONS" for use with the cost accounting part of the Management Information System software. A section is an MIS section if there is a code entered in the field called MIS COSTING CODE. In the cost accounting system all medical center costs are tied to a particular section. When MIS sections change, do not delete the old section. Instead, change the fields under the multiple field called "DATE CLOSED" to identify which sections are no longer in use. | NO | N/A |
| 101 | PROTOCOL | ^ORD(101, | This file contains the orderables and methods for accomplishing orders (protocols) within Order Entry/Results Reporting (OE/RR). | NO | N/A |
| 200 | NEW PERSON | ^VA(200, | This file contains data on | NO | N/A |

| File # | File Name | Global Location | Description | Data w/ File | Data Setting |
|-------------------|---------------------|--------------------|--|-----------------|-----------------|
| | | | employees, users, practitioners, etc., that was previously stored in the User, Person, Provider, and other files. VistA software developers must check with the Kernel developers to see that a given number/namespace is available for use. | | |
| 201 | USER CLASS | ^VA(201, | This file is used for identifying the kinds of all other entries in the NEW PERSON file (#200) that are not providers identified with PERSON CLASS. | YES | Overwrite |
| 8932.1 | PERSON CLASS | ^USC(8932.1, | This file stores the CMS (HCFA) provider type data. | YES | Overwrite |
| | | | In 2001, ANSI ASC X12N asked the National Uniform Claim Committee (NUCC) to become the official maintainer of the Health Care Provider Taxonomy List (provider type). PERSON CLASS is to be used for identifying provider types for roll-ups. | | |
| | | | Patches need to review the technical description in the INDIVIDUAL/NON field (#90002). This field is in the IHS numberspace, and is for their use pending development and deployment of a file to support a Non-Individual taxonomy. | | |
| | | | PERSON CLASS is intended for Individuals. As of August 30, 2002, IHS has added entries for non-Individuals to the file. Patches should take that in to account when planning how to load new data. | | |
| 8932.2 | PROGRAM OF STUDY | ^USC(8932.2, | This file stores the names and information of programs of study. | YES | Replace |
| 8980 (Toolkit) | KERMIT HOLDING | ^DIZ(8980, | This file provides storage for data being transferred by the | NO | N/A |

| File # | File Name | Global Location | Description | Data w/ File | Data Setting |
|---------------------|---------------------------|-----------------------|---|-----------------|-----------------|
| | | | KERMIT protocol. By default, the data can only be accessed by the user that created it. | | |
| | | | The Kermit Menu (XT-KERMIT) can be used to send and receive data via this file. The menu also allows the creator of the data to permit access by others. | | |
| | | | This file is cross-referenced by Name, Creator, and Access Allowed to a user. | | |
| 8980.2 | PKI Digital Signatures | ^XUSSPKI(8980 .2, | This file stores the Public Key Infrastructure (PKI) digital signatures. | NO | N/A |
| 8980.22 | PKI CRL URLS | ^XUSSPKI(8980 .22, | This file stores the Universal Resource Locator's (URL) for the Certificate Revocation List's (CRL) from the Certificate Distribution Points (CDP) in the users Public Key Infrastructure (PKI) Certificate. These URL's are sent up to a Windows server to keep a database of Certificate Revocation's up to date. | NO | N/A |
| 8984.1 (Toolkit) | LOCAL KEYWORD | ^XT(8984.1, | The lookup entry (or code) can be associated with multiple key words or key phrases. The entry is displayed if the user enters all or any part of a key phrase. | NO | N/A |
| | | | Lookups are performed in the following order: | | |
| | | | SHORTCUT—Stops here if a match is found. | | |
| | | | SYNONYM. KEYWORD. | | |
| 8984.2 (Toolkit) | LOCAL SHORTCUT | ^XT(8984.2, | This is a word or phrase that will be used <i>exclusively</i> to find an entry. During a lookup, this file is checked first. If a shortcut matches the user's entry, the corresponding entry is displayed and no other lookups will be performed. | NO | N/A |

54

| File # | File Name | Global Location | Description | Data w/ File | Data Setting |
|---------------------|--------------------------------|--------------------|--|-----------------|-----------------|
| 8984.3 (Toolkit) | LOCAL SYNONYM | ^XT(8984.3, | Synonyms are single terms that can be associated with one or more TERMS in the lookup file (tokens in the MTLU cross-reference). For example, "CANCER" can be associated with each of the specific forms of cancer that might be found. NOTE: If the user enters a phrase, all terms in the phrase must be true to get a match; therefore, "LUNG CANCER" might significantly restrict the search. | NO | N/A |
| 8984.4 (Toolkit) | LOCAL LOOKUP | ^XT(8984.4, | This file is used to define other files that have been configured for Multi-term lookups, along with the name of the file's MTLU cross-reference. | NO | N/A |
| 8989.2 | KERNEL PARAMETERS | ^XTV(8989.2, | This file holds parameters that Kernel uses and the site is allowed to change. For example, the Computer Account Letter. Kernel loads its standard name into the file and if the site builds a new letter, then they can enter a replacement name that will be used in place of the standard one. | NO | N/A |
| 8989.3 | KERNEL SYSTEM PARAMETERS | ^XTV(8989.3, | This file holds the site parameters for this installation of Kernel. It has only one entry, the domain name of the installation site. Some parameters are defined by the systems manager during the installation process. These include: Agency, Volume Set Multiple, Default parameters. Others can be edited subsequent to installation. Spooling and Audit parameters can be established. Priorities can be set for interactive users and for TaskMan. Defaults for | NO | N/A |

| File # | File Name | Global Location | Description | Data w/ File | Data Setting |
|----------------------|--------------------------------|--------------------|--|-----------------|-----------------|
| | | | fields such as timed read, auto-menu, and ask device are defined for use when not otherwise specified for a user or device. | | |
| 8989.51 | PARAMETER DEFINITION | ^XTV(8989.51, | This file contains the characteristics of parameters. Entries in this file <i>must</i> be namespaced. | YES | Replace |
| 8991 (Toolkit) | XTV ROUTINE CHANGES | ^XTV(8991, | This file is used to record the most current version of a routine, and information about changes that have occurred in that routine in prior versions. Routines are checked for any changes by using the XTVR UPDATE option, which enters any changes noted and updates the most current version. There is no need for manual entry into this file. The XTVR COMPARE option | NO | N/A |
| | | | is used to obtain listings of the changes recorded for the routine(s) from the most recent to earlier changes. | | |
| 8991.19 (Toolkit) | XTV VERIFICATION PACKAGE | ^XTV(8991.19, | This file is used to indicate the file numbers for the main files and namespaces for options, keys, etc., which are to be included as a part of a package undergoing verification. This file is used to determine the files and other entries to be included by the routines that are used in preparing and comparing the XTV GLOBAL CHANGES file. | NO | N/A |
| 8991.2 (Toolkit) | XTV GLOBAL CHANGES | ^XTV(8991.2, | This file records the state of a given verification package in terms of DD entries, options, keys, templates, etc. for comparison with a subsequent version of the package. | NO | N/A |
| 8991.5 | XQAB ERRORS LOGGED | ^XTV(8991.5, | This file is used to maintain a log of errors occurring at alpha/beta test sites. | NO | N/A |
| 8991.6 | XUEPCS | ^XTV(8991.6, | This file is used for the DEA | NO | N/A |

56

| File # | File Name | Global Location | Description | Data w/ File | Data Setting |
|--------|---------------------------|--------------------|--|-----------------|-----------------|
| | DATA | | ePCS project (Kernel Patch XU*8.0*580). It stores audit data for ePCS-related fields that have been modified. | | |
| 8991.7 | XUEPCS PSDRPH AUDIT | ^XTV(8991.7, | This file is used for the DEA ePCS project (Kernel Patch XU*8.0*580). It stores audit data when a user is allocated or de-allocated the PSDRPH security key. | NO | N/A |
| 8992 | ALERT | ^XTV(8992, | This file is used to keep track of alerts pending processing for each user. The main entry for each record is a pointer to the NEW PERSON file (#200). A multiple under each user is used to record the date and time an alert was generated, the unique ID associated with the alert, the text for display, an optional routine entry point or option for use in processing the alert, and an optional data string associated with the alert. | NO | N/A |
| 8992.1 | ALERT TRACKING | ^XTV(8992.1, | This file is used to track the content and interactions with an alert. Every alert that is generated is initially filed within this file. Each entry has the date and time the alert was generated, which user generated the alert, whether the alert was generated in a background task, what action was to be taken, if any (the entry point or option name to be used), and the data string, if any, for use with the alert. There is a multiple field which also identifies each user that the alert was sent to, when the user initially saw the displayed text, when the alert was selected for processing, when the processing was completed, and when the alert was deleted after processing or associated with another user's processing, or when the alert was deleted by a cleanup operation. | NO | N/A |

| File # | File Name | Global Location | Description | Data w/ File | Data Setting |
|--------|----------------------------|--------------------|---|-----------------|-----------------|
| | | | Unless a longer lifetime is specified for the specific alert, it is deleted from the file after 30 days. If a longer lifetime is specified, it will not be deleted until after that period passes. | | |
| 8992.2 | ALERT RECIPIENT TYPE | ^XTV(8992.2, | This file was added with Kernel Patch XU*8.0*285. This file was added to contain indicators as to why an alert was sent. | NO | N/A |
| 8992.3 | ALERT CRITICAL TEXT | ^XTV(8992.3, | This file was added with Kernel Patch XU*8.0*513. This file makes it easier for packages or sites to specify text that should be used to indicate an alert to be marked as critical. It contains those text strings that were previously identified as indicating a critical alert and adds "Possible Malig" as text as well. This checking is not case sensitive, and if the identified string is immediately preceded by a NOT character (') it will not be indicated as sensitive. | YES | Overwrite |
| | | | Using this file means that the package or site can add desired text for identification without it having to be included in a Kernel patch. It is also possible to require a specific identifier as part of the package ID for the alert in conjunction with the critical text to limit the identified text to a specific package. | | |
| 8994 | REMOTE PROCEDURE | ^XWB(8994, | This file is used as a repository of server-based procedures in the context of the Client/Server architecture. By using the Remote Procedure Call (RPC) Broker, applications running on client workstations can invoke (call) the procedures in this file to be executed by the server and the results are returned to the client application. | NO | N/A |

| File # | File Name | Global Location | Description | Data w/ File | Data Setting |
|--------|-----------|--------------------|---|-----------------|-----------------|
| | | | Each remote procedure entry is associated with an entry point (ROUTINE with optional TAG). Calls to these procedures can include parameters of different value types. The resulting value of the call can be either a string, a list of strings, or a word-processing string as indicated by the RETURN VALUE TYPE field (.04). | | |
| | | | The remote procedure may be available for use by anyone or its use may be restricted to one or more applications. The range of availability is indicated by the AVAILABILITY field. | | |
| | | | NOTE: If there is no entry in the AVAILABILITY field, then the procedure is assumed to be PUBLIC. | | |
| | | | A remote procedure can be removed from service for a period of time by setting the INACTIVE field. A request for use of a procedure, which is marked inactive, will result in an error being returned to the originating application. | | |

4.2.2 Additional Files Installed During Virgin Installation

The Virgin Installation brings in the following additional files:

Table 16. Files—Kernel virgin installation files

| File # | File Name | Global Location | Description | Data w/ File | Data Setting |
|--------|-------------------|--------------------|---|--------------------|-----------------|
| 3.8 | MAIL GROUP | ^XMB(3.8, | (Exported with MailMan) This file holds the names of all groups and their members known to MailMan. | NO | N/A |
| 4.2 | DOMAIN | ^DIC(4.2, | (Exported with MailMan) This file is used to name all of the nodes to which MailMan messages can be routed. Each name in this file corresponds to the right side of a MailMan address, the part following the "@". | NO | N/A |
| 5 | STATE | ^DIC(5, | This file contains a list of state names and abbreviations. | YES | Overwrite |
| 7 | PROVIDER CLASS | ^DIC(7, | This file is used to identify various classifications or types of providers. | NO | N/A |
| 7.1 | SPECIALITY | ^DIC(7.1, | This file identifies locally added specialties and their associated services. | NO | N/A |
| 10 | RACE | ^DIC(10, | This file currently consists of seven entries. The allowable entries are established by VACO MAS. Entries in this file should not be altered or added to. To do so may have a negative impact on the performance of the MAS module as well as other modules. | YES | Overwrite |
| 11 | MARITAL STATUS | ^DIC(11, | This file currently consists of six entries which are distributed by the MAS development team. Alteration of any of the six entries or addition of entries to this file which are not distributed by the MAS developers may have a negative impact on the performance of the MAS module as well as other modules. | YES | Overwrite |

| File # | File Name | Global Location | Description | Data w/ File | Data Setting |
|--------|-----------|--------------------|---|--------------------|-----------------|
| 13 | RELIGION | ^DIC(13, | This file currently contains 30 entries. These entries are determined by VACO MAS. This file should not be added to nor should entries in it be altered or deleted by the facility. Entry, edit or deletion of these entries could have severe negative effects on the performance of the MAS module. | YES | Overwrite |

5 Exported Options

This chapter lists the options exported with Kernel and Kernel Toolkit.

5.1 Menu Tree Roots

Kernel exports three separate menu trees. They are:

- Systems Manager Menu [EVE]—Eve is used by the systems manager to get to other menus. Eve contains the following submenus:
 - o Core Applications [XUCORE]
 - o Device Management [XUTIO]
 - o Menu Management [XUMAINT]
 - Operations Management [XUSITEMGR]
 - Programmer Options [XUPROG]
 - o Spool Management [XU-SPL-MGR]
 - System Security [XUSPY]
 - o Taskman Management [XUTM MGR]
 - User Management [XUSER]
- SYSTEM COMMAND OPTIONS [XUCOMMAND]—This menu holds the common menu options executable from anywhere in the menu processor.
- Parent of Queuable Options [ZTMQUEUABLE OPTIONS]—This menu has no parent; it collects together all parentless Kernel options that are intended to be scheduled through the TaskMan ZTMSCHEDULE option.

5.2 Menu Tree Diagrams

The menu tree diagrams for the menus described in the "Menu Tree Roots" section are presented in this section.

- The menu tree diagram for EVE is broken into the individual menu trees for each EVE option.
- The menu tree diagrams for ZTMQUEUABLE OPTIONS and XUCOMMAND are presented intact.


5.2.1 Generating Menu Diagrams

To generate a menu tree diagram, perform the following procedure:

- 1. From the **Systems Manager Menu** [EVE], select the **Menu Management** option [XUMAINT].
- 2. At the "Select Menu Management Option:" prompt, select the **Display Menus and Options** option [XQDISPLAY OPTIONS]:
- 3. At the "Select Display Menus and Options Option:" prompt, select the **Diagram Menus** option [XUUSERACC].
- 4. At the "Select USER (U.xxxxx) or OPTION (O.xxxxx) name:" prompt, enter **O.XXXXXXXX**, where "XXXXXXXX" is the option name you want diagrammed (e.g., O.XUMAINT for the Menu Management menu).
- 5. At the "DEVICE: HOME//"and "Right Margin: 80//" prompts, press **Enter** to display the diagram to the screen.

Figure 5. Menus—Generating menu diagrams

```
Core Applications ...
         Device Management ...
         VA FileMan ...
  FM
         Manage Mailman ...
         Menu Management ...
         Programmer Options ...
         Operations Management ...
         Spool Management ...
         Information Security Officer Menu ...
         Taskman Management ...
         User Management ...
        HL7 Main Menu ...
  VDEF VDEF Configuration and Status ...
         Application Utilities ...
         Capacity Planning ...
         Fileman Access for the OIG ...
Select Systems Manager Menu Option: MENU <Enter> Management
         Edit options
         Key Management ...
         Secure Menu Delegation ...
         Restrict Availability of Options
         Option Access By User
         List Options by Parents and Use
         Fix Option File Pointers
         Help Processor ...
  OPED Screen-based Option Editor
         Display Menus and Options ...
         Menu Rebuild Menu ...
         Out-Of-Order Set Management ...
         See if a User Has Access to a Particular Option
         Show Users with a Selected primary Menu
Select Menu Management Option: DISPLAY <Enter> Menus and Options
         Abbreviated Menu Diagrams
         Diagram Menus
         Menu Diagrams (with Entry/Exit Actions)
         Option Function Inquiry
         Print Option File
Select Display Menus and Options Option: DIAGRAM <Enter> Menus
Select USER (U.xxxxx) or OPTION (O.xxxxx) name: O.XUMAINT <Enter>
                                                                   Menu
Management
DEVICE: HOME // <Enter> HOME (CRT) Right Margin: 80// <Enter>
Menu Management (XUMAINT)
          ----- Edit options
---- Key Management ------ Allocation of
     [XUKEYMGMT]
                                                      Security Keys
     **LOCKED:
                                                      [ORLEASE]
     XUSPY**
             ----- De-allocation of
                                                      Security Keys
                                                      [XUKEYDEALL]
```



5.2.2 Systems Manager Menu [EVE]

The Systems Manager Menu EVE contains the following menu trees:

- XUCORE
- XUTIO
- XUMAINT
- XUSITEMGR
- XUPROG
- <u>XU-SPL-MGR</u>
- XUSPY
- XUTM MGR
- XUSER



REF: Each of these menu trees is listed individually in the sections that follow.

5.2.3 XUCORE

Figure 6. XUCORE—Menu tree diagram

```
Core Applications (XUCORE)
```

5.2.4 XUTIO

Figure 7. XUTIO—Menu tree diagram

| Device Management (XUTIO) | |
|----------------------------|--|
| | |
| | Change Device's Terminal Type [XUCHANGE] |
| | Device Edit [XUDEV] |
| | Terminal Type Edit [XUTERM] |
| | Display Device Data [XUDISPLAY] |
| | List Terminal Types [XULIST] |
| | Clear Terminal [XUSERCLR] |
| | Loopback Test of Device Port [XUTLOOPBACK] |
| | Send Test Pattern to Terminal [XUTTEST] |
| | Out of Service Set/Clear [XUOUT] |
| | Clear all resources [XUDEV RES-CLEAR] |
| | Clear one Resource [XUDEV RES-ONE] |
| | Current Line/Port Address [XUDEV LINEPORT ADDR CURRENT] |
| | DA Return Code Edit [XU DA EDIT] |
| Device Edit [XUDEVEDIT]ALL | Edit All Device Fields [XUDEVEDITALL] |
| HFS | Host File Server Device Edit [XUDEVEDITHFS] |
| RES | Resource Device Edit [XUDEVEDITRES] |
| SPL | Spool Device Edit [XUDEVEDITSPL] |
| TRM | TRM or VTRM Device Edit [XUDEVEDITTRM] |
| | Edit Line/Port Addresses [XUDEV LINEPORT ADDR EDIT] |
| | Line/Port Address report |

[XUDEV LINEPORT ADDR RPT]

5.2.5 XUMAINT

Figure 8. XUMAINT—Menu tree diagram



| 8 | Kernel Technical Manuel | July 19 |
|---|-------------------------------|---|
| 0 | V1 | Parents and Use [XUXREF] |
| | | Option Access By User [XUOPTWHO] List Options by |
| | | Restrict Availability of Options [XQRESTRICT] |
| | | Menu Prefix [XQSMD SET PREFIX] |
| | | Specify Allowable New |
| | | Limited File Manager Options (Build) [XQSMD LIMITED FM OPTIONS] **LOCKED: XQSMDFM** |
| | | Copy One Users Menus and Keys to others [XQSMD COPY USER] |
| | | Copy Everything About an Option to a New Option [XQCOPYOP] |
| | i | Edit a User's Options [XQSMD EDIT OPTIONS] |
| | Delegate's Menu Management | Build a New Menu [XQSMD BUILD MENU] |
| | | Show a Delegate's Options [XQSMD SHOW] |
| | | Replicate or Replace a Delegate [XQSMD REPLICATE] |
| | | Remove Options Previously Delegated [XQSMD REMOVE] |
| | | Print All Delegates and their Options [XQSMD BY USER] |
| | | [XQSMD BY OPTION] |

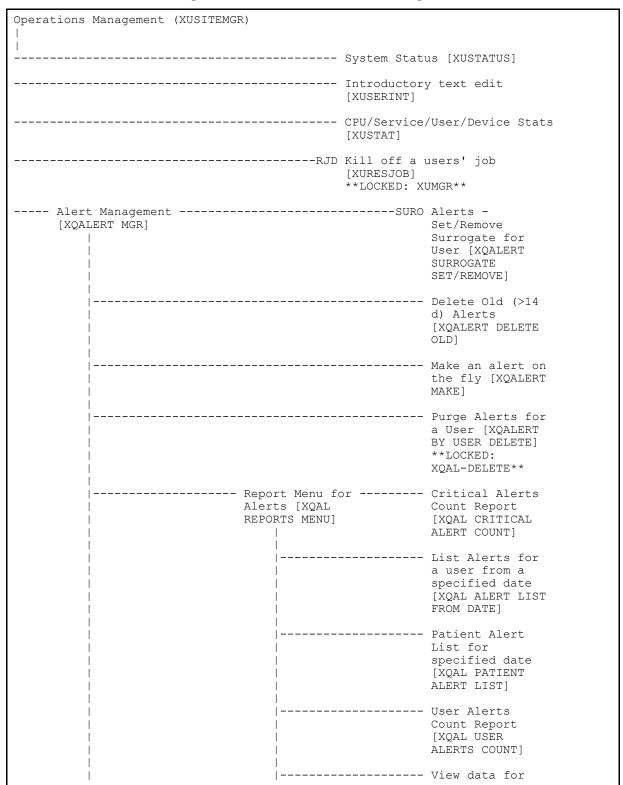
| | | Bin Ontion Bil- |
|-------|----------------------------------|---|
| | | Fix Option File Pointers [XQOPTFIX] |
| | ProcessorELP-MENU] | Display/Edit Help Frames [XQHELP-DISPLAY] |
| | | List Help Frames [XQHELP-LIST] |
| | | New/Revised Help Frames [XQHELP-UPDATE] |
| | | Cross Reference Help Frames [XQHELP-XREF] |
| | | Assign Editors [XQHELP-ASSIGN] |
| | | Unassign Editors [XQHELP-DEASSIGN] |
| | | Fix Help Frame File Pointers [XQHELPFIX] |
| | | |
| | OPED | Screen-based Option Editor [XQOPED] |
| and (| lay Menus | Option Editor [XQOPED] |
| and (| lay Menus | Option Editor [XQOPED] Abbreviated Menu Diagrams [XUUSERACC2] |
| and (| lay Menus | Option Editor [XQOPED] Abbreviated Menu Diagrams [XUUSERACC2] Diagram Menus |
| and (| lay Menus | Option Editor [XQOPED] Abbreviated Menu Diagrams [XUUSERACC2] Diagram Menus [XUUSERACC] List Unreferenced Menu Options [XQ LIST UNREFERENCED OPTIONS] |
| and (| lay Menus Options ISPLAY DNS] | Option Editor [XQOPED] Abbreviated Menu Diagrams [XUUSERACC2] Diagram Menus [XUUSERACC] List Unreferenced Menu Options [XQ LIST UNREFERENCED OPTIONS] Menu Diagrams (with Entry/Exit Actions) |
| and (| lay Menus Options ISPLAY DNS] | Option Editor [XQOPED] Abbreviated Menu Diagrams [XUUSERACC2] Diagram Menus [XUUSERACC] List Unreferenced Menu Options [XQ LIST UNREFERENCED OPTIONS] Menu Diagrams (with Entry/Exit Actions) [XUUSERACC1] Option Function Inquiry [XUINQUIRE] |

| [XQBUILDMAIN] | [XQBUILDTREE] |
|---------------|--|
| | Is there a menu rebuild running right now? [XQRIGHTNOW] |
| | Kick Off Micro Surgery [XQKICKMICRO] |
| | Most Recent Menu Rebuilds [XQSHOWBUILDS] |
| | Single User Menu Tree Rebuild [XQBUILDUSER] |
| Out-of-Order | Create a Set of Options To Mark Out-Of-Order [XQOOMAKE] |
| | List Defined Option Sets [XQOOSHOW] |
| | Mark Option Set Out-Of-Order [XQOOFF] |
| | Options in the Option File that are Out-of-Order [XQOOSHOFIL] |
| | Protocols Marked Out-of-Order in Protocol File [XQOOSHOPRO] |
| | Recover Deleted Option Set [XQOOREDO] |
| | Remove Out-Of-Order Messages from a Set of Options [XQOON] |
| | Toggle options/ protocols on and off [XQOOTOG] |
| | See if a User Has Access to a Particular Option [XQOPACCESS] |
| | Show Users with a Selected primary Menu |

[XUXREF-2]

5.2.6 XUSITEMGR

Figure 9. XUSITEMGR—Menu tree diagram



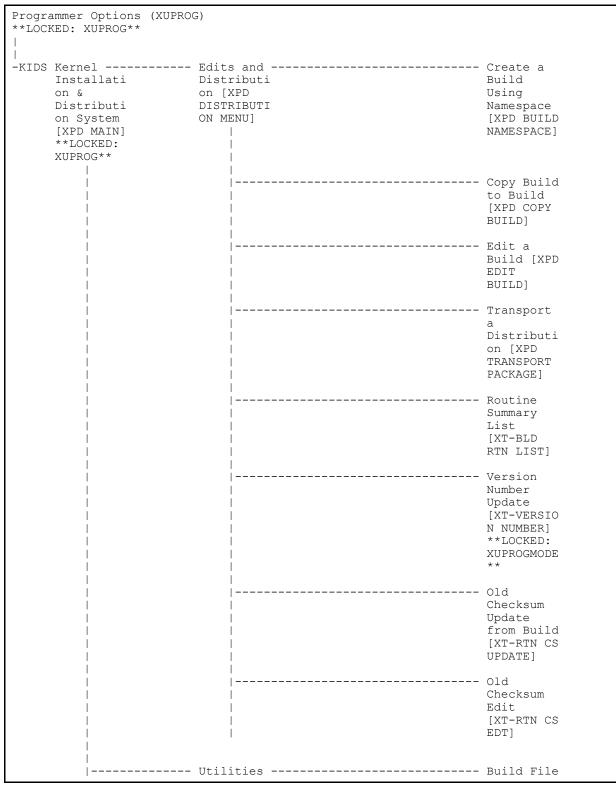
| | | Alert Tracking file entry [XQAL VIEW ALERT TRACKING ENTRY] |
|-------|--|--|
| | | Set Backup Reviewer for Alerts [XQAL SET BACKUP REVIEWER] |
| | | Surrogate for which Users? [XQAL SURROGATE FOR WHICH USERS] |
| Optio | a/Beta Test on Usage [XQAB MENU] | Actual Usage of Alpha/Beta Test Options [XQAB ACTUAL OPTION USAGE] |
| | | Low Usage Alpha/Beta Test Options [XQAB LIST LOW USAGE OPTS] |
| | | Print Alpha/Beta Errors (Date/Site/Num/R ou/Err) [XQAB ERR DATE/SITE/NUM/RO U/ERR] |
| | | Send Alpha/Beta Usage to Developers [XQAB AUTO SEND] |
| | | Clean old Job Nodes in XUTL [XQ XUTL \$J NODES] |
| | | Delete Old (>14 d) Alerts [XQALERT DELETE OLD] |
| | | Foundations Management [XOBU SITE SETUP MENU] |
| | | <pre>Institution File Query / Update [XUMF INSTITUTION] **LOCKED: XUMF INSTITUTION**</pre> |
| Manag | elgement Menu gement Menu GRNEL] | Ask if Production Account [XU SID |

| | Kernel | July 1 |
|--------------------------|--|--|
| | V. 1 | NPF REPORTS [XUPS PREUPDATE NPF REPORTS] |
| | PRE | ASSESSMENT DETAIL] XUPS PREUPDATE |
| | DET | XUPS ASSESSMENT DETAIL [XUPS |
| menu | leanup mainSTA [XUPS NPF UP MAIN | XUPS ASSESSMENT STATS [XUPS ASSESSMENT STATS] |
| | | Load Institution NPI values [XUMF LOAD NPI] **UNAVAILABLE** |
| i ! ! | | Kernel PKI Parameter Edit [XUSSPKI EDIT] |
| | | Kernel New Features Help [XUVERSIONEW-HEL P] |
| | | Institution Edit [XU-INSTITUTION-E] |
| | | [XU-INSTITUTION-DEA] **LOCKED: XUMGR** |
| | | Institution DEA# |
| | | <pre>IMF edit [XUMF IMF ADD EDIT] **UNAVAILABLE** **LOCKED: XUMF INSTITUTION**</pre> |
| | | Error Trap Param Edit [XUER EDIT PARAMS] |
| | | Kernel Site Parameters [XUSITEPARM] |
| | | LOCKOUT] Enter/Edit |
| | | Edit Site IP lockout [XU SITE |
| | | Edit Logical/Physical Mapping [XU SID EDIT] |
| į | | **LOCKED: XUMGR** |

| | | UPD XUPS UPDATE NEW PERSON FILE DATA [XUPS UPDATE NEW PERSON FILE] |
|-------|----------------------------|--|
| | | Release IP lock [XU IP RELEASE] |
| | | Post sign-in Text Edit [XUSERPOST] |
| Manag | Brokergement Menu MENU] | RPC Listener Edit [XWB LISTENER EDIT] |
| | | Start All RPC Broker Listeners [XWB LISTENER STARTER] |
| | | Stop All RPC Broker Listeners [XWB LISTENER STOP ALL] |
| | | Clear XWB Log Files [XWB LOG CLEAR] |
| | | Debug Parameter Edit [XWB DEBUG EDIT] |
| i | | [XWB LOG VIEW] |
| | Post si [XUSERF | |
| | Management[XUOPTUSER] | FIND Find a user [XU FINDUSER] |
| | | PXY Proxy User List [XUSAP PROXY LIST] |
| | | List users [XUSERLIST] |
| | | Print Sign-on Log [XUSC LIST] |
| | | Release user [XUSERREL] |
| | | User Inquiry [XUSERINQ] |
| | | Report [XUUSERSTATUS] |

5.2.7 XUPROG

Figure 10. XUPROG—Menu tree diagram



| JAX] | | Print [XPD |
|--------------------------------|------------------------|---|
| UTII ! | LITY] | PRINT BUILD] |
| | | Install File Print [XPD PRINT INSTALL FILE] |
| | | Edit Install Status [XPD EDIT |
| | | INSTALL] Convert Loaded Package for |
| | | Redistribu tion [XPD CONVERT PACKAGE] |
| ; | | Patches for a Package [XPD PRINT PACKAGE PATCHES] |
| | | Purge Build or Install Files [XPD PURGE FILE] |
| | | Rollup Patches into a Build [XPD ROLLUP PATCHES] |
| | | Update Routine File [XPD ROUTINE UPDATE] |
| ; | | Verify a Build [XPD VERIFY BUILD] |
| | | Verify Package Integrity [XPD VERIFY INTEGRITY] |
| Inst | callati1 Kernel | Load a |


| on [2 | | Distributi |
|-------|----------|---------------------|
| INSTA | ALLATI | on [XPD |
| ON MI | | LOAD |
| 1 | CKED: | DISTRIBUTI |
| | OGMODE | ON] |
| ** | | |
| ! | <u> </u> | 1.0 |
| ! | 2 | |
| ! | | Checksums |
| | | in |
| 1 | | Transport Global |
| 1 | I I | [XPD PRINT |
| | I | CHECKSUM] |
| | i | OHHOMOUNI |
| i | 3 | Print |
| i | | Transport |
| i i | | Global |
| l i | | [XPD PRINT |
| | | INSTALL] |
| | | |
| | 4 | |
| | | Transport |
| | | Global to |
| | | Current |
| ! | | System |
| ! | | [XPD |
| | | COMPARE TO |
| | | SYSTEM] |
| | 5 | Packup a |
| | 5 | Transport |
| | ı | Global |
| | | [XPD |
| | | BACKUP] |
| | | |
| į i | , 6 | Install |
| l i | | Package(s) |
| | | [XPD |
| | | INSTALL |
| | | BUILD] |
| | | |
| ! | | Restart |
| ! | | Install of |
| | | Package(s) |
| | | [XPD |
| | | RESTART INSTALL] |
| | I | тиотупп] |
| | ı | Unload a |
| i | ı | Distributi |
| i | | on [XPD |
| l i | | UNLOAD |
| i i | | DISTRIBUTI |
| į | | ON] |
| | | |
| | PG | Programmer |
| | | mode |
| | | [XUPROGMOD |
| | | E] |
| | | **LOCKED: |
| | | XUPROGMODE |
| | | ** |
| | | Calculate |
| | · | and Show |
| | | Checksum |
| | | OII CONDUM |

| | | Values [XTSUMBLD- CHECK] |
|---|---|--|
| | | Delete Unreferenc ed Options [XQ UNREF'D OPTIONS] |
| Error Processing [XUERRS] | P1 | Print 1 occurence of each error for T-1 (QUEUE) [XUERTRP PRINT T-1 1 ERR] |
| | P2 | Print 2 occurrence s of errors on T-1 (QUEUED) [XUERTRP PRINT T-1 2 ERR] |
| Summ | [XUER | Annotate an Error [XUER NOTE] |
| | | Inquire Error Summary [XUER SUMMARY INQUIRE] |
| | | Purge Error Trap Summary [XUER PURGE ERROR SUMMARY] |
| | | Summary Most Recent Errors [XUER SUMMARY MOST RECENT] |
| | | Top Errors [XUER SUMMARY TOP] |
| | | Update Error Trap |

| | Kernel | - Compare July |
|--------------|-------------|-------------------------|
| | | |
| | I | REPORT] |
| | | CHECKSUM |
| |] | checksums report [XU |
| | | onal |
| | | - Compare local/nati |
| | I | CHKSUM] |
| | | RTN |
| | I | on Other CPUs [XUPR |
| | | Routines |
| | | - Check |
| | TOOLS | 1 |
| Tool [XUP | s R-ROUT | Routines [XUINDEX] |
| | ine | 02110011 02 |
| | | ** |
| | | XUPROGMODE |
| | | [XUPRGL] **LOCKED: |
| | | Global |
| | | - List |
| | | COUNT] |
| | | Count [XU BLOCK |
| | | Block |
| | | - Global |
| | | TYPE] |
| | | [XUERTRP |
| | | error |
| | | - Remove a TYPE of |
| | | ן אוויני |
| | | PRINT ERRS] |
| | İ | [XUERTRP |
| |] | Error Messages |
| | ! | e Print of |
| | | - Interactiv |
| | | [XUERTRAP] |
| | | Display |
| | | - Error Trap |
| | į | ** |
| | 1 | XUPROGMODE |
| | | CLEAN] **LOCKED: |
| | | [XUERTRP |
| | | - Clean Error Trap |
| | | - Clean |
| | | Ç11 J |
| | | DEMAND/BAT CH] |
| | | UPDATE |
| | Į. | [XUER |

| | routines |
|---|------------------------|
| | on tape to |
| | disk |
| | [XUPR-RTN- |
| | TAPE-CMP] |
| | Q |
| | Compare two |
| | routines |
| | [XT-ROUTIN |
| | |
| | E COMPARE] |
| | Doloto |
| | Routines |
| | [XTRDEL] |
| | **LOCKED: |
| | |
| | XUPROGMODE ** |
| | * * |
| | First Line |
| | Routine |
| | Print [XU |
| | FIRST LINE |
| | PRINT] |
| | |
| · | Flow Chart |
| | Entire |
| | Routine |
| İ | [XTFCR] |
| | - |
| | Flow Chart |
| | from Entry |
| | Point |
| | [XTFCE] |
| | |
| | 0 = 0 o.I- |
| | Routine |
| | Edit |
| | [XTRGRPE] |
| | **LOCKED: |
| | XUPROGMODE |
| | * * |
| | |
| | Input |
| | routines |
| | [XUROUTINE |
| | IN] |
| | **LOCKED: |
| | XUPROG** |
| | |
| | List |
| | Routines [XUPRROU] |
| | [NUTANU] |
| | Load/refre |
| i | sh |
| i | checksum |
| | values |
| | into |
| | ROUTINE |
| | file [XU |
| | CHECKSUM |
| | LOAD] |
| | -V11D] |
| | Output |
| | |
| | routines |
| | routines [XUROUTINE |

| | | OUT] | |
|-------|--------|-------------------------|----------|
| | | Routine | |
| | | Edit [XUPR | |
| | | RTN EDIT] | |
| | | **LOCKED: | |
| | | XUPROGMODE ** | |
| | | ^ ^ | |
| | | Routines | |
| | | by Patch | |
| | | Number | |
| | | [XUPR RTN PATCH] | |
| | ! | FAICH | |
| | | Variable | |
| | | changer | |
| | | [XT-VARIAB | |
| | | LE | |
| | | CHANGER] | |
| | | **LOCKED: XUPROGMODE | |
| 1 | ! | ** | |
| 1 | | | |
| | | Version | |
| | | Number Update | |
| | | [XT-VERSIO | |
| | | N NUMBER] | |
| | | **LOCKED: | |
| | | XUPROGMODE | |
| | | ** | |
| | | | |
| | | Test an | |
| | | option not | |
| | | in your menu | |
| | | [XT-OPTION | |
| | | TEST] | |
| | | **LOCKED: | |
| | | XUMGR** | |
| Veri: | fier | Update | |
| | s Menu | with | |
| | MENU] | current | |
| | | routines | |
| | | [XTVR | |
| | | UPDATE] | |
| | | Routine | |
| | | Compare - | |
| | | Current | |
| | | with . | |
| | | Previous | |
| | | [XTVR COMPARE] | |
| | ! | COMEAND | |
| | | Accumulate | |
| | | Globals | |
| | | for | |
| | | Package [XTVG | |
| | | UPDATE] | |
| | | | |
| | | Edit Verificati | |
| | | ^∈TTTTCQCT | Inly 100 |



5.2.8 XU-SPL-MGR

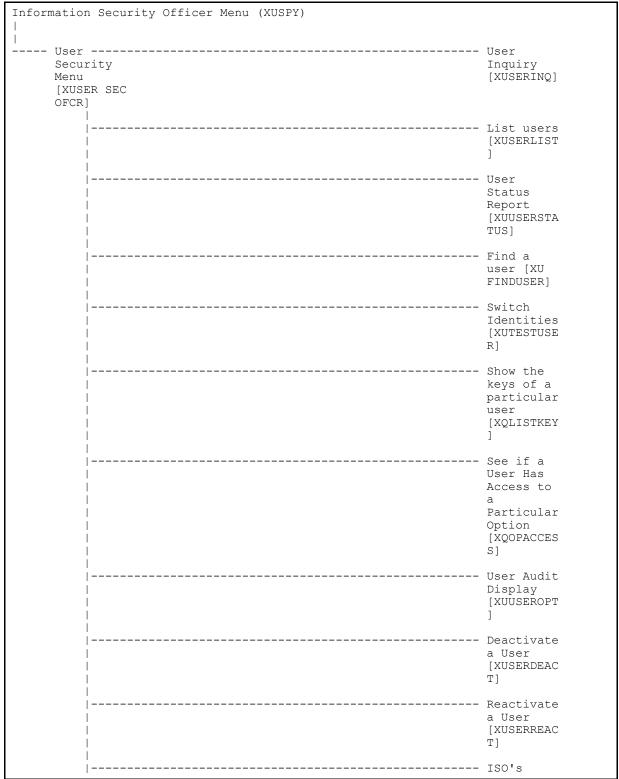
Figure 11. XU-SPL-MGR—Menu tree diagram

```
Spool Management (XU-SPL-MGR)

|
----- Delete A Spool Document
[XU-SPL-DELETE]
----- Edit User's Spooler Access
[XU-SPL-USER]
----- List Spool Documents
[XU-SPL-LIST]
----- Print A Spool Document
[XU-SPL-PRINT]
----- Spooler Site Parameters Edit
[XU-SPL-SITE]
```

5.2.9 **XUSPY**

Figure 12. XUSPY—Menu tree diagram



| | Terminated User Report [XUSEC ISO TERMINATIO N REPORT] |
|--|---|
| | Up Arrow Delimited Terminatio n Report [XUSEC UP ARROW TERM REPORT] |
| Fileman | Inquiry to a User's File Access [XUFILEINQ UIRY] |
| | List Access to Files by File number [XUFILELIS T] |
| | Print Users Files [XUFILEPRI NT] |
| | Delete Users' Access to a Set of Files [XUFILESET DELETE] |
| | Single file add/delete for a user [XUFILESIN GLEADD] |
| Access for the ISO [XUDIACCES S FOR ISO] | Print File Entries [DIPRINT] |
| | File Entries [DISEARCH] |
| uly 1995 Kernel | Inquire to File Entries [DIINQUIRE |

| | | Diagrams [XUUSERACC 2] |
|--|--------------------------|--|
| | | Abbreviate d Menu |
| | | Diagram Menus [XUUSERACC] |
| ; | | Option File [XUPRINT] |
| | | Option Access By User [XUOPTWHO] |
| Menu and Option Security [XU SEC OFCR] | | Option Function Inquiry [XUINQUIRE] |
| | | List File Attributes [DILIST] |
| | | Turn Data Audit On/Off [DIAUDIT TURN ON/OFF] |
| | | Purge DD Audits [DIAUDIT PURGE DD] |
| | | Purge Data Audits [DIAUDIT PURGE DATA] |
| | | Data Dictionari es Being Audited [DIAUDIT DD] |
| | Audit Menu | Audited |

| | | with a |
|------------|--------------------|--------------------------|
| į | | Selected |
| | | primary |
| ! | | Menu [XUXREF-2] |
| | | [NONIGE 2] |
| | | List users |
| | | holding a |
| | | certain key |
| | | [XQSHOKEY] |
| 1 | | |
| | | Keys For a Given Menu |
| | | Tree |
| i | | [XQLOCK2] |
| 1 | | |
| | Secure | |
| | Menu Delegation | Delegate's Options |
| | [XQSMD SEC | [XQSMD |
| i | OFCR] | SHOW] |
| ! | ! | |
| | | List |
| | | Delegated Options |
| | | and their |
| i | 1 | Users |
| ! | ! | [XQSMD BY |
| | | OPTION] |
| | | Print All |
| i | ' | Delegates |
| | | and their |
| | | Options |
| | | [XQSMD BY USER] |
| j | | 00211, |
| ! | | |
| | | Option Audit |
| | | Audit Display |
| i | | [XUOPTDISP |
| <u> </u> | |] |
| | | |
| | | Audited Options |
| | | Log |
| i | | [XUOPTLOG] |
| | | 7 |
| | | Audited Options |
| | | Purge |
| | | [XUOPTPURG |
| | | E] |
| | | |
| System | | Establish |
| Audit Menu | | System |
| [XUAUDIT | | Audit |
| MAINT] | | Parameters |
| | | [XUAUDIT] |
| | | Display |
| į | | the Kernel |
| | | Audit |
| į | | Parameters |

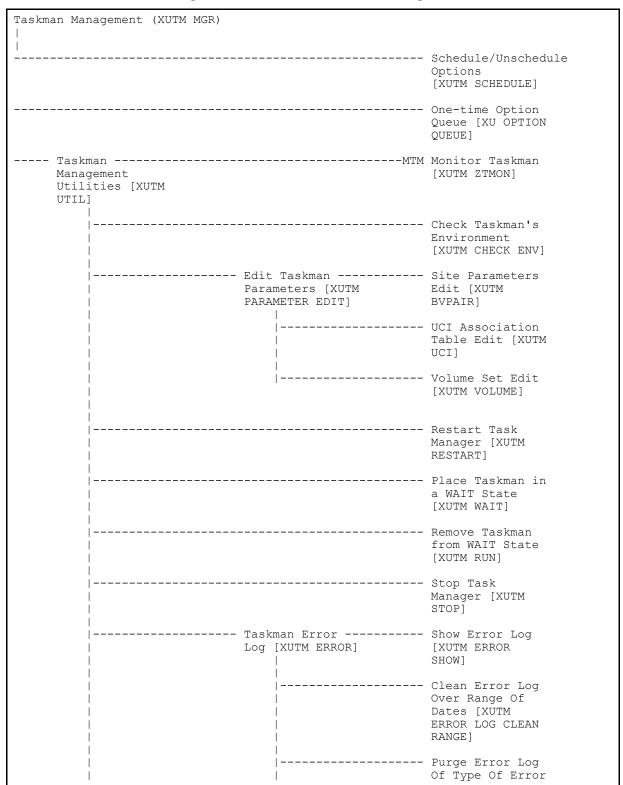
| | Kernel | |
|--------------|--------|--------------------------|
| | ı | J |
| | | Log Purge [XUFPURGE] |
| | | Attempts |
| | | - Failed Access |
| | | |
| | | Log [XUFAIL] |
| | | Attempts |
| | , | Access |
| | | - Failed |
| | | [XUPMPURGE] |
| | | Log Purge [XUPMPURGE |
| | | Mode Entry |
| | | - Programmer |
| S] | | [XUPMDISP] |
| [XUM] | NACCES | List |
| Moni Menu | tor | Programmer Mode Entry |
| | | - Display of |
| | | |
| | | ENTRY] |
| | | PARAMETER |
| | | [DG |
| | | Parameter Entry/Edit |
| | | |
| | | |
| | | INQUIRY] |
| | | [DG PATIENT |
| | | Inquiry |
| | | |
| | | LOCAL] |
| | | BULLETIN |
| | | [DG |
| | | - Bulletin Selection |
| | | _ Dulla+:- |
| | | [XUINTEG] |
| | | Integrity Checker |
| | | - Program |
| | | |
| | | SEARCH** |
| | | **LOCKED: XM SUPER |
| | | SEARCH] |
| | | SUPER |
| | | File [XM |
| | ! | Message |
| | | - Super Search |
| | | 2 |
| | | P] |
| | | [XUSERVDIS |
| | | audit display |
| | | - Server audit |
| | | |
| | | |

| | | Failed Access Attempts [XUFDEV] User |
|---|---|--|
| | | Failed Access Attempts [XUFDISP] |
| | | Print Sign-on Log [XUSC LIST] |
| Secur Offic Menu SECUI OFFIC MENU **R-I | cer [DG RITY CER] LOCK: | Display User Access to Patient Record [DG SECURITY DISPLAY LOG] |
| | | Enter/Edit Patient Security Level [DG SECURITY ENTER/EDIT] |
| | | Purge Non-sensit ive Patients from Security Log [DG SECURITY PURGE PATIENTS] **LOCKED: DG SECURITY OFFICER** |
| | | Purge Record of User Access from Security Log [DG SECURITY PURGE LOG] **LOCKED: DG SECURITY OFFICER** |

90

5.2.10 XUTM MGR

Figure 13. XUTM MGR—Menu tree diagram




| | | [XUTM ERROR PURGE TYPE] |
|-----------------|---------------------|---|
| | | Delete Error Log [XUTM ERROR DELETE] |
| | | List Error Screens [XUTM ERROR SCREEN LIST] |
| | | Add Error Screens [XUTM ERROR SCREEN ADD] |
| | | Edit Error Screens [XUTM ERROR SCREEN EDIT] |
| | | Remove Error Screens [XUTM ERROR SCREEN REMOVE] |
| | | Clean Task File [XUTM CLEAN] |
| | | Problem Device Clear [XUTM PROBLEM CLEAR] |
| | | Problem Device report. [XUTM PROBLEM DEVICES] |
| | | Repoint waiting tasks to a new port/device [XUTM REPNT] |
| | | SYNC flag file control [XUTM SYNC] |
| | | List Tasks [XUTM INQ] |
| | | Dequeue Tasks [XUTM DQ] |
| | | Requeue Tasks [XUTM REQ] |
| | | [XUTM DEL] |
| | | Print Options that are Scheduled to run [XUTM BACKGROUND PRINT] |
| | I/1 | |

| Cleanup Task List [XUTM TL CLEAN] |
|--|
| Print Options Recommended for Queueing [XUTM BACKGROUND RECOMMENDED] |

5.2.11 XUSER

Figure 14. XUSER—Menu tree diagram



| 1 | **UNAVAILA | |
|--------------------------------|---|----------|
| | BLE** | |
| | Single file add/delete for a user [XUFILESIN | |
| | GLEADD] Inquiry to | |
| | a User's File Access [XUFILEINQ UIRY] | |
| | List Access to Files by File number [XUFILELIS T] | |
| | Print Users Files [XUFILEPRI NT] | |
| | Delete Users' Access to a Set of Files [XUFILESET DELETE] | |
| | Remove All Access from a Single User [XUFILEREM OVEALL] | |
| | Take away All access to a File [XUFILEDEL ETE] **UNAVAILA BLE** | |
| | Assign/Del ete a File Range [XUFILERAN GEASSIGN] **UNAVAILA BLE** | |
| Vornal | Clear Electronic signature | July 100 |

| | | | code [XUSESIG CLEAR] **LOCKED: XUMGR** |
|--|---|---|--|
| | | | Electronic Signature Block Edit [XUSESIG BLOCK] |
| | | | List Inactive Person Class Users [XU-INACTI VE PERSON CLASS USERS] |
| Manage User File [XUSER FILE MGR] | | | Purge Inactive Users' Attributes [XUSERPURG EATT] |
| | | | Purge Log of Old Access and Verify Codes [XUSERAOLD] |
| | | | Reindex the users key's [XUSER KEY RE-INDEX] |
| Trainee Registrati on Menu [XU-CLINIC AL TRAINEE MENU] | | | -E Edit Trainee Registrati on Data [XU-CLINIC AL TRAINEE EDIT] |
| | | | -I Trainee Registrati on Inquiry [XU-CLINIC AL TRAINEE INQUIRY] |
| j | Reports Reports Menu [XU-CLINIC AL TRAINEE REPORTS] | Trainee Registrati on Reports [XU-CLINIC AL LOCAL REPORTS] | List of Active Registered Trainees [XU-CLINIC AL ACTIVE TRAINEE] |

| | | | List of All Registered |
|------|-----------------|---|---|
| | | | Trainees [XU-CLINIC AL TRAINEE LIST] |
| | | | List of Inactive Registered Trainees [XU-CLINIC AL INACTIVE TRAINEE] |
| | | | Total Count of Registered Trainees [XU-CLINIC AL TRAINEE DB COUNT] |
| | Transon Reto Of | CLINIC RANS | Trainee Transmissi on Report by Date [XU-CLINIC AL TRAINEE TRANSA] |
| | | | Transmissi on Report by Range [XU-CLINIC AL TRAINEE TRANSC] |
| | | | Trainee Transmissi on Report Selectable Items [XU-CLINIC AL TRAINEE TRANSB] |
| | | | Person Class Edit [XU-PERSON CLASS EDIT] **R-LOCK: XMSTAR** |
| | | | Reprint Access agreement letter [XUSERREPR |

INT]


5.2.12 Parent of Queuable Options [ZTMQUEUABLE OPTIONS]

Figure 15. ZTMQUEUABLE OPTIONS—Menu tree diagram

```
Parent of Queuable Options (ZTMQUEUABLE OPTIONS)
---- Automatic Deactivation of Users
     [XUAUTODEACTIVATE]
---- Clear all users at startup
     [XUSER-CLEAR-ALL]
---- Copy the compiled menus from the
     print server [XU-486 MENU COPY]
---- Error trap Auto clean [XUERTRP
     AUTO CLEAN]
---- Errors Logged in Alpha/Beta Test
     (QUEUED) [XQAB ERROR LOG XMIT]
---- Monitor Routines for Changes
     [XTRMONITOR]
---- Non-interactive Build Primary
     Menu Trees [XQBUILDTREEQUE]
---- One-time Option Start (Internal
     Use Only) [XU OPTION START]
---- Print 1 occurence of each error
     for T-1 (QUEUE) [XUERTRP PRINT
     T-1 1 ERR]
---- Print 2 occurrences of errors on
     T-1 (QUEUED) [XUERTRP PRINT T-1 2
     ERR]
---- Purge of the %ZUA global.
     [XUSAZONK]
---- Purge old spool documents
     [XU-SPL-PURGE]
---- Purge Sign-On log [XUSCZONK]
---- Queuable Task Log Cleanup [XUTM
     QCLEAN]
```

5.2.13 SYSTEM COMMAND OPTIONS [XUCOMMAND]

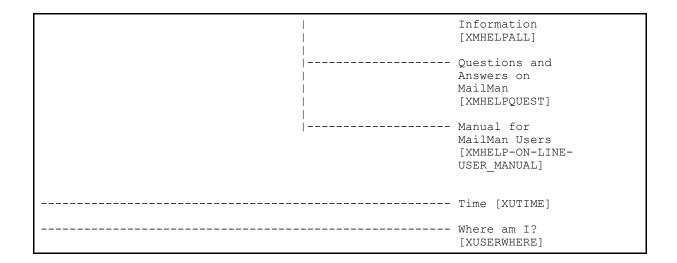
Figure 16. XUCOMMAND—Menu tree diagram



| i i | Delete A Spool Document [XU-SPL-DELETE] |
|----------------------------------|--|
| | List Spool Documents [XU-SPL-LIST] |
| | Make spool document into a mail message [XU-SPL-MAIL] |
| | Print A Spool Document [XU-SPL-PRINT] |
| | Switch UCI [XU SWITCH UCI] |
| | TaskMan User [XUTM USER] |
| | User Help [XUUSERHELP] |
| VA | View Alerts [XQALERT] |
| | EMERGENCY ACCESS [XUS EMERGENCY ACCESS] **LOCKED: XUS EMERGENCY ACCESS** |
| | Halt [XUHALT] |
| MailMan MenuNMI [XMUSER] ! | New Messages and Responses [XMNEW] |
| RMI | Read/Manage Messages [XMREAD] |
| SMI | Send a Message [XMSEND] |
| | Query/Search for Messages [XMSEARCH] |
| AMI | Become a Surrogate (SHARED,MAIL or Other) [XMASSUME] |
| | Edit |
| PERSONAL MENU] | [XMEDITUSER] |

| | | [XMBANNER] | |
|------|-----------------------------|--|----------|
| | | Surrogate Edit [XMEDITSURR] | |
| | | Message Filter Edit [XM FILTER EDIT] | |
| | | Delivery Basket Edit [XM DELIVERY BASKET EDIT] | |
| | GML | Enroll in (or Disenroll from) a Mail Group [XMENROLL] | |
| | | Personal Mail Group Edit [XMEDITPERSGROUP] | |
| | | Forwarding Address Edit [XMEDITFWD] **LOCKED: XMNET** | |
| | er MailMan | Report on Later'd Messages | |
| · · | OTHER] | [XMLATER-REPORT] | |
| | | Change/Delete Later'd Messages [XMLATER-EDIT] | |
| | | Mailbox Contents List [XMBASKLIST] | |
| | LML | Load PackMan Message [XMPACK] **LOCKED: XUPROGMODE** | |
| Info | (User/Group c., etc.) HELP] | User Information [XMHELPUSER] | |
| | | Group Information [XMHELPGROUP] | |
| | | Remote User Information [XMHELPLNK] | |
| | | New Features in MailMan [XM-NEW-FEATURES] | |
| | | General MailMan | |
| 100 | Kernel | | July 199 |

July 1995 Revised May 2013 100 Kernel Technical Manual



5.2.14 Extended-Action Options

Table 17. Protocols—Extended-action options

| Option | Description |
|-------------------|--|
| XU USER SIGN-ON | This is a protocol option to link other software applications that want to know about a user signon event. The protocols must not READ/WRITE to the screen because it may be doing a GUI signon. They can set text that is displayed to the user by calling SET^XUS1A(string) The first character should be a "!" to cause the text to be placed on a new line. DUZ will be defined but other variables may not be. It is called from the XUS1A routine. |
| XU USER START-UP | Added with Kernel Patch XU*8.0*593, this is a protocol option used exclusively during a VistA user signon event. Items attached to this option are "TYPE: action" options in the OPTION file (#19), which can be used for software-specific actions that prompt users for input upon VistA signon before their Primary Menu Option is displayed. Unlike the XU USER SIGN-ON option, it can provide interactive prompting to users. It is not used for GUI signon. It is called from the XQ12 routine. |
| XU USER TERMINATE | This is a protocol option to link other software applications that want to know about a USER TERMINATE event. Other software can attach to this protocol option and they will be called when a USER is Terminated. The call is just after the users Access and Verify codes have been removed. DUZ will be the person that is running the terminate option. XUIFN points to the NEW PERSON file (#200) entry that is being terminated. Returns selected File #200 data to XUSR(field name) array for NEW PERSON components. It is called in the XUSTERM routine from the XUSERP routine. |

5.2.15 Server Options

Table 18. Options—Server options

| Option | Description | |
|--------------------------|--|--|
| XQAB ERROR LOG SERVER | This server option is used to store data sent by the XQAB ERROR LOG XMIT option back to the developing site (usually an OIFO). As a server request to which the mail messages containing data on the types and frequencies of errors associated with a software application in alpha or beta test, this option starts a routine that processes the message contents and stores the data in File #8991.5 (^XTV(8991.5,). The contents of the file can be processed using several options or by the use of VA FileMan directly. The file contains data on the: | |
| | Type of error. | |
| | Routine involved. | |
| | Option that was in use at the time of the error. | |
| | Date. | |
| | Number of errors for that date, by site (and if multiple error traps are used at a site, by the VOL,UCI). | |
| XQSCHK | This server option is used to test other server options by examining the host OPTION file (#19) and returning the data associated with the target server option. A message is sent to the host site with the name of the server option to be examined on the first line of the message. | |
| XQSPING | This is a PING server option that works like PING under TCP/IP. If you send a message to this sever option it sends it back to you, thereby showing that the network mail channel is open. | |
| XU-PING-SERVER | This is a PING server option that works like PING under TCP/IP. If you send a message to this server option it sends it back to you. | |

5.2.16 Options Attached to Menus for Other Software

Table 19. Options—Attached to menus for other software

| Option | Description |
|--------------------|--|
| XT-KERMIT SPOOL DL | "Download a Spool file entry"; attached to Kernel Toolkit's XT-KERMIT MENU option. |

5.2.17 DEA ePCS Utility

Kernel Patch XU*8.0*580 was created in support of the Drug Enforcement Agency (DEA) e-Prescribing of Controlled Substances (ePCS) Utility using Public Key Infrastructure (PKI). The DEA ePCS Utility consists of the following standalone menu and options:

Table 20. Options—DEA ePCS Utility

| Option Name | Description |
|-----------------------------|---|
| XU EPCS UTILITY FUNCTIONS | This is the main menu for the DEA ePCS Utility. This menu includes the following options to print reports and utility functions: |
| | XU EPCS EXP DATE |
| | XU EPCS DISUSER EXP DATE |
| | XU EPCS XDATE EXPIRES |
| | XU EPCS DISUSER XDATE EXPIRES |
| | XU EPCS PRIVS |
| | XU EPCS DISUSER PRIVS |
| | XU EPCS PSDRPH |
| | XU EPCS SET PARMS |
| | XU EPCS PRINT EDIT AUDIT |
| | XU EPCS LOGICAL ACCESS |
| | XU EPCS PSDRPH AUDIT |
| | XU EPCS PSDRPH KEY |
| | XU EPCS EDIT DEA# AND XDATE |
| XU EPCS EXP DATE | This option prints all active users with an unpopulated DEA# and DEA EXPIRATION DATE. This option prints the following data: |
| | • NAME |
| | • DEA# |
| | DEA EXPIRATION DATE |
| XU EPCS DISUSER EXP DATE | This option prints all DISUSERed users with an unpopulated DEA# and DEA EXPIRATION DATE. This option prints the following data: |
| | • NAME |
| | • DEA# |
| | TERMINATION DATE |
| | DEA EXPIRATION DATE |
| XU EPCS XDATE EXPIRES | This option prints all active users with DEA # and where the DEA EXPIRATION DATE expires within 30 days. This option prints the following data: |
| | • NAME |

| Option Name | Description | | | | |
|----------------------------------|---|--|--|--|--|
| | DEA# | | | | |
| | DEA EXPIRATION DATE | | | | |
| XU EPCS DISUSER XDATE EXPIRES | This option prints all DISUSERed users with DEA # and where the DEA EXPIRATION DATE expires within 30 days. This option prints the following data: | | | | |
| | • NAME | | | | |
| | • DEA# | | | | |
| | DEA EXPIRATION DATE | | | | |
| XU EPCS PRIVS | This option prints all active users who have privileges to any of the SCHEDULEs II through V and who have a DEA# or VA#. This option prints the following data: | | | | |
| | • NAME | | | | |
| | • DUZ | | | | |
| | • DEA# | | | | |
| | • VA# | | | | |
| | SCHEDULESs | | | | |
| XU EPCS DISUSER PRIVS | This option prints all DISUSERed users who have privileges to any of the SCHEDULEs II through V and who have a DEA# or VA#. This option prints the following data: | | | | |
| | • NAME | | | | |
| | • DUZ | | | | |
| | • DEA# | | | | |
| | TERMINATION DATE | | | | |
| | • VA# | | | | |
| | SCHEDULESs | | | | |
| XU EPCS PSDRPH | This option prints all active users holding the PSDRPH security key. This report sorts by Division, and within DIVISION, it sorts by NAME. This option prints the following data: | | | | |
| | • NAME | | | | |
| | • DUZ | | | | |
| | GIVEN BY (Person Who Assigned Key) | | | | |
| | DATE GIVEN (Date Assigned) | | | | |
| XU EPCS SET PARMS | This option prints all active users holding the XUEPCSEDIT security key. This option identifies individuals responsible for setting the parameters. | | | | |
| XU EPCS PRINT EDIT AUDIT | This option prints information related to the editing of prescriber information. | | | | |
| XU EPCS LOGICAL ACCESS | This tasked option prints the setting or change to DEA prescribing privileges related to issuance of a controlled substance prescription. | | | | |

| Option Name | Description | | |
|--------------------|---|--|--|
| | This option only prints data from the previous day and with data that has been modified. The data is retrieved from the XUEPCS DATA file (#8991.6). | | |
| | This option should be scheduled to run on a daily basis. | | |
| XU EPCS PSDRPH | This tasked option prints the allocation of the PSDRPH security key. | | |
| AUDIT | This option only prints data from the previous day and with data that has been modified. The report prints data for the archive XUEPCS PSDRPH AUDIT file (#8991.7). | | |
| | This option should be scheduled to run on a daily basis. | | |
| XU EPCS PSDRPH KEY | This option allows users to allocate or de-allocate the PSDRPH security key. | | |

5.3 Options—Listed Alphabetically by Name

Each option listed in this section includes the following information:

- Option Name
- Option Text
- Type
- Routine/Action
- Description (including any lock, entry action, and exit action information).

5.3.1 Kernel

The following option namespaces are distributed with the Kernel software " XDR^* ," " XI^* ," " $XPAR^*$," " XPD^* ," " XQ^* ," and " XU^* " (listed alphabetically by option name):

Table 21. Options—Exported Kernel options

| Option Name | Option Text | Туре | Routine / Action / RPC / Other (Based on Type) | Description |
|---------------|----------------|---------|--|---|
| XDR ADD | Add Verified | Run | Routine: | This option adds a pair of records that are not already identified as potential or verified duplicates to the DUPLICATE RECORD file (#15). The pair goes through comparisons (Duplicate Tests). The |
| VERIFIED DUPS | Duplicate Pair | Routine | XDRMADD | |

106

| Option Name | Option Text | Туре | Routine / Action / RPC / Other (Based on Type) | Description |
|---|--|----------------|---|--|
| | | | | comparison results in a computed value based on similarity of one record to the other. The resulting value is measured against the Potential Duplicate Threshold Percentage. When the record pair scores evaluate above this percentage, they are considered to be potential duplicates and are placed in the DUPLICATE RECORD file (#15). |
| | | | | If the user has the XUMGR security key, the user has the option to bypass the Potential Duplicate Threshold Percentage thereby adding the pair directly to the DUPLICATE RECORD file (#15). |
| XDR ANCILLARY REVIEW | Ancillary Data Review | Run Routine | Routine: XDRRMRG0 | This option is used by the ancillary services to verify potential duplicates. This option is used when a user is not notified by an alert. |
| XDR APPROVE FOR MERGE | Approve verified duplicates for merging | Run Routine | Routine: APPROVE^XDRM ERGA | This option is used by the coordinator or team responsible for Duplicate Resolution to give final approval for selected duplicate pairs to be included in the next merge process. |
| XDR AUTO MERGE | Automatically Merge all Ready Verified Duplicates | Action | Entry Action: S XDRM("AUTO")="" D EN1^XDRMAIN K XDRM | This option is used to non- interactively merge all verified duplicate pairs that are ready to be merged. This option may take some time, depending on how many verified duplicate pairs there are to be merged. |
| XDR CHECK MERGE PROCESS STATUS | Check Merge Process Status (reverse order) | Run Routine | Routine: CHECK^XDRMER G2 | This option indicates the status of a selected merge process (or all of them) displaying the information provided by the last checkpoint during its operation. This information |

| Option Name | Option Text | Туре | Routine / Action / RPC / Other (Based on Type) | Description |
|----------------------------------|------------------------------------|----------------|--|--|
| | | | | includes the file that is being processed, which stage it is in, and the last internal entry processed. |
| | | | | Kernel Toolkit Patch XT*7.3*46 reversed the order of printing from last to first. |
| XDR CHECK | Check Pair of | Run | Routine: | This option allows the input |
| PAIR | Records to see if Duplicates | Routine | XDRDCOMP | of two records, and then run them through the Duplicate Resolution software to see what their Match Score would be. It does not add records to the DUPLICATE RECORD file (#15). |
| XDR DISPLAY | Display | Run | Routine: | This option displays the |
| SEARCH STATUS | Search Status | Routine | XDRDSTAT | status of a selected search for duplicates. It is locked with the XDR security key. |
| | | | | The status can be any of the following: |
| | | | | RUNNING |
| | | | | HALTED |
| | | | | ERROE(STOP) |
| | | | | • COMPLETED |
| | | | | If you are checking the status to make sure the Duplicate Checking software is running you must make sure that not only is the STATUS stated to be RUNNING but also that the COUNT, which is the number of records that have been checked for duplicates, is also steadily increasing. If the COUNT is <i>not</i> increasing notify your site manager. |
| XDR EDIT DUP RECORD STATUS | Edit Duplicate Record Status | Run Routine | Routine: XDRDEDT | This option is used to edit the STATUS field (#.03) of the DUPLICATE RECORD file (#15) entry. It would be used when a pair was identified as Verified Duplicate or Verified Not A |

| Option Name | Option Text | Туре | Routine / Action / RPC / Other (Based on Type) | Description |
|------------------------------------|-----------------------------------|----------------|---|---|
| | | | | Duplicate and you want to change the status back to Potential Duplicate, Unverified. |
| XDR EDIT DUP RESOLUTION FILE | Edit Duplicate Resolution File | ScreenMan | | This option edits the values used by the Duplicate Resolution software for determining whether to add an entry or not. Once you find the sequence of scores that best fit your facility, it is recommended that you do not change these values. |
| XDR FIND POTENTIAL | Find Potential Duplicates for | Run Routine | Routine: | This option finds all potential duplicates for an |
| DUPLICATES | an Entry in a File | roduirie | XDRDFPD | entry in a file. Any potential duplicate pairs are then added to the DUPLICATE RECORD file (#15). The user is prompted to enter the file and then to select an entry within that file. |
| XDR MAIN MENU | Duplicate Resolution System | Menu | Exit Action: W:\$D(IOF) @IOF K AUPNLK("ALL") Entry Action: W:\$D(IOF) @IOF W | This is the Duplicate Resolution System main menu. It is locked with the XDR security key. It includes the following options: |
| | | | !,"Duplicate Resolution System Menu",! S | XDR OPERATIONS MENU |
| | | | AUPNLK("ALL")="" | XDR UTILITIES MENU |
| | | | | XDR MANAGER UTILITIES |
| | | | | REF: For more information on the XDR* options, see the Duplicate Record Merge: Patient Merge documentation located on the VDL at: http://www.va.gov/vdl/application.asp?appid=2 |

| | | | Routine / Action / RPC / Other | |
|----------------------------------|--|----------------|---|--|
| Option Name | Option Text | Туре | (Based on Type) | Description |
| XDR MANAGER UTILITIES | Manager Utilities | Menu | Exit Action: W:\$D(IOF) @IOF W !,"Duplicate Resolution System Menu",! Entry Action: W:\$D(IOF) @IOF W !,"Duplicate Manager Utilities Menu",! | This menu controls access to various manager utilities. These utilities include: Automatically merging ready to merge duplicates, Editing the DUPLICATE RESOLUTION File (#15.1), and Purging the DUPLICATE RECORD File (#15). This option is locked with the XDRMGR security key. It includes the following options: |
| | | | | XDR EDIT DUP RESOLUTION FILE |
| | | | | XDR PRELIMINARY SCAN |
| | | | | XDR PRELIMINARY SCAN LIST |
| | | | | XDR SEARCH ALL |
| | | | | XDR MERGE READY DUPLICATES |
| | | | | XDR STOP MERGE PROCESS |
| | | | | XDR RESTART MERGE PROCESS |
| | | | | XDR PURGE |
| | | | | XDR PURGE2 |
| XDR MERGE READY DUPLICATES | Schedule Process to Merge Verified Duplicates | Run Routine | Routine: QUE^XDRMERG0 | This option merges all entries that currently are ready to merge verified duplicate pairs that are <i>not</i> included in another merge process. |
| XDR MERGE | Merge | Run | Routine: | This option is used to |
| SELECTED PAIR | Selected Verified Duplicate Pair | Routine | EN2^XDRMAIN | select a certain ready to merge verified duplicate pair for merging. |
| XDR OPERATIONS MENU | Operations | Menu | Exit Action: W:\$D(IOF) @IOF W !,"Duplicate Resolution System Menu",! Entry Action: | This menu contains options for running duplicate check searches and verifying and merging duplicate pairs. It includes the following options: |

| Option Name | Option Text | Туре | Routine / Action / RPC / Other (Based on Type) | Description |
|---------------------------------|--|----------------|--|--|
| | | | W:\$D(IOF) @IOF W !,"Duplicate Resolution | XDR DISPLAY SEARCH STATUS |
| | | | Operations Menu",! | XDR APPROVE FOR MERGE |
| | | | | XDR VERIFY ALL |
| | | | | XDR ANCILLARY REVIEW |
| | | | | XDR CHECK MERGE PROCESS STATUS |
| | | | | XDR STOP MERGE PROCESS |
| XDR PRELIMINARY SCAN | Preliminary Scan of File for errors | Run Routine | Routine: XDRDPREL | This option scans through a file selected for Duplicate Resolution to check for entries within the file that are missing identifiers (which are presumed to be significant data elements) or have other problems. |
| XDR PRELIMINARY SCAN LIST | List file entries identified in preliminary scan | Run Routine | Routine: XDRDPRE1 | This option is used to generate a list of those entries in the file that were identified as lacking a zero node, having a bad SSN value, or missing one or more of the identifiers in the file. |
| XDR PRINT LIST | Print List of File Duplicates | Run Routine | Routine: XDRDLIST | This option prints a list of file duplicates. You can choose to print potential duplicates, verified ready to merge duplicates, not ready to merge verified duplicates, and merged verified duplicates. You can also choose to print a brief listing or a captioned listing. |
| XDR PURGE | Purge Duplicate Record File | Run Routine | Routine: XDRDPRGE | This option is used to purge entries in the DUPLICATE RECORD file (#15); you can purge just the Potential Duplicates, the Verified Non-Duplicates, or both. This option should only be used by the site manager. |

| Option Name | Option Text | Туре | Routine / Action / RPC / Other (Based on Type) | Description |
|------------------------------------|--|-------------|--|--|
| XDR PURGE2 | Purge Merge Process File | Run routine | Routine: XDRDPRG2 | This option is used to purge selected entries in the XDR MERGE PROCESS file (#15.2). This option should only be used by the site manager. |
| XDR RESTART MERGE PROCESS | Restart a merge process | Run routine | Routine: RESTART^XDRME RGA | This option is used to schedule the restart of a merge process at the current time or at some point in the future. |
| XDR SCAN POSSIBLE DUPLICATES | Scan Possible Duplicates | Run routine | Routine: XDRDDATA | This option provides a rapid scan of possible duplicates by listing the zero node of the PATIENT file (#2) for each individual. |
| | | | | If the output is not queued to a printer, then the data will be sent to the VA FileMan Browser for examination. |
| XDR SEARCH ALL | Start/Halt Duplicate Search | Run routine | Routine: XDRDQUE | This utility searches a selected file for potential duplicates. |
| | | | | It provides a choice of two methods. A Basic search starts at the beginning of a file and checks each record against a selected subgroup of potential duplicates. A new search takes records that have been edited and checks them against a select subgroup of records. This is a tasked job that can be started and halted until the entire file has been checked. |
| XDR STOP MERGE PROCESS | STOP an active merge process | Run routine | Routine: STOP^XDRMERG A | This option is used to stop a currently running merge process and any associated threads. |
| XDR TALLY STATUS FIELDS | Tally STATUS and MERGE STATUS fields | Run routine | Routine: XDRCNT | This option produces a summary report of how many records are Verified Duplicates, Verified Not Duplicates, or Potential Duplicates, Unverified. The |

| | | | Routine / Action / | |
|-----------------------|--|----------------|---|---|
| Option Name | Option Text | Туре | RPC / Other (Based on Type) | Description |
| | | | | total number of records merged and ready to be merged will be displayed. |
| XDR UTILITIES MENU | Utilities | Menu | Exit Action: W:\$D(IOF) @IOF W !,"Duplicate Resolution System Menu",! | This menu gives access to various Duplicate Resolution Utilities. It includes the following options: |
| | | | Entry Action: W:\$D(IOF) @IOF W | XDR ADD VERIFIED DUPS |
| | | | !,"Duplicate Resolution Utilities | XDR CHECK MERGE PROCESS STATUS |
| | | | Menu",! | XDR CHECK PAIR |
| | | | | XDR DISPLAY SEARCH STATUS |
| | | | | XDR EDIT DUP RECORD STATUS |
| | | | | XDR FIND POTENTIAL DUPLICATES |
| | | | | XDR PRINT LIST |
| | | | | XDR SCAN POSSIBLE DUPLICATES |
| | | | | XDR TALLY STATUS FIELDS |
| | | | | XDR VIEW DUPLICATE RECORD |
| XDR VALID CHECK | Identify Potential Merge Problems | Run Routine | Routine: EN^XDRDVAL1 | This option identifies potential merge problems. |
| XDR VERIFY ALL | Verify | Run | Routine: | This option is used to mark |
| | Potential Duplicates | Routine | XDRDPICK | a potential duplicate as an actual duplicate (or mark a potential duplicate pair as VERIFIED - NOT DUPLICATES). The "from" and "to" records are identified and all top-level PATIENT file (#2) fields resolved and a bulletin generated informing the Verified Duplicate mail |

| | | | Routine / Action / | |
|---------------------------------|--|-------------|--------------------------------|---|
| Option Name | Option Text | Туре | RPC / Other (Based on Type) | Description |
| | | | | group of the actual duplicate. If there is no interactive package merge that needs to take place, the merge process will also occur. |
| XDR VERIFY SELECTED PAIR | Verify Selected Potential Duplicate Pair | Run routine | Routine: EN3^XDRMAIN | This option is used to select a Potential Duplicate pair and verify as either Verified Non-Duplicate or Verified Duplicate. The merge process will then be initiated if there are no package interactive merges that need to occur. |
| XDR VIEW DUPLICATE RECORD | View Duplicate Record Entries | Inquire | | This option is used to view Duplicate Record entries in a captioned format. |
| XIP SYNCHRONIZE COUNTY | Queuable Synchronize County Multiple With 5.13 | Action | Entry Action: D DEQUE^XIPSYNC | This option synchronizes the master COUNTY CODE file (#5.13) and the STATE file's (#5) COUNTY multiple. No output device is needed. It is recommended that this action have a school-ling. |
| | | | | option have a scheduling frequency of every three months, at a time when little to no patient registration activity will be taking place. |
| XIP ZIP CODE LIST | ZIP Code List | Print | | This option produces a report of selected ZIP codes so that they can be compared to the U.S. Postal Service's Web site located at: http://www.usps.com/zip4/citytown.htm |
| XIPMAILSERVER | Check file 5.13 & file 5 | Server | Routine: XIPMAIL | This is a server option that checks the COUNTY CODE (#5.13) and STATE (#5) files. It also checks the STATE file (#5) for any states that are not recognized by the Corporate Franchise Data Center (CFD). |

| Option Name | Option Text | Туре | Routine / Action / RPC / Other (Based on Type) | Description |
|--------------------------|--|--------|--|---|
| | | | | Server Fields: |
| | | | | SERVER ACTION: RUN IMMEDIATELY |
| | | | | SERVER MAIL GROUP: XIP SERVER RESPONSE |
| XIPSRVR | Postal Code Update Server | Server | Routine: E1^XIPSRVR | This option takes the data contained within a message on FORUM and modifies the POSTAL CODE file (#5.12) as follows: |
| | | | | Adds a new postal code |
| | | | | Inactivates the postal code |
| | | | | Edits the postal code |
| | | | | Server Fields: |
| | | | | SERVER ACTION: RUN IMMEDIATELY |
| | | | | SERVER AUDIT: NO |
| | | | | SERVER REPLY: NO REPLY |
| | | | | SUPRESS BULLETIN: YES |
| | | | | SAVE REQUEST: SAVE REQUEST IN POSTMASTER BASKET |
| XPAR EDIT BY TEMPLATE | Edit Parameter Values with Template | Action | Entry Action: D SELTED^XPAREDT3 | This option prompts for a Parameter template and then uses the selected template to edit parameter values. |
| XPAR EDIT KEYWORD | Edit Parameter Definition Keyword | Edit | | This option edits the KEYWORD field in the PARAMETER DEFINITION file (#8989.51). |
| XPAR EDIT PARAMETER | Edit Parameter Values | Action | Entry Action: D ^XPAREDIT | This option calls the low- level parameter editor that allows you to edit the values for every parameter. Normally, VistA |

| | | | Routine / Action / | |
|--------------------------|--|--------|-----------------------------------|---|
| Ontion Name | Ontion Toy | Time | RPC / Other | Description |
| Option Name | Option Text | Туре | (Based on Type) | Description |
| | | | | software applications supply other means of editing parameters. |
| XPAR LIST BY ENTITY | List Values for a Selected Entity | Action | Entry Action: D ALLENTS^XPARLIST | This option prompts the user for the entry of an entity (e.g., location, user, etc.) and lists all value instances for that entity. |
| XPAR LIST BY PACKAGE | List Values for a Selected Package | Action | Entry Action: D ALLPKG^XPARLIST | This option prompts the user for a VistA software application and lists all parameter values for the selected application. |
| XPAR LIST BY PARAM | List Values for a Selected Parameter | Action | Entry Action: D ALLPARS^XPARLIST | This option prompts the user for a parameter (i.e., defined in the PARAMETER DEFINITION file [#8989.51]) and lists all value instances for that parameter. |
| XPAR LIST BY TEMPLATE | List Values for a Selected Template | Action | Entry Action: D TMPLT^XPARLIST() | This option prompts the user for a Parameter template. Depending on the definition of the template, additional information may be requested, and then the parameter values defined by the template are displayed. |
| XPAR MENU TOOLS | General Parameter Tools | Menu | | This menu contains general purpose tools for managing parameters. It includes the following options: |
| | | | | XPAR LIST BY PARAM |
| | | | | XPAR LIST BY ENTITY |
| | | | | XPAR LIST BY PACKAGE |
| | | | | XPAR LIST BY TEMPLATE |
| | | | | XPAR EDIT PARAMETER |
| | | | | XPAR EDIT BY |

| | | | Routine / Action / | | |
|--|--|----------------|-----------------------------|--|--|
| Option Name | Option Text | Туре | RPC / Other (Based on Type) | Description | |
| | | | | TEMPLATE • XPAR EDIT KEYWORD REF: For more information on the XPAR* APIs, see the Parameter Tools Supplement to Patch | |
| | | | | Description: XT*7.3*26 documentation located on the VDL at: http://www.va.gov/vdl/application.asp?appid=12 | |
| XPD BACKUP | Backup a Transport Global | Run Routine | Routine: EN^XPDIB | This option creates a MailMan message that will back up all current routines on your system that would be replaced by the packages (VistA M-based software applications) in this Transport Global. Those components that are not routines must be backed up separately if they need to be preserved. | |
| XPD BUILD NAMESPACE | Create a Build Using Namespace | Run Routine | Routine: BUILD^XPDE | This option creates a new entry in the BUILD file (#9.6), and populates the entry using a namespace. | |
| XPD COMPARE TO SYSTEM | Compare Transport Global to Current System | Run Routine | Routine: XPDCOM | This option lets you compare the components of a transport global, which is currently loaded in the XTMP global, to your current system. | |
| XPD CONVERT PACKAGE | Convert Loaded Package for Redistribution | Run Routine | Routine: EN2^XPDIU | This option changes a package (VistA M-based software application) that was loaded on your system, to a package that can be transported in a distribution. The loaded package will be unloaded from your system and deleted from the INSTALL file (#9.7). A BUILD file | |
| 116 Kernel July 1 Tachpiael Manual Payieed May 2 | | | | | |

| | | | Routine / Action / | |
|-----------------------------|---------------------------|----------------|---------------------|--|
| Oution Name | Oution Tout | T | RPC / Other | Description |
| Option Name | Option Text | Туре | (Based on Type) | Description |
| | | | | (#9.6) entry will be created for this package. You can use the Transport a Distribution option [XPD TRANSPORT PACKAGE] to create a new distribution with this package. |
| XPD COPY | Copy Build to | Run | Routine: | This option copies one |
| BUILD | Build | Routine | COPY^XPDE | entry in the BUILD file (#9.6) to another. |
| XPD DISTRIBUTION MENU | Edits and Distribution | Menu | | This menu contains options to create, edit, and transport a package (VistA M-based software application). It includes the following options: |
| | | | | XPD BUILD NAMESPACE |
| | | | | XPD COPY BUILD |
| | | | | XPD EDIT BUILD |
| | | | | XPD TRANSPORT PACKAGE |
| | | | | XT-BLD RTN LIST |
| | | | | XT-VERSION NUMBER |
| | | | | XT-RTN CS EDT |
| | | | | XT-RTN CS UPDATE |
| XPD EDIT BUILD | Edit a Build | Run | Routine: | This option lets you edit |
| | | Routine | EDIT^XPDE | BUILD file (#9.6) entries. |
| XPD EDIT INSTALL | Edit Install Status | Edit | | This option edits the STATUS and the INSTALL COMPLETE TIME fields in the INSTALL file (#9.7). |
| XPD INSTALL BUILD | Install Package(s) | Run Routine | Routine: EN^XPDI | This option starts the install process for all packages (VistA M-based software applications) in a Transport Global that are part of a distribution. |
| | | | | NOTE: You must load the distribution before you can use this option to install |

| Option Name | Option Text | Туре | Routine / Action / RPC / Other (Based on Type) | Description |
|-----------------------------|--|----------------|--|--|
| | - | | | it. |
| XPD INSTALLATION MENU | Installation | Menu | | This menu contains options to load, install, and restart the install of a KIDS Distribution. It includes the following options: |
| | | | | XPD LOAD DISTRIBUTION |
| | | | | XPD PRINT CHECKSUM |
| | | | | XPD PRINT INSTALL |
| | | | | XPD COMPARE TO SYSTEM |
| | | | | XPD BACKUP |
| | | | | XPD INSTALL BUILD |
| | | | | XPD RESTART INSTALL |
| | | | | XPD UNLOAD DISTRIBUTION |
| XPD LOAD DISTRIBUTION | Load a Distribution | Run Routine | Routine: EN1^XPDIL | This option loads a KIDS distribution. A distribution is a Host File Server (HFS) file that contains one or more transport globals. |
| XPD MAIN | Kernel Installation & Distribution System | Menu | | This menu contains options to prepare a VistA M-based module for distribution and install the module at a site. It includes the following options: |
| | | | | XPD DISTRIBUTION MENU |
| | | | | XPD UTILITY |
| | | | | XPD INSTALLATION MENU |
| | | | | XPD AUTOMATIC PATCHING MENU |
| XPD PRINT BUILD | Build File Print | Run Routine | Routine: EN1^XPDDP | This option prints the contents of an entry in the BUILD file (#9.6). |
| XPD PRINT CHECKSUM | Verify Checksums in | Run Routine | Routine: | This option verifies the checksums for the |
| 118 | | | ernel al Manual | July 199 Revised May 201 |

| Option Name | Option Text | Туре | Routine / Action / RPC / Other (Based on Type) | Description |
|---------------------------------|-------------------------------------|----------------|--|---|
| Option Name | Transport Global | Туре | EN1^XPDDCS | components of a Transport Global and reports any checksums that are incorrect. |
| XPD PRINT INSTALL | Print Transport Global | Run Routine | Routine: EN2^XPDDP | This option lets you print the contents of a Transport Global that is currently loaded in the ^XTMP global. |
| XPD PRINT INSTALL FILE | Install File Print | Run Routine | Routine: EN1^XPDDI | This option prints the contents of an entry in the INSTALL file (#9.7). |
| XPD PRINT PACKAGE PATCHES | Display Patches for a Package | Run Routine | Routine: EN1^XPDDPCK | This option prints all patches installed for a package (VistA M-based software application). It displays the Date Installed and who installed the patches. It optionally prints the description of the patch. All information comes from the PACKAGE file (#9.4). |
| XPD PURGE FILE | Purge Build or Install Files | Run Routine | Routine: PURGE^XPDR | This option purges entries in the BUILD (#9.6) or INSTALL (#9.7) files. You are prompted for the version numbers to retain. |
| XPD RESTART INSTALL | Restart Install of Package(s) | Run Routine | Routine: EN^XPDIR | This option restarts the install process for packages (VistA M-based software applications) in a transport global. |
| XPD ROLLUP PATCHES | Rollup Patches into a Build | Run Routine | Routine: EN1^XPDER | This option finds all the patches for a package (VistA M-based software application) and adds their BUILD file (#9.6) definition to the package BUILD file (#9.6) definition. This enables you to create a single BUILD file (#9.6) entry that contains the definition for a patched package. |
| XPD ROUTINE UPDATE | Update Routine File | Run Routine | Routine: UPDT^XPDR | This option lets you update the ROUTINE file (#9.8) by adding existing routine names from the current |

| Option Name | Option Text | Туре | Routine / Action / RPC / Other (Based on Type) | Description |
|-----------------------------|-----------------------------|----------------|--|--|
| | | | | system. You enter the namespaces for the routines being updated and the namespaces of the routines to be excluded from the update. Optionally, this option goes through the ROUTINE file (#9.8) and deletes any local routine names that no longer exist on the system. Any routine listed as national will not be removed from the file. |
| XPD TRANSPORT PACKAGE | Transport a Distribution | Run Routine | Routine: XPDT | This option uses entries in the BUILD file (#9.6) to create a Transport Global to export packages (VistA M-based software applications). If you choose a Host File Server (HFS) file as an output device, the Transport Global is written to the HFS file, creating a distribution. If you do not choose a device, the Transport Global is written to the ^XTMP global on your system. |
| XPD UNLOAD DISTRIBUTION | Unload a Distribution | Run Routine | Routine: EN1^XPDIU | This option removes the Transport Global and packages (VistA M-based software applications in the INSTALL file (#9.7) for a loaded distribution. It also removes any dangling packages in the Transport Global. You can only select the starting package. |
| XPD UTILITY | Utilities | Menu | | This menu contains options to print and verify a BUILD file (#9.6) entry. It also contains options to maintain the ROUTINE file (#9.8). This menu contains the following options: • XPD PRINT BUILD |

| | | | Routine / Action / | |
|-------------------------------------|--------------------------------------|----------------|------------------------|---|
| Ontion Name | Ontion Toys | Tumo | RPC / Other | Decerintian |
| Option Name | Option Text | Туре | (Based on Type) | Description |
| | | | | XPD PRINT INSTALL FILE |
| | | | | XPD CONVERT PACKAGE |
| | | | | XPD PRINT PACKAGE PATCHES |
| | | | | XPD PURGE FILE |
| | | | | XPD ROLLUP PATCHES |
| | | | | XPD ROUTINE UPDATE |
| | | | | XPD VERIFY BUILD |
| | | | | XPD VERIFY INTEGRITY |
| XPD VERIFY BUILD | Verify a Build | Run Routine | Routine: VER^XPDE | This option verifies the contents of a build. It checks that every component that is listed in the build still exists on your system. You should use it before you export a package (VistA M-based software application). |
| XPD VERIFY INTEGRITY | Verify Package Integrity | Run Routine | Routine: EN2^XPDDCS | This option checks the integrity of a package (VistA M-based software application) on your system. It compares the current checksums with the checksums sent with the distribution. |
| XQ LIST UNREFERENCE D OPTIONS | List Unreferenced Menu Options | Run Routine | Routine: LIST^XQ33 | (Released with Patch XU*8.0*614) This option runs a report listing unreferenced options in the OPTION file (#19). It lists entries that are not assigned to any user or attached to any other menu option. It does not include options that are assigned in TaskMan or have the KEEP FROM DELETING field (#209.2) set to "Yes". |
| XQ UNREF'D | Delete | Run | Routine: | This option can be used to |

| Option Name | Option Text | Туре | Routine / Action / RPC / Other (Based on Type) | Description |
|----------------------|-----------------------------------|----------------|--|--|
| OPTIONS | Unreferenced Options | Routine | XQ33 | examine those options that are not on any menu, are not used as primary or secondary options, and are not tasked to run. The user may then decide in each case whether to delete the unreferenced option. |
| XQ XUTL \$J NODES | Clean old Job Nodes in XUTL | Run Routine | Routine: XQ82 | This option should be scheduled to run once a day after midnight. |
| | | | | It can be run from a host system script to get non-global files like ^TMP. |
| | | | | This option cleans up several temporary globals that applications may have left behind or got left because of trapping and error or other abnormal job termination. |
| | | | | This option causes old job related nodes that may remain in the following globals to be removed: |
| | | | | • ^XUTL("XQ",\$J, |
| | | | | • ^UTILITY(\$J, |
| | | | | • ^TMP(\$J, |
| | | | | An old job node is one that was started seven days prior to the current day, irrespective of the time of day. Does not have a 'XUTL("XQ",\$J,"KEEPALI VE") node with a more current date in \$H format. If it has a 'XUTL("XQ",\$J,"ZTSKNU M") node and a lock of '%ZTSCH("TASK",tasknu mber) is in place it will not be purged. |
| | | | | It looks at ^UTILITY(\$J) and ^TMP(\$J) for entries without a ^XUTL("XQ",\$J) to kill. It looks at ^UTILITY(namespace,\$J) and ^TMP(namespace,\$J) |

| Option Name | Option Text | Туре | Routine / Action / RPC / Other (Based on Type) | Description |
|---------------------------------------|--|----------------|--|---|
| | | | | for entries without a ^XUTL("XQ",\$J) to kill. |
| | | | | It looks for ^XTMP(namespace) entries without a zero node or the zero node date is less than today. |
| | | | | It looks for signon log "CUR", "AS1" and "AS2" cross-reference entries more than seven days old and sets the current date as the signoff value and sets the FORCE CLOSE field to "Yes". |
| | | | | It clears Menu build nodes in ^XUTL("XQO",n,"^BUILD") |
| | | | | It clears any ^DISV data for terminated users. |
| XQAB ACTUAL OPTION USAGE | Actual Usage of Alpha/Beta Test Options | Run Routine | Routine: ACTUAL^XQABLIS T | This option is available for listing actual usage of options within a package that is in alpha or beta testing. It lists only those options that have been accessed one or more times since the last installation of the package. |
| XQAB AUTO SEND | Send Alpha/Beta Usage to Developers | Run Routine | Routine: DOMAIL^XQABLIS T | This option is set up to automatically send to the developing OIFO information on the usage of options in those packages currently in test status. |
| | | | | If it is selected manually, it sends similar messages as well. |
| XQAB ERR DATE/SITE/NUM/ ROU/ERR | Print Alpha/Beta Errors (Date/Site/Nu m/Rou/Err) | Print | | This option is used to print a listing of alpha/beta test errors reported from the test sites. The print is for a range of dates and lists the sites, the number of the errors reported by a site, the routine involved, and the error text. The range of |

| Option Name | Option Text | Туре | Routine / Action / RPC / Other (Based on Type) | Description |
|--------------------------|---|--------|---|---|
| | | | | dates, sites, and routine names are user selectable. The output format includes: |
| | | | | Date of Errors |
| | | | | Site.name |
| | | | | Number.of.errors |
| | | | | Routine |
| | | | | Error.text |
| | | | | The subtotals and totals are given for number of errors. |
| XQAB ERROR LOG SERVER | Handle Alpha/Beta Errors Logged at Sites | Server | Routine: XQABELOG Supress Bulletin: YES, SUPRESS IT Server Action: RUN IMMEDIATELY Server Reply: NO REPLY (DEFAULT) | This SERVER option is used to store data sent by the XQAB ERROR LOG XMIT option back to the developing site (usually an OIFO). As a server to which the mail messages containing data on the types and frequencies of errors associated with an application package in alpha or beta test, this option starts a routine that processes the message contents and stores the data in File #8991.5 (^XTV(8991.5,). The contents of the file can be processed using several options or by the use of VA FileMan directly. The file contains data on the following: Type of error Routine involved Option that was in use at the time of the error Date Number of errors for that date, by site (and if multiple error traps are used at a site, by the VOL,UCI) |

| | | | Routine / Action / | |
|-----------------------------|--|----------------|--|---|
| Option Name | Option Text | Туре | RPC / Other (Based on Type) | Description |
| XQAB ERROR LOG XMIT | Errors Logged in Alpha/Beta Test (QUEUED) | Run Routine | Routine: XQABERR Scheduling Recommended: YES | This option is used to identify any errors associated with an application package hat is in either alpha or beta test. The identified errors are combined in a mail message that includes the following: |
| | | | | Type of error |
| | | | | Routine involved |
| | | | | Date (usually the previous day) |
| | | | | Option that was being used at the time of the error |
| | | | | Number of times the error was logged. |
| | | | | Volume and UCI are included so that stations with error logs being maintained on different CPUs can run the task on each different system. |
| | | | | This option was designed to be tasked. It does not require a device and generates a mail message to the developing OIFO. An alpha or beta package is indicated by the presence of the package (and its namespaces in the ALPHA/BETA TEST PACKAGE Multiple field (#32) in the KERNEL SYSTEM PARAMETERS file (#8989.3). |
| | | | | The option should usually be scheduled to run after midnight, and scheduled for re-queuing at a daily interval. |
| XQAB LIST LOW USAGE OPTS | Low Usage Alpha/Beta Test Options | Run Routine | Routine: LOW^XQABLIST | This option is available for obtaining a listing of options that are in a package under alpha or |

| Option Name | Option Text | Туре | Routine / Action / RPC / Other (Based on Type) | Description |
|---------------------------------|---|----------------|--|---|
| | | | | beta testing and have low levels of use since the last installation of the package. An option with low use is any option in the package namespaces with zero to five accesses. |
| XQAB MENU | Alpha/Beta Test Option Usage Menu | Menu | | This menu option is available for accessing the following options related to usage of options in alpha or beta test packages: |
| | | | | XQAB ACTUAL OPTION USAGE |
| | | | | XQAB LIST LOW USAGE OPTS |
| | | | | XQAB AUTO SEND |
| | | | | XQAB ERR DATE/SITE/NUM/RO U/ERR |
| XQAL ALERT LIST FROM DATE | List Alerts for a user from a specified | Run Routine | Routine: EN^XQARPRT2 | This option is used to obtain an interactive list of alerts from the ALERT TRACKING file (#8992.1) for a specified user starting from a specified date. |
| | | | | The listing includes the internal entry number for the alert in the ALERT TRACKING file (#8992.1), the date and time the alert was generated, the message text of the alert, and information about any option or routine to be executed for processing the alert. |
| XQAL CRITICAL ALERT COUNT | Critical Alerts Count Report | Run Routine | Routine: CRITICAL^XQARP RT1 | This option is used to generate a report of users who have more than a specified number of alerts containing the word "critical" or the words "abnormal imaging" between the specified start and end dates. The report is presented in descending order for the number of critical/abnormal imaging |

| | | | Routine / Action / | |
|--------------------|----------------------|--------------------------------|--------------------------------|--|
| Ontion Name | Ontion Toyt | Type | RPC / Other (Based on Type) | Description |
| Option Name | Option Text | Туре | (Based on Type) | alerts present. |
| | | | | For each user who has the specified number of critical/abnormal imaging alerts or more, the report includes: |
| | | | | User name |
| | | | | Section/Service for the user |
| | | | | Number of alerts in the ALERT file (#8992) |
| | | | | Last signon date |
| | | | | Number of Critical alerts or Abnormal Imaging alerts |
| | | | | Date of the oldest alert |
| XQAL GUI ALERTS | Kernel GUI Alerts | Broker (Client / Server) | | This is the context option for the Kernel Alert components: |
| | | | | RPC: XQAL GUI ALERTS |
| | | | | RPC: XUS KEY CHECK |
| | | | | RPC: DDR DELETE ENTRY |
| | | | | RPC: DDR FILER |
| | | | | RPC: DDR FIND1 |
| | | | | RPC: DDR FINDER |
| | | | | RPC: DDR GET DD HELP |
| | | | | RPC: DDR GETS ENTRY DATA |
| | | | | RPC: DDR KEY VALIDATOR |
| | | | | RPC: DDR LISTER |
| | | | | RPC: DDR LOCK/UNLOCK NODE |
| | | | | RPC: DDR VALIDATOR |

128

| Option Name | Option Text | Туре | Routine / Action / RPC / Other (Based on Type) | Description |
|-------------------------------|---|----------------|--|---|
| XQAL NO BACKUP REVIEWER | No Alert Backup Reviewer | Run Routine | Routine: RPT1^XUP468 | This option runs the report that generates a list of active users/providers that hold the ORES security key and backup reviewers for alerts. |
| XQAL PATIENT ALERT LIST | Patient Alert List for specified date | Run Routine | Routine: DTPT^XQARPRT2 | This option is used to obtain a list of alerts for a specified patient from the ALERT TRACKING file (#8992.1) for a selected date. A prompt is provided to obtain a quick scan listing of dates with at least some alerts for the patient on it based on OR and DVB alerts (other patient-related alerts need to be identified by looking at each alert's message text and are included in the full list, but not the quick scan). The listing includes: Internal entry number for the alert in the ALERT TRACKING file (#8992.1) Date and time the alert was generated Message text of the alert Information about any option or routine to be executed for processing the alert |
| XQAL REPORTS MENU | Report Menu for Alerts | Menu | | This menu provides several options for generating reports on alerts for users or patients. It includes the following options: • XQAL USER ALERTS COUNT • XQAL CRITICAL ALERT COUNT • XQAL ALERT LIST |

| | | | Bastina / Astisa / | |
|---|--------------------------------------|----------------|-----------------------------------|---|
| | | | Routine / Action / RPC / Other | |
| Option Name | Option Text | Туре | (Based on Type) | Description |
| | | | | FROM DATE |
| | | | | XQAL PATIENT ALERT LIST |
| | | | | XQAL VIEW ALERT TRACKING ENTRY |
| XQAL SET BACKUP REVIEWER | Set Backup Reviewer for Alerts | Run Routine | Routine: BKUPREVW^XQA LDEL | This option provides a mechanism for a user to set entries into the PARAMETERS file (#8989.5) that will assign an individual as Backup Reviewer for Alerts if there is a date specified for Days For Backup Reviewer in the Alert. If this is the case, an alert that remains unread for the indicated number of days will be forwarded to the Backup Reviewer found for the lowest level for the user in the PARAMETERS file (#8989.5) starting with User, and progressing through OERR Team, Service, Division, up to System. |
| XQAL SURROGATE FOR WHICH USERS | Surrogate for which Users? | Run Routine | Routine: GETFOR^XQALSU RO | This option provides a view of which users have specified a selected user as surrogates for themselves. |
| XQAL USER | User Alerts | Run | Routine: | This option is used to |
| ALERTS COUNT | Count Report | Routine | EN1^XQARPRT1 | generate a report on users who have more than a specified number of alerts in the ALERTS file (#8992). The report covers a specified range of dates, and can be sorted by user name, number of alerts, or by service/section. In addition, the report in each of these formats can be generated by Divisions if desired. |
| | | | | For each user who has the specified number of alerts or more, the report includes: |

| Option Name | Option Text | Туре | Routine / Action / RPC / Other (Based on Type) | Description |
|----------------------------|------------------------------|----------------|--|--|
| | | | | User name |
| | | | | Section/Service for the user |
| | | | | Number of alerts in the ALERTS file (#8992) |
| | | | | Last signon date |
| | | | | Number of Critical alerts or Abnormal Imaging alerts |
| | | | | Date of the oldest alert |
| XQAL VIEW | View data for | Run | Routine: | This option can be used to |
| ALERT TRACKING ENTRY | Alert Tracking file entry | Routine | VIEWTRAK^XQAR PRT2 | view data for one or more entries in the ALERT TRACKING file (#8992.1) in captioned format. The internal entry numbers for the entries to be displayed must be entered individually. |
| XQALERT | View Alerts | Run | Routine: | This option is used to |
| | | Routine | DOIT^XQALERT | select alerts or notifications produced by |
| | | | Exit Action: K:\$D(ORVP) ORVP | application packages for viewing or to perform any actions associated with the alert or notification received. |
| XQALERT BY | Purge Alerts | Run | Routine: | This option permits users |
| USER DELETE | for a User | Routine | USERDEL^XQALE RT | holding the XQAL- DELETE security key to delete alerts for another user. This is intended for when a user has been inactive for a period of time (e.g., vacation, etc.) and has accumulated a number of alerts which should not need processing. |
| XQALERT DELETE OLD | Delete Old (>14 d) Alerts | Run Routine | Routine: | This option is used to remove alerts that remain |
| DELETE OLD | (>17 U) AICHS | TOURING | OLDDEL^XQALER T | in the ALERT file (#8992) Applications can set a retention date (or even keep indefinitely for some clinical alerts). The >14d is the default if a retention |

| | | | Douting / Action / | |
|------------------------------------|---|----------------|-----------------------------------|--|
| | | | Routine / Action / RPC / Other | |
| Option Name | Option Text | Туре | (Based on Type) | Description |
| | | | | date is not set. |
| XQALERT MAKE | Make an alert on the fly | Run Routine | Routine: | This option creates an alert and sends it to users |
| | On the ny | Roddine | XQALMAKE | or mail groups on-the-fly. |
| XQALERT MGR | Alert Management | Menu | | This menu provides a menu of options for managing alerts. These options include the ability to delete options based on time or a particular user, to generate a new alert, etc. It includes the following options: |
| | | | | XQALERT BY USER DELETE |
| | | | | XQALERT DELETE OLD |
| | | | | XQALERT MAKE |
| | | | | XQALERT SURROGATE SET/REMOVE |
| | | | | XQAL SURROGATE FOR WHICH USERS |
| | | | | XQAL SET BACKUP REVIEWER |
| | | | | XQAL REPORTS MENU |
| XQALERT SURROGATE SET/REMOVE | Alerts - Set/Remove Surrogate for User | Run Routine | Routine: OTHRSURO^XQA LSURO | IRM or ADPAC personnel can use this option to set or remove a surrogate for receiving alerts for a user. The option prompts for a user to be selected, then is ready to specify a new surrogate for the selected user, or to remove the current surrogate for that user. |
| | | | | This option is <i>not</i> needed by the individual users who may select to name or remove a surrogate as one of the options while processing alerts (or, if no alerts are present for the user, as his only option on selecting alert processing). |

| Option Name | Option Text | Туре | Routine / Action / RPC / Other (Based on Type) | Description |
|--------------|--|----------------|---|--|
| XQBUILDMAIN | Menu Rebuild Menu | Menu | | This is the main menu for all menu rebuild options. It includes the following options: |
| | | | | XQSHOWBUILDS |
| | | | | XQKICKMICRO |
| | | | | XQRIGHTNOW |
| | | | | XQBUILDTREE |
| | | | | XQBUILDUSER |
| | | | | This option is locked with the XUPROGMODE security key. |
| XQBUILDTREE | Build Primary | Run | Routine: | This option can be used to |
| | Menu Trees | Routine | BUILD^XQ81 | force the rebuilding of the tree structures used for the ^JUMP. Whenever an item in a menu is modified, the tree must get rebuilt. This happens automatically the first time it is referenced, but forcing the rebuild can often save time. The rebuilding of all trees can be queued. |
| XQBUILDTREEQ | Non- | Run | Routine: | This option may be |
| UE | interactive Build Primary Menu Trees | Routine | QUE^XQ81 Exit Action: | queued to run at a given frequency (e.g., daily) and does not require interaction with a user at |
| | | | ;S XQSTOP=\$\$HTE^XLF DT(\$H),^FINN(DT, "STOP")=XQSTOP K XQSTOP | the time it is run. Other than being non- interactive it does the same job as XQBUILDTREE with specification of no verification and queue the job. |
| XQBUILDUSER | Single User Menu Tree Rebuild | Run Routine | Routine: USER^XQ84 | (Released with Patch XU*8.0*614) This option collects the menus that a user has in the primary and secondary fields of the OPTION file (#19) and then rebuilds the menu tree. It is attached to the Menu Rebuild Menu option [XQBUILDMAIN]. |

| | | | Routine / Action / | |
|----------------------|---|----------------|--------------------------------|---|
| Option Name | Option Text | Туре | RPC / Other (Based on Type) | Description |
| | | | | NOTE: Other users might have the same menu tree, but this will only rebuild the menu tree for the selected user. |
| XQCOPYOP | Copy Everything About an Option to a New Option | Run Routine | Routine: XQ11 | This option does a %RCR copy of one option's fields into a new option. It also tries to enforce namespacing rules when the new option is named. |
| XQDIAGMENU | Menu Diagrams | Menu | | This menu contains the various methods of diagramming menus. It includes the following options: |
| | | | | XUUSERACC |
| | | | | XUUSERACC2 |
| | | | | XUUSERACC1 |
| XQDISPLAY OPTIONS | Display Menus and Options | Menu | | This is a menu of options that help the user display menus and their options. It includes the following options: |
| | | | | XUINQUIRE |
| | | | | XUPRINT |
| | | | | XUUSERACC1 |
| | | | | XUUSERACC2 |
| | | | | XUUSERACC |
| | | | | XQ LIST UNREFERENCED OPTIONS |
| XQHELP-ASSIGN | Assign Editors | Run Routine | Routine: EN1^XQ61 | This option allows the author of a help frame to assign editors. A help frame is editable thru "^E" by the author, the editors, and anyone holding the XUAUTHOR security key. |
| XQHELP- DEASSIGN | Unassign Editors | Run Routine | Routine: EN2^XQ61 | This option allows the author of a help frame to take away edit privileges |

| Option Name | Option Text | Туре | Routine / Action / RPC / Other (Based on Type) | Description |
|--------------------|------------------------------------|----------------|--|--|
| | | | | previously assigned. |
| XQHELP- DISPLAY | Display/Edit Help Frames | Run Routine | Routine: XQH | This option displays the text of a help frame, and allows for the edit of the name, header, text, or related frames. |
| XQHELP-LIST | List Help Frames | Run Routine | Routine: XQH4 | This option lists the help frames, progressing through the tree. Several different formats are available. |
| XQHELP-MENU | Help Processor | Menu | | This menu option contains several functions for entering help text, displaying it, and listing it. It includes the following options (listed in display order): |
| | | | | XQHELP-DISPLAY (1) |
| | | | | XQHELP-LIST (2) |
| | | | | XQHELP-UPDATE (3) |
| | | | | XQHELP-XREF (4) |
| | | | | XQHELP-ASSIGN (5) |
| | | | | • XQHELP-DEASSIGN (6) |
| | | | | XQHELPFIX (7) |
| XQHELP- UPDATE | New/Revised Help Frames | Print | | This option produces a VA FileMan listing of help frames sorted by DATE LAST UPDATED. It allows you to view any recently created or revised frames. You can also sort by package prefix. |
| XQHELP-XREF | Cross Reference Help Frames | Run Routine | Routine: XQH3 | Lists all the help frames for a specified package, showing parent frames, linked to menu options, and invoked routines. |
| XQHELPFIX | Fix Help Frame File Pointers | Action | Entry Action: S %=0 D ENASK^XQ3 | This option scans through the HELP FRAME file (#9.2) for dangling pointers. It deletes keywords that point to help frames that no longer |

| Option Name | Option Text | Туре | Routine / Action / RPC / Other (Based on Type) | Description |
|--------------|--|----------------|--|---|
| | | | | exist. |
| XQKEYALTODEL | Change user's allocated keys to delegated keys | Run Routine | Routine: ATOD^XQ6 | This option prompts for a user and uses %XY^%RCR to make all security keys the user holds delegated security keys, so that the user can give them to others. This option is locked with the ADP security key. |
| XQKEYDEL | Delegate keys | Run Routine | Routine: EN3^XQ6 | This option delegates security keys to a user, so that user can then give them out to other users. It also allows other users to delegate them in return. This option is locked with the ADP security key. |
| XQKEYRDEL | Remove delegated keys | Run Routine | Routine: EN4^XQ6 | This option removes security keys previously delegated to a user. |
| XQKICKMICRO | Kick Off Micro Surgery | Run Routine | Routine: CHEK^XQ83 Entry Action: W !!,?5,\$S(\$D(^DIC(19,"AT")):"Done.",1:"Nothing to rebuild.") | When certain changes are made to the OPTION file (#19) those changes are recorded in the ^DIC(19,"AT") cross-reference. Micro surgery is the software in ^XQ83* that uses this data to rebuild the compiled menu trees in ^DIC(19,"AXQ"). Micro surgery is normally triggered when a user logs into a system, but this option allows the programmer to start it manually if minor changes are made to the OPTION file (#19), which do not merit a complete rebuild. If there is nothing in the "AT" cross-reference to work on, the option responds with: "Nothing to rebuild." If there is work to do, then the option responds with: "Done," which means that Micro surgery has been started. |

| Option Name | Option Text | Туре | Routine / Action / RPC / Other (Based on Type) | Description |
|-------------|---|----------------|--|---|
| XQLISTKEY | Show the keys of a particular user | Run Routine | Routine: LIST^XQ6 | This option lists the security keys held by a particular user. |
| XQLOCK1 | All the Keys a User Needs | Run Routine | Routine: EN1^XQLOCK | This option invokes a routine that follows the menu trees of a user and collects all of the security keys into a list that are needed to effectively use a menu. |
| XQLOCK2 | Keys For a Given Menu Tree | Run Routine | Routine: EN2^XQLOCK | This option runs a routine that searches the children of a given parent option and compiles a list of the security keys needed for that menu tree. |
| XQOOFF | Mark Option Set Out-Of- Order | Run Routine | Routine: OFFOP^XQOO1 | This option marks an option set Out-Of-Order. |
| XQOOMAKE | Out-Of-Order Set Management | Menu | Double | This menu includes the following options: XQOOMAKE XQOOFF XQOON XQOOSHOFIL XQOOSHOW XQOOSHOPRO XQOOREDO XQOOTOG This option is locked with the ADP security key. |
| XQOOMAKE | Create a Set of Options To Mark Out-Of- Order | Run Routine | Routine: EN^XQOO | This option creates a set of options to mark Out-Of-Order. |
| XQOON | Remove Out- Of-Order Messages from a Set of Options | Run Routine | Routine: ONOP^XQOO1 | This option removes Out- Of-Order messages from a set of options. |
| XQOOREDO | Recover deleted option set | Run Routine | Routine: REBLD^XQOO1 | This option recovers an option set that has been deleted from the ^XTMP |

| Option Name | Option Text | Туре | Routine / Action / RPC / Other (Based on Type) | Description |
|---------------------|--|----------------|---|--|
| | | | | global by looping through the OPTION (#19) and PROTOCOL (#101) files to find all that have a particular Out-Of-Order message. It rebuilds the option set in the ^XTMP global. |
| XQOOSHOFIL | Options in the Option File that are Out- Of-Order | Run Routine | Routine: LALL^XQOO3 | This option presents a list of options in the OPTION file (#19) that are currently marked Out-Of-Order. |
| XQOOSHOPRO | Protocols Marked Out- Of-Order in Protocol File | Run Routine | Routine: LAPR^XQOO3 | This option presents a list of protocols in the PROTOCOL file (#101) that are currently marked as Out-Of-Order. |
| XQOOSHOW | List Defined Option Sets | Run Routine | Routine: EN^XQOO2 | This option lists the option sets that have been created in ^XUTL by their names. |
| XQOOTOG | Toggle options/protoc ols on and off | Run Routine | Routine: TOG^XQOO1 | This option is used to write or remove Out-Of-Order messages from individual options or protocols. |
| XQOPACCESS | See if a User Has Access to a Particular Option | Run Routine | Routine: OPACCES^XQCH K | This option prompts for an option name and the name of a user and then searches the user's menu trees to see if the user has access to the option. It also checks to see if the user has the security key for a locked option. |
| XQOPED | Screen-based Option Editor | ScreenMan | Entry Action: D EA^XQOPED Exit Action: D XA^XQOPED | This option runs the ScreenMan option editor form XQEDTOPT. This option is locked with the ADP security key. |
| XQOPTFIX | Fix Option File Pointers | Action | Entry Action: S %=1 D ENASK^XQ3 | This option scans through the OPTION file (#19) for dangling pointers. It deletes menu items that point to options that no longer exist. |
| XQORPHANOPTI ONS | Non-queuable options with no parents | Menu | | The options on this menu should not be assigned to a user's menu. They are |

| Option Name | Option Text | Туре | Routine / Action / RPC / Other (Based on Type) | Description |
|-------------|---|----------------|---|--|
| | | | | also not queueable, so they do not appear on the ZTQUEUABLE OPTIONS menu. They are collected on this menu, so that they are not accidentally deleted from the system. |
| XQRESTRICT | Restrict Availability of Options | Run Routine | Routine: XQ9 | This option is used to assign various sorts of restrictions to options. The following fields can be set, for individual options or groups of options: |
| | | | | • LOCK |
| | | | | PROHIBITED TIMES |
| | | | | SPECIFY DEVICES DRIGHTY |
| | | | | PRIORITY |
| | | | | OUT OF ORDER This option is locked with the ADP security key. |
| XQRIGHTNOW | Is there a menu rebuild running right now? | Run Routine | Routine: NOW^XQ84 | This option checks the various flags set in ^DIC(19,"AXQ","P0") to determine if there is menu rebuild activity on your system right now. |
| XQSCHK | Server-type Option Test Server | Server | Routine: XQSRV5 Server Action: RUN IMMEDIATELY | This server-type option is used to test other servers by examining the host OPTION file (#19) and returning the data associated with the target server. A message is sent to the host site with the name of the server option to be examined on the first line of the message. |
| XQSHOKEY | List users holding a certain key | Run Routine | Routine: SHOW^XQ6 | This option displays all the holders of a certain security key. |
| XQSMD ADD | Select Options to be Delegated | Run Routine | Routine: XQSMD | This option is used to delegate the management of a set of options (or remove options already delegated) to a particular user or set of users. |

| Option Name | Option Text | Туре | Routine / Action / RPC / Other (Based on Type) | Description |
|-----------------------------|--|----------------|--|--|
| XQSMD BUILD | Build a New | Run | Routine: | This option allows the |
| MENU | Menu | Routine | BUILD^XQSMD4 | delegated menu manager to build (create) new menus from the ones that are allowed. |
| XQSMD BY OPTION | List Delegated Options and their Users | Print | | This option prints the Secure Menu Delegation (SMD) options and the users that can delegate them. |
| XQSMD BY USER | Print All Delegates and their Options | Print | | This option prints the users that have SMD and the options that they can delegate. |
| XQSMD COPY | Copy One | Run | Routine: | This option is used to copy |
| USER | Users Menus and Keys to others | Routine | XQSMDCPY | the primary menu and secondary menu options from one user to one or more others. The only options transferred will be those that have been delegated to the current user. Likewise, keys that are held by the selected user can be copied to the recipient users if the current user has been delegated this capacity as well. |
| | | | | This option provides an application coordinator the ability to produce users that have the capabilities of a current user (e.g., a ward clerk, scheduling clerk, etc.). |
| XQSMD EDIT OPTIONS | Edit a User's Options | Run Routine | Routine: ENTRY^XQSMD5 | Allows user to edit primary and secondary user options. |
| XQSMD LIMITED FM OPTIONS | Limited File Manager Options (Build) | Run Routine | Routine: XQSMDFM | This option permits a user to build limited PRINT, EDIT, or INQUIRE options. The user must have one or more ALLOWABLE MENU PREFIX and the XQSMDFM security keys. Edit Option—To build an edit option, the user must have an edit |

| Option Name | Option Text | Туре | Routine / Action / RPC / Other (Based on Type) | Description |
|-----------------|--|----------------|--|---|
| Option Hame | Option Text | Турс | (Buseu on Type) | template to use. |
| | | | | Print Option—To build a print option, the user must have both a sort template and a print template. |
| | | | | Inquire Option—To build an inquire option the user can have a print template or can specify the file to use. |
| | | | | The option is entered among the user's delegated options, so that they can be included on a menu built under the Secure Menu Delegation or given to other users as secondary options. The name of the option is restricted to the namespace designated in the ALLOWABLE MENU PREFIX followed by a "Z", and then identifying text. |
| XQSMD MGR | Secure Menu Delegation | Menu | | This menu manages the Secure Menu Delegation system. For those who are allowed to add and remove options from delegated sets of options. It includes the following options: • XQSMD ADD |
| | | | | XQSMD REMOVE XQSMD RV ORTION |
| | | | | XQSMD BY OPTIONXQSMD BY USER |
| | | | | XQSMD BY USER XQSMD USER MENU |
| | | | | XQSMD SHOW |
| | | | | XQSMD REPLICATE |
| | | | | XQSMD SET PREFIX |
| XQSMD REMOVE | Remove Options Previously Delegated | Run Routine | Routine: EN2^XQSMD Help Frame: XQSMD-OPTION | Removes options from already established delegates. |

| Option Name | Option Text | Туре | Routine / Action / RPC / Other (Based on Type) | Description |
|---------------------|---|----------------|--|--|
| XQSMD REPLICATE | Replicate or Replace a Delegate | Run Routine | Routine: XQSMD3 Help Frame: XQSMD- REPLICATE | This option transfers the set of options delegated to a particular user to another user; optionally, allowing the original user's delegated options to be removed. |
| XQSMD SEC OFCR | Secure Menu Delegation | Menu | | This menu includes Secure Menu Delegation options for reviewing the delegates and the options which they may delegate. It includes the following options: XQSMD SHOW XQSMD BY OPTION XQSMD BY USER |
| XQSMD SET PREFIX | Specify Allowable New Menu Prefix | Edit | | Permits the user to give another user an Allowable New Menu Prefix for purposes of Secure Menu Delegation (SMD), so that the delegate can build new menus from the options that have been delegated. |
| XQSMD SHOW | Show a Delegate's Options | Run Routine | Routine: SHOW^XQSMD21 | This option shows you who created a delegate, when, and what delegation level they are; as well as all of the options delegated to that person, when each was delegated, and by whom. |
| XQSMD USER MENU | Delegate's Menu Management | Menu | | This is the Secure Menu Delegation (SMD) menu that is given to individuals who can modify other's primary or secondary menus. It includes the following options: |
| | | | | XQSMD BUILD MENUXQSMD EDIT |
| | | | | OPTIONS XQSMD LIMITED FM |
| | | | | OPTIONS XQSMD COPY USER |

| Option Name | Option Text | Туре | Routine / Action / RPC / Other (Based on Type) | Description |
|-------------------|-------------------------------------|----------------|---|--|
| | | | | XQCOPYOP |
| XQSPING | TCP/IP Type Ping Server | Server | Server Action: RUN IMMEDIATELY Server Audit: NO Suppress Bulletin: YES, SUPRESS IT Server Reply: REPLY ON ERROR ONLY | This is a PING server that works like PING under TCP/IP. If you send a message to this sever it sends it back to you, thereby showing that the network mail channel is open. |
| XQTKILL | Delete a Menu Template | Run Routine | Routine: KILL^XQT4 | Removes a menu template from the NEW PERSON file (#200). |
| XQTLIST | Show all options in a Menu Template | Run Routine | Routine: LIST^XQT4 | List out all of the options in a particular menu template. |
| XQTNEW | Create a new menu template | Run Routine | Routine: XQT2 | This option invokes a routine that walks the user through the menu trees creating a new menu template. |
| XQTRNAM | Rename a menu template | Run Routine | Routine: RNAM^XQT4 | This option renames a particular menu template. |
| XQTSHO | List all Menu Templates | Run Routine | Routine: SHO^XQT4 | This option lists all of the menu templates for the invoking user along with the first two options in that template. |
| XQTUSER | Menu Templates | Menu | | This is the user's menu of menu template utilities. It includes the following options: • XQTSHO • XQTLIST • XQTKILL • XQTRNAM • XQTNEW |
| XU BLOCK COUNT | Global Block Count | Run Routine | Routine: | This option counts the number of data blocks in a |

| Option Name | Option Text | Туре | Routine / Action / RPC / Other (Based on Type) | Description |
|-----------------------|---|--------------------|--|---|
| | | | %ZTBKC | global. |
| XU CHECKSUM LOAD | Load/refresh checksum values into ROUTINE file | Run Routine | Routine: LOAD^XUGOT | This option updates the ROUTINE file (#9.8) with the latest checksum values from FORUM. |
| XU CHECKSUM REPORT | Compare local/national checksums report | Run Routine | Routine: REPORT^XUGOT1 | This option compares checksums for routines to the values in the ROUTINE file (#9.8). It provides a report listing routines that differ by patch or version, version or patch is correct but checksums are off, local routines being tracked and information not on record for a patch (e.g., test patches). Nationally released routines' checksums are sent by Master File Updates to the local ROUTINE file (#9.8) automatically. Local sites may also record checksums in the CHECKSUM VALUE field in the ROUTINE file (#9.8). To compare local routines which are being tracked, the CHECKSUM REPORT field should be set to |
| XU DA EDIT | DA Return Code Edit | Run Routine | Routine: XUS11 | "Local report". This option runs a routine to allow the setup and editing of the DA RETURNS CODE file (#3.22). |
| XU EPCS | User start-up event | Extended Action | | Released with Kernel Patch XU*8.0*580, this option is used exclusively during a VistA user signon event. Items listed in this option are "TYPE:action" options in the OPTION file (#19) that can be used to prompt users for input upon VistA signon and before their Primary Menu Option is displayed. It will |

| Outing Name | Outing Tout | T | Routine / Action / RPC / Other | Description |
|-------------------------------------|--|----------|-----------------------------------|---|
| Option Name | Option Text | Туре | (Based on Type) | Description |
| | | | | not be used for GUI signons. It is called from XQ12 routine. |
| | | | | REF: For instructions on how to use this option, see Kernel Patch XU*8.0*593 and the Kernel Developer's Guide. |
| XU EPCS DISUSER EXP DATE | Print DISUSER DEA Expiration Date Null | Print | | Released with Kernel Patch XU*8.0*580, this option prints all DISUSERed users with an unpopulated DEA# and DEA EXPIRATION DATE. This option prints the following data: |
| | | | | • NAME |
| | | | | • DEA# |
| | | | | TERMINATION DATE |
| | | | | DEA EXPIRATION DATE |
| XU EPCS DISUSER PRIVS | Print DISUSER Prescribers with Privileges | Print | | Released with Kernel Patch XU*8.0*580, this option prints all DISUSERed users who have privileges to any of the SCHEDULEs II through V and who have a DEA# or VA#. This option prints the following data: |
| | | | | • NAME |
| | | | | • DUZ |
| | | | | • DEA# |
| | | | | TERMINATION DATE |
| | | | | • VA# |
| | | | | • SCHEDULESs |
| XU EPCS DISUSER XDATE EXPIRES | Print DISUSER DEA Expiration Date Expires | Print | | Released with Kernel Patch XU*8.0*580, this option prints all DISUSERed users with a DEA# and where the DEA |

| | | | Routine / Action / RPC / Other | |
|-----------------------------------|---|-------------------------------|--|---|
| Option Name | Option Text | Туре | (Based on Type) | Description |
| | 30 days | | | EXPIRATION DATE expires within 30 days. This option prints the following data: |
| | | | | • NAME |
| | | | | • DEA# |
| | | | | DEA EXPIRATION DATE |
| XU EPCS EDIT DATA | ePCS Edit Prescriber Data | Broker (Client/ Server) | RPCs: XU EPCS EDIT XUS KEY CHECK DDR DELETE ENTRY DDR FILER DDR FINDER DDR GET DD HELP DDR GETS ENTRY DATA DDR KEY VALIDATOR DDR LISTER DDR LOCK/UNLOC K NODE XWB GET VARIABLE VALUE XUS PKI SET UPN | Released with Kernel Patch XU*8.0*580, this option is a Broker-type context option that is given to those individuals who are permitted to edit the data related to e-prescribing of controlled substances. It includes the following option: • XQAL GUI ALERTS This option is locked with the XUEPCSEDIT security key. |
| | | | XUS PKI GET UPN | |
| XU EPCS EDIT DEA# AND XDATE | Edit Facility DEA# and Expiration Date | Edit | 5 | Released with Kernel Patch XU*8.0*580, this option edits the FACILITY DEA NUMBER (#52) and FACILITY DEA |

| Option Name | Option Text | Туре | Routine / Action / RPC / Other (Based on Type) | Description |
|------------------------------|---|----------------|--|---|
| | | | | EXPIRATION DATE (#52.1) fields in the INSTITUTION file (#4). |
| XU EPCS EXP DATE | Print DEA Expiration Date Null | Print | | Released with Kernel Patch XU*8.0*580, this option prints all active users with an unpopulated DEA# and DEA EXPIRATION DATE. This option prints the following data: |
| | | | | • NAME |
| | | | | DEA# DEA EXPIRATION |
| | | | | DEA EXPIRATION DATE |
| XU EPCS LOGICAL ACCESS | Task Changes to DEA Prescribing Privileges Report | Run Routine | ROUTINE: RPT1^XUEPCSRT | Released with Kernel Patch XU*8.0*580, this tasked option prints the setting or change to DEA prescribing privileges related to issuance of a controlled substance prescription. This option only prints data from the previous day and with data that has been modified. The data is retrieved from the XUEPCS DATA file (#8991.6). This option should be scheduled to run on a daily basis. NOTE: No data is displayed to the screen; the data is printed to the device indicated by the XUEPCS REPORT DEVICE parameter. CAUTION: Verify that the |

| | | | Davidina / Action / | |
|-----------------------------|---|----------------|--------------------------------|---|
| | | | Routine / Action / RPC / Other | |
| Option Name | Option Text | Туре | (Based on Type) | Description |
| | | | | REPORT DEVICE parameter has been set before using this option. To set the parameter, see the "Set the XUEPCS REPORT DEVICE Parameter" section in the Kernel Systems Management |
| | | | | Guide. |
| XU EPCS PRINT EDIT AUDIT | Print Audits for Prescriber Editing | Run Routine | Routine: PRINT^XUEPCSE D | Released with Kernel Patch XU*8.0*580, this option prints information related to the editing of prescriber information. |
| XU EPCS PRIVS | Print Prescribers with Privileges | Print | | Released with Kernel Patch XU*8.0*580, this option prints all active users who have privileges to any of the SCHEDULEs II through V and who have a DEA# or VA#. This option prints the following data: NAME DUZ DEA# VA# |
| XU EPCS PSDRPH | Print PSDRPH Key Holders | Print | | SCHEDULESS Released with Kernel Patch XU*8.0*580, this option prints all active users holding the PSDRPH security key. This report sorts by Division, and within DIVISION, it sorts by NAME. This option prints |

| Option Name | Option Text | Туре | Routine / Action / RPC / Other (Based on Type) | Description |
|-------------------------|--|----------------|--|---|
| | | | | the following data: |
| | | | | • NAME |
| | | | | • DUZ |
| | | | | GIVEN BY (Person Who Assigned Key) |
| | | | | DATE GIVEN (Date Assigned) |
| XU EPCS PSDRPH AUDIT | Task Allocation Audit of PSDRPH Key Report | Run Routine | Routine: RPT2^XUEPCSRT | Released with Kernel Patch XU*8.0*580, this tasked option prints the allocation of the PSDRPH security key. |
| | | | | This option only prints data from the previous day and with data that has been modified. The report prints data for the archive XUEPCS PSDRPH AUDIT file (#8991.7). |
| | | | | This option should be scheduled to run on a daily basis. |
| | | | | NOTE: No data is displayed to the screen; the data is printed to the device indicated by the XUEPCS REPORT DEVICE parameter. |
| | | | | CAUTION: Verify that the XUEPCS REPORT DEVICE parameter has been set before using this option. |
| | | | | To set the parameter, see the "Set the XUEPCS REPORT DEVICE Parameter" section in the |

| Option Name | Option Text | Туре | Routine / Action / RPC / Other (Based on Type) | Description |
|---------------------------------|---|----------------|--|--|
| | | | | Kernel Systems Management Guide. |
| XU EPCS PSDRPH KEY | Allocate/De- Allocate of PSDRPH Key | Run Routine | Routine: PSDKEY^XUEPCS RT | Released with Kernel Patch XU*8.0*580, this option allows users to allocate or de-allocate the PSDRPH security key |
| XU EPCS SET PARMS | Print Setting Parameters Privileges | Print | | Released with Kernel Patch XU*8.0*580, this option prints all active users holding the XUEPCSEDIT security key. This option identifies individuals responsible for setting the parameters. |
| XU EPCS UTILITY FUNCTIONS | ePCS DEA Utility Functions | Menu | | (Released with Kernel Patch XU*8.0*580) This is DEA ePCS Utility main menu. It includes the following options (listed in display order): |
| | | | | XU EPCS EXP DATE (1; SYNONYM: 1) |
| | | | | XU EPCS DISUSER EXP DATE (2; SYNONYM: 2) |
| | | | | XU EPCS XDATE EXPIRES (3; SYNONYM: 3) |
| | | | | XU EPCS DISUSER XDATE EXPIRES (4; SYNONYM: 4) |
| | | | | • XU EPCS PRIVS (5; SYNONYM: 5) |
| | | | | XU EPCS DISUSER PRIVS (6; SYNONYM: 6) |
| | | | | XU EPCS PSDRPH (7; SYNONYM: 7) |
| | | | | XU EPCS SET PARMS (8; SYNONYM: 8) |
| | | | | XU EPCS PRINT EDIT AUDIT (9; SYNONYM: 9) |

150

| | | | Routine / Action / | |
|--------------------------|--|----------------|--------------------------|---|
| Oution Name | Oution Tout | T | RPC / Other | December 1 |
| Option Name | Option Text | Туре | (Based on Type) | Description |
| | | | | XU EPCS LOGICAL ACCESS (10; SYNONYM: 10) |
| | | | | XU EPCS PSDRPH AUDIT (11; SYNONYM: 11) |
| | | | | XU EPCS PSDRPH KEY (12; SYNONYM: 12) |
| | | | | XU EPCS EDIT DEA# AND XDATE (13; SYNONYM: 13) |
| XU EPCS XDATE EXPIRES | Print DEA Expiration Date Expires 30 days | Print | | Released with Kernel Patch XU*8.0*580, this option prints all active users with a DEA# and where the DEA EXPIRATION DATE expires within 30 days. This option prints the following data: |
| | | | | • NAME |
| | | | | • DEA# |
| | | | | DEA EXPIRATION DATE |
| XU FINDUSER | Find a user | Run Routine | Routine: XUS9 | This option finds a user that is currently signed on to the system in this UCI group. If the user is on this CPU it also shows the menu path. It uses the "CUR" cross-reference on the SIGN-ON LOG file (#3.081). |
| XU FIRST LINE PRINT | First Line Routine Print | Run Routine | Routine: %ZTP1 | This option uses the %ZTP1 utility to print the first line of routines. |
| XU IP RELEASE | Release IP lock | Run Routine | Routine: X6IP^XUSTZIP | This option releases the lock on an IP address caused by too many invalid signon attempts. |
| XU NOP MENU | Do nothing menu | Menu | | This menu is just a placeholder for some special access methods. |

| Option Name | Option Text | Туре | Routine / Action / RPC / Other (Based on Type) | Description |
|---------------------|--|----------------|---|--|
| | | | | CAUTION: Do not place any new items in the menu multiple. |
| XU OPTION QUEUE | One-time Option Queue | Run Routine | Routine: XUTMOPT | This option allows any option that is in the OPTION file (#19) with the SCHEDULING RECOMMENDED field set to Yes, to be set up for one-time queuing. |
| XU OPTION START | One-time Option Start (Internal Use Only) | Action | Entry Action: N XQY, XQYO S XQYO=\$G(^DIC(19, XUXQM,0)), XQT=\$P (XQYO,U,4) I \$L(XQT), "APR"[XQ T S XQY=XUXQM D ZTSK2^XQ1 Q | This option works with XU OPTION QUEUE (Onetime Option Queue) to allow site managers to schedule an option that usually runs on a cycle without disrupting that cycle. This option should not be used directly, either from a menu or through ZTMSCHEDULE (Schedule/Unschedule Options); it is used internally by XU OPTION QUEUE to make that option work correctly. |
| XU PROC CNT CLUP | XUS Process count cleanup | Run Routine | Routine: CLEAR^XUSCNT(0) | This option is only needed for GT.M sites. This is the Kernel process count cleanup routine. It checks the entries in XUTL("XUSYS",\$J) to see if they are still active, and if not, removes the entry. For GT.M sites only, schedule this option to run between every 1 to 8 hours. |
| XU SEC OFCR | Menu and Option | Menu | | This menu includes options to allow the user to |

152

| Option Name | Option Text | Туре | Routine / Action / RPC / Other (Based on Type) | Description |
|--------------------|--------------------------------------|----------------|--|---|
| Option Name | Option Text Security | Туре | (Based on Type) | review options. It includes the following options: XUINQUIRE XUOPTWHO XUPRINT XUUSERACC XUUSERACC2 XUXREF-2 XQSHOKEY XQLOCK2 XQSMD SEC OFCR XUOPTDISP |
| | | | | XUOPTLOGXUOPTPURGE |
| XU SID ASK | Ask if Production Account | Run Routine | Routine: ASK^XUPROD | This option allows the user to claim that the current account is the Production account and set the SID into the KERNEL SYSTEM PARAMETERS file (#8989.3). This option is locked with the XUMGR security key. |
| XU SID EDIT | Edit Logical/Physic al Mapping | Run Routine | Routine: EDIT^XUPROD | This option lets you edit the two fields that are used in the SID code to map a logical name in the Cache cpf file to the Physical name that is returned by a \$ZU(12,"") call. |
| XU SID STARTUP | Startup PROD check | Run Routine | Routine: CHECK^XUPROD | This option should run at every startup to check if the current SID matches the stored SID. To do this, the option needs to be in the OPTION SCHEDULING file (#19.2) with the SPECIAL QUEUEING field set to Startup Persistent. |
| XU SITE LOCKOUT | Edit Site IP lockout | Action | Entry Action: N DA, DR, DIE S DA=1, DR="[XUSITE] | This option edits the KERNEL SYSTEM PARAMETERS file |

| Option Name | Option Text | Туре | Routine / Action / RPC / Other (Based on Type) | Description |
|-------------------|----------------------|--------------------|--|--|
| | | | IP]",DIE=8989.3 D XUDIE^XUS5 | (#8989.3) for IP lockout, User lockout, and Terminal server list entry. |
| XU SWITCH UCI | Switch UCI | Run Routine | Routine: SWITCH^XUS3A | This option switches UCIs. |
| XU USER ADD | New User Event | Extended Action | Entry Action: D GET^XUSERP(XUIEN ,.XUSR) | This is a protocol to link other software applications that want to know about a USER ADD event. Other packages can attach to this protocol option, and they are called when a new USER is Added. At the end of editing, the user data XU USER CHANGE protocol is called. DUZ is the person that is running the add user option. XUIFN points to the NEW PERSON file (#200) entry that has been added. It returns selected File #200 data to XUSR(field name) array for NEW PERSON components. It is called from XUSERNEW by XUSERP. It includes the following option: PSB BCBU PMU |
| XU USER CHANGE | User Change Event | Extended Action | Entry Action: D GET^XUSERP(XUIEN ,.XUSR) | MESSAGE BUILDER This is a protocol to link other software applications that want to know about a USER CHANGE event. Other packages can attach to this protocol option, and they are called when a USER is Edited. DUZ is the person that is running the edit user option. XUIFN points to the NEW PERSON file (#200) entry that has been changed. It returns selected File #200 data to XUSR(field name) array for NEW PERSON components. It includes the following option: PSB BCBU PMU MESSAGE BUILDER |

| Option Name | Option Text | Туре | Routine / Action / RPC / Other (Based on Type) | Description |
|---------------------|------------------------|--------------------|--|--|
| XU USER SIGN- ON | User sign-on event | Extended Action | | This is a protocol option to link other software applications that want to know about a user signon event. The protocols must not READ/WRITE to the screen, because it may be doing a GUI signon. They can set text that is displayed to the user by calling SET^XUS1A(string) The first character should be a "!" to cause the text to be placed on a new line. DUZ is defined but other variables may not be. It is called from XUS1A. It includes the following options: PRSAZ SUP ALERTS RA SIGN-ON MSG VAFC EXCEPTION NOTIFIER RG EXCEPTION NOTIFIER ASL ESIG ACCESS AGREEMENT |
| | | | | ADR PURCHASE CARD ACTIONS AEA CMR TURN IN |
| | | | | ALERT AEA PPM TURN IN ALERT |
| | | | | AEA WHSE TURN IN ALERT |
| | | | | ENIT RESP NOTIFY |
| XU USER START-UP | User start-up event | Extended Action | Routine: XQ12 | (Released with Kernel Patch XU*8.0*593) This is a protocol option that is used exclusively during a VistA user signon event. Items attached to this option are "TYPE:action" options in the OPTION file (#19), which can be used to prompt users for input |

| | | | Routine / Action / RPC / Other | |
|----------------------|----------------------|-----------------|---|---|
| Option Name | Option Text | Туре | (Based on Type) | Description |
| | | | | upon VistA signon and before their Primary Menu Option is displayed. Unlike the XU USER SIGN-ON option, it can provide interactive prompting to users. It is not used for GUI signon. |
| | | | | For example, The KEEP FROM DELETING field (#209.2) has been set to "Yes" on option User start-up event [XU USER START-UP]. |
| | | | | This option is called from the XQ12 routine. |
| XU USER TERMINATE | User terminate event | Extended Action | Entry Action: D GET^XUSERP(XUIEN ,.XUSR) | This is a protocol to link other software applications that want to know about a USER TERMINATE event. Other applications can attach to this protocol option and they will be called when a USER is terminated. The call is just after the user's Access and Verify codes have been removed. DUZ is the person that is running the terminate option. XUIFN points to the NEW PERSON file (#200) entry that is being terminated. It returns selected File #200 data to XUSR(field name) array for NEW PERSON components. It is called in XUSTERM from XUSERP. It includes the following options: |
| | | | | USR USER TERMINATE |
| | | | | GMRC TERMINATE CLEANUP |
| | | | | OR TERMINATE CLEANUP |
| | | | | PRCS TERMINATE AEA XU TERMINATE REMOTE |

| | | | Routine / Action / | |
|------------------------------------|---|--------|--|--|
| Option Name | Option Text | Typo | RPC / Other (Based on Type) | Description |
| Option Name | Option Text | Туре | (Based on Type) | |
| | | | | TIU TEMPLATE USER DELETE |
| | | | | PSB BCBU PMU MESSAGE BUILDER |
| | | | | ENIT USER ACCOUNT TERMINATED |
| XU-486 MENU COPY | Copy the compiled menus from the print server | Action | Entry Action: S SYS="CS" F S SYS=\$0(^\%ZIS(14. 5,"B",SYS)) Q:SYS'["CS" S UCI="VAH",\%X="^X UTL(""XQO"",",\%Y ="^[UCI,SYS]XUTL (""XQO"",",\%=\\$E(\%Y,1,\\$L(\%Y)- 1)_")" X "K @\% D \%XY^\%RCR" | This option is just for the MSM 486 site that run TaskMan only on the print server and need to get updated compiled menus to the Compute servers. It should be scheduled to run after the menu tree rebuild has finished on the print server. As distributed, it only copies the compiled menus to a UCI named VAH on compute servers named CSA,CSB, It uses %RCR to copy the data. |
| XU-CLINICAL ACTIVE TRAINEE | List of Active Registered Trainees | Print | | This option prints a report of active Registered Trainees. The SCHEDULING RECOMMENDED field (#209) has been set to "YES" in case the site decides they want to schedule this report at regular intervals. When manually launching this report, it is recommended that it be QUEUED. |
| XU-CLINICAL INACTIVE TRAINEE | List of Inactive Registered Trainees | Print | | This option prints a report of inactive Registered Trainees. The SCHEDULING RECOMMENDED field (#209) has been set to "YES" in case the site decides they want to schedule this report at regular intervals. When manually launching this report, it is recommended that it be QUEUED. |

| Option Name | Option Text | Туре | Routine / Action / RPC / Other (Based on Type) | Description |
|------------------------------------|--|---------|---|--|
| XU-CLINICAL LOCAL REPORTS | Local Trainee Registration Reports | Menu | | This menu option provides various Trainee Registration reports that look at the local database. It includes the following options: |
| | | | | XU-CLINICAL TRAINEE DB COUNT |
| | | | | XU-CLINICAL ACTIVE TRAINEE |
| | | | | XU-CLINICAL INACTIVE TRAINEE |
| | | | | XU-CLINICAL TRAINEE LIST |
| XU-CLINICAL TRAINEE COUNT | Count of Clinical Trainee's | Print | | This option prints a reports of the total number of Clinical Trainee's that have been entered into the NEW PERSON file (#200). |
| XU-CLINICAL TRAINEE DB COUNT | Total Count of Registered Trainees | Print | | This option prints a report of the total number of Clinical Trainee's that have been entered into the NEW PERSON file (#200). |
| XU-CLINICAL TRAINEE EDIT | Edit Trainee Registration Data | Action | Entry Action: S DIC="^VA(200,",D IC(0)="AEMQ",DIC ("S")="I \$S(\$P(^(0),U,11)'< \$\$FMADD^XLFDT(DT ,""- 1096""),1:1)" D ^DIC K DIC Q:Y=- 1 S DA=+Y,DR="[XU- CLINICAL TRAINEE]",DIE="^ VA(200," D XUDIE^XUS5 K D0,DA,DIE,DR | This option is used to edit the Registered Trainee data. |
| XU-CLINICAL TRAINEE INQUIRY | Trainee Registration Inquiry | Inquire | | This option displays various attributes of Registered Trainees. |
| XU-CLINICAL TRAINEE LIST | List of All Registered Trainees | Print | | This option reports both active and inactive Registered Trainees. The SCHEDULING |

| | | | Routine / Action / RPC / Other | |
|-----------------------------------|---|-------|-----------------------------------|---|
| Option Name | Option Text | Туре | (Based on Type) | Description |
| | | | | RECOMMENDED field (#209) has been set to "YES" in case the site decides they want to schedule this report at regular intervals. When manually launching this report, it is recommended that it be QUEUED. |
| XU-CLINICAL TRAINEE MENU | OAA Trainee Registration Menu | Menu | | This is the primary menu for managing Trainee Registration. It includes the following options: |
| | | | | XU-CLINICAL TRAINEE EDIT |
| | | | | XU-CLINICAL TRAINEE INQUIRY |
| | | | | XU-CLINICAL TRAINEE REPORTS |
| XU-CLINICAL TRAINEE REPORTS | Trainee Reports Menu | Menu | | This is the Trainee Registration main reports menu. It includes the following options: |
| | | | | XU-CLINICAL LOCAL REPORTS |
| | | | | XU-CLINICAL TRANS REPORTS |
| XU-CLINICAL TRAINEE TRANSA | Trainee Transmission Report by Date | Print | | This option produces a report of transmitted trainees by date transmitted to the OAA. |
| XU-CLINICAL TRAINEE TRANSB | Trainee Transmission Report Selectable Items | Print | | This option selects a range for date transmitted and a range for the VHA training facility. |
| XU-CLINICAL TRAINEE TRANSC | Trainee Transmission Report by Range | Print | | This report displays/prints the Registered Trainee transmission counts for a selected period of time. |
| XU-CLINICAL TRANS REPORTS | Trainee Transmission Reports to OAA | Menu | | This is the menu for the Various Trainee Registration transmission reports to the OAA. It includes the following options: |

| | | | Routine / Action / | |
|--------------------------------------|--|----------------|--|---|
| Option Name | Option Text | Туре | RPC / Other (Based on Type) | Description |
| | | | | XU-CLINICAL TRAINEE TRANSA |
| | | | | XU-CLINICAL TRAINEE TRANSB |
| | | | | XU-CLINICAL TRAINEE TRANSC |
| XU-INACTIVE PERSON CLASS USERS | List Inactive Person Class Users | Run Routine | Routine: PR^XUBA | This option lists users who currently have inactive Person Classes and need to be assigned new Person Classes. |
| XU- INSTITUTION- DEA | Institution DEA# edit | Edit | | This option edits the Facility DEA number in the INSTITUTION file (#4). |
| XU- INSTITUTION-E | Institution Edit | ScreenMan | | This option edits a subset of the fields in the INSTITUTION file (#4). |
| XU-PERSON CLASS EDIT | Person Class Edit | Action | Entry Action: S DIC="^VA(200,",D IC(0)="AEMQ",DIC ("S")="I \$S(\$P(^(0),U,11) :\$P(^(0),U,11)'< DT,1:1)" D ^DIC K DIC Q:Y=-1 S DA=+Y,DR="[XU-PERSON CLASS]",DIE="^VA (200," D XUDIE^XUS5 K D0,DA,DIE,DR | This option is used to edit a user's Person Class. Users that have been terminated cannot be edited. |
| XU-PERSON CLASS REMOVE | Remove a person class entry | Run Routine | Routine: REMOVE^XUA4A7 2 | This option should be given only to those persons that the site trusts to remove entries from the Person Class multiple of the NEW PERSON file (#200). The PERSON CLASS Multiple holds a history, and under normal use, entries should not be removed. This option is to fix real messes. |
| XU-PING- SERVER | TCP/IP type PING server | Server | Routine: XTSPING | This is a PING server that works like PING under TCP/IP. If you send a message to this server it will send it back to you. |

| Option Name | Option Text | Туре | Routine / Action / RPC / Other (Based on Type) | Description |
|-------------------|--|----------------|--|---|
| XU-SPL-ALLOW | Allow other users access to spool documents | Edit | | This option edits the OTHER AUTHORIZED USERS field in the SPOOL DOCUMENT file to allow other users access to a spool document. |
| XU-SPL- BROWSE | Browse a Spool Document | Run Routine | Routine: BROWSE^ZISPL | This option uses the VA FileMan Browser tool on a Spool Document. |
| XU-SPL-DELETE | Delete A Spool Document | Run Routine | Routine: DELETE^ZISPL | Delete a spool document from the SPOOL DOCUMENT file and delete the associated message if they are still linked. |
| XU-SPL-LIST | List Spool Documents | Print | | This option lists entries in the SPOOL DOCUMENT file. |
| XU-SPL-MAIL | Make spool document into a mail message | Run Routine | Routine: MAIL^ZISPL | This option takes a spool document and posts it as a MailMan message to the user's IN basket. This does not move the data at all, but does decrease the number of lines charged to the user. |
| XU-SPL-MENU | Spooler Menu | Menu | | This is the menu of options to work with spooled documents after they have been created. It includes the following options: • XU-SPL-LIST • XU-SPL-PRINT • XU-SPL-DELETE • XU-SPL-MAIL • XU-SPL-ALLOW • XU-SPL-BROWSE |
| XU-SPL-MGR | Spool Management | Menu | | This is the menu for the IRM staff to manage the spooler access. It includes the following options (listed in display order): • XU-SPL-DELETE (1) • XU-SPL-USER (2) |

| | | | 5 11 12 11 | |
|--------------|---|---------|--|---|
| | | | Routine / Action / RPC / Other | |
| Option Name | Option Text | Туре | (Based on Type) | Description |
| | | | | XU-SPL-LIST (3) |
| | | | | XU-SPL-PRINT (4) |
| | | | | XU-SPL-SITE (5) |
| | | | | This menu is locked with the XUMGR security key. |
| XU-SPL-PRINT | Print A Spool | Run | Routine: | This option prints a |
| | Document | Routine | PRINT^ZISPL | document that has been spooled. |
| XU-SPL-PURGE | Purge old | Run | Routine: | This option should be |
| | spool documents | Routine | 1^ZISPL2 | tasked to run at least once a week to delete spool documents that are older than the number of days in the KERNEL SYSTEM PARAMETERS file (#8989.3). |
| XU-SPL-SITE | Spooler Site Parameters Edit | Edit | | Edit the site parameters for the Spooler. |
| XU-SPL-USER | Edit User's Spooler Access | Edit | | This option allows the IRM staff to edit the spooler fields in the NEW PERSON file (#200). |
| XU-SPY-SHOW | Display the Kernel Audit Parameters | Print | | This is an inquire to the KERNEL SYSTEM PARAMETERS file (#8989.3) to show the current AUDIT parameters that are set up. |
| XUADISP | Audit Display | Menu | | This is the Audit Display menu. It includes the following options (listed in display order): |
| | | | | XUOPTDISP (1) |
| | | | | XUUSEROPT (2) |
| | | | | XUFDEV (3) |
| | | | | XUFDISP (4) |
| | | | | XUPMDISP (5) |
| XUAUDIT | Establish System Audit Parameters | Action | Entry Action: S DA=1, DIE="^XTV(8 989.3,", DR="[XUA UDIT]" D XUDIE^XUS5 K | This option establishes the audit parameters for which option, namespace, user, device, and failed access attempt to audit. Includes date to initiate and |

| Option Name | Option Text | Туре | Routine / Action / RPC / Other (Based on Type) | Description |
|----------------------|---------------------------------------|----------------|--|---|
| | | | DA, DIE, DR | terminate this audit function. |
| XUAUDIT MAINT | System Audit Menu | Menu | | This menu establishes and maintains audit functions. It includes the following options (listed in display order; no #5): |
| | | | | XUAUDIT (1) |
| | | | | XU-SPY-SHOW (2) |
| | | | | XUSERVDISP (3) |
| | | | | XM SUPER SEARCH (4) |
| | | | | DG BULLETIN LOCAL (6) |
| | | | | DG PATIENT INQUIRY (7) |
| | | | | DG PARAMETER ENTRY (8) |
| XUAUDIT MENU | Audit Features | Menu | | This menu includes options to establish Kernel Audit Parameters and to print/display audit data. It includes the following options (listed in display order): |
| | | | | XUAUDIT MAINT (1) |
| | | | | XUAUDIT RPT (2) |
| | | | | XUADISP (3) |
| XUAUDIT RPT | System Audit Reports | Menu | | This is a menu of reports pertaining to the audit of options, users, and the system. It includes the following options (listed in display order): |
| | | | | XUFAIL (1) |
| | | | | XUOPTLOG (2) |
| | | | | XUSC LIST (3) |
| XUAUTODEACTI VATE | Automatic Deactivation of Users | Run Routine | Routine: CHECK^XUSTERM 1 | This option will go thru the New Person file, and search for users with a termination date in the past who still have an access code. It deletes |

| | | | Routine / Action / | |
|-------------|-------------------------------------|------|--------------------|--|
| | | | RPC / Other | |
| Option Name | Option Text | Туре | (Based on Type) | Description |
| | | | | their Access code and security keys. It calls the XU USER TERMINATE protocol in the OPTION file (#19), so other applications can take any action needed. If the DELETE ALL MAIL ACCESS field is set, then the user is removed from the MailMan system. This deletes their mail boxes and deletes them from any mail groups. |
| | | | | Patch XU*8*514 implements the Logical Access Controls section of VA Handbook 6500. Item "d" states that accounts are automatically disabled if inactive for 30 days. |
| | | | | The routine checks for users that have an access code and a LAST SIGNON DATE (#202) where the LAST SIGNON DATE is more than 30 days old, and sets the DISUSER field (#7) flag for the user. If the site has set the ACADEMIC AFFILIATION WAIVER field (#13) to YES in the KERNEL SYSTEM PARAMETERS file (#8989.3) then a 90 day limit is used in place of 30 days. |
| XUCHANGE | Change Device's Terminal Type | Edit | | This option changes the TERMINAL TYPE associated with a given device. |
| XUCOMMAND | SYSTEM COMMAND OPTIONS | Menu | | This is the basic command menu that holds commands executable from anywhere in the menu processor. It includes the following options: • XUHALT • XUTIME |

| Option Name | Option Text | Туре | Routine / Action / RPC / Other (Based on Type) | Description |
|-------------|----------------------|--------|--|--|
| | Орион тож | .,,,,, | (2000 011 1) po) | |
| | | | | XUCONTINUE XURELOG |
| | | | | XMUSER |
| | | | | XUSERTOOLS (SYNONYM: TBOX) |
| | | | | XQALERT (SYNONYM: VA) |
| | | | | ENWOWARD (SYNONYM: WOR) |
| | | | | PRSA EMP MENU (SYNONYM: LEAV) |
| | | | | ZPBOOK (SYNONYM: PB) |
| | | | | ZPSOMD DRUG LOOK-UP (SYNONYM: FORM) |
| | | | | 452 VA STATION INQ (SYNONYM: PB) |
| | | | | RTZ USER MENU (SYNONYM: RTZ) |
| | | | | OOPS GUI EMPLOYEE |
| | | | | XUS SIGNON |
| | | | | XUS KAAJEE WEB LOGON |
| | | | | XOBE ESIG USER |
| | | | | ENIT OWNER MENU (SYNONYM: IT O) |
| | | | | EC GUI CONTEXT |
| | | | | VEJDWPB CORE RPCS |
| XUCONTINUE | Continue | Action | Entry Action: S XQUR="CON", ^ ("T") = ^ XUTL ("XQ", \$J, "T") - 1 G CON^XQ12 | This option halts processing, allowing for the user to directly proceed to the last option accessed on the next login. |
| XUCORE | Core Applications | Menu | Entry Action: D ^ASTR2,XM^ABOC | This menu branches to each of the CORE application packages. It includes the following |

| | | | Routine / Action / | |
|-------------|-------------|------|--------------------------------|--|
| Option Name | Option Text | Туре | RPC / Other (Based on Type) | Description |
| | | | | options: |
| | | | | PSMENU (DISPLAY ORDER: 10) |
| | | | | DIUSER (SYNONYM: FM DISPLAY ORDER: 17) |
| | | | | MRMENU (DISPLAY ORDER: 7) |
| | | | | FHMGR (DISPLAY ORDER: 2) |
| | | | | YSUSER (DISPLAY ORDER: 6) |
| | | | | RADIOLOGY SYSTEM (DISPLAY ORDER: 13) |
| | | | | CRMGR (DISPLAY ORDER: 1) |
| | | | | LRZMENU (DISPLAY ORDER: 4) |
| | | | | VOLMENU (DISPLAY ORDER: 18) |
| | | | | SOWK (DISPLAY ORDER: 15) |
| | | | | DGZMGR (SYNONYM: PIMS DISPLAY ORDER: 5) |
| | | | | FHDMP (DISPLAY ORDER: 9) |
| | | | | NURS-SYS-MGR (SYNONYM: NS) |
| | | | | ENMGR (SYNONYM: EN) |
| | | | | ABSV VAVS MASTER MENU (SYNONYM: VOL) |
| | | | | HL MAIN MENU (SYNONYM: HL7) |
| | | | | MAG WINDOWS |

| | | | Routine / Action / | |
|-----------------------------------|--------------------------------------|----------------|--|---|
| Option Name | Option Text | Туре | RPC / Other (Based on Type) | Description |
| | | | | RDP1 UTIL MENU (SYNONYM: RDP) |
| XUDEV | Device Edit | Edit | | This option changes the device characteristics for a given device. |
| XUDEV LINEPORT ADDR CURRENT | Current Line/Port Address | Action | Entry Action: W !, "Your current Line/Port address is "_\$\$LNPRTNAM^%ZI SUTL | This option identifies your current Line/Port address. |
| XUDEV LINEPORT ADDR EDIT | Edit Line/Port Addresses | Edit | | This option edits the Line/Port addresses. |
| XUDEV LINEPORT ADDR RPT | Line/Port Address report | Print | | This option prints a report listing Line/Port Addresses. |
| XUDEV RES- CLEAR | Clear all resources | Run Routine | Routine: RELALL^XUDHRE S | This option loops through all entries in the RESOURCE file (3.54) and removes any slot in use entries. |
| | | | | CAUTION: This option should only be used as a TaskMan Startup option or by a knowledgeable site person. |
| XUDEV RES- ONE | Clear one Resource | Run Routine | Routine: RELONE^XUDHRE S | This option clears/resets one entry of one resource. IRM personnel use this option to clear problems. |
| XUDEVEDIT | Edit Devices by Specific Types | Menu | | This menu edits specific types of devices using ScreenMan, or edits all device fields. It includes the following options: |
| | | | | XUDEVEDITSPL (SYNONYM: SPL) |
| | | | | XUDEVEDITHFS (SYNONYM: HFS) |
| | | | | • XUDEVEDITRES |

| Option Name | Option Text | Туре | Routine / Action / RPC / Other (Based on Type) | Description |
|-----------------------|------------------------------------|----------------|--|--|
| | | | | (SYNONYM: RES) • XUDEVEDITTRM (SYNONYM: TRM) • XUDEVEDITALL (SYNONYM: ALL) |
| XUDEVEDITALL | Edit All Device Fields | Edit | | This option will allow the editing of all the fields in the DEVICE file (#3.5). |
| XUDEVEDITCHA N | Network Channel Device Edit | Run Routine | Routine: CHAN^ZISEDIT | This is a ScreenMan- oriented edit option for editing synchronous devices. |
| XUDEVEDITHFS | Host File Server Device Edit | Run Routine | Routine: HFS^ZISEDIT | This is a ScreenMan- oriented edit option for editing Host file devices. |
| XUDEVEDITLPD | LPD/VMS Device Edit | ScreenMan | | This option calls a ScreenMan form to edit a VMS LPD device. |
| XUDEVEDITMT | Magtape Device Edit | Run Routine | Routine: MT^ZISEDIT | This is a ScreenMan oriented edit option for editing magtape devices. |
| XUDEVEDITRES | Resource Device Edit | Run Routine | Routine: RES^ZISEDIT | This is a ScreenMan- oriented edit option for editing resource devices. |
| XUDEVEDITSPL | Spool Device Edit | Run Routine | Routine: SPL^ZISEDIT | This is a ScreenMan- oriented edit option for editing spool devices. |
| XUDEVEDITSYN C | Network Channel Device Edit | Run Routine | Routine: CHAN^ZISEDIT | This is a ScreenMan oriented edit option for editing synchronous devices. |
| XUDEVEDITTRM | TRM or VTRM Device Edit | Run Routine | Routine: TRM^ZISEDIT | This option calls a ScreenMan form to edit a TRM or VTRM device. |
| XUDIACCESS FOR ISO | Fileman Access for the ISO | Menu | | This menu contains VA FileMan options. VA FileMan access is basically required until such time as all necessary reports can be generated by standardized menu options. It includes the following options (listed in display order): • DIPRINT (1) |

| Option Name | Option Text | Туре | Routine / Action / RPC / Other (Based on Type) | Description |
|--------------------------------|--------------------------------|----------------|--|---|
| | | | | DISEARCH (2) |
| | | | | DIINQUIRE (3) |
| | | | | DIAUDIT (4) |
| | | | | DILIST (5) |
| XUDISPLAY | Display Device Data | Print | | This option prints a list of all the devices in the DEVICE file. |
| XUEDITOPT | Edit options | Edit | Entry Action: | This option creates the |
| | | | S DLAYGO=19 | building blocks of the menu system. Each option |
| | | | Exit Action: | should have an internal name, menu text, a |
| | | | K DLAYGO D KICK^XQ7 | description, and a type. Depending on its type, other fields are filled in. |
| XUER EDIT PARAMS | Error Trap Param Edit | ScreenMan | | This option allows the editing of Error Trap parameters in the KERNEL SYSTEM PARAMETERS file (#8989.3). |
| XUER NOTE | Annotate an Error | Edit | | This option provides a means of letting a programmer annotate an error that has been logged automatically. |
| XUER PURGE ERROR SUMMARY | Purge Error Trap Summary | Run Routine | Routine: PURGE^XTERSU M1 | This option should be scheduled weekly or monthly to purge the error summary of old errors. It only purges entries where the last error was over 90 days ago. |
| XUER SUMMARY | Error Summary Menu | Menu | | This menu holds the Error Summary options. It includes the following options: |
| | | | | XUER SUMMARY MOST RECENT |
| | | | | XUER NOTE |
| | | | | XUER PURGE ERROR SUMMARY |
| | | | | XUER UPDATE DEMAND/BATCH |

| Option Name | Option Text | Туре | Routine / Action / RPC / Other (Based on Type) | Description |
|-----------------------------|----------------------------------|----------------|--|---|
| | | | | XUER SUMMARY INQUIRE |
| | | | | XUER SUMMARY TOP |
| XUER SUMMARY INQUIRE | Inquire Error Summary | Inquire | | This option inquires into the ERROR TRAP SUMMARY file (#3.077). |
| XUER SUMMARY MOST RECENT | Summary Most Recent Errors | Print | | This option displays the most recent errors in the ERROR TRAP SUMMARY file (#3.077). |
| XUER SUMMARY | Top Errors | Run | Routine: | This option runs a report of |
| TOP | | Routine | SHOW^XTERSUM 4 | the top errors and prints a graph of when they occurred. |
| XUER UPDATE DEMAND/BATCH | Update Error Trap Summary | Run Routine | Routine: TODAY^XTERSUM | This option is run on demand or by batch to update the ERROR TRAP SUMMARY file (#3.077) from the current Error Trap. This only processes the errors for the current day. DO ADD^XTERSUM to add error from the last 30 days. See the code to reach back even further. |
| XUERRS | Error Processing | Menu | | This menu provides access to options pertaining to the Error Trap: displaying, printing, and purging errors. It includes the following options: • XUERTRAP • XUERTRAP PRINT ERRS • XUERTRP PRINT T-1 1 ERR (SYNONYM: P1) • XUERTRP PRINT T-1 2 ERR (SYNONYM: P2) • XUERTRP CLEAN • XUERTRP TYPE • XUER SUMMARY |

| Option Name | Option Text | Туре | Routine / Action / RPC / Other (Based on Type) | Description |
|----------------------------|--|----------------|--|---|
| | | | | (SYNONYM: SUM) |
| XUERTRAP | Error Trap Display | Run Routine | Routine: XTER | This option displays programmer error messages (operatingsystem dependent). |
| XUERTRP AUTO CLEAN | Error trap Auto clean | Run Routine | Routine: AUTO^XTERPUR | This is a queueable option to clean up the error trap. By default, this option cleans up any errors that were recorded more than 7 days ago. If in the TaskMan Schedule/Unschedule Options option [XUTM SCHEDULE] the TASK PARAMETERS field has another numeric value that is used instead. |
| XUERTRP CLEAN | Clean Error Trap | Run Routine | Routine: XTERPUR | This option is available to delete old errors from the error trap. This option is locked with the XUPROGMODE security key. |
| XUERTRP PRINT ERRS | Interactive Print of Error Messages | Run Routine | Routine: INTRACT^XTER1A | This option provides an interactive print of the first "n" occurrences of an error (where "n" is user-selectable) over the specified date range. |
| XUERTRP PRINT T-1 1 ERR | Print 1 occurence of each error for T-1 (QUEUE) | Run Routine | Routine: ONE^XTER1A | This option obtains a listing of the first occurrence of each error recorded on the previous day. It can be QUEUED to run shortly after midnight. If a device is specified, the output is sent to the specified device. If a device is <i>not</i> specified, the output is sent in a mail message to the individual who QUEUED the option to run. It should be set to automatically requeue at a 1D (every day) interval. |
| XUERTRP PRINT T-1 2 ERR | Print 2 occurrences of errors on T-1 | Run Routine | Routine: TWO^XTER1A | This option obtains a listing of the first two occurrences of each error |

| Option Name | Option Text | Туре | Routine / Action / RPC / Other (Based on Type) | Description |
|--------------|---|----------------|--|---|
| | (QUEUED) | | | recorded on the previous day. It can be QUEUED to run shortly after midnight. If a device is specified, the output is sent to the specified device. If a device is <i>not</i> specified, the output is sent in a mail message to the individual who QUEUED the option to run. It should be set to automatically requeue at a 1D (every day) interval. |
| XUERTRP TYPE | Remove a TYPE of error | Run Routine | Routine: TYPE^XTERPUR | This option removes a type of error. |
| XUEXKEY | Allocate/De- Allocate Exclusive Key(s) | Run Routine | Routine: EXCLUSE^XQ6B | This option can be used to just edit the MUTUALLY EXCLUSIVE KEYS Multiple in the SECURITY KEY file. This option is locked with |
| | | | | the XUEXKEY security key. |
| XUFAIL | Failed Access Attempts Log | Print | | This option prints a list by date/time of those users who have failed access into the system. |
| XUFDEV | Device Failed Access Attempts | Print | | This option displays failed access attempts; it sorts on device then date/time. It gives a subtotal of attempts for each device and a total of all those attempts requested in the sort. It prompts for a print device to generate a hard copy if desired. |
| XUFDISP | User Failed Access Attempts | Print | | This option displays the user failed access attempts; it sorts on name then date/time of attempt. It prompts for device. It gives subtotals by user; total for all failed access attempts. |
| XUFILEACCESS | File Access Security | Menu | | This menu gives and takes away files from any user, as long as you have the same access and the |

| Ontion Name | Ontion Toys | Turne | Routine / Action / RPC / Other | Description |
|--------------------------|--------------------------|-------|-----------------------------------|---|
| Option Name | Option Text | Туре | (Based on Type) | Description same files as the user you are granting or taking away the files. It includes the following options: |
| | | | | XUFILEGRANT (DISPLAY ORDER: 1) |
| | | | | XUFILESETDELETE (DISPLAY ORDER: 40) |
| | | | | XUFILEPRINT (DISPLAY ORDER: 30) |
| | | | | XUFILELIST (DISPLAY ORDER: 25) |
| | | | | XUFILECOPY (DISPLAY ORDER: 5) |
| | | | | XUFILEREMOVEALL (DISPLAY ORDER: 45) |
| | | | | XUFILESINGLEADD (DISPLAY ORDER: 10) |
| | | | | XUFILEINQUIRY (DISPLAY ORDER: 20) |
| | | | | XUFILEDELETE (DISPLAY ORDER: 50) |
| | | | | XUFILERANGEASSIG N |
| XUFILEACCESS SEC OFCR | Fileman Security Menu | Menu | | This menu includes options to display/print the VA FileMan files users can access. It includes the following options (listed in display order): |
| | | | | XUFILEINQUIRY (1) |
| | | | | XUFILELIST (2)XUFILEPRINT (3) |
| | | | | XUFILESETDELETE (4) |
| | | | | XUFILESINGLEADD |

| | | | Routine / Action / | |
|-----------------------|--|----------------|--|---|
| Option Name | Option Text | Туре | RPC / Other (Based on Type) | Description |
| | | | | (5) • XUDIACCESS FOR OIG (6) |
| XUFILECOPY | Copy One User's File Access to Others | Run Routine | Routine: COPY^XUFILE | This option copies the file access that one user holds and give that same access to others. |
| XUFILEDELETE | Take away All access to a File | Run Routine | Routine: DELF^XUFILE1 | This option deletes the access all users hold to a particular file. This does not include those users with programmer access (i.e., DUZ(0)="@"). |
| XUFILEGRANT | Grant Users' Access to a Set of Files | Run Routine | Routine: XUFILE | This option gives one or more users access to selected files. You can enter an individual file number, a range of numbers, and/or a list of file numbers. |
| | | | | NOTE: You can only give out access to files to which you have access. |
| XUFILEINQUIRY | Inquiry to a User's File Access | Inquire | Exit Action: K %ZISI, DISYS, DP, P , V, W, X1 | This option shows what kind of file access a particular user has. |
| XUFILELIST | List Access to Files by File number | Run Routine | Routine: ACC^XUFILE1 | This option lists, by file number, those users who have access to the range of files selected and what that access is. |
| XUFILEPRINT | Print Users Files | Print | Exit Action: K %ZISI,B,P,DIJ,DI SYS | This option lists, by user, each file the user has access to, and what that access is. Users who have no access are not listed. |
| XUFILERANGEA SSIGN | Assign/Delete a File Range | Edit | Exit Action: K %X,%Y,DI,DISYS,D Q,V,W | This option assigns or deletes a file range for a user. This file range is used when creating a new file. If the range is present, then the user can only create new files whose numbers are within the |

| Option Name | Option Text | Туре | Routine / Action / RPC / Other (Based on Type) | Description |
|---------------------|--|----------------|---|--|
| | | | | range. |
| XUFILEREMOVE ALL | Remove All Access from a Single User | Run Routine | Routine: DELI^XUFILE1 | This option removes all the file access a single user holds. |
| XUFILESETDELE | Delete Users' | Run | Routine: | This option deletes the |
| TE | Access to a Set of Files | Routine | XUDEL^XUFILE | access to files held by one or more users. You can enter an individual file number, a range of numbers, and/or a list of file numbers. |
| XUFILESINGLEA DD | Single file add/delete for a user | Edit | Exit Action: K V,W,C,DI,DISYS,D Q,%X,%Y,DLAYGO | This option adds or deletes the access a user has for a single file. |
| XUFPURGE | Failed Access Attempts Log Purge | Run Routine | Routine: FAPURGE^XUAPU RGE | This option asks for a beginning and ending date to purge all those entries in that range. Also, it asks for a date/time when this task will be queued to run. |
| XUHALT | Halt | Action | ENTRY ACTION: S: '\$D(XQCH) XQCH="HALT" G: \$L(XQCH) > 2 HALT^XQ12 S XQUR="HALT" G XPRMP^XQ12 | This is the command that is used to terminate processing in MenuMan. |
| XUINDEX | %Index of | Run | Routine: | This option runs the |
| | Routines | Routine | XINDEX | %INDEX routine. |
| XUINDEX2 | Structured Routine listing | Run Routine | Routine: XCR^%INDX8 | This option allows the direct printing of %INDEX's structured routine print. |
| XUINQUIRE | Option Function Inquiry | Inquire | | This option displays the information known to MenuMan about a given option. |
| XUKERNEL | Kernel Management Menu | Menu | | This menu contains Kernel management options. It includes the following options: |
| | | | | • XUSITEPARM |
| | | | | XUVERSIONEW- HELP |

| | | | Routine / Action / RPC / Other | |
|-------------|--------------------------------------|----------------|-----------------------------------|---|
| Option Name | Option Text | Туре | (Based on Type) | Description |
| | | | | XU-INSTITUTION-E |
| | | | | XUMF INSTITUTION |
| | | | | XUMF IMF ADD EDIT |
| | | | | XUSSPKI EDIT |
| | | | | XU-INSTITUTION- DEA |
| | | | | XUPS NPF CLEANUP MAIN MENU |
| | | | | XU SID ASK |
| | | | | XU SITE LOCKOUT |
| | | | | XU IP RELEASE |
| | | | | XUMF LOAD NPI |
| | | | | XU SID EDIT |
| | | | | XUER EDIT PARAMS |
| XUKEYALL | Allocation of Security Keys | Run Routine | Routine: EN1^XQ6 | This option assigns a set of security keys to an individual user or a single key to a set of users. To be eligible, a security key must be in existence and owned by the user of this option. |
| XUKEYDEALL | De-allocation of Security Keys | Run Routine | Routine: EN2^XQ6 | This option is used to take away a set of security keys from an individual user or a single key from a set of users. To be eligible, a key must be in existence and owned by the user of this option. |
| XUKEYEDIT | Enter/Edit of Security Keys | Edit | | This option edits the descriptions of existing security keys and adds new keys to the system. Holders are specified through the Allocation of Security Keys option [XUKEYALL]. |
| XUKEYMGMT | Key Management | Menu | | This menu contains all of the options used to manage security keys. It includes the following options: |

| | | | Routine / Action / | |
|-------------|------------------------|-------|--------------------------------|--|
| Option Name | Option Text | Туре | RPC / Other (Based on Type) | Description |
| | | | | ORLEASE (DISPLAY ORDER: 1) |
| | | | | XUKEYDEALL (DISPLAY ORDER: 2) |
| | | | | XUKEYEDIT (DISPLAY ORDER: 3) |
| | | | | XQSHOKEY |
| | | | | XQLISTKEY |
| | | | | XQKEYDEL |
| | | | | XQKEYRDEL |
| | | | | XQKEYALTODEL |
| | | | | XQLOCK1 |
| | | | | XQLOCK2 |
| | | | | • XUEXKEY |
| | | | | This menu is locked with the XUSPY security key. |
| XULIST | List Terminal Types | Print | | This option prints a list of the various terminal types known to the system. |
| XUMAINT | Menu Management | Menu | | This menu allows the systems manager or developer to maintain the menus, options, and security. It includes the following options: |
| | | | | XUEDITOPT (DISPLAY ORDER: 1) |
| | | | | XUXREF (DISPLAY ORDER: 8) |
| | | | | XQHELP-MENU (DISPLAY ORDER: 12) |
| | | | | XQRESTRICT (DISPLAY ORDER: 5) |
| | | | | XUOPTWHO (DISPLAY ORDER: 6) |
| | | | | XQOPTFIX (DISPLAY ORDER: 11) |
| | | | | XQSMD MGR |

| | | | 5 " (4 " (| |
|----------------------|-------------------|----------------|---|--|
| | | | Routine / Action / RPC / Other | |
| Option Name | Option Text | Туре | (Based on Type) | Description |
| | | | | (DISPLAY ORDER: 4) |
| | | | | XUKEYMGMT (DISPLAY ORDER: 3) |
| | | | | XUXREF-2 |
| | | | | XQOOMAIN |
| | | | | XQDISPLAY OPTIONS |
| | | | | XQOPED (SYNONYM: OPED) |
| | | | | XQBUILDMAIN |
| XUMF DMIS ID LOAD | Load DMIS ID's | Run Routine | Routine: DMIS^XUMF04Q | This option is used to queue a background job that will query the Institution Master File (IMF) and get the DoD DMIS ID facilities and populate the local INSTITUTION file (#4) with them. |
| | | | | This option is locked with the XUMF INSTITUTION security key. |
| XUMF IMF ADD EDIT | IMF edit | Run Routine | Out of Order Message: LOG REMEDY TICKET TO CHANGE | This option edits this facility's (or associated facility's) address information. The edits update your local INSTITUTION file |
| | | | NATIONAL ENTRY | (#4) and the Institution Master File (IMF) on FORUM. |
| | | | | CAUTION: Use extreme care updating this information, because you will be updating not just your own database but the national database as well. This option is locked with the XUMF INSTITUTION security key. |

| Option Text | Туре | Routine / Action / RPC / Other (Based on Type) | Description |
|---------------------------------------|---|---|--|
| IMF Display Cleanup | Run Routine | Out of Order Message: | This option displays the facilities associated with |
| Status | | DO NOT USE THIS OPTION | the user and the status of the IMF data cleanup for each facility. |
| Institution File Query / Update | Run Routine | Routine: EN^XUMF4 Out of Order Message: Use XUMF LOAD INSTITUTION | This option provides clean up utilities to check for duplicate station numbers and to get a copy of Institution Master File from FORUM for comparison and update purposes. The cleanup utilities provide several lists to compare the local INSTITUTION file (#4) with the Institution Master File (IMF) the "Gold" file of Institutions complete with all approved station numbers including inactive as well as active station numbers. Utilities will be included to resolve duplicate station numbers and to automatically populate the local INSTITUTION file (#4) with national IMF data. The INSTITUTION file (#4) with national IMF data. The INSTITUTION file (#4) cleanup utilities use the query functionality provided by the Master File Server mechanism. An HL7 Master File Query (MFQ) message is sent to FORUM to get the IFM. The MFQ message is handled by the VistA HL7 package that invokes the Master File Sever (MFS) message handler. The MFS handler interprets the query and builds/sends the appropriate response to the local site in an HL7 Master File Response (MFR) message. The VistA HL7 package invokes the MFS handler invokes the MFS handler |
| | IMF Display Cleanup Status Institution File Query / | IMF Display Cleanup Status Routine Institution File Query / Routine | Option Text Type RPC / Other (Based on Type) IMF Display Cleanup Status Run Routine Routine Out of Order Message: DO NOT USE THIS OPTION Routine: Routine: EN^XUMF4 Out of Order Message: Use XUMF LOAD |

| Option Name | Option Text | Туре | Routine / Action / RPC / Other (Based on Type) | Description |
|----------------------------|---|----------------|---|--|
| | | | | on the local site that stores the IMF data in a temporary global. The cleanup utilities use this information for the displays and to automatically update the local INSTITUTION file (#4). |
| | | | | This option is locked with the XUMF INSTITUTION security key. |
| XUMF LOAD INSTITUTION | Update/refres h Institution file with IMF data | Run Routine | Routine: EN^XUMF04Q | This option queries the Institution Master File (IMF) to get the gold file of institutions and automatically updates the local INSTITUTION file (#4). |
| | | | | This option is locked with the XUMF INSTITUTION security key. |
| XUMF LOAD NPI | Load Institution NPI values | Run Routine | Routine: EN^XUMF416 Out of Order Message: USE XUMF LOAD INSTITUTION | This option will execute an HL7 query to FORUM to get the NPI values from the Institution Master File (IMF) and update the local INSTITUTION file (#4). |
| XUMF335 clean 4.1 and 4 | Patch XU*8*335 clean 4.1 and 4 | Run Routine | Out of Order Message: USE XUMF LOAD INSTITUTION | This option removes existing entries from the FACILITY TYPE file (#4.1) and gets the "Gold" standard from FORUM. It updates the INSTITUTION file (#4) with IMF data. This option is locked with |
| VIIMANACOECC | A 2 2 2 2 2 | Manu | | the XUMF INSTITUTION security key. |
| XUMNACCESS | Access Monitor Menu | Menu | | This menu includes options to the Access Monitor Menu. |
| | | | | It includes the following options (listed in display order): |
| | | | | XUPMDISP (1) XUPMDISP (2) |
| | | | | XUPMPURGE (2) |

180

| | | | Routine / Action / | |
|---------------------------|----------------------------|----------------|-----------------------------|---|
| Ontion Nome | Ontion Tout | T | RPC / Other | Description |
| Option Name | Option Text | Туре | (Based on Type) | Description |
| | | | | XUFAIL (3) |
| | | | | XUFPURGE (4) |
| | | | | XUFDEV (5) |
| | | | | XUFDISP (6) |
| | | | | XUSC LIST (7) |
| XUOAA SEND HL7 MESSAGE | Send HL7 PMU message | Run Routine | Routine: OAA^XUOAAHL7 | This option sends an HL7 PMU message to the Office of Academic Affiliations (OAA). |
| XUOPTDISP | Option Audit Display | Print | | This display sorts on option then date/time. Also prompts for print device to generate a hard copy of listing. |
| XUOPTLOG | Audited Options Log | Print | | This report sorts on date/time then option; it prints all data elements of each entry requested. |
| XUOPTPURGE | Audited Options Purge | Run Routine | Routine: OPTPURGE^XUAP URGE | This option prompts for a beginning and ending date and time to purge the Option Audit entries. Also, it prompts for when the task will be run. |
| XUOPTUSER | User Management Menu | Menu | | This menu contains various Kernel options that have to do with managing individual users. It includes the following options: XUUSERSTATUS |
| | | | | XU FINDUSER (SYNONYM: FIND) |
| | | | | XUSERREL |
| | | | | XUSC LIST |
| | | | | XUSERLIST |
| | | | | XUSERINQ |
| | | | | XUSAP PROXY LIST (SYNONYM: PXY) |
| XUOPTWHO | Option Access | Run | Routine: | This option prompts for a |
| | By User | Routine | XQ55 | menu option, and then prints a list of which users can access this option. The list can be printed with |

| | | | Routine / Action / | |
|-------------------|--|----------------|---|--|
| Ontion Name | Ontion Toyt | Tyme | RPC / Other | Description |
| Option Name | Option Text | Туре | (Based on Type) | Description |
| | | | | or without the menu paths to the option. |
| XUOUT | Out of Service Set/Clear | Edit | | This option controls whether a device is out of order or not. If set Out of Order by this option, a device cannot be used for logon. |
| XUPMDISP | Display of Programmer Mode Entry List | Print | | This displays which users entered into programmer mode, sorts by user name, and then date/time. It prompts for a print device to generate a hard copy if desired. It gives count of entries by user. |
| XUPMPURGE | Programmer | Run | Routine: | This option runs the |
| | Mode Entry Log Purge | Routine | PMPURGE^XUAP URGE | XUPMPURG routine to purge the log of programmer mode entry. |
| XUPR RTN | Check | Run | Routine: | This option compares the |
| CHKSUM | Routines on Other CPUs | Routine | XTSUMCK | checksum for routines on one system to the checksums for the same routines on another system. It is only for sites that have Compute and Print Servers with different routine directories. |
| XUPR RTN EDIT | Routine Edit | Action | Entry Action: R !, "ROUTINE: ", X: DTIME I X?1A1.7AN X | This option allows programmers on the site manager's staff to edit MUMPS routines. |
| | | | ^%ZOSF("TEST") I X "ZL @X X ^%Z" | This option is locked with the security XUPROGMODE key. |
| | | | | CAUTION: This option is only for programmers. |
| XUPR RTN PATCH | Routines by Patch Number | Run Routine | Routine: %ZTPTCH | This option prints routines associated with a patch. You must enter a list of routines and then the output will be by patch numbers. |
| XUPR-ROUTINE- | Routine Tools | Menu | | This is the group of |

182

| Option Name | Option Text | Туре | Routine / Action / RPC / Other (Based on Type) | Description |
|-----------------------|--|----------------|--|--|
| TOOLS | | | | programmer options that deal with routines. It includes the following options: |
| | | | | XUINDEX |
| | | | | XU FIRST LINE PRINT |
| | | | | XTFCR |
| | | | | • XTFCE |
| | | | | XUROUTINE IN |
| | | | | • XUPRROU |
| | | | | XUROUTINE OUT |
| | | | | XT-ROUTINE COMPARE |
| | | | | XUPR RTN EDIT |
| | | | | XT-VARIABLE CHANGER |
| | | | | XT-VERSION NUMBER |
| | | | | • XTRGRPE |
| | | | | XUPR-RTN-TAPE- CMP |
| | | | | XTRDEL |
| | | | | XUPR RTN PATCH |
| | | | | XUPR RTN CHKSUM |
| | | | | XU CHECKSUM REPORT |
| | | | | XU CHECKSUM LOAD |
| XUPR-RTN- TAPE-CMP | Compare routines on tape to disk | Run Routine | Routine: TAPE^XTRCMP | This option reads a standard DSM %RS tape or disk file or M/11 tape, and compares the routines on the tape with a routine with the same name in the current account. |
| XUPRGL | List Global | Action | Routine: %G Entry Action: | This option runs the operating system routine to list specified globals. For MSM this is %GL for other systems it is %G. |

| | | | Routine / Action / | |
|--------------------|-----------------------|----------------|---|---|
| Option Name | Option Text | Туре | RPC / Other (Based on Type) | Description |
| | | | D @(\$\$(^%ZOSF("OS")["MSM":"^%GL",^%ZOSF("OS")["DTM":"^%G")] | This option is locked with the XUPROGMODE security key. |
| XUPRINT | Print Option File | Print | | This option produces a formatted listing of the OPTION file (#19), showing each option and its associated information. |
| XUPROG | Programmer Options | Menu | | This menu is used by programmers. It includes the following options: • XUPROGMODE (SYNONYM: PG) • XUPRGL • XUERRS • XT-NUMBER BASE CHANGER • XTSUMBLD (SYNONYM: NTEG) • DI DDMAP • XT-OPTION TEST • XQ UNREF'D OPTIONS • XUPR-ROUTINE- |
| | | | | TOOLS XTSUMBLD-CHECK XTV MENU XPD MAIN (SYNONYM: KIDS) |
| | | | | XUROUTINES |
| XUPROGMODE | Programmer mode | Run Routine | Routine: PRGMODE^%ZOS V | This option drops the programmer into programmer direct mode. This option is locked with the XUPROGMODE security key. |
| XUPROTOCOL EDIT | Edit a Protocol | Edit | Entry Action: S DLAYGO=101 Exit Action: | This option creates or edits a protocol. |

| Option Name | Option Text | Туре | Routine / Action / RPC / Other (Based on Type) | Description |
|----------------------------------|-------------------------------------|----------------|--|--|
| | | | K DLAYGO I \$D(NAME) S XQORM=\$O(^ORD(10 1,"B",NAME,0))_" ;ORD(101," D XREF^XQORM K XQORM,NAME | |
| XUPRROU | List Routines | Run Routine | Routine: %ZTPP | This option uses the %ZTPP routine to print a listing of the routines. |
| XUPS ASSESSMENT DETAIL | XUPS ASSESSMEN T DETAIL | Run Routine | Routine: DETAIL^XUPSCLR | List NEW PERSON file (#200) entries that have missing DOB, SSN, or SEX, and NEW PERSON file (#200) statistics. |
| XUPS ASSESSMENT STATS | XUPS ASSESSMEN T STATS | Run Routine | Routine: STATS^XUPSCLR | List NEW PERSON file (#200) statistics for the cleanup. |
| XUPS NPF CLEANUP MAIN MENU | NPF cleanup main menu | Menu | | This is the main menu for the NEW PERSON file (#200) cleanup. It includes the following options (listed in display order): |
| | | | | XUPS ASSESSMENT STATS (SYNONYM: STA; DISPLAY ORDER: 1) |
| | | | | XUPS ASSESSMENT DETAIL (SYNONYM: DET; DISPLAY ORDER: 2) |
| | | | | XUPS PREUPDATE NPF REPORTS (SYNONYM: PRE; DISPLAY ORDER: 3) |
| | | | | XUPS UPDATE NEW PERSON FILE (SYNONYM: UPD; DISPLAY ORDER: 4) |
| XUPS PREUPDATE NPF REPORTS | XUPS PREUPDATE NPF REPORTS | Run Routine | Routine: EN^XUPSPAID Entry Action: S XUPSACT="PRINT" Exit Action: K XUPSACT | This option reports on all of the NEW PERSON file (#200) entries whose Name, DOB, and\or Sex is different from their corresponding PAID EMPLOYEE file entries, as well as the NEW PERSON file (#200) entries that will |

| Option Name | Option Text | Туре | Routine / Action / RPC / Other (Based on Type) | Description |
|-----------------------------------|--|--------------------------------|--|---|
| | | | | be updated. |
| XUPS UPDATE NEW PERSON FILE | XUPS UPDATE NEW PERSON FILE DATA | Run Routine | Routine: EN^XUPSPAID Entry Action: S XUPSACT="UPDATE" | This option updates NEW PERSON file (#200) entries with data from the PAID EMPLOYEE file. |
| XUPS VISTALINK | XUPS VISTALINK | Broker (Client / Server) | RPC: XUPS PERSONQUERY | This option is an RPC Broker Client / Server option. |
| XURELOG | Restart Session | Action | Entry Action: S:'\$D(XQCH) XQCH="REST" G:\$L(XQCH)>2 REST^XQ12 S XQUR="REST" G X PRMP^XQ12 | This option returns a user to the signon logic, so that a session can be restarted without dropping a telecommunication line. |
| XURESJOB | Kill off a users' job | Action | Entry Action: W: '\$D(^\$ZOSF("RE SJOB")) !,*7,"NOT AVAILABLE" X:\$D(^("RESJOB")) ^("RESJOB") Exit Action: D ^XUTMRJD ; call TaskMan utility to adjust the list of running tasks | This option uses the MUMPS vendor's exit forcing utility to allow the system manager to forcibly exit MUMPS jobs. An exit action on this option allows the system manager to adjust TaskMan's list of running tasks if some of the processes forcibly exited were tasks. This option is locked with the XUMGR security key. |
| XUROUTINE IN | Input routines | Action | Entry Action: N % S %=\$G(^%ZOSF("OS")) D @\$S(%["OpenM":"^ %RI",%["DTM":"^% rload",%["GT.M": "^%RI",1:"^%RR") | Loads routines from an external device, like a host file. CAUTION: Do not use this option if you are not sure how to run it! |
| XUROUTINE OUT | Output routines | Action | Entry Action: N % S %=\$G(^%ZOSF("OS")) D @\$\$(%["GT.M":"^Z RO", %["OpenM":"^ %RO", %["DTM":"^% | This routine outputs routines to an external device, such as a host file. |

| Option Name | Option Text | Туре | Routine / Action / RPC / Other (Based on Type) | Description |
|--------------------------------------|---|--------------------------------|--|--|
| | | | rsave",1:"^%RS") | |
| XUROUTINES | Routine Management Menu | Menu | | This menu contains various Kernel options relating to the management of routines on the system. It includes the following options: |
| | | | | • XTMOVE |
| | | | | XTRDEL |
| | | | | XTMOVE-IN |
| | | | | • XUPRROU |
| | | | | XU FIRST LINE PRINT |
| XUS KAAJEE PROXY LOGON | KAAJEE PROXY BROKER CONTEXT | Broker (Client/ Server) | RPC: XUS KAAJEE GET USER VIA PROXY | This is the KAAJEE Application User Broker Context option. |
| XUS KAAJEE WEB LOGON | KAAJEE BROKER CONTEXT | Broker (Client / Server) | RPCs: • XUS KAAJEE GET USER INFO | This option is an RPC Broker Client / Server option. |
| | | | XUS KAAJEE LOGOUT | |
| | | | XUS ALLKEYS | |
| | | | XUS KAAJEE GET CCOW TOKEN | |
| XUS NPI CBO | List of NPI | Run | Routine: | This option lists providers |
| LIST | data for CBO | Routine | CBOLIST^XUSNPI ED | related to the NPI rollout. This list is sent to the CBO on a monthly basis for tracking status of the roll out. |
| XUS NPI ENTER NPI FOR PROVIDER | Add/Edit NPI values for Providers | Run Routine | Routine: CLEREDIT^XUSNP IED | This option is intended for support staff to be able to enter data related to an NPI value for providers. |
| XUS NPI EXEMPT PROVIDER | Mark/Unmark Provider Exempt from requiring an NPI | Run Routine | Routine: CLERXMPT^XUSN PIED | This option is used by support staff to indicate that a provider who has a Person Class entry relating to a taxonomy value that would normally require and NPI value, as not needing |

| Ontion Name | Ontion Tout | Toma | Routine / Action / RPC / Other | Description |
|-----------------------------------|---------------------------------------|--------------------------------|-----------------------------------|---|
| Option Name | Option Text | Туре | (Based on Type) | Description one (e.g., if the provider were doing administrative work full time). |
| XUS NPI EXTRACT | XUS NPI EXTRACT REPORT | Run Routine | Routine: TASKMAN^XUSNP IX1 | This option compiles the NPI Extract file and emails it to XXX@Q-NPS.VA.GOV |
| XUS NPI LOCAL REPORTS | Print Local NPI Reports | Run Routine | Routine: PRINTOPT^XUSN PIED | This option generates reports for the local facility on those who are expected to have NPI values entered. |
| XUS NPI MENU | NPI (National Provider ID) Menu | Menu | | This menu provides the ability to enter data for a provider related to the National Provider ID. It includes the following options: |
| | | | | XUS NPI ENTER NPI FOR PROVIDER |
| | | | | XUS NPI EXEMPT PROVIDER |
| | | | | XUS NPI LOCAL REPORTS |
| | | | | This option is locked with the XUSNPIMTL security key. |
| XUS NPI PROVIDER SELF ENTRY | PROVIDER NPI SELF ENTRY | Run Routine | Routine: USEREDIT^XUSN PIED | This option provides the ability for a provider to enter his/her own NPI value and effective date. It is intended to be attached to the XU COMMON menu and checks for whether the user selecting it has the need to enter an NPI value. |
| XUS NPI SIGNON CHECK | NPI Signon Check | Action | Entry Action: D SIGNON^XUSNPIED | This option checks a user's signon to see whether the user needs to enter an NPI value. If so, a message is displayed to the user. |
| XUS SIGNON | Kernel sign-on context | Broker (Client / Server) | RPCs: • XUS SIGNON SETUP | This option is an RPC Broker Client / Server option. |

| Option Name | Option Text | Туре | Routine / Action / RPC / Other (Based on Type) | Description |
|-------------------------------------|--|----------------|--|--|
| | | | XUS AV CODE XUS INTRO MSG XUS CVC XUS AV HELP XUS DIVISION SET XUS GET USER INFO XUS DIVISION GET XWB GET BROKER INFO XUS GET TOKEN XUS CCOW VAULT PARAM XUS GET | |
| XUSAP PROXY LIST | Proxy User List | Print | CCOW TOKEN | This option runs a VA FileMan (FM) print to show any users that have a USER CLASS of APPLICATION PROXY or CONNECTOR PROXY. |
| XUSAZONK | Purge of the %ZUA global. | Run Routine | Routine: PURG^ZUA[MGR] Entry Action: S XUSLNT=1 Exit Action: K XUSLNT | This option purges the FAILED ACCESS ATTEMPTS and PROGRAMMER MODE ACCESS logs of all entries older than 30 days. |
| XUSC LIST | Print Sign-on Log | Print | | This option prints the SIGN-ON LOG. |
| XUSCZONK | Purge Sign-On log | Run Routine | Routine: SCPURG^XUSPU RGE | This option purges the SIGN-ON LOG. All entries older than 30 days are removed permanently from the file. |
| XUSEC ISO ACTIVE USER EXTRACT | Special Active User Excel output | Print | | This option produces a special Microsoft® Excel formatted output. |

| Option Name | Option Text | Туре | Routine / Action / RPC / Other (Based on Type) | Description |
|--------------------------------------|--|----------------|--|--|
| XUSEC ISO Q TERMINATION REPORT | Queueable ISO Terminated User Report | Print | | This is a queueable version of the ISO's termination date report. The report dates are from the current date minus eight (8) days to the current date minus one (1) day. |
| XUSEC ISO TERMINATION REPORT | ISO's Terminated User Report | Run Routine | Routine: EP1^XUSECAD | This is the interactive option for the ISOs, where the user can select beginning and ending dates. |
| XUSEC UP ARROW TERM REPORT | Up Arrow Delimited Termination Report | Run Routine | Routine: EP1^XUSECAD Entry Action: S XUSECU=" | This option produces a report that is a caret (^; a.k.a. Up-Arrow) delimited termination report that can be used as a spread sheet. It is suggested that the report be sent to an HFS device. If the screen is used, it will require a 132-column width. |
| XUSEC ISO ACTIVE USER EXTRACT | Special Active User Excel Output | Print | | (Released with XU*8.0*424) This option is used by the Information Security Officer (ISO) to extract information to Microsoft® Excel for the 2008 SMART Database. This option was requested by OCIS. |
| XUSER | User Management | Menu | | This menu is used to add, change, and delete users from the NEW PERSON file (#200), as well as clear devices for signon purposes. It includes the following options: |
| | | | | XUSERNEW (DISPLAY ORDER: 5) XUSEREDIT (DISPLAY ORDER: 15) |
| | | | | XUSERREACT (DISPLAY ORDER: 25) |

| | | _ | Routine / Action / RPC / Other | |
|---------------|-------------|---------|-----------------------------------|--|
| Option Name | Option Text | Туре | (Based on Type) | Description |
| | | | | XUSERDEACT (DISPLAY ORDER: 20) XUTESTUSER |
| | | | | (DISPLAY ORDER: 40) |
| | | | | XUSERINQ (DISPLAY ORDER: 35) |
| | | | | XUFILEACCESS (DISPLAY ORDER: 45) |
| | | | | XUSESIG CLEAR (DISPLAY ORDER: 60) |
| | | | | XUSERBLK (DISPLAY ORDER: 10) |
| | | | | XUSESIG BLOCK |
| | | | | XUSERREPRINT |
| | | | | XUSER FILE MGR |
| | | | | XU-PERSON CLASS EDIT |
| | | | | XU-CLINICAL TRAINEE MENU |
| | | | | XUOPTWHO (SYNONYM: WHO) |
| | | | | XU-INACTIVE PERSON CLASS USERS |
| XUSER DIV CHG | Change my | Run | Routine: | This option changes the |
| | Division | Routine | DIVCHG^XUSER1 | division to which you are currently assigned. It performs the same function as entering your current division at the "Select DIVISION: default division //" signon prompt. |
| | | | | If you only have one division to select from, XUSER DIV CHG shows you your current division and indicates that you cannot change it. |

| | | | Routine / Action / | |
|------------------------|-------------------------|----------------|--------------------------|--|
| Ontion Name | Oution Tout | T | RPC / Other | Description |
| Option Name | Option Text | Туре | (Based on Type) | Description |
| XUSER FILE MGR | Manage User File | Menu | | This menu manages the NEW PERSON file (#200). It includes the following options: |
| | | | | XUSERPURGEATT |
| | | | | XUSERAOLD |
| | | | | XUSER KEY RE- INDEX |
| XUSER KEY RE- INDEX | Reindex the users key's | Run Routine | Routine: IXKEY^XUSMGR | This option re-indexes the NEW PERSON file (#200) KEY subfield. |
| XUSER PC BUILD | User PC build Print | Print | | This option prints a list of users that hold the PROVIDER security key. It displays the user NAME and (DSS or Rx) PROVIDER TYPE and PROVIDER CLASS fields. |
| XUSER PC BUILD EDIT | User PC build Edit | Edit | | This option allows the Rapid data entry (R/S) of the person class data. |
| XUSER SEC OFCR | User Security Menu | Menu | | This menu contains options that allow the user to review users on the system. It includes the following options (listed in display order): |
| | | | | XUSERINQ (1) |
| | | | | XUSERLIST (2) |
| | | | | XUUSERSTATUS (3) |
| | | | | XU FINDUSER (4) |
| | | | | XUTESTUSER (5) |
| | | | | XQLISTKEY (6) |
| | | | | XQOPACCESS (7) |
| | | | | XUUSEROPT (8) |
| | | | | XUSERDEACT (9) |
| | | | | XUSERREACT (10) |
| | | | | XUSEC ISO TERMINATION REPORT (11) |
| | | | | XUSEC UP ARROW |

| Option Name | Option Text | Туре | Routine / Action / RPC / Other (Based on Type) | Description |
|---------------------|---|----------------|--|---|
| | | | | TERM REPORT (12) |
| XUSER-CLEAR- ALL | Clear all users at startup | Run Routine | Routine: XUS6 | This option is to be setup in the SPECIAL QUEUING to run whenever TaskMan starts up. It goes through and clears all users signed-on from the multiple signon restriction. |
| XUSERAOLD | Purge Log of Old Access and Verify Codes | Run Routine | Routine: AOLD^XUSPURGE | This option purges all inactive Access and Verify codes that are more than 270 to 400 days old. This allows for the recycling of codes after a minimum of 3 changes. |
| XUSERBLK | Grant Access by Profile | Run Routine | Routine: XUSERBLK | This option adds or edits one or more users according to an existing user profile. The complete profile of the actual or dummy user, menus, and security keys included, is copied to the other users. For new users, security forms are generated. (Use the Help Processor menu to edit the XUSER COMPUTER ACCOUNT help frame containing the text of the forms.) To route forms, be sure that the user profile has a service/section and that the corresponding entry in the SERVICE/SECTION file has a Coordinator. This option is locked with the XUMGR and XUADD security keys and is restricted for use by systems management staff. |
| XUSERCLR | Clear Terminal | Run Routine | Routine: X6^XUSMGR | This option clears a terminal that has been locked up due to too many errors during signon. |
| XUSERDEACT | Deactivate a User | Run Routine | Routine: XUSTERM | As of a specified TERMINATION DATE, user will not be allowed to sign on to the computer. |

| | | | Routine / Action / | |
|---------------|------------------------------------|----------------|---|--|
| Option Name | Option Text | Туре | RPC / Other (Based on Type) | Description |
| XUSEREDIT | Edit an Existing User | Action | Entry Action: S DIC="^VA(200,",D IC(0)="AEMQ",DIC ("S")="I \$S(\$P(^(0),U,11)'< DT,1:1)" D ^DIC K DIC Q:Y=-1 S DA=+Y,DR="[XUEXI STING USER]",DIE="^VA(200," D XUDIE^XUS5 K D0,DA,DIE,DR | This option edits a user's characteristics. Users that have been terminated cannot be edited. |
| XUSEREDITSELF | Edit User Characteristic s | Run Routine | Routine: EUC^XUS5 | This option edits certain user attributes as defined by the KERNEL SYSTEM PARAMETERS file (#8989.3). At most, the user can edit their own VERIFY CODE, AUTO-MENU, TYPE-AHEAD, and NICKNAME. This can vary at your site. A user can also edit the SUBTYPE of their device. |
| XUSERINQ | User Inquiry | Inquire | Routine: USERINQ^XUSMG R | This option displays various user attributes. If the user is currently signed on, it displays the job and device numbers, the signon time, and what option is being executed. Otherwise, it displays the last signon time. It also displays which security keys are held by this user. |
| XUSERINT | Introductory text edit | Action | Entry Action: W !!, "Enter introductory text to be displayed at each logon",!! S DIE="^XTV(8989.3,",DA=1,DR=240 D ^DIE | This option edits the introductory text that is displayed each time the user signs on. |
| XUSERLIST | List users | Print | | This message lists users known to the system. |
| XUSERNEW | Add a New User to the System | Run Routine | Routine: XUSERNEW | This option adds a new user to the system. |

| Option Name | Option Text | Туре | Routine / Action / RPC / Other (Based on Type) | Description |
|-------------------|--|----------------|--|---|
| XUSERPOST | Post sign-in Text Edit | Action | Entry Action: W !!, "Enter Post Logon Text to be displayed after each logon.",!! S DIE="^XTV(8989.3 ,", DA=1, DR=245 D ^DIE | This option displays the logon text after a user signs onto the system. |
| XUSERPURGEA TT | Purge Inactive Users' Attributes | Run Routine | Routine: XUSTERM1 | This utility cleans up files. It removes all mailboxes and messages, mail groups, and security keys for users who have been terminated. If any of these users still retain Access codes, these will be deleted. |
| XUSERREACT | Reactivate a User | Run Routine | Routine: REACT^XUSERNE W | This option reactivates a user who has a TERMINATION DATE. You are asked to enter their ACCESS CODE. If you give him/her an Access code (or if he/she still has one), their TERMINATION DATE is removed. |
| XUSERREL | Release user | Run Routine | Routine: X8^XUSMGR | This option clears the record that a user is signed on to another terminal. It may seem that a user is signed on when there is an abnormal exit, such as an error or entry into Programmer Mode. |
| XUSERREPRINT | Reprint Access agreement letter | Run Routine | Routine: REPRINT^XUSER NEW | This option allows a site manager to reprint the computer access agreement letter. It will not reprint the Access code on the letter. |
| XUSERTOOLS | User's Toolbox | Menu | | This menu provides several different utilities designed for the average user. It includes the following options: XQTUSER XU-SPL-MENU |

| | | | Bouting / Action / | |
|---------------|---------------------------------------|----------------|--|--|
| | | | Routine / Action / RPC / Other | |
| Option Name | Option Text | Туре | (Based on Type) | Description |
| | | | | XUSEREDITSELF |
| | | | | XUUSERDISP |
| | | | | XUUSERHELP |
| | | | | XUSESIG |
| | | | | XUTM USER |
| | | | | XUSER DIV CHG |
| XUSERVDISP | Server audit display | Print | | This option displays the server-type option audit data. |
| XUSERWHERE | Where am I? | Action | Entry Action: | This option shows a user |
| | | | D GETENV^%ZOSV W !!,"UCI: ",\$P(Y,U)," VOLUME SET: ",\$P(Y,U,2) W | their environment. Changed from showing IO("ZIO") to IO("IP"). |
| | | | :\$P(Y,U,3)]"" " NODE: ",\$P(Y,U,3) W !," DEVICE: ",\$I,\$S(\$D(IO("I P")):" ("_IO(" | |
| \(\(\) | | _ | IP")_")",1:"") | |
| XUSESIG | Electronic Signature code Edit | Run Routine | Routine: XUSESIG | This option edits a user's INITIALS, SIGNATURE BLOCK TITLE, ELECTRONIC SIGNATURE CODE, and OFFICE PHONE. |
| XUSESIG BLOCK | Electronic Signature Block Edit | Edit | | This option gives access to the Signature Block of the Electronic Signature. This is automatically set by a cross-reference of the NAME field. If it is changed with this option, it <i>must</i> contain the last name from the NAME field is changed this field will be changed and may need to be re-edited. |
| XUSESIG CLEAR | Clear Electronic signature code | Run Routine | Routine: CLEAR^XUSESIG | This option allows the site manager to clear (delete) a user's electronic signature code, so they may enter a new one. |
| XUSFACHK | Check Failed | Run | Routine: | This option runs the Failed |

| Option Name | Option Text | Туре | Routine / Action / RPC / Other (Based on Type) | Description |
|-------------|--------------------------|---------|--|--|
| | Access Log | Routine | FAILED^XUSFACH | Access Check routine "XUSFACHK". |
| | | | | It looks to see if there have been a large number of failed access attempts, since the routine was last run. If it finds that the number of failed access attempts is greater than the limit in the FAILED ATTEMPTS LIMIT - IRM field in the KERNEL SYSTEM PARAMETERS file (#8989.3) during normal business hours (8:00 a.m. to 4:30 p.m.) it sends a message to the mail group stored in the IRM MAIL GROUP field or the limit set in the FAILED ATTEMPTS LIMIT – AOD field in the KERNEL SYSTEM PARAMETERS file (#8989.3) after hours, it sends a message to the mail group in the AFTER HOURS MAIL GROUP. |
| XUSITEMGR | Operations Management | Menu | | This menu contains options of use to the site manager, such as options for managing Kernel site parameters, sign-on log, introductory text, etc. It includes the following options: |
| | | | | XUSERINT (DISPLAY ORDER: 5) |
| | | | | XUSTATUS (DISPLAY ORDER: 1) |
| | | | | XUSTAT (DISPLAY ORDER: 6) |
| | | | | XQ XUTL \$J NODES |
| | | | | XQAB MENU |
| | | | | XUOPTUSER |
| | | | | XUKERNEL |
| | | | | XQALERT DELETE OLD |

| | | | Douting / Action / | |
|-------------|---|--------|---|---|
| | | | Routine / Action / RPC / Other | |
| Option Name | Option Text | Туре | (Based on Type) | Description |
| | | | | XUSERPOST |
| | | | | XQALERT MGR |
| | | | | XWB MENU |
| | | | | XOBU SITE SETUP MENU |
| XUSITEPARM | Enter/Edit Kernel Site Parameters | Action | Entry Action: W !!, "Note: the TaskMan site parameters have been moved out of this file.",!,"Use the Edit TaskMan Parameters option to edit those values.",! S DA=1, DR="[XUSITE PARM]", DIE=8989. 3 D XUDIE^XUS5 Exit Action: K DA, DIE, DR | This option edits the KERNEL SYSTEM PARAMETERS file (#8989.3). It contains fields for default system values, lifetime of Verify code, auto-generation of Access codes, and name of user-characteristic edit template. |
| XUSPY | Information Security Officer Menu | Menu | Entry Action: D ^ASTR2 | This menu is for the person serving as the Information Security Officer (ISO). It includes the following options: XUSER SEC OFCR (DISPLAY ORDER: 1) XUFILEACCESS SEC OFCR (DISPLAY ORDER: 2) XU SEC OFCR (DISPLAY ORDER: 3) XUAUDIT MAINT (DISPLAY ORDER: 4) XUMNACCESS (DISPLAY ORDER: 5) DG SECURITY OFFICER MENU (DISPLAY ORDER: 6) XUSEC ISO ACTIVE USER EXTRACT 452 SECURITY LOG |
| | | | | 452 SECURITY LOG BY USER |

| Ontion Name | Ontion Toyt | Type | Routine / Action / RPC / Other | Description |
|-----------------------|--------------------------------------|------------------------------|---|---|
| Option Name | Option Text | Туре | (Based on Type) | Description (SYNIONIVM: SL2) |
| VI ICCDIZI CDI | PKI CRL | Dive | Doubles | (SYNONYM: SL3) |
| XUSSPKI CRL UPLOAD | Upload | Run Routine | Routine: CRLUP^XUSSPKI | This option should be scheduled to run every hour to send any new URL for the CRLs to be collected by the PKI verification server. |
| XUSSPKI EDIT | Kernel PKI Parameter Edit | Action | Entry Action: N DA, DR, DDSFILE S DA=1, DR="[XUSSPK I]", DDSFILE=8989 .3 D ^DDS | This option runs the XUSSPKI form to edit the PKI server IP address. |
| XUSSPKI UPN SET | ePCS Set SAN from PIV Card | Broker (Client/ Server | RPCs: • XUS PKI GET UPN • XUS PKI SET UPN | Released with Kernel Patch XU*8.0*580, this is a Broker-type context option that sets the SUBJECT ALTERNATIVE NAME field (#501.2; a.k.a. SAN field or USER PRINCIPLE NAME) in the NEW PERSON file (#200) from the Personal Identification Verification (PIV) Smart Card. This is used with the DEA ePCS electronic signature (e-sig) to be sure the correct certificate is selected from the PIV card. NOTE: This option only needs to be run once for a user at a site. |
| XUSTAT | CPU/Service/ User/Device Stats | Run Routine | XUSTAT | This option gives you a system utilization report for CPUs, Services, or users. |
| XUSTATUS | System Status | Action | Entry Action: W @IOF N DUZ, DT, DTIME X:\$D(^%ZOSF("SS"))#2 ^("SS") D HOME^%ZIS | This option uses an operating system utility to show all current jobs signed onto the computer. |
| XUTERM | Terminal Type Edit | Edit | | This option edits the TERMINAL TYPE file (#3.2). |

| Ontion Name | Ontion Toyt | Type | Routine / Action / RPC / Other | Description |
|-------------|----------------------|----------------|---|--|
| Option Name | Option Text | Туре | (Based on Type) | Description |
| XUTESTUSER | Switch Identities | Run Routine | Routine: TESTM^XUS91 | This option simulates signing on as another user, and thus, tests out a user's menus. It assigns all security keys, but will not allow for the execution of any options. |
| XUTIME | Time | Action | Entry Action: W !!,\$\$HTE^XLFDT(\$ H,"P") | This command displays the time and date. |
| XUTIO | Device Management | Menu | | This menu maintains the DEVICE file (#3.5), which defines the characteristics of each device attached to the computer. It includes the following options: |
| | | | | XUTERM (DISPLAY ORDER: 3) |
| | | | | XUDEV (DISPLAY ORDER: 2) |
| | | | | XUOUT (DISPLAY ORDER: 10) |
| | | | | XUDISPLAY (DISPLAY ORDER: 5) |
| | | | | XUCHANGE (DISPLAY ORDER: 1) |
| | | | | XULIST (DISPLAY ORDER: 6) |
| | | | | XUTTEST (DISPLAY ORDER: 9) |
| | | | | XUTLOOPBACK (DISPLAY ORDER: 8) |
| | | | | XUSERCLR (DISPLAY ORDER: 7) |
| | | | | XU DA EDIT |
| | | | | XUDEVEDIT |
| | | | | XUDEV LINEPORT ADDR CURRENT |
| | | | | XUDEV LINEPORT ADDR EDIT |
| | | | | XUDEV LINEPORT |

| Option Name | Option Text | Туре | Routine / Action / RPC / Other (Based on Type) | Description |
|-----------------------------------|--|----------------|---|---|
| | | | | ADDR RPTXUDEV RES-ONEXUDEV RES-CLEAR |
| XUTLOOPBACK | Loopback Test of Device Port | Action | Entry Action: D ^%ZIS Q:POP X ^%ZOSF("EOFF"),^ %ZOSF("TYPE- AHEAD"),"F I=65:1:90 U IO W *I R *X:1 U IO(0) W:X>32 \$C(X)" X ^%ZOSF("EON"),^% ZIS("C") | This option tests a terminal line with the use of a loopback connection on the line. A loopback connector just ties pins 2, 3 together. |
| XUTM BACKGROUND PRINT | Print Options that are Scheduled to run | Print | | This option prints a list of options from the OPTION SCHEDULING file (#19.2) that have data in one of the background task fields: • QUEUED TO RUN AT WHAT TIME • DEVICE FOR QUEUED JOB OUTPUT • RESCHEDULING FREQUENCY • SPECIAL QUEUEING |
| XUTM BACKGROUND RECOMMENDED | Print Options Recommende d for Queueing | Print | | This option prints a list of options that have been recommended by the developers for background queueing. |
| XUTM BVPAIR | Site Parameters Edit | Edit | | This option allows the system manager to edit the TASKMAN SITE PARAMETERS file (#14.7). |
| XUTM CHECK ENV | Check Taskman's Environment | Run Routine | Routine: ZTMCHK | This option checks TaskMan's environment to make sure that links and global nodes required by TaskMan are present. These checks are the same checks that TaskMan performs every time it is started or restarted. |

| | | | Routine / Action / | |
|-------------|----------------------|----------------|--------------------------------|---|
| Option Name | Option Text | Type | RPC / Other (Based on Type) | Description |
| • | - | Туре | | · |
| XUTM CLEAN | Clean Task File | Run Routine | Routine: OPTION^XUTMK | This option cleans out the Task Log for the site manager, removing all entries for tasks that have completed, have been rejected, or have failed with an error. The site manager is asked to specify how old such entries can be before they should be deleted. It then deletes them from ^%ZTSK for all inactive tasks that are older than that. NOTE: This option is not queueable; though, it does create a tasked job to do the actual |
| | | | | deletion. ZTMQCLEAN is the queueable version of this option. |
| XUTM DEL | Delete Tasks | Run Routine | Routine: XUTMD | This option allows users to dequeue their own tasks and delete them from the Task Log. Users can delete either a single task or a range of tasks. Holders of the ZTMQ security key selecting this option can delete any tasks. |
| XUTM DQ | Dequeue Tasks | Run Routine | Routine: XUTMDQ | This option allows users to dequeue their own tasks. Holders of the ZTMQ security key selecting this option can dequeue any tasks. |
| XUTM ERROR | Taskman Error Log | Menu | | This menu contains options to help the site manager manage TaskMan's log of errors. It includes the following options: • XUTM ERROR SHOW (1) |

| Option Name | Option Text | Туре | Routine / Action / RPC / Other (Based on Type) | Description |
|----------------------------------|--|----------------|--|---|
| | | | | XUTM ERROR LOG CLEAN RANGE (2) |
| | | | | XUTM ERROR PURGE TYPE (3) |
| | | | | XUTM ERROR DELETE (4) |
| | | | | XUTM ERROR SCREEN LIST (5) |
| | | | | XUTM ERROR SCREEN ADD (6) |
| | | | | XUTM ERROR SCREEN EDIT (7) |
| | | | | XUTM ERROR SCREEN REMOVE (8) |
| XUTM ERROR DELETE | Delete Error Log | Run Routine | Routine: KILL^XUTMKE | This option deletes the Task Error Log. |
| XUTM ERROR LOG CLEAN RANGE | Clean Error Log Over Range Of Dates | Run Routine | Routine: RANGE^XUTMKE | This option allows the site manager to remove from TaskMan's error log all entries that occur on or between two dates. The site manager enters the two dates, first the earlier date and then the later date, and then the option removes the appropriate entries. |
| XUTM ERROR PURGE TYPE | Purge Error Log Of Type Of Error | Run Routine | Routine: TYPE^XUTMKE | This option provides a way to clean TaskMan's log of errors. The site manager can enter a string, and this option then deletes every entry in the log that contains that string. For example, if the site manager enters " <undef>", then every error that contains this string will be deleted. Two other examples are "ZTSK+3^XQ1:4" and "E". The first removes all errors that occurred on the line and command indicated while the second removes all errors whose \$ZE value</undef> |

| | | | Routine / Action / RPC / Other | |
|---------------------------|-----------------------|----------------|-----------------------------------|--|
| Option Name | Option Text | Туре | (Based on Type) | Description |
| | | | | NOTE: This does not edit the system's main error log, only TaskMan's Error Log in the ^%ZTSCH global. |
| XUTM ERROR SCREEN ADD | Add Error Screens | Run Routine | Routine: SCRAD^XUTMKE2 | This option adds more error screens. An error screen is a string of characters that TaskMan compares to the \$ZE value of every error it traps. TaskMan only logs those trapped errors whose \$ZE values do not contain an error screen as a substring. The system manager can choose to have the screen count the number of errors it screens out. |
| XUTM ERROR SCREEN EDIT | Edit Error Screens | Run Routine | Routine: SCRED^XUTMKE2 | This option edits error screens. This involves deciding whether or not each edited screen should count the errors that occur while the screen is in place, and whether to reset counters for screens that have already counted some screened errors. The screens themselves are just strings of characters that TaskMan compares against the \$ZE values of all errors it traps. Those errors whose \$ZE values do not contain any screens as substrings are logged, but those that do are not logged. |
| XUTM ERROR SCREEN LIST | List Error Screens | Run Routine | Routine: SCLIST^XUTMKE1 | This option displays the error screens that are currently in place. An error screen is a string of characters. Any error that TaskMan logs is checked against the list of error screens. If an error occurs |

| Option Name | Option Text | Туре | Routine / Action / RPC / Other (Based on Type) | Description |
|--------------------------------|-------------------------|----------------|---|---|
| | | | | whose \$ZE string contains a screen as a substring, then that error is not logged. Some error screens count the number of errors that they prevent from being logged. |
| XUTM ERROR SCREEN REMOVE | Remove Error Screens | Run Routine | Routine: SCREM^XUTMKE1 | This option removes error screens. Error screens provide the system manager with a way to prevent certain errors from being logged. TaskMan traps every error |
| | | | | caused by its own code or by the code of the tasks it runs, but the only errors logged in the system error log and in TaskMan's error log are those errors whose \$ZE values do not contain an error screen as a substring. The system manager can decide whether to count the number of errors screened out. |
| XUTM ERROR SHOW | Show Error Log | Run Routine | Routine: LIST^XUTMKE | This option displays a simple list of the errors recorded by TaskMan. |
| XUTM INQ | List Tasks | Run Routine | Routine: XUTMQ | This option lists either all tasks currently queued or else all tasks listed in the Task Log. |
| XUTM MGR | Taskman Management | Menu | Entry Action: W:'\$\$TM^%ZTLOAD *7,!!,"WARNING - TASK MANAGER DOESN'T SEEM TO | This menu is for site managers. It allows the manipulation of TaskMan. It includes the following options: |
| | | | BE RUNNING!!!!",!!, *7 | XUTM SCHEDULE (DISPLAY ORDER: 1) |
| | | | | XUTM BACKGROUND PRINT (DISPLAY ORDER: 7) |
| | | | | XUTM DEL (DISPLAY ORDER: 6) |
| | | | | XUTM REQ (DISPLAY |

| | | | _ ,, ,, ,, | |
|---------------------------|---------------------------------|----------------|-----------------------------------|--|
| | | | Routine / Action / RPC / Other | |
| Option Name | Option Text | Туре | (Based on Type) | Description |
| | | | | ORDER: 5) |
| | | | | XUTM DQ (DISPLAY ORDER: 4) |
| | | | | XUTM UTIL (DISPLAY ORDER: 2) |
| | | | | XU OPTION QUEUE (DISPLAY ORDER: 2) |
| | | | | XUTM INQ (DISPLAY ORDER: 3) |
| | | | | XUTM BACKGROUND RECOMMENDED |
| | | | | XUTM TL CLEAN |
| XUTM PARAMETER EDIT | Edit Taskman Parameters | Menu | | This menu contains the options that edit the TaskMan parameter files. It includes the following options: |
| | | | | XUTM BVPAIR |
| | | | | XUTM UCI |
| | | | | XUTM VOLUME |
| XUTM PROBLEM CLEAR | Problem Device Clear | Run Routine | Routine: CLEAR^XUTMKA | This option clears the Problem Device global. |
| XUTM PROBLEM DEVICES | Problem Device report. | Run Routine | Routine: EN1^XUTMKA | This option will run the XUTMKA routine to produce a list of devices that TaskMan is having problems opening. At the end of the report the Problem Device list is cleared. |
| XUTM QCLEAN | Queuable Task Log Cleanup | Run Routine | Routine: XUTMK | This option is equivalent to ZTMCLEAN except that this option can be scheduled through the ZTMSCHEDULE option to run periodically. This option only keeps completed entries from the last seven days, unless overridden by the DAYS TO KEEP OLD TASKS field in the VOLUME SET file, as well as all queued entries. |

| Option Name | Option Text | Туре | Routine / Action / RPC / Other (Based on Type) | Description |
|-----------------------------|---|----------------|---|---|
| XUTM QPROBLEM DEVICES | Queuable Problem Device report | Run Routine | Routines: TASK^XUTMKA | This option is for the queueable version of XUTM PROBLEM DEVICES option. At the end of the report the Problem Device list is cleared. |
| XUTM REPNT | Repoint waiting tasks to a new port/device | Run Routine | Routine: REPNT^XUTMRP | This option allows the site staff to take all tasks waiting for a given port/LTA device and reschedule them to some new device and/or to a new time. This is useful when a port stops working and the tasks backed up waiting for it can be sent to another device until it is fixed. |
| XUTM REQ | Requeue Tasks | Run Routine | Routine: XUTMR | This option requeues a user's own tasks. Users can modify the device that the task is to be run on and also the time that the task is to be run. Holders of the ZTMQ security key selecting this option can requeue any tasks, and can also modify |
| XUTM RESTART | Restart Task Manager | Run Routine | Out Of Order Message: Not used in RDP environment Routine: RESTART^ZTMB | the task's priority and partition size. This option re-starts TaskMan, if it has failed. |
| XUTM RP | Change tasks device | Run Routine | Routine: XUTMRP | This option allows site staff to indicate a replacement device and to then repoint and waiting and future tasks to the new device. This is useful when a site renames devices or device becomes dedicated to a special task. This option can also go through the OPTION SCHEDULING |

| Option Name | Option Text | Туре | Routine / Action / RPC / Other (Based on Type) | Description |
|------------------|--------------------------------------|----------------|--|--|
| | | | | file (#19.2) to repoint devices in this file. |
| XUTM RUN | Remove Taskman from WAIT State | Run Routine | Routine: RUN^ZTMKU | This option places TaskMan in a RUN state, in which TaskMan processes tasks normally, within fifteen seconds. |
| XUTM SCHEDULE | Schedule/Uns chedule Options | ScreenMan | | This option edits the background job fields in the OPTION SCHEDULING file (#19.2). The result of this action is to schedule or unschedule Task Manager tasks. |
| XUTM SNAPSHOT | Taskman snapshot | Run Routine | Routine: SNAP^XUTMHR | Schedule this option to grab a snapshot of TaskMan work counts and save them in the TASKMAN SNAPSHOT file (#14.72). When the Task is scheduled, it takes an entry in the TASK PARAMETERS field. This is how many MINUTES to sample for, "," and how many SECONDS to wait between samples. It has a limit of 480 minutes (8 hours) and a minimum of 2 seconds to wait. At these limits it would record 14400 samples. It defaults to 60 minutes with a sample every 60 seconds if the TASK PARAMETERS field is not filled in. |
| XUTM STOP | Stop Task Manager | Run Routine | Routine: STOP^ZTMKU | This option shuts down TaskMan. |
| XUTM SYNC | SYNC flag file control | Run Routine | Routine: XUTMSYNC | This option runs the SYNC flag file control. |
| XUTM TL CLEAN | Cleanup Task List | Run Routine | Routine: ASK^XUTMRJD | This option runs the Cleanup Task List. |
| XUTM UCI | UCI Association Table Edit | Edit | | This option allows the system manager to edit the UCI ASSOCIATION file (#14.6). |

| Option Name | Option Text | Туре | Routine / Action / RPC / Other (Based on Type) | Description |
|-------------|-------------------------------------|----------------|--|--|
| XUTM USER | TaskMan User | Run Routine | Routine: XUTMUSE | This option provides end users with information about their current tasks and with the ability to stop or modify and reschedule those tasks. |
| XUTM UTIL | Taskman Management Utilities | Menu | | This menu contains options to assist in managing TaskMan. It includes the following options: |
| | | | | XUTM WAIT (DISPLAY ORDER: 5) |
| | | | | XUTM RUN (DISPLAY ORDER: 6) |
| | | | | XUTM STOP (DISPLAY ORDER: 7) |
| | | | | XUTM ERROR (DISPLAY ORDER: 8) |
| | | | | XUTM CLEAN (DISPLAY ORDER: 9) |
| | | | | XUTM CHECK ENV (DISPLAY ORDER: 2) |
| | | | | XUTM ZTMON (SYNONYM: MTM) (DISPLAY ORDER: 1) |
| | | | | XUTM PARAMETER EDIT (DISPLAY ORDER: 3) |
| | | | | XUTM SYNC |
| | | | | XUTM RP |
| | | | | XUTM REPNT |
| | | | | XUTM PROBLEM DEVICES |
| | | | | XUTM PROBLEM CLEAR |
| XUTM VOLUME | Volume Set Edit | Edit | | This option allows the system manager to edit the Volume Set file. |
| XUTM WAIT | Place Taskman in a WAIT State | Run Routine | Routine: WAIT^ZTMKU | This option places TaskMan in a WAIT state, in which TaskMan is active but does not process any |

| | | | Routine / Action / | |
|-------------|---|----------------|---|--|
| Option Name | Option Text | Туре | RPC / Other (Based on Type) | Description |
| Option Hame | Option Text | Туре | (Based on Type) | • |
| | | | | tasks, within fifteen seconds. |
| XUTM ZTMON | Monitor | Run | Routine: | This option continually |
| | Taskman | Routine | ZTMON | monitors the status of TaskMan and its queues. |
| XUTTEST | Send Test Pattern to Terminal | Action | Entry Action: D ^%ZIS I 'POP R "HOW MANY LINES? ",X:DTIME U IO S Y=0 X "F X=X:-1 W ! Q:'X F I=1:1:IOM W \$C(I+X#96+32)" X ^%ZIS("C") | This option prints a selected number of nonsense lines on a terminal to test data communications. |
| XUUSERACC | Diagram | Run | Routine: | This option displays all of |
| | Menus | Routine | NORMAL^XQ4 | the options available to a given user, including all of the menus and options, according to the security and primary option. |
| XUUSERACC1 | Menu Diagrams (with Entry/Exit Actions) | Run Routine | Routine: FULL^XQ4 | This option displays all of the options available to a given user, including all of the menus and options, according to the user's security and primary option. The information displayed includes: • Entry Actions |
| | | | | Exit Actions |
| | | | | Prohibited Times |
| | | | | • Locks |
| | | | | Option Names |
| | | | | Synonyms |
| XUUSERACC2 | Abbreviated | Run | Routine: | This option provides an |
| | Menu Diagrams | Routine | ABBREV^XQ4 | abbreviated (Option Names, Menu Text, and Synonyms) display of all the options available to a given user, including all of the menus and options, according to the user's security and primary menu. |
| XUUSERDISP | Display User Characteristic | Run Routine | Routine: | This option displays the user's name, location, and |
| | | | XQUSR | and a marrier recently aria |

| Option Name | Option Text | Туре | Routine / Action / RPC / Other (Based on Type) | Description |
|----------------------|--|----------------|--|---|
| | S | | | characteristics. |
| XUUSERHELP | User Help | Action | Entry Action: S XQH="XQ- USERHELP" D EN^XQH | This option displays basic help information for the user. |
| XUUSEROPT | User Audit Display | Print | | This option display sorts by user then by option. It also prompts for print device to generate a hard copy listing. |
| XUUSERSTATUS | User Status Report | Run Routine | Routine: XUS91 | This option produces a report of the users currently signed onto this CPU and this UCI. It shows the option they are running and when they signed on, as well as their device and job numbers. |
| XUVERSIONEW- HELP | Kernel New Features Help | Action | Entry Action: S XQH="XUDOC NEW FEATURES*" D EN^XQH | This option directs you to a series of help frames describing the new features of Kernel. |
| XUXREF | List Options by Parents and Use | Run Routine | Routine: XQ31 | This option produces a cross-reference listing of all options, showing their parents on the menu tree, detecting bad pointers, and showing which options have no parents. It also shows the uses of the option as a: • Primary menu option |
| | | | | Secondary menu option |
| | | | | Tasked optionCombination of these. |
| XUXREF-2 | Show Users with a Selected primary Menu | Run Routine | Routine: XQ32 | This option generates a listing of those users who have a selected option as their Primary menus option or as a Secondary menu option. It does <i>not</i> show all users who might have access to a particular option. It only looks at Primary (signon) menus and top-level |
| 210 | l | | rnel | July 199 |

| Option Name | Option Text | Туре | Routine / Action / RPC / Other (Based on Type) | Description |
|-----------------------------------|--|-------------------------------|--|--|
| | | | | secondary menu options. |
| XUZUSER | User Management | Menu | Entry Action: W *27,*43,!!!!,?2 0,"USER EDIT MENU",! Exit Action: W *27,*43,!!!!!!!!!!!!!!!!!!!!!!!!!!!!!!!!!!! | This is a basic user management menu. It includes the following options: • XUSERDEACT • XUSERINT • XUSERNEW • XUSERREACT • XUSERREACT |
| XUPS ASSESSMENT DETAIL | XUPS ASSESSMEN T DETAIL | Run Routine | Routine: DETAIL^XUPSCLR | This option lists NEW PERSON file (#200) entries that have missing DOB, SSN, or SEX, and NEW PERSON file (#200) statistics. |
| XUPS ASSESSMENT STATS | XUPS ASSESSMEN T STATS | Run Routine | Routine: STATS^XUPSCLR | This option lists NEW PERSON file (#200) statistics for the cleanup. |
| XUPS PREUPDATE NPF REPORTS | XUPS PREUPDATE NPF REPORTS | Run Routine | Routine: EN^XUPSPAID Entry Action: S XUPSACT="PRINT" Exit Action: K XUPSACT | This option reports on all of the NEW PERSON file (#200) entries whose NAME, DOB, and\or SEX is different from their corresponding PAID EMPLOYEE file entries, as well as the NEW PERSON file (#200) entries that will be updated. |
| XUPS UPDATE NEW PERSON FILE | XUPS UPDATE NEW PERSON FILE DATA | Run Routine | Routine: EN^XUPSPAID Entry Action: S XUPSACT="UPDATE" | This option updates NEW PERSON file (#200) entries with data from the PAID EMPLOYEE file. |
| XUPS VISTALINK | XUPS VISTALINK | Broker (Client/ Server) | RPC: XUPS PERSONQUERY | This is an RPC Broker Client/Server option. |
| XUS NPI EXTRACT REPORT | XUS NPI EXTRACT REPORT | Run Routine | Routine: TASKMAN^XUSNP IX1 | This option compiles the NPI EXTRACT file and emails it to XXX@Q-NPS.VA.GOV |
| XUS PROC CNT CLUP | XUS Process count cleanup | Run Routine | Routine: CLEAR^XUSCNT(0 | This option is only needed for GT.M sites. For a GT.M site it should be scheduled |

| Option Name | Option Text | Туре | Routine / Action / RPC / Other (Based on Type) | Description |
|-------------|-------------|------|--|--|
| | | | | to run between every 1 to 8 hours. This is the Kernel process count cleanup routine. It checks the entries in XUTL("XUSYS",\$J) to see if they are still active and if not remove the entry. |

5.3.2 Toolkit

The following options are distributed with the Kernel Toolkit software " $\mathbf{X}\mathbf{T}$ " namespace; listed alphabetically:

Table 22. Options—Exported Toolkit options

| Option Name | Option Text | Туре | Routine | Description |
|----------------------|-----------------------------|----------------|--|---|
| XT-BLD RTN LIST | Routine Summary List | Run Routine | Routine: BUILD^XTRUTL | This option creates a list of routines in a build with before and after checksums, and second line data. |
| | | | | This list can be used in a cut and paste operation when preparing a patch. |
| XT-KERMIT EDIT | Edit KERMIT holding file | Edit | | This option allows the user to edit their own holding file. |
| | | | | They can change the name, Transfer mode, authorized viewers, and the data. |
| XT-KERMIT MENU | Kermit menu | Menu | Entry Action: D INIT^XTKERM4 Exit Action: D CLEAN^XTKERM4 | This is the top-level menu for Kermit functions. It gives access to the send, receive, and edit options. It includes the following options: |
| | | | | XT-KERMIT RECEIVE (SYNONYM: R) |
| | | | | XT-KERMIT SEND (SYNONYM: S) |
| | | | | XT-KERMIT EDIT (SYNONYM: E) |
| | | | | XT-KERMIT SPOOL DL |
| XT-KERMIT RECEIVE | Receive KERMIT file | Run Routine | Routine: R^XTKERMIT | This option receives a file over the terminal line from a remote system in the KERMIT protocol. |
| XT-KERMIT SEND | Send KERMIT file | Run Routine | Routine: S^XTKERMIT | This option sends a file from the host via the terminal line to a remote system in the KERMIT protocol. |

| Option Name | Option Text | Туре | Routine | Description |
|---------------------------|---------------------------------------|----------------|---|--|
| XT-KERMIT SPOOL DL | Download a Spool file entry | Run Routine | Routine: KERMIT^ZISPL | This option downloads (sends) a spool document from the SPOOL DOCUMENT file (#3.51) to a local PC using the KERMIT protocol. |
| XT-NUMBER BASE CHANGER | Number base changer | Run Routine | Routine: XTBASE | This option runs a number base calculator. It allows input in base 2, 8, 10, 16, and displays the number in all 4 bases. |
| | | | | It is locked with the XUPROGMODE security key. |
| XT-OPTION TEST | Test an option not in your menu | Action | ENTRY ACTION: S DIC=19,DIC(0)="A EMQZ",DIC("A")=" Option entry to test: ",DIC("S")="I \$P(^(0),U)'[""XU PROG""" D ^DIC K DIC I Y>0 S | This option is for in-house testing of options only. It allows the selection of an option from the OPTION file (#19) and then executes it. |
| | | | XQY=+Y, XQUR=\$P(Y ,U,2), XQDIC="U", XQY0=^DIC(19, XQY ,0),^("T")=^XUTL ("XQ",\$J,"T")-1 G M0^XQ | CAUTION: No security checks are performed; therefore, this option should only be given to programmers. |
| XT-PURGE ERRORS | Clean Error Trap | Run Routine | Routine: XTERPUR | This option deletes old errors from the error trap. |
| | | | | This option is locked with the XUPROGMODE security key. |
| XT-ROUTINE COMPARE | Compare two routines | Run Routine | Routine: XTRCMP | This option compares two routines located in the current account and prints a list of differences. It uses the MailMan compare routine to do the work. |
| XT-RTN CS EDT | Old Checksum Edit | Edit | | This option edits the CHECKSUM field in the ROUTINE file (#9.8) that is used by the Routine Summary List. |
| XT-RTN CS UPDATE | Old Checksum Update from Build | Run Routine | Routine: UPDATE^XTRUTL | This option updates the old checksum of the routine in a build with the routines current checksum value. This option should be run |

| Option Name | Option Text | Туре | Routine | Description |
|------------------------|-----------------------------------|----------------|--------------------|--|
| | | | | after a patch has been released and before any new editing of the routines takes place. |
| XT-VARIABLE CHANGER | Variable changer | Run Routine | Routine: XTVCHG | This option runs the XTVCHG routine that does a fair job of changing all occurrences of a variable to another. It changes DO's and GOTO's also, but does not change the TAG. This option is locked with |
| | | | | the XUPROGMODE security key. |
| XT-VERSION NUMBER | Version Number Update | Run Routine | Routine: XTVNUM | This option runs the XTVNUM routine that updates or sets the version number into a set of routines. |
| XTCM MAIN | Capacity Planning | Menu | | This menu holds all the currently available capacity management functions. It includes the following options: |
| | | | | KMPS SAGG MANAGER |
| | | | | KMP MAIL GROUP EDIT (SYNONYM: CMG) |
| | | | | KMPR RUM MANAGER MENU (SYNONYM: RUM) |
| | | | | KMPD CM TOOLS MANAGER MENU (SYNONYM: TLS) |
| XTFCE | Flow Chart from Entry Point | Run Routine | Routine: XTFCE | This option produces a flow chart on the terminal screen of the processing performed from the specified entry point to the termination of processing resulting from that entry point. It also permits the user to expand the code in other routines or entry points referenced by DO or GOTO commands. |
| XTFCR | Flow Chart | Run | Routine: | This option produces a flow chart of the |

216

| Option Name | Option Text | Туре | Routine | Description |
|-------------|--------------------------|----------------|---|--|
| | Entire Routine | Routine | XTFCR | processing performed within a routine. |
| XTLATSET | VAX DSM Device Set-up | Run Routine | Routine: XTLATSET Entry Action: S DIR(0)="Y",DIR(" A")="Want to proceed",DIR("A" ,1)="Do not use unless you are in the startup account",DIR("A" ,2)="where the correct VMS files are present!",DIR("B ")="No",DIR("?") ="See option description" D ^DIR K DIR S:Y'=1!\$D(DIRUT) XQUIT="" | CAUTION: Do not run this option without first understanding how it works and what will result. It assumes the existence of a SYSPRINT.COM file, a VMS command file originally distributed by the DHCP Cookbook team. The LAT\$STARTUP file is also involved in the process. |
| | | | | This option runs the XTLATSET routine. The purpose is to allow system managers to keep the Kernel and VMS device tables synchronized with the least amount of effort. Those who prefer to use the VMS editor to modify the VMS device tables according to changes in the Kernel DEVICE file (#3.5) will not want to use this option. |
| | | | | This option can be used when first moving Kernel to a VMS environment. It can be used thereafter to rebuild the files if they are not in sync. When running this option, it is critical to be in the configuration that has a complete Kernel DEVICE file (#3.5), one with all the VMS devices used by any other configuration. The VMS files that are built are automatically used at the |

| Option Name | Option Text | Туре | Routine | Description |
|-------------|-------------|------|---------|--|
| | | | | next VMS startup. |
| | | | | This option runs the XTLATSET routine to build VMS command files to coordinate the Kernel and VMS device tables. It reads from the Kernel's DEVICE file (#3.5) for_LTA devices and writes three VMS command files: |
| | | | | LT_LOAD.COM file sets up printers in LATCP. |
| | | | | The LT_PRT.DAT file is read by SYSPRINT.COM to set VMS parameters for printers and other devices and can optionally set up VMS spooling. |
| | | | | The TSC_LOAD.COM file establishes printer parameters to be used in the DEC server's device tables. |
| | | | | This option is locked with the XUMGR security key. |
| | | | | CAUTION: This option should be used with care. The process should be reviewed beforehand to be sure that other VMS device settings will not be altered in an unexpected way. It is assumed that the system has been configured with knowledge of the DHCP Cookbook recommendation s. |

218

| Option Name | Option Text | Туре | Routine | Description |
|-------------|-----------------------------------|----------------|---|---|
| XTLKLKUP | Multi-Term Lookup (MTLU) | Run Routine | Routine: A^XTLKTICD | This is a test lookup option. It is tests what has been entered and how the package does the lookup. |
| XTLKMODKY | Keywords | Action | Entry Action: S XTLKOP="Keywords " D KE^XTLKEFOP K XTLKOP | This is the option that allows the user to enter/edit the LOCAL KEYWORD file (#8984.1). |
| XTLKMODPARK | Delete Entries From Look-up | Run Routine | Routine: DD^XTLKEFOP | This option is used to delete entries out of the LOCAL LOOKUP file (#8984.4). There cannot be any Keywords, Shortcuts, or Synonyms associated with the file to be deleted, in order to do this. |
| | | | | This option is locked with the XTLKZMGR security key. |
| XTLKMODPARS | Add Entries To Look-Up File | Run Routine | Routine: LL^XTLKEFOP | This option sets entries into the LOCAL LOOKUP file (#8984.4). |
| | | | | This option is locked with the XTLKZMGR security key. |
| XTLKMODSH | Shortcuts | Action | Entry Action: S XTLKOP="Shortcut s" D SH^XTLKEFOP K XTLKOP | This option is to enter/edit Shortcuts in the LOCAL SHORTCUT file (#8984.2). |
| XTLKMODSY | Synonyms | Action | Entry Action: S XTLKOP="Synonyms " D SY^XTLKEFOP K XTLKOP | This option is to enter/edit Synonyms in the LOCAL SYNONYM file (#8984.3). |
| XTLKMODUTL | Add/Modify Utility | Menu | | This is a menu for the enter/edit options of the KEYWORD, SHORTCUT, and SYNONYM files. It includes the following options (listed in display order): |
| | | | | XTLKMODSH (1; SYNONYM: SH) XTLKMODKK |
| | | | | • XTLKMODKY (2; SYNONYM: KE) |
| | <u> </u> | | | XTLKMODSY |

| Option Name | Option Text | Туре | Routine | Description |
|---------------|---|----------------|----------------------------|---|
| | | | | (3; SYNONYM: SY) |
| XTLKPRTUTL | Print Utility | Action | Entry Action: D A^XTLKPRT | This option is used to print out the Keywords, Shortcuts, and Synonyms. |
| XTLKUSER2 | Multi-Term Lookup Main Menu | Menu | | This is the main option for the MTLU package. It includes the following options: |
| | | | | XTLKPRTUTL |
| | | | | XTLKLKUP |
| | | | | XTLKUTILITIES |
| XTLKUTILITIES | Utilities for MTLU | Menu | | This is the utilities menu for MTLU. It includes the following options: |
| | | | | XTLKMODUTL |
| | | | | XTLKMODPARS (SYNONYM: ST) |
| | | | | XTLKMODPARK (SYNONYM: KL) |
| | | | | This menu is locked with the XTLKZMGR security key. |
| XTMENU | Application Utilities | Menu | | This menu contains utilities that can be used by an application programmer. It includes the following options: |
| | | | | XTLKUSER2 |
| | | | | XDR MAIN MENU |
| XTMOVE | Move Routines across Volume Sets | Run Routine | Routine: %ZTMOVE | This option runs the %ZTMOVE routine. It moves routines from one volume set to another. A specified set of routines can be moved to a specified UCI on a different volume set in one step (automatically) or in two steps. The second step requires use of the XTMOVE-IN option (Bring in Sent Routines) in the destination UCI/Volume Set. This second option brings in the sent routines by running IN^%ZTMOVE. |

220

| Option Name | Option Text | Туре | Routine | Description |
|-----------------------|--------------------------------|----------------|------------------------|---|
| | | | | This option is locked with the XUPROGMODE security key. |
| XTMOVE-IN | Bring in Sent Routines | Run Routine | Routine: IN^%ZTMOVE | CAUTION: This option is only to be used after invoking the XTMOVE option (Move Routines across Volume Sets). |
| | | | | When in the destination UCI/Volume Set, this option installs the routines that were previously sent. |
| | | | | This option is locked with the XUPROGMODE security key. |
| XTOOLS | Programmer tools | Menu | | This is a menu to link and document programmer tools that are part of Kernel. Not all of the items will make sense to use from a menu. It includes the following options: |
| | | | | XT-VERSION NUMBER |
| | | | | XT-VARIABLE CHANGER |
| | | | | XT-NUMBER BASE CHANGER |
| | | | | XT-ROUTINE COMPARE |
| | | | | XTFCR (SYNONYM: FCR) |
| | | | | XTFCE (SYNONYM: FCE) |
| | | | | This menu is locked with the XUPROGMODE security key. |
| XTQUEUABLE OPTIONS | Toolkit Queuable Options | Menu | | This menu, which has no parent, collects together all of the parentless Toolkit options that are intended to be scheduled through the TaskMan |

| Option Name | Option Text | Туре | Routine | Description |
|-------------|---------------------------------------|----------------|----------------------|---|
| | | | | ZTMSCHEDULE option. |
| XTRDEL | Delete Routines | Run Routine | Routine: %ZTRDEL | This option runs the %ZTRDEL routine to delete one or more routines. This option is locked with the XUPROGMODE security key. |
| XTRGRPE | Group Routine | Run | Routine: | This option calls the |
| | Edit | Routine | XTRGRPE | XTRGRPE routine to edit a group of routines. Once several routines are identified, the Kernel %Z editor is called. |
| | | | | This option is locked with the XUPROGMODE security key. |
| XTRMONITOR | Monitor Routines for Changes | Run Routine | Routine: XTRMON | This option schedules the XTRMON routine to Monitor routines for changes. It uses the ROUTINE MONITOR field in the KERNEL SYSTEM PARAMETERS file (#8989.3) to control if all routines or just selected N-spaces should be monitored. The checksum that is calculated is stored in the routine file along with the date that it changed. It also goes through the ROUTINE file (#9.8) and checks that all of the routines are still in the UCI. This keeps the ROUTINE file (#9.8) current for KIDS. The output of the routine is a bulletin (XTRMON) that is sent to the attached mail group. |
| XTSUMBLD | Build an 'NTEG' routine for a package | Run Routine | Routine: XTSUMBLD | This option gets a package namespace from the PACKAGE file (#9.4). It then lists routines from the user. It then builds a <namespace>NTEG routine that has a checksum for each of the routines. This routine can be run to see if there has</namespace> |

| Option Name | Option Text | Туре | Routine | Description |
|---------------------------|--|----------------|----------------------------|---|
| | | | | been any change to a routine since the NTEG routine was built. |
| XTSUMBLD- CHECK | Calculate and Show Checksum Values | Run Routine | Routine: CHCKSUM^XTSU MBLD | This option calls CHCKSUM^XTSUMBLD to calculate and show the checksum value for one or more routines in the current account. This value is referenced in the Patch Module description for routine patches. |
| XTV EDIT VERIF PACKAGE | Edit Verification Package File | Edit | | This option is used to enter or edit files and namespaces in the PACKAGE file (#9.4). |
| XTV MENU | Verifier Tools Menu | Menu | | This menu contains options that are available as tools for verification during program development. It includes the following options: • XTVR COMPARE (DISPLAY ORDER: 20) • XTVR UPDATE (DISPLAY ORDER: 5) • XTVG COMPARE • XTVG COMPARE • XTVG UPDATE • XTVG UPDATE • XTV EDIT VERIF PACKAGE • XTVR MOST RECENT CHANGE DATE • XTVR RESTORE PREV ROUTINE |
| XTVG COMPARE | Global Compare for selected package | Run Routine | Routine: XTVGC2 | This option is used to produce a listing of changes in the global structure, including file protection and templates, and a previously stored version of the package (using the Accumulate Global option [XTVGC UPDATE]). |
| XTVG UPDATE | Accumulate Globals for | Run Routine | Routine: | This option accumulates the current globals for a |

| Option Name | Option Text | Туре | Routine | Description |
|------------------------------------|--|----------------|---------------------|---|
| | Package | | XTVGC1 | package for comparison with subsequent versions. The global data is accumulated for the ^DIC(fn,0, the ^DD(fn, nodes where fn is an included file number), and the Edit, Print, and Sort templates for the files indicated as related to the package in the PACKAGE file (#9.4). |
| XTVR COMPARE | Routine Compare - Current with Previous | Run Routine | Routine: XTVRC2 | This option compares one or more current routines to previous versions that have been recorded using the Update with current routines option. Differences between the current version and the indicated number of prior versions are noted. |
| XTVR MENU | Verifier Tools Menu | Menu | | This menu contains options that are available as tools for verification during program development. It includes the following options: XTVR COMPARE (DISPLAY ORDER: 20) XTVR UPDATE (DISPLAY ORDER: 5) |
| XTVR MOST RECENT CHANGE DATE | Last Routine Change Date Recorded | Run Routine | Routine: XTVRC1A | This option lists the most recent date on which a change was recorded for the selected routines. The date piece of the first line of the routine and version and patch information are also displayed. The version number can be changed and the routine recorded after that date, but the last change date recorded is that date involving a change in more than the second (version number) line. |

| Option Name | Option Text | Туре | Routine | Description |
|------------------------------|---|----------------|---------------------|--|
| | | | | Update Routine option <i>must</i> have been used one or more times to record the routine and changes to the routine. |
| XTVR RESTORE PREV ROUTINE | UNDO Edits (Restore to Older Version of Routine) | Run Routine | Routine: XTVRCRE | This option restores a routine back to a previous version that is available in the previous version edits shown by the Routine Compare option. The user <i>must</i> specify a routine name to be used for the restored routine that is not currently used, so that no current routine is destroyed as a result of saving the newly restored routine. After checking that the restored routine is the desired version, the user can rename it as desired. |
| XTVR UPDATE | Update with current routines | Run Routine | Routine: XTVRC1 | This option records the text of the routines indicated in the file used to maintain changes in routines. Only the last version entered is kept completely, previous entries reflect only the changes in lines added and/or deleted to make the next version. This option is used to record the current routine structure, so that it can be compared with future versions of the routine using the Routine Compare - Current with Previous option. |

6 Archiving and Purging

6.1 Archiving

There are no software-specific archiving procedures or recommendations for Kernel or Kernel Toolkit.

6.2 Purging

Kernel provides a number of options to facilitate the purging of Kernel files and the cleanup of Kernel-produced globals. <u>Table 23</u> contains a list of the purging options. The recommended scheduling frequency is shown for some options; all such options are queueable. The Clear All Users at Startup option requires special queueing.



REF: The location of a detailed discussion of each option is given in <u>Table 23</u>; unless otherwise noted, the reference given is to a chapter in the *Kernel Systems Management Guide*.

Table 23. Options—Kernel purging options

| Purging Option | Frequency | References for More Information |
|-------------------------------------|-----------|---|
| Audited Options Purge | | Menu Manager: System Management" chapter in the Kernel Systems Management Guide & Security Tools Manual |
| Automatic Deactivation of Users | 1 day | Signon/Security: System Management chapter in the Kernel Systems Management Guide |
| Clean Error Log over Range of Dates | | TaskMan: System Management—Operation Chapter in the <i>Kernel Systems Management Guide</i> |
| Clean Old Job Nodes in ^XUTL | 7 days | Menu Management: System Management Chapter in the <i>Kernel Systems</i> <i>Management Guide</i> |
| Clean Task File | | TaskMan: System Management—Operation Chapter in the <i>Kernel Systems Management Guide</i> |
| Clear All Users at Startup | | Signon/Security: System Management Chapter in the <i>Kernel Systems</i> <i>Management Guide</i> |
| Clean Error Trap | | Error Processing Chapter in the Kernel Systems Management Guide |

| Purging Option | Frequency | References for More Information |
|--|--------------|--|
| Deactivate a User | | Signon/Security: System Management Chapter in the <i>Kernel Systems</i> <i>Management Guide</i> |
| Delete Error Log | | TaskMan: System Management—Operation Chapter in the <i>Kernel Systems Management Guide</i> |
| Delete Old (>14 d) Alerts | 1 day | Alerts Chapter in the Kernel Systems Management Guide |
| Failed Access Attempts Log Purge | | Signon/Security: System Management Chapter in the Kernel Systems Management Guide & Security Tools Manual |
| Programmer Mode Entry Log Purge | | Signon/Security: System Management Chapter in the Kernel Systems Management Guide & Security Tools Manual |
| Purge Error Log of Type of Error | | TaskMan: System Management—Operation Chapter in the <i>Kernel Systems Management Guide</i> |
| Purge Inactive Users' Attributes | | Signon/Security: System Management Chapter in the Kernel Systems Management Guide |
| Purge Log of Old Access and Verify Codes | (up to site) | Signon/Security: System Management Chapter in the Kernel Systems Management Guide & Security Tools Manual |
| Purge of ^%ZUA Global | 15 days | Signon/Security: System Management Chapter in the Kernel Systems Management Guide |
| Purge Old Spool Documents | 7 days | Spooling Chapter in the Kernel Systems Management Guide |
| Purge Sign-on Log | 1 day | Signon/Security: System Management Chapter in the Kernel Systems Management Guide & Security Tools Manual |
| Queuable Task Log Cleanup | 1 day | TaskMan: System Management—Operation Chapter in the <i>Kernel Systems</i> <i>Management Guide</i> |



REF: The "KIDS: System Management—Installations" chapter in the *Kernel Systems Management Guide* contains recommendations for purging the INSTALL (#9.7) and BUILD (#9.6) files.

7 Callable Entry Points

This chapter lists all of the callable entry points (i.e., Application Program Interfaces [APIs]) that are available for general use with Kernel and Kernel Toolkit (i.e., supported or controlled subscription).



NOTE: A set of nodes is created during Kernel's installation that contains operating system-specific code. These nodes are descendent from ^%ZOSF. Most can be executed in application code.

REF: Each operating system node is described in the "Operating System Interface: Programmer Tools" chapter in the *Kernel Developer's Guide*.

<u>Table 24</u> lists the Kernel and Kernel Toolkit APIs. It includes the routine name, tag entry point, Integration Agreement (IA) number, if any, and a brief description.



REF: Every API and executable node is described in detail in the *Kernel Developer's Guide*. Refer to the appropriate chapter in that manual for details, including input and output parameters/variables for each API.

Table 24. APIs (Callable Entry Points)—Supported and controlled subscription

| Routine | Entry Point | IA# | Description |
|---------|-------------|------|---|
| MXMLDOM | \$\$ATTRIB | 3561 | XML—Get Attribute Name |
| | \$\$CHILD | 3561 | XML—Get Child Node |
| | \$\$CMNT | 3561 | XML—Extract Comment Text (True/False) |
| | CMNT | 3561 | XML—Extract Comment Text (True/False) |
| | DELETE | 3561 | XML—Delete Document Instance |
| | \$\$EN | 3561 | XML—Initial Processing, Build In-memory Image |
| | \$\$NAME | 3561 | XML—Get Element Name |
| | \$\$PARENT | 3561 | XML—Get Parent Node |
| | \$\$SIBLING | 3561 | XML—Get Sibling Node |
| | \$\$TEXT | 3561 | XML—Get Text (True/False) |
| | TEXT | 3561 | XML—Get Text (True/False) |
| | \$\$VALUE | 3561 | XML—Get Attribute Value |

| Routine | Entry Point | IA# | Description |
|----------|-------------|-------|------------------------------------|
| MXMLPRSE | EN | 4149 | XML—Event Driven API |
| MXMLUTL | \$\$SYMENC | 4153 | XML—Encoded Strings in Messages |
| | \$\$XMLHDR | 4153 | XML—Message Headers |
| XGF | CHGA | 3173 | Screen Change Attributes |
| | CLEAN | 3173 | Screen/Keyboard Exit and Cleanup |
| | CLEAR | 3173 | Screen Clear Region |
| | FRAME | 3173 | Screen Frame |
| | INITKB | 3173 | Keyboard Setup Only |
| | IOXY | 3173 | Screen Cursor Placement |
| | PREP | 3173 | Screen/Keyboard Setup |
| | \$\$READ | 3173 | Read Using Escape Processing |
| | RESETKB | 3173 | Exit XGF Keyboard |
| | RESTORE | 3173 | Screen Restore |
| | SAVE | 3173 | Screen Save |
| | SAY | 3173 | Screen String |
| | SAYU | 3173 | Screen String with Attributes |
| | SETA | 3173 | Screen Video Attributes |
| | WIN | 3173 | Screen Text Window |
| XIPUTIL | CCODE | 3618 | FIPS Code Data |
| | \$\$FIPS | 3618 | FIPS Code for ZIP Code |
| | \$\$FIPSCHK | 3618 | Check for FIPS Code |
| | POSTAL | 3618 | ZIP Code Information |
| | POSTALB | 3618 | Active ZIP Codes |
| XLFCRC | \$\$CRC16 | 3156 | Cyclic Redundancy Code 16 |
| | \$\$CRC32 | 3156 | Cyclic Redundancy Code 32 |
| XLFDT | \$\$%H | 10103 | Convert Seconds to \$H |
| | \$\$DOW | 10103 | Day of Week |
| | \$\$DT | 10103 | Current Date (FM Date Format) |
| | \$\$FMADD | 10103 | VA FileMan Date Add |
| | \$\$FMDIFF | 10103 | VA FileMan Date Difference |
| | \$\$FMTE | 10103 | Convert FM Date to External Format |
| | \$\$FMTH | 10103 | Convert FM Date to \$H |

| Routine | Entry Point | IA# | Description |
|----------|-------------|-----------------|------------------------------------|
| | \$\$FMTHL7 | 10103 | Convert FM Date to HL7 Date |
| | \$\$HADD | 10103 | \$H Add |
| | \$\$HDIFF | 10103 | \$H Difference |
| | \$\$HL7TFM | 10103 | Convert HL7 Date to FM Date |
| | \$\$HTE | 10103 | Convert \$H to External Format |
| | \$\$HTFM | 10103 | Convert \$H to FM Date Format |
| | \$\$NOW | 10103 | Current Date & Time (FM Format) |
| | \$\$SCH | 10103 | Next Scheduled Runtime |
| | \$\$SEC | 10103 | Convert \$H/FM date to Seconds |
| | \$\$TZ | 10103 | Time Zone Offset (GMT) |
| | \$\$WITHIN | NONE | Checks Dates/Times Within Schedule |
| XLFHYPER | \$\$ACOSH | 10144 | Hyperbolic Arc-cosine |
| | \$\$ACOTH | 10144 | Hyperbolic Arc-cotangent |
| | \$\$ACSCH | 10144 | Hyperbolic Arc-cosecant |
| | \$\$ASECH | 10144 | Hyperbolic Arc-secant |
| | \$\$ASINH | 10144 | Hyperbolic Arc-sine |
| | \$\$ATANH | 10144 | Hyperbolic Arc-tangent |
| | \$\$COSH | 10144 | Hyperbolic Cosine |
| | \$\$COTH | 10144 | Hyperbolic Cotangent |
| | \$\$CSCH | 10144 | Hyperbolic Cosecant |
| | \$\$SECH | 10144 | Hyperbolic Secant |
| | \$\$SINH | 10144 | Hyperbolic Sine |
| | \$\$TANH | 10144 | Hyperbolic Tangent |
| XLFMSMT | \$\$BSA | 3175 & 10143 | Body Surface Area |
| | \$\$LENGTH | 3175 & 10143 | Convert Length |
| | \$\$TEMP | 3175 & 10143 | Convert Temperature |
| | \$\$VOLUME | 3175 & 10143 | Convert Volume |
| | \$\$WEIGHT | 3175 & 10143 | Convert Weight |

| Routine | Entry Point | IA# | Description |
|---------|-------------|-------|---|
| XLFMTH | \$\$ABS | 10105 | Absolute Value |
| | \$\$ACOS | 10105 | Arc-cosine (Radians) |
| | \$\$ACOSDEG | 10105 | Arc-cosine (Degrees) |
| | \$\$ACOT | 10105 | Arc-cotangent (Radians) |
| | \$\$ACOTDEG | 10105 | Arc-cotangent (Degrees) |
| | \$\$ACSC | 10105 | Arc-cosecant (Radians) |
| | \$\$ACSCDEG | 10105 | Arc-cosecant (Degrees) |
| | \$\$ASEC | 10105 | Arc-secant (Radians) |
| | \$\$ASECDEG | 10105 | Arc-secant (Degrees) |
| | \$\$ASIN | 10105 | Arc-sine (Radians) |
| | \$\$ASINDEG | 10105 | Arc-sine (Degrees) |
| | \$\$ATAN | 10105 | Arc-tangent (Radians) |
| | \$\$ATANDEG | 10105 | Arc-tangent (Degrees) |
| | \$\$COS | 10105 | Cosine (Radians) |
| | \$\$COSDEG | 10105 | Cosine (Degrees) |
| | \$\$COT | 10105 | Cotangent (Radians) |
| | \$\$COTDEG | 10105 | Cotangent (Degrees) |
| | \$\$CSC | 10105 | Cosecant (Radians) |
| | \$\$CSCDEG | 10105 | Cosecant (Degrees) |
| | \$\$DECDMS | 10105 | Conv. Decimals to Degrees:Minutes:Seconds |
| | \$\$DEGRAD | NONE | |
| | \$\$DMSDEC | 10105 | Conv. Degrees:Minutes:Seconds to Decimal |
| | \$\$DTR | 10105 | Convert Degrees to Radians |
| | \$\$E | 10105 | e—Natural Logarithm |
| | \$\$EXP | 10105 | e—Natural Logarithm to the Nth Power |
| | \$\$LN | 10105 | Natural Log (Base e) |
| | \$\$LOG | 10105 | Logarithm (Base 10) |
| | \$\$MAX | 10105 | Maximum of 2 Numbers |
| | \$\$MIN | 10105 | Minimum of 2 Numbers |
| | \$\$PI | 10105 | PI |
| | \$\$PWR | 10105 | X to the Y Power |
| | \$\$RTD | 10105 | Convert Radians to Degrees |

| Routine | Entry Point | IA# | Description |
|----------|--------------|-------|--|
| | \$\$SD | 10105 | Standard Deviation |
| | \$\$SEC | 10105 | Secant (Radians) |
| | \$\$SECDEG | 10105 | Secant (Degrees) |
| | \$\$SIN | 10105 | Sine (Radians) |
| | \$\$SINDEG | 10105 | Sine (Degrees) |
| | \$\$SQRT | 10105 | Square Root |
| | \$\$TAN | 10105 | Tangent (Radians) |
| | \$\$TANDEG | 10105 | Tangent (Degrees) |
| XLFNAME | \$\$BLDNAME | 3065 | Build Name from Component Parts |
| | \$\$CLEANC | 3065 | Name Component Std. Routine |
| | \$\$FMNAME | 3065 | Convert HL7 Formatted Name to Name |
| | \$\$HLNAME | 3065 | Convert Name to HL7 Formatted Name |
| | NAMECOMP | 3065 | Component Parts from Standard Name |
| | \$\$NAMEFMT | 3065 | Formatted Name from Name Components |
| | STDNAME | 3065 | Name Standardization Routine |
| XLFNAME2 | DELCOMP | 3066 | Delete Name Components Entry (Controlled Subscription) |
| | UPDCOMP | 3066 | Update Name Components Entry (Controlled Subscription) |
| XLFNSLK | \$\$ADDRESS | 3056 | Conversion (Domain Name to IP Addresses) |
| | MAIL | 3056 | Get IP Addresses for a Domain Name |
| XLFSTR | \$\$CJ | 10104 | Center Justify String |
| | \$\$INVERT | 10104 | Invert String |
| | \$\$LJ | 10104 | Left Justify String |
| | \$\$LOW | 10104 | Convert String to Lowercase |
| | \$\$REPEAT | 10104 | Repeat String |
| | \$\$REPLACE | 10104 | Replace Strings |
| | \$\$RJ | 10104 | Right Justify String |
| | \$\$SENTENCE | 10104 | Convert String to Sentence Case |
| | \$\$STRIP | 10104 | Strip a String |
| | \$\$TITLE | 10104 | Convert String to Title Case |
| | \$\$TRIM | 10104 | Trim String |
| | \$\$UP | 10104 | Convert String to Uppercase |

| Routine | Entry Point | IA# | Description |
|---------|--------------|-------|--|
| XLFUTL | \$\$BASE | 2622 | Convert Between Two Bases |
| | \$\$CCD | 2622 | Append Check Digit |
| | \$\$CNV | 2622 | Convert Base 10 to Another Base |
| | \$\$DEC | 2622 | Convert Another Base to Base 10 |
| | \$\$VCD | 2622 | Verify Integrity |
| XPDID | EXIT | 2172 | Progress Bar Emulator: Restore Screen, Clean Up Variables, and Display Text |
| | INIT | 2172 | Progress Bar Emulator: Initialize Device and Draw Box Borders |
| | TITLE | 2172 | Progress Bar Emulator: Display Title Text |
| | UPDATE | 2172 | Update KIDS Install Progress Bar |
| XPDIJ | EN | 2243 | Task Off KIDS Install (Controlled Subscription) |
| XPDIP | \$\$PKGPAT | 2067 | Update Patch History |
| XPDKEY | DEL | 1367 | Delete Security Key |
| | \$\$LKUP | 1367 | Look Up Security Key Value |
| | \$\$RENAME | 1367 | Rename Security Key |
| XPDMENU | \$\$ADD | 1157 | Add Option to Menu |
| | DELETE | 1157 | Delete Menu Item |
| | LKOPT | 1157 | Look Up Option IEN |
| | OUT | 1157 | Edit Option's Out of Order Message |
| | RENAME | 1157 | Rename Option |
| | \$\$TYPE | 1157 | Get Option Type |
| XPDPROT | \$\$ADD | 5567 | Add Child Protocol to Parent Protocol |
| | \$\$DELETE | 5567 | Delete Child Protocol from Parent Protocol |
| | FIND | 5567 | Find All Parents for a Protocol |
| | \$\$LKPROT | 5567 | Look Up Protocol IEN |
| | OUT | 5567 | Edit Protocol's Out of Order Message |
| | RENAME | 5567 | Rename Protocol |
| | \$\$TYPE | 5567 | Get Protocol Type |
| XPDUTL | BMES | 10141 | Output Message with Blank Line |
| | \$\$COMCP | 10141 | Complete Checkpoint |
| | \$\$CURCP | 10141 | Get Current Checkpoint Name/IEN |
| | \$\$INSTALDT | 10141 | Return All Install Dates/Times |

| Routine | Entry Point | IA# | Description |
|----------|-------------|-------|--|
| | \$\$LAST | 10141 | Last Software Patch |
| | MES | 10141 | Output a Message |
| | \$\$NEWCP | 10141 | Create a Checkpoint |
| | \$\$OPTDE | 10141 | Disable/Enable an Option |
| | \$\$PARCP | 10141 | Get Checkpoint Parameter |
| | \$\$PATCH | 10141 | Verify Patch Installation |
| | \$\$PKG | 10141 | Parse Software Name from Build Name |
| | \$\$PRODE | 10141 | Disable/Enable a Protocol |
| | \$\$RTNUP | 10141 | Update Routine Action |
| | \$\$UPCP | 10141 | Update Checkpoint |
| | \$\$VER | 10141 | Parse Version from Build Name |
| | \$\$VERCP | 10141 | Verify Checkpoint |
| | \$\$VERSION | 10141 | PACKAGE File Current Version |
| XQ92 | NEXT | 10077 | Restricted Times Check |
| XQALBUTL | AHISTORY | 2788 | Get Alert Tracking File Information |
| | ALERTDAT | 2788 | Get Alert Tracking File Information |
| | DELSTAT | 3197 | Get User Information and Status for Recent Alert |
| | NOTIPURG | 3010 | Purge Alerts Based on Code |
| | \$\$PENDING | 2788 | Pending Alerts for a User |
| | \$\$PKGPEND | 2788 | Pending Alerts for a User in Specified Software |
| | PTPURG | 3010 | Purge Alerts Based on Patient |
| | RECIPURG | 3010 | Purge User Alerts |
| | USERDATA | 2788 | Get User Information for an Alert |
| | USERLIST | 2788 | Get Recipient Information for an Alert |
| XQALERT | ACTION | 10081 | Process an Alert |
| | DELETE | 10081 | Clear Obsolete Alerts (Single) |
| | DELETEA | 10081 | Clear Obsolete Alerts (All) |
| | GETACT | 10081 | Return Alert Variables |
| | PATIENT | 10081 | Get Alerts for a Patient |
| | SETUP | 10081 | Send Alerts |
| | \$\$SETUP1 | 10081 | Send Alerts |

| Routine | Entry Point | IA# | Description |
|----------|--------------|-------|--|
| | USER | 10081 | Get Alerts for a User |
| XQALFWD | FORWARD | 3009 | Forward Alerts |
| XQALSURO | \$\$CURRSURO | 2790 | Get Current Surrogate for Alerts |
| | \$\$GETSURO | 3213 | Get Current Surrogate Information |
| | REMVSURO | 2790 | Remove Surrogates for Alerts |
| | SETSURO1 | 3213 | Establish a Surrogate for Alerts |
| | SUROFOR | 3213 | Return a Surrogate's List of Users |
| | SUROLIST | 3213 | List Surrogates for a User |
| XQCHK | \$\$ACCESS | 10078 | User Option Access Test |
| | OP | 10078 | Current Option Check |
| XQDATE | ^XQDATE | 10079 | Convert \$H to VA FileMan Format (Obsolete) (Use \$\$FMTE^XLFDT or \$\$HTFM^XLFDT) |
| XQH | EN | 10074 | Display Help Frames (Clear Screen) |
| | EN1 | 10074 | Display Help Frames |
| XQH4 | ACTION | 10080 | Print Help Frame Tree |
| XQOR | EN | 10101 | Navigating Protocols |
| | EN1 | 10101 | Navigating Protocols (Entry/Exit Actions Not Executed) |
| | MSG | 10101 | Enable HL7 Messaging |
| XQORM | EN | 10140 | Menu Item Display and Selection |
| | XREF | 10140 | Force Menu Recompile |
| XQORM1 | DISP | 10102 | Display Menu Selections From Help Code |
| XTHC10 | \$\$GETURL | 5553 | Return URL Data Using HTTP |
| XTHCURL | \$\$ENCODE | 5554 | Encodes a Query String |
| | \$\$MAKEURL | 5554 | Creates a URL from Components |
| | \$\$PARSEURL | 5554 | Parses a URL |
| XTHCUTL | \$\$DECODE | 5555 | Decodes a String |
| XTID | GETIREF | 4631 | Get IREF (Term/Concept) |
| | \$\$GETMASTR | 4631 | Get Master VUID Flag (Term/Concept) |
| | \$\$GETSTAT | 4631 | Get Status Information (Term/Concept) |
| | \$\$GETVUID | 4631 | Get VUID (Term/Concept) |
| | \$\$SCREEN | 4631 | Get Screening Condition (Term/Concept) |
| | \$\$SETMASTR | 4631 | Set Master VUID Flag (Term/Concept) |

| Routine | Entry Point | IA# | Description |
|---------|-----------------|------|---|
| | \$\$SETSTAT | 4631 | Set Status Information (Term/Concept) |
| | \$\$SETVUID | 4631 | Set VUID (Term/Concept) |
| XTIDTRM | \$\$GETRPLC | 5078 | Get Immediate Replacement Term (Term/Concept) |
| | \$\$RPLCLST | 5078 | Get List of Replacement Terms, w/Optional Status Date and History (Term/Concept) |
| | \$\$RPLCMNT | 5078 | Get Final Replacement Term (Term/Concept) |
| | \$\$RPLCTRL | 5078 | Get Replacement Trail for Term, with Replaced "BY" and Replacement "FOR" Terms (Term/Concept) |
| | \$\$RPLCVALS | 5078 | Get Field Values of Final Replacement Term (Term/Concept) |
| | \$\$SETRPLC | 5078 | Set Replacement Term (Term/Concept) |
| XUA4A71 | \$\$EN | 3178 | Convert String to Soundex |
| XUA4A72 | \$\$CODE2TXT | 1625 | Get HCFA Text |
| | \$\$GET | 1625 | Get Specialty and Subspecialty for a User |
| | \$\$IEN2CODE | 1625 | Get VA Code |
| XUAF4 | \$\$ACTIVE | 2171 | Institution Active Facility (True/False) |
| | CDSYS | 2171 | Coding System Name |
| | CHILDREN | 2171 | List of Child Institutions for a Parent |
| | \$\$CIRN | 2171 | Institution CIRN-enabled Field Value |
| | F4 | 2171 | Institution Data for a Station Number |
| | \$\$ID | 2171 | Institution Identifier |
| | \$\$IDX | 2171 | Institution IEN (Using Coding System & ID) |
| | \$\$IEN | 2171 | IEN for Station Number |
| | \$\$LEGACY | 2171 | Institution Realigned/Legacy (True/False) |
| | \$\$LKUP | 2171 | Institution Lookup |
| | LOOKUP | 2171 | Look Up Institution Identifier |
| | \$\$MADD | 2171 | Institution Mailing Address |
| | \$\$NAME | 2171 | Institution Official Name |
| | \$\$NNT | 2171 | Institution Station Name, Number, and Type |
| | \$\$NS | 2171 | Institution Name and Station Number |
| | \$\$ O99 | 2171 | IEN of Merged Station Number |
| | \$\$PADD | 2171 | Institution Physical Address |

| Routine | Entry Point | IA# | Description |
|----------|-------------|-------|---|
| | PARENT | 2171 | Parent Institution Lookup |
| | \$\$PRNT | 2171 | Institution Parent Facility |
| | \$\$RF | NONE | Realigned From Institution Information |
| | \$\$RT | NONE | Realigned To Institution Information |
| | SIBLING | 2171 | Sibling Institution Lookup |
| | \$\$STA | 2171 | Station Number for IEN |
| | \$\$TF | 2171 | Treating Facility (True/False) |
| | \$\$WHAT | 2171 | Institution Single Field Information |
| XUDHGUI | DEVICE | 3771 | GUI Device Lookup |
| XUDHSET | \$\$RES | 2232 | Set Up Resource Device |
| XUHUI | OPKG | 3589 | Monitor New Style Cross-referenced Fields |
| XUMF | \$\$IEN | 3795 | Institution IEN (Using IFN, Coding System, & ID) |
| XUMFI | MAIN | 2171 | HL7 Master File Message Builder (Controlled Subscription) |
| XUMFP | MAIN | 2171 | Master File Parameters (Controlled Subscription) |
| XUP | \$\$DTIME | 4409 | Reset DTIME for USER |
| XUPARAM | \$\$GET | 2542 | Get Parameters |
| | \$\$KSP | 2541 | Return Kernel Site Parameter |
| | \$\$LKUP | 2542 | Look Up Parameters |
| | SET | 2542 | Set Parameters |
| XUPROD | PROD | 4440 | Production Vs. Test Account |
| XUPS | \$\$IEN | 4574 | Get IEN Using VPID in File #200 |
| | \$\$VPID | 4574 | Get VPID Using IEN in File #200 |
| XUPSQRY | EN1 | 4575 | Query New Person File |
| XUS | Н | 10044 | Programmer Halt |
| XUS1A | SET | 3057 | Output Message During Signon |
| XUS2 | AVHLPTXT | 4057 | Get Help Text (Controlled Subscription) |
| XUSAP | \$\$CREATE | 4677 | Create Application Proxy User |
| XUSCLEAN | KILL | 10052 | Clear all but Kernel Variables |
| | TOUCH | 10052 | Notify Kernel of Tasks that Run 7 Days or Longer |

| Routine | Entry Point | IA# | Description |
|----------|--------------|-------|---|
| XUSER | \$\$ACTIVE | 2343 | Status Indicator |
| | \$\$DEA | 2343 | Get DEA Number. |
| | | | Modified with Kernel Patch XU*8.0*580 for ePCS. |
| | \$\$DETOX | 2343 | Get Detox/Maintenance ID Number |
| | | | Added with Kernel Patch XU*8.0*580 for ePCS. |
| | DIV4 | 2533 | Get User Divisions |
| | | | (Controlled Subscription) |
| | \$\$LOOKUP | 2343 | NEW PERSON File Lookup |
| | \$\$NAME | 2343 | Get Name of User |
| | \$\$PROVIDER | 2343 | Providers in NEW PERSON File |
| | \$\$SDEA | 2343 | Check for Prescribing Privileges |
| | | | Added with Kernel Patch XU*8.0*580 for ePCS. |
| | \$\$VDEA | 2343 | Check if User Can Sign Controlled Substance Orders |
| | | | Added with Kernel Patch XU*8.0*580 for ePCS. |
| XUSERNEW | \$\$ADD | 10053 | Add New User |
| XUSESIG | ^XUSESIG | 936 | Set Up Electronic Signature Code |
| | | | (Controlled Subscription) |
| | SIG | 10050 | Verify Electronic Signature Code |
| XUSESIG1 | \$\$CHKSUM | 1557 | Build Checksum for Global Root |
| | \$\$CMP | 1557 | Compare Checksum to \$Name_Value |
| | \$\$DE | 1557 | Decode String |
| | \$\$EN | 1557 | Encode ESBLOCK |
| | \$\$ESBLOCK | 1557 | Electronic Signature (E-Sig) Fields Required for Hash |
| XUSHSHP | DE | 10045 | Decrypt Data String |
| | EN | 10045 | Encrypt Data String |
| | HASH | 10045 | Hash Electronic Signature Code |
| XUSNPI | \$\$CHKDGT | 4532 | Validate NPI Format |
| | \$\$NPI | 4532 | Get NPI from Files #200 or #4 |
| | \$\$QI | 4532 | Get Provider Entities |

| Routine | Entry Point | IA# | Description |
|----------|-------------|------|--|
| XUSRB | \$\$CHECKAV | 2882 | Check Access/Verify Codes (Controlled Subscription) |
| | CVC | 4054 | VistALink-Change User's Verify Code (Controlled Subscription) |
| | \$\$INHIBIT | 3277 | Check if Logons Inhibited |
| | INTRO | 4054 | VistALink-Get Introductory Text (Controlled Subscription) |
| | \$\$KCHK | 2120 | Check If User Holds Security Key (Controlled Subscription) |
| | LOGOUT | 4054 | VistALink-Log Out User From M (Controlled Subscription) |
| | OWNSKEY | 3277 | Verify Security Keys Assigned to a User |
| | SETUP | 4054 | VistALink-Set Up User's Partition in M (Controlled Subscription) |
| | VALIDAV | 4054 | VistALink-Validate User Credentials (Controlled Subscription) |
| XUSRB1 | \$\$DECRYP | 2241 | Decrypt String |
| | \$\$ENCRYP | 2240 | Encrypt String |
| XUSRB2 | DIVGET | 4055 | Get Divisions for Current User (Controlled Subscription) |
| | DIVSET | 4055 | Set Division for Current User (Controlled Subscription) |
| | USERINFO | 4055 | Get Demographics for Current User (Controlled Subscription) |
| XUSRB4 | \$\$HANDLE | 4770 | Return Unique Session ID String |
| XUSTAX | \$\$TAXIND | 4911 | Get Taxonomy Code from File #200 (Controlled Subscription) |
| | \$\$TAXORG | 4911 | Get Taxonomy Code from File #4 (Controlled Subscription) |
| XUTMDEVQ | \$\$DEV | 1519 | Force Queueing—Ask for Device |
| | EN | 1519 | Run a Task (Directly or Queued) |
| | \$\$NODEV | 1519 | Run a Task (Force Queueing—No Device Selection) |
| | \$\$QQ | 1519 | Double Queue—Direct Queuing in a Single Call |
| | \$\$REQQ | 1519 | Schedule Second Part of a Task |

| Routine | Entry Point | IA# | Description |
|----------|--------------|-------|--|
| XUTMOPT | DISP | 1472 | Display Option Schedule |
| | EDIT | 1472 | Edit an Option's Scheduling |
| | OPTSTAT | 1472 | Obtain Option Schedule |
| | RESCH | 1472 | Set Up Option Schedule |
| XUTMTP | EN | 3521 | Display HL7 Task Information (Controlled Subscription) |
| XUVERIFY | ^XUVERIFY | 10051 | Verify Access and Verify Codes |
| | \$\$CHECKAV | 10051 | Check Access/Verify Codes |
| | WITNESS | 1513 | Return IEN of Users with A/V Codes & Security Keys (Controlled Subscription) |
| XUWORKDY | ^XUWORKDY | 10046 | Workday Calculation (Obsolete) |
| | \$\$EN | 10046 | Number of Workdays Calculation |
| | \$\$WORKDAY | 10046 | Workday Validation |
| | \$\$WORKPLUS | 10046 | Workday Offset Calculation |
| %ZIS | ^%ZIS | 10086 | Standard Device Call |
| | HLP1 | 10086 | Display Brief Device Help |
| | HLP2 | 10086 | Display Device Help Frames |
| | HOME | 10086 | Reset Home Device IO Variables |
| | \$\$REWIND | 10086 | Rewind Devices |
| %ZISC | ^%ZISC | 10089 | Close Device |
| %ZISH | CLOSE | 2320 | Close Host File |
| | \$\$DEFDIR | 2320 | Get Default Host File Directory |
| | \$\$DEL | 2320 | Delete Host File |
| | \$\$FTG | 2320 | Load Host File into Global |
| | \$\$GATF | 2320 | Copy Global to Host File (Append Existing global Nodes) |
| | \$\$GTF | 2320 | Copy Global to Host File |
| | \$\$LIST | 2320 | List Directory |
| | \$\$MV | 2320 | Rename Host File |
| | OPEN | 2320 | Open Host File |
| | \$\$PWD | 2320 | Get Current Directory |
| | \$\$STATUS | 2320 | Return End-of-File (EOF) Status |

| Routine | Entry Point | IA# | Description |
|---------|---------------|-------|--|
| %ZISP | PKILL | 3172 | Kill Special Printer Variables |
| | PSET | 3172 | Set Up Special Printer Variables |
| ZISPL | DSD | 1092 | Delete Spool Data File Entry (Controlled Subscription) |
| | DSDOC | 1092 | Delete Spool Document File Entry (Controlled Subscription) |
| %ZISS | ENDR | 10088 | Set Up Specific Screen Handling Variables |
| | ENS | 10088 | Set Up Screen Handling Variables |
| | GKILL | 10088 | KILL Graphic Variables |
| | GSET | 10088 | Set Up Graphics Variables |
| | KILL | 10088 | KILL Screen Handling Variables |
| %ZISTCP | CALL | 2118 | Make TCP/IP Connection (Remote System) |
| | CLOSE | 2118 | Close TCP/IP Connection (Remote System) |
| %ZISUTL | CLOSE | 2119 | Close Device with Handle |
| | OPEN | 2119 | Open Device with Handle |
| | RMDEV | 2119 | Delete Data Given a Handle |
| | SAVDEV | 2119 | Save Data Given a Handle |
| | USE | 2119 | Use Device Given a Handle |
| %ZOSF | ^%ZOSF | NONE | Operating System-dependent Logic Global |
| %ZOSV | \$\$ACTJ | 10097 | Number of Active Jobs |
| | \$\$AVJ | 10097 | Number of Available Jobs |
| | DOLRO | 3883 | Display Local Variables (Controlled Subscription) |
| | \$\$EC | 10097 | Get Error Code |
| | GETENV | 10097 | Current System Information |
| | GETPEER | 4056 | VistALink-Get IP Address for Current Session (Controlled Subscription) |
| | \$\$LGR | 10097 | Last Global Reference |
| | LOGRSRC | 10097 | Record Resource Usage (RUM) |
| | \$\$OS | 10097 | Get Operating System Information |
| | SETENV | 10097 | Set VMS Process Name (Caché/OpenVMS Systems) |
| | SETNM | 10097 | Set VMS Process Name: Parameter Passing (Caché/OpenVMS Systems) |
| | T0 (Obsolete) | 10097 | (Obsolete) Start RT Measure |

| Routine | Entry Point | IA# | Description |
|---------|---------------|-------|--|
| | T1 (Obsolete) | 10097 | (Obsolete) Stop RT Measure |
| | \$\$VERSION | 10097 | Get OS Version Number or Name |
| %ZTER | ^%ZTER | 1621 | Kernel Standard Error Recording Routine |
| | APPERROR | 1621 | Set Application Error Name in Kernel Error Trap Log |
| | \$\$NEWERR | 1621 | Verify Support of Standard Error Trapping (Obsolete) |
| | UNWIND | 1621 | Quit Back to Calling Routine |
| %ZTLOAD | ^%ZTLOAD | 10063 | Queue a Task |
| | \$\$ASKSTOP | 10063 | Stop TaskMan Task |
| | DESC | 10063 | Find Tasks with a Description |
| | DQ | 10063 | Unschedule a Task |
| | ISQED | 10063 | Return Task Status |
| | \$\$JOB | 10063 | Return a Job Number for a Task |
| | KILL | 10063 | Delete a Task |
| | OPTION | 10063 | Find Tasks for an Option |
| | PCLEAR | 10063 | Clear Persistent Flag for a Task |
| | \$\$PSET | 10063 | Set Task as Persistent |
| | REQ | 10063 | Requeue a Task |
| | RTN | 10063 | Find Tasks that Call a Routine |
| | \$\$S | 10063 | Check for Task Stop Request |
| | STAT | 10063 | Task Status |
| | \$\$TM | 10063 | Check if TaskMan is Running |
| | ZTSAVE | 10063 | Build ZTSAVE Array |

8 Direct Mode Utilities

This chapter lists all Kernel and Kernel Toolkit direct mode utilities. Direct mode utilities can be used from programmer mode, but developers *cannot* call them from within applications.



REF: Every direct mode utility is described in the *Kernel Systems Management Guide and Kernel Developer's Guide*. Refer to the indicated chapter in that manual for details on the use of the utility.

The direct mode utilities in <u>Table 25</u> are listed in routine order and by tag within each routine:

Table 25. Direct Mode Utilities

| Direct Mode Utility | Description | Reference Documentation |
|----------------------|---|---|
| D ^%G | List Global option | Kernel Developer's Guide; Toolkit: Miscellaneous: Developer Tools |
| (obsolete) D ^%INDEX | To run %INDEX | Kernel Developer's Guide; Toolkit: Routine |
| Use: D ^XINDEX | | Tools and Toolkit: Developer Tools |
| D ^%RR | Input Routines option | Kernel Developer's Guide; Toolkit: Developer Tools |
| D ^%RS | Output Routines option | Kernel Developer's Guide; Toolkit: Developer Tools |
| D ^XQ1 | Test an Option | Kernel Developer's Guide; Menu Manager: Programmer Tools |
| D ^XTER | Display Error Trap | Kernel Developer's Guide; Toolkit: Error Processing: Developer Tools |
| D ^XTERPUR | Purge Error Log | Kernel Developer's Guide; Toolkit: Error Processing: Developer Tools |
| D ^XTFCR | Flow Chart from Entry Point option | Kernel Developer's Guide; Toolkit: Routine Tools |
| D ^XTRCMP | Compare Two Routines option | Kernel Developer's Guide; Toolkit: Developer Tools |
| D TAPE^XTRCMP | Compare Routines on Tape to Disk option | Kernel Developer's Guide; Toolkit: Developer Tools |
| D ^XTRGRPE | Group Routine Edit option | Kernel Developer's Guide; Toolkit: Developer Tools |
| D CHCKSUM^XTSUMBLD | Integrity checking utility | Kernel Developer's Guide; Toolkit: Developer Tools |
| D ^XTVCHG | Variable Changer option | Kernel Developer's Guide; Toolkit: Developer Tools |

| Direct Mode Utility | Description | Reference Documentation |
|---------------------|--|--|
| D ^XTVNUM | Version Number Update option | Kernel Developer's Guide; Toolkit: Developer Tools |
| D ENABLE^XUFILE3 | Enable File Access Security System | Kernel Systems Management Guide; File Access Security |
| D ^XUINCON | Run File Access Security Conversion | Kernel Systems Management Guide; File Access Security |
| D ^XUP | Programmer Sign-On | Kernel Developer's Guide; Signon/Security: Programmer Tools |
| D ^XUS | User Sign-On, No Error Trapping | Kernel Developer's Guide; Signon/Security: Programmer Tools |
| D H^XUS | Programmer Halt | Kernel Developer's Guide; Signon/Security: Programmer Tools |
| D ^XUSCLEAN | Programmer Halt | Kernel Developer's Guide; Signon/Security: Programmer Tools |
| X ^%Z | Routine Edit option | Kernel Developer's Guide; Miscellaneous: Developer Tools |
| D ^%ZTBKC | Global Block Count | Kernel Developer's Guide; Operating System Interface: Developer Tools |
| D ^ZTEDIT | Install ^%Z editor | Kernel Developer's Guide; Miscellaneous: Developer Tools |
| D ^%ZTER | Record an error | Kernel Developer's Guide; Toolkit: Developer Tools |
| D ^ZTMB | Start TaskMan | Kernel Systems Management Guide; TaskMan: System Management— Configuration |
| D RESTART^ZTMB | Restart TaskMan | Kernel Systems Management Guide; TaskMan: System Management— Configuration |
| D ^ZTMCHK | Check TaskMan's Environment | Kernel Developer's Guide; Toolkit: Developer Tools |
| D ^ZTMGRSET | Update ^%ZOSF Nodes | Kernel Developer's Guide; Operating System Interface: Developer Tools |
| D RUN^ZTMKU | Remove TaskMan from a WAIT state | Kernel Developer's Guide; TaskMan Developer Tools |
| D STOP^ZTMKU | Stop TaskMan | Kernel Developer's Guide; TaskMan Developer Tools |
| D WAIT^ZTMKU | Place TaskMan in a WAIT state | Kernel Developer's Guide; TaskMan Developer Tools |
| D ^ZTMON | Monitor TaskMan | Kernel Developer's Guide; TaskMan Developer Tools |
| D ^%ZTPP | List Routines option | Kernel Developer's Guide; Toolkit: Developer Tools |

| Direct Mode Utility | Description | Reference Documentation |
|---------------------|------------------------|--|
| D ^%ZTRDEL | Delete Routines option | Kernel Developer's Guide; Toolkit: Developer Tools |
| D ^ZU | User Sign-On | Kernel Developer's Guide; Signon/Security: Developer Tools |

9 Remote Procedure Calls (RPCs)

The following are the Remote Procedure Calls (RPCs) in the Kernel and Kernel Toolkit namespaces as stored in the REMOTE PROCEDURE file (#8994) (listed alphabetically by RPC name):



NOTE: The Kernel and Kernel Toolkit namespaces include "XDR*," "XI*," "XPAR*," "XPD*," "XQ*," "XT," and "XU*".

Table 26. Remote Procedure Calls (RPCs)—Kernel and Kernel Toolkit

| RPC | Tag^Routine | Input Parameter | Output/ Return Parameter | Description |
|--|---------------|---|---|--|
| XDR ADD POTENTIAL PATIENT DUP Availability: AGREEMENT | ENTRY*XQALGUI | FILE NUMBER: File number for the file to which the potential duplicate records belong. For example, if the two potential duplicate entries are on the PATIENT file, this value is set to 2. TO_IEN: Internal Entry Number (IEN) of one of the potential duplicate records. For example, this could be a DFN from the PATIENT file (#2). FROM_IEN: | Success: IEN from the DUPLICA TE RECORD FILE (#15). If no errors occur, and if either an existing record is found, or a new record is added. Failure: -1^Error Message —if any errors occur. | This RPC adds a record to the VistA DUPLICATE RECORD file (#15), or find an existing record for the pair of potential duplicates passed to the RPC. This was written to allow MPI to add potential duplicate patients to the file, when potential duplicates are detected by the Person Service Identity Management (PSIM) probabilistic search. |

| RPC | Tag^Routine | Input Parameter | Output/ Return Parameter | Description |
|---|---------------|--|---|--|
| XDR UPD SUPPR EMAIL Availability: AGREEMENT | ADD^XDRDADDS | Internal Entry Number (IEN) of one of the potential duplicate records. For example, this could be a DFN from the PATIENT file (#2). FILE NUMBER: File number for the file that is the .01 field of a record in the DUPLICATE RESOLUTI ON file. This is the record that is to be updated by this RPC. VALUE: Must be set to 1 or 0. This value will be put into the SUPPRESS NEW DUP. EMAIL field. | Returns: Success: 0—if no errors occurred. Failure: -1^Error Message —if errors occurred. | This API remotely sets the SUPPRESS NEW DUP EMAIL field (#99) in the DUPLICATE RESOLUTION file (#15.1). SUPPRESS NEW DUP EMAIL is set to 1 (Yes) to suppress the email that is normally sent when a new record is added to the DUPLICATE RECORD file by PSIM (i.e., by a call from routine XDRDADDS). If SUPPRESS NEW DUP EMAIL is set to 0 (No) or null, the email is sent. |
| XQAL GUI ALERTS Availability: PUBLIC | ENTRY^XQALGUI | DATA: Subscripted, and the subscript contains the actual variable name (and can be a global reference), while the value for the variable is the value associated with that DATA element. | Array: Contains the return values for the type of call. | This RPC handles the XUAlert component. |

| RPC | Tag^Routine | Input Parameter | Output/ Return Parameter | Description |
|--|--------------------|---|---|--|
| XU EPC EDIT Agreement: RESTRICTED | ENTRY^XUEPCSE D | DATA | Single Value | This RPC was released with Kernel Patch XU*8.0*580. It stores information on editing changes in the NEW PERSON file (#200) related to the electronic prescribing of controlled substances. |
| XUPS PERSONQUERY Availability: PUBLIC | EN1^XUPSQRY | XUPSLNAM Required if lookup by name. XUPSFNAM XUPSSSN XUPSPROV XUPSSTN XUPSMNM XUPSDATE XUPSVPID: Required if lookup by VPID. | Array: Output data stored in a global array. | This RPC performs a person lookup. |
| XUS ALLKEYS Agreement: PUBLIC | ALLKEYS^XUSRB | IEN: This is the IEN or DUZ of the user in question. If not passed in the RPC will user the current DUZ. FLAG: Not in use at this time. | Returns: Success: Returns a list of the names of the Security KEYS the user holds. Failure: Returns -1 if failed for some reason. | This RPC returns all the KEYS that a user holds. If the FLAG is set to some value, the list of KEYS will be screened to only be those for J2EE use. For KAAJEE. |
| XUS AV CODE Agreement: RESTRICTED | VALIDAV^XUSRB | AVCODE: accessCode_";" _verifyCode in unencrypted form. | Array: It returns an array of values. | This RPC checks if an ACCESS/VERIFY code pair is valid. |
| XUS AV HELP | AVHELP^XUSRB | | Array: Returns | This RPC returns |

| RPC | Tag^Routine | Input Parameter | Output/ Return Parameter | Description |
|---|----------------------|---|--|--|
| Agreement: RESTRICTED | | | instructions on entering new access/verify codes. | instructions on entering new Access/Verify codes. |
| XUS CCOW VAULT PARAM | CCOWPC^XUSRB 4 | | Returns a value for use with the | This RPC returns a value for use with the CCOW vault. |
| Agreement: RESTRICTED | | | CCOW vault. | |
| XUS CVC | CVC^XUSRB | | | This RPC allows the user to change their |
| Agreement: RESTRICTED | | | | Verify code. |
| XUS DIVISION GET Agreement: RESTRICTED | DIVGET^XUSRB2 | IEN: If passed, this will be the user to get the division info on. | Returns a list of divisions for a user. | This RPC returns a list of divisions for a user. |
| XUS DIVISION SET Agreement: RESTRICTED | DIVSET^XUSRB2 | DIV | Returns: Success: 1 if the value was accepted. Failure: 0 if the input was not OK. | This RPC sets the user's selected Division in DUZ(2) during signon. |
| XUS GET CCOW TOKEN Agreement: RESTRICTED | CCOW^XUSRB4 | | Array | This RPC gets a token to save in the CCOW context to aid in signon. |
| XUS GET TOKEN Agreement: RESTRICTED | ASH^XUSRB4 | | Returns: A handle to a token that signs on a new process. | This RPC returns a handle to a token that signs on a new process. |
| XUS GET USER INFO Agreement: PUBLIC | USERINFO^XUSR B2 | | Array: Returns information about a user | This RPC returns information about a user after logon. |
| | OFT HOLTAN LODG | | after logon. | |
| XUS GET VISITOR Agreement: TBD | GETVISIT^XUSBS E1 | | Single Value | |
| XUS INTRO MSG Agreement: RESTRICTED | INTRO^XUSRB | | Returns: Introductory text. | This RPC returns the INTRO message from the KERNEL SYSTEM PARAMETERS file (#8989.3). |

| RPC | Tag^Routine | Input Parameter | Output/ Return Parameter | Description |
|---------------------------------------|----------------------|--|--|---|
| XUS KEY CHECK Agreement: PUBLIC | OWNSKEY*XUSR B | If key is a single value, it holds the one key to check. If key is an array, then the result is an array that matches the key list with values that match the status of the key check for each key. | Array Return: 1—If the user has the key. 0— If the user does not have the key. | This RPC checks if the user (DUZ) holds a security key or an array of keys. If a single security KEY is sent, the result is returned in R(0). If an array is sent down then the return array has the same order as the calling array. |
| XUS PKI SET UPN Agreement: RESTRICTED | SETUPN^XUSER2 | UPN: This is the SUBJECT ALTERNATIVE NAME from the PIV card. | Single Value | This RPC sets the SUBJECT ALTERNATIVE NAME field (#501.2) in the NEW PERSON file (#200). |
| XUS PKI GET UPN Agreement: PUBLIC | GETUPN^XUSER2 | | Single Value | This RPC gets the SUBJECT ALTERNATIVE NAME field (#501.2) from the NEW PERSON (#200) file. It is used to check that the correct PIV card has been put into the reader. |
| XUS SEND KEYS Agreement: RESTRICTED | SENDKEYS^XUSR B | | Array: strings that are used in the hashing algorithm. The strings that are returned are picked up from Z^XUSRB. | This RPC returns an array of strings that are used in the hashing algorithm. The strings that are returned are picked up from Z^XUSRB. |
| XUS SET VISITOR Agreement: TBD | SETVISIT^XUSBS E1 | | Single Value | |

Version 8.0

| RPC | Tag^Routine | Input Parameter | Output/ Return Parameter | Description |
|---|-------------|--------------------|--------------------------------|--|
| XUS SIGNON SETUP Agreement: RESTRICTED | SETUP^XUSRB | | Array | This RPC establishes the environment necessary for DHCP signon |
| XWB GET Variable Value Agreement: PUBLIC | XWBLIB | | Single Value | This is an RPC Broker namespace RPC, but included here as part of Kernel Patch XU*8.0*580. |
| | | | | This RPC accepts the name of a variable that will be evaluated, and its value returned to the server. For example, this RPC can be called with a parameter like DUZ, which will be returned as 123456. |

10 External Relations

10.1 External Relations with Other VistA Software

The nature of the Kernel software is to establish external relations with all other VistA software and with the various implementations of ANSI M. Kernel provides a transparent interface between VistA and the host operating system.

All other VistA software depends upon the presence of Kernel, for two main reasons:

- Kernel provides a wealth of application mode entry points that software applications use to solve many common programming problems.
- Kernel provides other VistA applications with portability. In order to achieve independence from any particular vendor's implementation of the M standard, VistA adopted programming standards and conventions that advise software applications to avoid the use of the non-portable features of ANSI M. Though all VistA software depends upon an ANSI M environment, they also depend upon Kernel to replace non-portable features with standard Kernel entry points and services.

10.2 External Relations with M Operating Systems

Kernel itself depends upon the presence of one of the ANSI M environments it supports. Currently, Caché is the centrally procured M operating systems in use at the VA medical centers and the primary ANSI M environment supported by Kernel. As VistA adjusts its strategies for configuring computer sites, the list of ANSI M environments supported by Kernel continues to change.

Operating system interfaces are involved in each aspect of Kernel. Identifying the M operating system upon Kernel installation starts processes that create the appropriate Kernel environment. To begin, the ^%ZOSF global is built from an operating system-specific routine. By executing nodes of the ^%ZOSF global, implementation-specific functions that are not part of ANSI M are possible. Functions include turning echo on or off, allowing type-ahead, or reporting the current UCI.

Other operating system-specific routines distributed with Kernel include %ZIS4 for spooling, %ZOSV for system viewing, %XUCI for UCI swapping, and ZU for tied terminals. The %ZOSV routine contains code that enables use of the VIEW command and \$VIEW function to get information from the operating system. Another routine, TaskMan's %ZTM, similarly makes possible the use of a protected M procedure, the JOB command, to spawn jobs on a mounted volume set.

Kernel allows processors running different operating systems to be linked. The ^%ZOSF global makes this possible, too. The ^%ZOSF global is never translated, and thus, can retain processor-specific information.

The Manager account is generally reserved for operating system-specific routines and globals. Part of Kernel, however, must also reside in this account to take care of certain input/output procedures. To

avoid collision with pre-existing operating system routines and globals, Kernel uses the local Z namespace. Globals in the Manager account include ^%ZTSK and ^%ZTSCH for TaskMan, ^%ZUA for audit data, and %Z as the routine editor. Routines include the %ZTM* (TaskMan) and %ZIS* (Device Handler).

Kernel's use of variables illustrates the way it functions as a buffer between the host operating system and VistA applications. It uses M special variables to create utilities for use by application programmers. \$HOROLOG is used by VA FileMan in date/time routines such as %DT and %DTC, \$JOB is used by TaskMan, and \$IO is used by the Device Handler. In turn, Kernel has key variables that can be referenced by VistA application routines. Perhaps not surprisingly, one of these is DT and another is IO. As VistA system-wide variables, they are documented in the VistA Standards and Conventions (SAC).

10.3 Required Software

Kernel 8.0 and Kernel Toolkit 7.3 require the following VistA software:

- VA FileMan 22.0
- MailMan 8.0



REF: For more details, see the Kernel Installation Guide and Toolkit Installation Guide.

DBA Approvals and Integration Agreements (IAs) 10.4

The Database Administrator (DBA) maintains a list of Integration Agreements (IAs) or mutual agreements between software developers allowing the use of internal entry points or other softwarespecific features that are not available to the general programming public.

To communicate with the underlying operating system files, Kernel has the approval of the DBA to reference the following globals:

Kernel

Version 8.0

- ^%ET
- ^%IS
- ^%SY
- ^CPU
- ^RTH
- ^SPOOL
- ^SYS

10.5 IAs—Current List for Kernel or Kernel Toolkit as Custodian

To obtain the current list of IAs, if any, to which the Kernel (XU) or Kernel Toolkit (XT) software is a custodian:

- 1. Sign on to the FORUM system (forum.va.gov).
- 2. Go to the DBA menu [DBA].
- 3. Select the Integration Agreements Menu option [DBA IA ISC].
- 4. Select the Custodial Package Menu option [DBA IA CUSTODIAL MENU].
- 5. Choose the ACTIVE by Custodial Package option [DBA IA CUSTODIAL].
- 6. When this option prompts you for a package, enter **XU** or **Kernel**; **XT** or **Toolkit**.
- 7. All current IAs to which the Kernel or Kernel Toolkit software is a custodian are listed.

10.6 IAs—Detailed Information

To obtain detailed information on a specific integration agreement:

- 1. Sign on to the FORUM system (forum.va.gov).
- 2. Go to the DBA menu [DBA].
- 3. Select the Integration Agreements Menu option [DBA IA ISC].
- 4. Select the Inquire option [DBA IA INQUIRY].
- 5. When prompted for "INTEGRATION REFERENCES," enter the specific integration agreement number of the IA you would like to display.
- 6. The option then lists the full text of the IA you requested.

10.7 IAs—Current List for Kernel or Kernel Toolkit as Subscriber

To obtain the current list of IAs, if any, to which the Kernel (XU) or Kernel Toolkit (XT) software is a subscriber:

- 1. Sign on to the FORUM system (forum.va.gov).
- 2. Go to the DBA menu [DBA].
- 3. Select the Integration Agreements Menu option [DBA IA ISC].
- 4. Select the Subscriber Package Menu option [DBA IA SUBSCRIBER MENU].
- 5. Choose the Print ACTIVE by Subscribing Package option [DBA IA SUBSCRIBER].
- 6. When prompted with "START WITH SUBSCRIBING PACKAGE," enter **XU** or **KERNEL**; **XT** or **TOOLKIT** (uppercase). When prompted with "GO TO SUBSCRIBING PACKAGE," enter **XU** or **KERNEL**; **XT** or **TOOLKIT** (uppercase).
- 7. All current IAs to which the Kernel (XU) or Kernel Toolkit (XT) software is a subscriber are listed.

11 Internal Relations

11.1 Independence of Options

All of Kernel's options can be invoked independently. None requires any special setup in order to run successfully.

When rearranging options on menus, care should be taken that security is preserved. In several cases, a menu is locked with a security key, but all the options on that menu are not locked with the same key. In other cases, items are assumed to be locked because the parent menu is itself locked. So, if an option were placed on another menu, the security on that option could be lost. This situation exists for some options on the following menus:

- Audit Menu (VA FileMan, locked with the XUAUDITING security key)
- Filegrams (locked with the XUFILEGRAM security key)
- KIDS Installation Menu (locked with the XUPROGMODE security key)
- KIDS Main Menu (locked with the XUPROG security key)
- Programmer Options (locked with the XUPROG security key)
- ScreenMan (locked with the XUSCREENMAN security key)
- VA FileMan Management (locked with the XUMGR security key)

12 Software-wide Variables

The following software-wide key variables can be assumed to be defined at all times when operating within the menu system, as per Appendix 10-B in of VA's *Veterans Health Administration Manual M-11(Medical Information Resources Management Office: Operations Document):*

Table 27. Variables—Defined at all times

| Variable | Description | |
|-----------|---|--|
| DUZ | Internal entry number (IEN) from the NEW PERSON file (#200). | |
| DUZ(0) | User's FILE MANAGER ACCESS CODE string. | |
| DUZ(2) | User's institutional affiliation. It is the internal entry number from the Institution file. | |
| DUZ("AG") | User's agency code. | |
| DT | Current date in VA FileMan internal format. | |
| DTIME | Integer value of the number of seconds the user has to respond to a timed read. | |
| Ю | Hardware name (\$I) of the last selected input/output device. | |
| IOF | Contains the code to issue a form feed for the last selected input/output device. | |
| IOM | Column position of the right margin, for the last selected input/output device. | |
| ION | Name of the last selected input/output device from the DEVICE file (#3.5) (.01 field value). | |
| IOSL | Variable indicating the number of lines on the last selected input/output device (e.g., screen or page length). | |
| IOST | The last selected input/output device's subtype from the TERMINAL TYPE file (#3.2) (.01 field value). | |
| IOT | Type of the last selected input/output device, such as TRM for terminal. | |

In addition to the variables described in Appendix 10-B of the M-11 manual, the following variables are defined by Kernel while a user is in the menu system:

Table 28. Variables—Defined while a user is in the menu system

| Variable | Description |
|-------------|---|
| DUZ("AUTO") | Current auto-menu flag. |
| DUZ("LANG") | Contains a pointer to VA FileMan's LANGUAGE file (#.85), which VA FileMan uses for language-specific displays of prompts, dates and times, and dialogs (from the DIALOG file [#.84]). |
| IO(0) | \$I value of the home device at the time of the call to the Device Handler (^%ZIS). |
| IOBS | Contains the code to issue a backspace for last selected input/output device. |

| Variable | Description |
|----------|---|
| IOS | Internal entry number of the last selected input/output device from the DEVICE file. |
| IOST(0) | The last selected input/output device's subtype from the TERMINAL TYPE file (#3.2) (internal entry number). |
| IOXY | Value of the XY field from the TERMINAL TYPE file (#3.2) for the last selected input/output device. |

The following software-wide variable is defined within the menu system if alpha-beta tracking is taking place:

Table 29. Variables—Defined while a user is in the menu system with alpha-beta tracking

| Variable | Description |
|----------|--|
| XQABTST | Flag that signals whether alpha-beta testing is in effect. |

13 SACC Exemptions

<u>Table 30</u> lists the Standards and Conventions (SAC) exemptions that currently pertain to Kernel and Kernel Toolkit that were granted by the Programming Standards and Conventions Committee (SACC). The table includes the following data:

- Standards Section Number
- Nature of Exemption
- Date Created (Granted)
- Description:

Table 30. SAC Exemptions

| # | Standards Section Number | Nature of Exemption | Date Created | Description |
|---|--------------------------------|-------------------------------|-----------------|---|
| 1 | 6D | FM compatibility | | The ^XUTL global is exempted from VA FileMan compatibility. It is a nontranslated, completely re-createable global used in MenuMan. |
| 2 | 2D2 | * and # READs | 08/10/1989 | The ZISL* and ^%Z editor can use * and #-readers. |
| 3 | 6D | FM compatibility | 08/10/1989 | The following globals are exempt from VA FileMan compatibility: • ^%Z • ^%ZTSK • ^%ZTSCH • ^%ZOSF • ^%ZIS("C") and ^%ZIS("H") |
| 4 | 1 | ANSI | 05/14/1990 | TaskMan routines can use extended global references. |
| 5 | 2B | Exclusive & Argumentless KILL | 05/14/1990 | The Submanager of TaskMan can use exclusive KILL commands in the portion of the Submanager that is responsible for recycling the partition. |
| 6 | 2A | H XUS | 05/14/1990 | The routine %ZTM can use the HALT command. |
| 7 | 2A | OPEN, CLOSE device | 05/14/1990 | TaskMan routines can use direct OPEN and CLOSE commands. |
| 8 | 1 | ANSI | 06/18/1990 | Kernel can use operating-specific code, which uses many implementation-specific language features. |

| # | Standards Section Number | Nature of Exemption | Date Created | Description | |
|----|--------------------------------|----------------------------------|-----------------|--|--|
| 9 | 3A | Namespacing | 06/18/1990 | Kernel can export "Z" namespaced routines and XUCI*, DIDT*, and DIRCR to be renamed as % routines when installed. | |
| 10 | 2B | Exclusive & Argumentless KILL | 06/18/1990 | The Kernel login (XUS) and the error trap restore variable routines (XTER*) can use exclusive KILL statements. | |
| 11 | 4A | DUZ-array SET & KILL | 06/18/1990 | The following Kernel routines can SET or KILL the DUZ variable: | |
| | | | | • ZTM* | |
| | | | | • ZTEDIT3 | |
| | | | | XQSMD31 | |
| | | | | XQSRV | |
| | | | | • XQ1 | |
| | | | | • XQ12 | |
| 12 | 2A | OPEN, CLOSE device | 06/18/1990 | The Device Handler and Kernel Operating-specific code can issue direct OPEN and CLOSE commands. | |
| 13 | 2A | H XUS | 06/18/1990 | Kernel (Signon/Security) can issue a HALT command in the routines ZU* without using the ^XUSCLEAN entry point. | |
| 14 | 9B | %ZOSF nodes | 06/18/1990 | Kernel Operating-specific code can make direct calls to operating system routines rather than using the ^%ZOSF global. | |
| 15 | 2D2 | * & # READs | 11/29/1990 | Kernel can use a #255 READ in the ZOSV* routines. | |
| 16 | 2B | Exclusive & Argumentless KILL | 02/07/1991 | Kernel can use an exclusive KILL in the utility to clean up variables when exiting from an option. | |
| 17 | 8A | Queueing, \$I | 07/12/1993 | Kernel is granted an exemption for the XUPR-RTN-TAPE-CMP option to be non-queueable. | |
| 18 | NA | NA | 12/07/1994 | Permanent exemption for Kernel 8.0 to use the following M language Features: | |
| | | | | Merge Command | |
| | | | | \$Order with two arguments | |
| | | | | \$Get with two arguments | |
| | | | | \$Name | |
| | | | | Set \$Extract | |
| | | | | Pattern match with alternation | |

| # | Standards Section Number | Nature of Exemption | Date Created | Description |
|----|--------------------------------|---------------------|-----------------|---|
| | | | | Sorts After operator |
| | | | | Missing parameters in calling list |
| | | | | Set \$x and \$Y |
| | | | | 10k routine size |
| | | | | \$Qlength |
| | | | | \$Qsubscript |
| | | | | \$Principal |
| | | | | All Structured System Variable Names (SSVNs) |
| | | | | M standard Error Processing |
| | | | | Global subscript length not to exceed 240 character (KIDS only) or 200 characters for the remainder of Kernel. Length is determined by algorithm in 1994 draft SAC. |
| 19 | NA | NA | 12/07/1994 | Permanent exemption for Kernel Installation and Distribution System (KIDS) to Set DUZ and DUZ(0). |

264

14 Global Protection, Translation, and Journaling

An outline of a possible scheme for the management of Kernel globals is presented on the following pages.

Cookbook recommendations should also be consulted. DSM for OpenVMS sites should refer to the most recent VAX DSM Systems Guide (otherwise known as the Cookbook) for recommendations concerning global characteristics.

Kernel's recommendations and the cookbooks' recommendations should serve as examples as you manage your site's global configuration.

14.1 Globals in VAH

Table 31. Globals in VAH account—Protection, translation and journaling information

| Global Name | DSM for OpenVMS Protection | Translate? | Journal? | |
|-------------|----------------------------|---------------|------------------------------------|--|
| ^DIC | System: RWP | Yes | See VA FileMan Technical Manual | |
| | W/G/U: RW | | | |
| ^HOLIDAY | System: RWP | Yes | | |
| | W/G/U: RW | | | |
| ^TMP | System: RWP | Separate Copy | | |
| | W/G/U: RW | per CPU | | |
| ^UTILITY | System: RWP | Separate Copy | | |
| | W/G/U: RW | per CPU | | |
| ^VA | System: RWP | Yes | Yes | |
| | W/G/U: RW | | | |
| ^XMB | System: RWP | Yes | See MailMan Technical Manual | |
| | W/G/U: RW | | | |
| ^XMBS | System: RWP | Yes | See MailMan Technical Manual | |
| | W/G/U: RW | | | |
| ^XPD | System: RWP | Yes | | |
| | W/G/U: RW | | | |
| ^XTV | System: RWP | Yes | Yes | |
| | W/G/U: RW | | | |

| Global Name | DSM for OpenVMS Protection | Translate? | Journal? |
|-------------|----------------------------|---------------|----------|
| ^XTMP | System: RWP | Yes | |
| | W/G/U: RW | | |
| ^XUSEC | System: RWP | Yes | |
| | W/G/U: RW | | |
| ^XUTL | System: RWP | Separate Copy | |
| | W/G/U: RW | per CPU | |

14.2 Globals in MGR

Table 32. Globals in MGR account—Protection, translation and journaling information

| Global Name | DSM for OpenVMS Protection | Translate? | Journal? |
|-------------|----------------------------|-----------------------|----------|
| ^%ZIS | System: RWP | Yes | |
| | World: RW | | |
| | Group: RW | | |
| | UCI: RWP | | |
| ^%ZISL | System: RWP | Yes | |
| | World: RW | | |
| | Group: RW | | |
| | UCI: RWP | | |
| ^%ZOSF | System: RWP | Separate Copy per CPU | |
| | World: R | | |
| | Group: R | | |
| | UCI: RWP | | |
| ^%ZTER | System: RWP | Yes | |
| | World: RW | | |
| | Group: RW | | |
| | UCI: RWP | | |
| ^%ZTSCH | System: RWP | Yes* | |
| | World: RW | | |
| | Group: RW | | |
| | UCI: RWP | | |

| Global Name | DSM for OpenVMS Protection | Translate? | Journal? |
|-------------|----------------------------|------------|----------|
| ^%ZTSK | System: RWP | Yes* | |
| | World: RW | | |
| | Group: RW | | |
| | UCI: RWP | | |
| ^%ZUA | System: RWP | Yes | Yes |
| | World: R | | |
| | Group: RW | | |
| | UCI: RW | | |

There should be only one copy of the TaskMan globals (^%ZTSCH and ^%ZTSK) within TaskMan's reach. At VA sites, TaskMan's reach is across all CPUs. Other sites should evaluate TaskMan's reach in their configurations. Also, at DSM for OpenVMS sites, these globals should not be in a volume set that is cluster-mounted across all systems; instead, master from two nodes and DDP serve to the other

nodes. **REF:** For more information about TaskMan's reach, see the *Kernel Systems Management Guide*.

Global Protection, Translation, and Journaling

15 Software Product Security

15.1 Security Management

To protect the security of VistA systems, distribution of this software for use on any other computer system by VistA sites is prohibited. All requests for copies of Kernel for *non*-VistA use should be referred to the VistA site's local Office of Information Field Office (OIFO).

Otherwise, there are no special legal requirements involved in the use of Kernel.

15.2 Mail Groups, Alerts, and Bulletins

15.2.1 Mail Groups

The Kernel software itself does *not* create or use any specific mail groups, but it does provide fields, files, options, APIs, and utilities for creating/processing mail groups.

15.2.2 Alerts

The Kernel software does *not* make use of alerts itself, but it does provide fields, files, options, APIs, and utilities for creating/processing alerts.

15.2.3 Bulletins

The Kernel and Kernel Toolkit software distributes the following bulletins:

Table 33. Bulletins—Kernel and Kernel Toolkit

| Name | Description | Subject | Message | Parameters |
|------------|---|---|--|---|
| XDR ERROR | This bulletin is sent by the Kernel Duplicate Resolution software when an error that halts the process is encountered by a background task. It is only sent if there is an entry in the Duplicate Manager mail group' in the DUPLICATE RESOLUTION file. | ERROR DURING DUPLICATE CHECKING OR MERGE | NOWRAP This is to notify you that an error was encountered while trying to either check for duplicates or during the early merge process of the 1 file. From DA/DFN: 2 To DA/DFN: 3 4 5 WRAP 6 | 1—File from which the two records come from. 2—From record's DA/DFN. 3—To record's DA/DFN. 4—Internal value of the .01 field of the From Record. 5—Internal value of the .01 field of the To Record. 6—Error condition that was encountered. |
| XDR MERGED | This bulletin is sent by the Kernel Duplicate Resolution software when a Verified Duplicate pair is merged together. This bulletin is sent only if a package merge developer does not have a routine that sends its own customized merge message. | NOTIFICATION OF DUPLICATES MERGED | WRAP The following records from the 1 file have been merged. NOWRAP From record DA/DFN: 2 To record DA/DFN: 3 4 5 WRAP The FROM Record has now been merged to the TO Record. NOWRAP 6 | 1—File from which the two records come from. 2—From record's DA/DFN. 3—To record's DA/DFN. 4—Internal value of the .01 field of the From Record. 5—Internal value of the .01 field of the To Record. 6—Package merge error |

| Name | Description | Subject | Message | Parameters |
|--------------|--|---|---|--|
| | | | | listing header. |
| XDR VERIFIED | This bulletin is sent by the Kernel Duplicate Resolution software anytime a pair of Potential Duplicates is reviewed and the operator determines that the pair is indeed Verified Duplicates. This bulletin is sent only if a package merge developer does not have a routine that sends its own customized verified message. | NOTIFICATION OF VERIFIED DUPLICATES | WRAP The following records have been identified as Verified Duplicates of the 1 file: NOWRAP From record DA/DFN: 2 To record DA/DFN: 3 4 5 WRAP The FROM record will be merged to the TO record. Please resolve any package discrepancies so that the merge may proceed. | 1—File from which the two records come from. 2—From record's DA/DFN. 3—To record's DA/DFN. 4—Internal value of the .01 field of the From Record. 5—Internal value of the .01 field of the To Record. |
| XQSERVER | This is the standard, or default, bulletin used by the menu system to notify IRM staff and users about server request events. | Server Request Notice | A request for execution of a server option has been received. Sender: 2 Option name: 3 Subject: 4 Message #: 5 Comments: 6 | 1—Date and time in human-readable form when the server request was received. 2—Name of the sender of the server request. 3—Name of the option which was requested by Mailman. 4—Subject of the message which requested a server. 5—Internal number of the message requesting a server. 6—Comments appended to |

| Name | Description | Subject | Message | Parameters |
|---------------------|--|------------------------------------|--|--|
| | | | | the bulleting. These may include errors trapped by the server software and/or the operating system, as well as general purpose messages. |
| XTRMON | This bulletin is used by the XTRMON routine to send mail messages about routines that change in the set of routines being tracked. | Changes to routines | A check of the routines in 3 on 1 showed that 2 routines changed, Here is the list: | |
| XU-INSTALL- DONE | This bulletin sends a message back to the developers when an install has been done. | Install of package done. | Package ' 1 ' version 2 was installed at site 4 by 5 . Timing data: INIT started at 6 Pre-INIT started at 7 Pre-INIT finished at 8 Post-INIT started at 9 and finished at 3 For a TOTAL of 10 (hh:mm:ss). | |
| XUMF ERROR | This bulletin is triggered upon receipt of a Master File Notification message from the Master File Server. | Master File Server - error message | The Master File Server has received a Message Acknowledgement (MSA) segment with an Acknowledgement Code indicating an application error for the following message: HL7 Message ID: 1 | 1—Message Control ID. 2—Message from MFS. 3—Message from HL7 application, VA FileMan (FM), or other source. 4—FM error message. |

| Name | Description | Subject | Message | Parameters |
|---------------------|---|---|--|---|
| XUMF INSTITUTION | This bulletin notifies the XUMF INSTITUTION mail group that an unsolicited update message has been received and processed by the Master File Server mechanism. An INSTITUTION file (#4) entry has been added / updated. | Master File Server - update notification - INSTITUTION file | Server message: 2 HL7, FM, or other message: 3 4 This message must be investigated or the master file related to this message will be out of sync with the national standard table. The following Master File Notification (MFN) message was received and processed by the Master File Server: HL7 Message ID: 1 The following INSTITUTION (#4) file entry has been 2 : IEN: 3 STATION NUMBER: 4 UPDATED ENTRY | 1—Message ID. 2—Added or Updated. 3—Internal Entry Number. 4—STATION NUMBER. 5—NAME. 6—OFFICIAL VA NAME. 7—FACILITY TYPE. 8—OLD NAME. 9—OLD OFFICAL VA NAME. 10—OLD FACILITY TYPE. 11—INACTIVE FACILITY TYPE. 11—INACTIVE FACILITY FLAG. 12—STATE. 13—VISN. 14—PARENT FACILITY. |
| | | | CITY: 20 | • 15—OLD |

| Name | Description | Subject | Message | Parameters |
|------------|-----------------------------------|-------------------------------------|---|---|
| Name | Description | Subject | Message STATE: 12 ZIP: 22 ST. ADDR. 1 (MAILING): 23 CITY (MAILING): 24 STATE (MAILING): 25 ZIP (MAILING): 26 OLD VALUES NAME: 8 OFFICIAL VA NAME: 9 FACILITY TYPE: 10 INACTIVE FACILITY FLAG: 15 VISN: 17 PARENT FACILITY: 18 STREET ADDR. 1: 27 CITY: 28 STATE: 16 ZIP: 29 ST. ADDR. 1 (MAILING): 30 CITY (MAILING): 31 STATE (MAILING): 32 | Parameters INACTIVE FACILITY FLAG. 16—OLD STATE. 17—OLD VISN. 18—OLD PARENT FACILITY. 19—STREET ADDR. 1. 20—CITY. 22—ZIP. 23—ST. ADDR. 1 (MAILING). 24—CITY (MAILING). 25—STATE (MAILING). 26—ZIP (MAILING). 27—OLD STREET ADDR. 1. 28—OLD CITY. 29—OLD ZIP. 30—OLD ST. ADDR. 1 (MAILING). 31—OLD CITY (MAILING). 31—OLD CITY (MAILING). 31—OLD CITY (MAILING). |
| | | | (MAILING): 32 ZIP (MAILING): 33 | (MAILING). • 33—OLD ZIP (MAILING). |
| XUPROGMODE | User going into progmode message. | DROPPING INTO PROGRAMMER MODE | User # 1 has dropped into programmer mode on device 2 | 1—User name.2—Device. |
| XUS ACCESS | This bulletin is sent | A USER HAS | The user above | 1—Name of |

| Name | Description | Subject | Message | Parameters |
|----------------|--|---|---|--|
| CODE VIOLATION | by the Syntax check of the ACCESS CODE field of the USER file, whenever someone tries to assign an ACCESS CODE that is already in use for a different USER. The bulletin goes to whoever is in the MAIL GROUP, plus the user who tried to input the code. | SEEN ANOTHER USER'S ACCESS CODE | tried to assign the ACCESS CODE that already belonged to 1 . 1 should change his/her code as soon as possible, since its secrecy has now been compromised. | the USER whose ACCESS CODE was discovered. |
| XUSECURITY | This bulletin is sent by the signon system if a user uses a terminal that has SECURITY to sign on, and his DUZ(0) code is not found in the terminal's SECURITY code, as the FILE MANAGER ACCESS CODE attempts to sign on. | SIGN-ON DISALLOWED ON SECURED TERMINAL | User 1 tried to sign on to device 2 , which has SECURITY code 3 , but 1 has security code ' 4 '. Use ^UTIO to edit the device's SECURITY, if necessary. | 1—Name of User. 2—Device. 3—Device's security code. 4—User's security code. |
| XUSERDEAC | This bulletin will be sent to an assigned mail Group when a user gets deactivated. | XUSER DEACTIVATION | User name : 1 Title : 2 Service : 3 was deactivated on 4 . | 1—Name of user who gets deactivated. 2—Title. 3—Service. 4—Date of user gets deactivated. |
| XUSERTERM | This bulletin is issued whenever a message cannot be delivered after the Simple Mail Transfer Protocol "DATA" command is issued. It indicates that the "Mail From:" and RCPT (recipient) commands were | USER TERMINATION | USER 1 has been terminated as of 2 The error message was ' 3 '. | 1—Name of the remote site rejecting the message (may be intermediate relay). 2—Title and message number of message |

| Name | Description | Subject | Message | Parameters |
|-----------------------|---|---|--|--|
| | successfully issued, but that something in the header of the message was rejected, such as duplicate message ID. The error message returned by the remote receiver is included in the bulletin. | | | which was rejected. • 3—Rejection message issued by the rejecting receiver. |
| XUSIGNON | This bulletin is triggered whenever someone signs on thru 'XUS'. | USER SIGNING ON | User 2 has signed on at Device 3 . | 1—User number ('DUZ') of user signing on. 2—Name of user. 3—Device at which sign-on occurred. |
| XUSLOCK | This bulletin is triggered when the number of bad signons causes a terminal device or IP address to be "locked out". | DEVICE LOCKED DUE TO BAD SIGN-ONS | Device 1 has made 2 bad signon attempts and has been locked. The device will automatically clear after the Lockout time in the Kernel System Parameters. To make the device or IP address useable before the lockout time is up use the "CLEAR TERMINAL" or "Release IP lock" option to make the device available again. Select 3 as the device to release. | 1—Name of device being locked. 2—Number of bad signons recorded for the device. 3—Name of the device to release. |
| XUSSPKI CRL SERVER | This bulletin is sent when the CRL UPLOAD TASK has a problem. | CRL UPLOAD MESSAGE | At 2 The CRL Upload task reported the following problem. " 1 " Be sure that the "CRLService" is | 1—Error message. 2—Date time of the message. |

| Name | Description | Subject | Message | Parameters |
|-------------------------|---|--|--|---|
| | | | running on the server. Try stopping and restarting the service. It should be listening on port 10270. | |
| XUSSPKI SAN | Released with Kernel Patch XU*8.0*580, this bulletin is sent when the SUBJECT ALTERNATIVE NAME field (#501.2) in the NEW PERSON file (#200) has been changed or deleted. The bulletin is sent to users holding the PSDMGR security key. | "Subject Alternative Name" field | The "Subject Alternative Name" field in New Person File (#200) has been changed or deleted for: 3 Before: 1 After: 2 | 1—Old value before changed or deleted. 2—New value. If null, value was deleted. 3—Name of the user. |
| XUSTIME | This bulletin is triggered by the Signon system if the device being used has a "PROHIBITED SIGN-ON TIMES" value, and somebody has tried to sign on during that prohibited time period; the prohibited time frame. | SIGN-ON TO A TERMINAL DURING PROHIBITED TIME | " 2 " attempted to sign on to device 1 with code " 3 ", but the device is locked out during the time period 4 . | 1—Device name (\$1). 2—User name. 3—Access code used for sign-on. 4—Time range during which sign-on is prohibited. |
| XUTM PROBLEM DEVICES | This bulletin is used by the XUTMKA routine to report devices that TaskMan is having problems opening. | Problem Devices | This is the XUTM PROBLEM DEVICE bulletin; it reports devices that TaskMan is having problems opening. The list shows the \$I value for the device. | None |
| XUVISIT | This is the default XUESSO bulletin that is issued at the time a new visitor is entered in the NEW | A visitor has been added to your New Person File | A visitor has been added to your New Person File with no Access or Verify | 1—Title/date of this bulletin. 2—Name of the visitor. |

| Name Des | escription | Subject | Message | Parameters |
|--------------------------------|---|---------|---|---|
| (#20 is a bee and and you that | ERSON file 200). A "visitor" a user who has en validated at other VA site d is entered in ur data base, so at he or she may ok up patient ta. | | Codes. Name: 2 DUZ: 3 This visitor was authenticated at 4 , (5). This user has a DUZ of 6 on the authenticating system, and a phone number of 7 . This is the bulletin named XUVISIT. | 3—DUZ of this visitor in the New Person File. 4—Name of the site where the visitor was authenticated. 5—Number of the site where the visitor was authenticated. 6—Visitors DUZ at the authenticating site. 7—Visitor's phone number at the authenticating site. |

15.3 Remote Systems

The Kernel software provides options and utilities for accessing remote (and local) systems.

15.4 Interfaces

The Kernel software interfaces with the following VA products:

- Kernel toolkit 7.2 or higher.
- VA FileMan 21.0 or higher.
- MailMan 7.0 or higher.

There are *no* other COTS (*non*-VA) products embedded in or requiring special interfaces by this version of the Kernel software, other than those provided by the underlying operating systems.

15.5 Electronic Signatures

There are *no* electronic signatures used within the Kernel software itself but it does provide fields, files, options, APIs, and utilities for creating/processing electronic signatures.

15.6 Security Keys

For a list of security keys exported with Kernel, use the VA FileMan **Inquire to File Entries** option [DIINQUIRE] as shown in <u>Figure 17</u>.

Figure 17. Security Keys—Obtaining security key information for Kernel

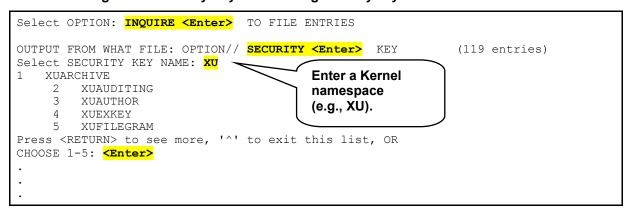


Table 34. Security Keys—Kernel and Kernel Toolkit

| Security Key | Description |
|--------------|--|
| XDR | This security key allows access to the Duplicate Resolution System. |
| XDRMGR | This security key allows a user access to the Kernel Duplicate Resolution Manager Utilities. This security key should only be given to the people responsible for management of the various Duplicate Resolution packages (e.g., Patient Registration). |
| XQAL-DELETE | This security key permits a user to delete alerts associated with another user. This key <i>must</i> be held in order for the user to have this capability. |
| XQSMDFM | This security key is required for use of the XQSMD LIMITED FM option to permit users to build some options based on VA FileMan templates. |
| XTLKZMGR | This security key unlocks the option to create/modify entries in the ICD files. |
| XTLKZUSER | This security key unlocks the Auto-Coding Utility menu [XTLKUSER]. |
| XUARCHIVE | This security key is needed to access the Archiving menu or to run any of the archiving options. |

| Security Key | Description | | |
|------------------|---|--|--|
| XUAUDITING | This security key is needed to access the Auditing menu or to run any of the Auditing options. | | |
| XUAUTHOR | This security key allows the holder to edit all existing help frames, using "^E" when the frame is displayed, as well as allowing the holder to create new frames from within the menu system. | | |
| XUEPCSEDIT | This security key is required for individuals who will enter data related to electronic prescribing of controlled substances (eCPS) for providers. CAUTION: The holder of this key CANNOT also hold the | | |
| | XUORES security key. They are exclusive keys and should <i>not</i> both be held by an individual at the same time. | | |
| XUEXKEY | This security key allows access to the XUEXKEY option. | | |
| XUFILEGRAM | This security key is needed to access the Filegram menu or to run any of the Filegram options except the View Filegram option. | | |
| XUMF INSTITUTION | This security key locks the XUMF INSTITUTION option. | | |
| XUMGR | This security key is for users who need to act as site management staff. This key gives the user access to see information that is normally only available to the user that created it. This is a partial list of its uses: | | |
| | Allows its holders to create "Routine"-type Options in the OPTION file with bracket syntax ([UCI]) for UCI-switching. | | |
| | Allows its holders to see the list of all spool file entries. | | |
| XUORES | This security key is given to Non-VistA persons that are authorized to write orders in the chart. | | |
| | This security key is typically given to licensed Physicians. | | |
| | CAUTION: DO <i>NOT</i> give this security key to anyone who has VistA access. Nor assign it to an individual option or menu. | | |
| | Should the person who holds this key become a VistA user then this key should be de-allocated. | | |
| XUPROG | Assign this security key to all users allowed to go into programmer options from the Menu system. | | |
| XUPROGMODE | This security key locks the Global List and "Programmer Mode options. | | |
| XUSCREENMAN | This security key is needed to access the ScreenMan menu. | | |
| XUSHOWSSN | This security key allows the user to enter all 9 digits of a person's Social Security Number (SSN) for look up in the NEW PERSON file (#200). Any user who does not hold this security key will not be allowed to use a 9-digit SSN lookup on the NEW PERSON file (#200). | | |
| XUSNPIMTL | This security key allows users to access the NPI (National Provider ID) Menu option [XUS NPI MENU]. This key is normally assigned to the Local NPI Maintenance Team Leader; the person with authority to assign/edit VA Provider NPIs. | | |

| Security Key | Description |
|--------------|---|
| XUSPF200 | This security key allows special privileges in the NEW PERSON file (#200). The first of these is that holders of this key do not have to enter a SSN to add a new person to the file. |
| ZTMQ | This security key allows users to use the advanced features of the TaskMan Dequeue Tasks, Requeue Tasks, and Delete Tasks options. |

15.7 File Security

File number ranges for Kernel and Kernel Toolkit are as follows:

| 3.05 - 3.084 | 19.00 - 19.2 |
|--------------|-------------------|
| 3.1 - 3.54 | 40.5 |
| 4.00 - 4.11 | 49 |
| 5.00 - 5.00 | 101.00 |
| 7 - 7.1 | 200 - 201 |
| 9.2 - 9.8 | 8932.10 - 8935.91 |
| 10 | 8980 - 8980.22 |
| 11 | 8984.1 – 8984.4 |
| 13 | 8989.2 – 8989.3 |
| 14.4 - 14.8 | 8991 – 8992.1 |
| 15 – 15.1 | |

To print File Security Access for files for Kernel, go to the programmer prompt, enter FileMan, and do the following:



NOTE: You can sort by Number and select a range of file numbers. ;Lnn gives you control over column width.

Figure 18. File Security—Sample user dialogue to obtain file security

```
Select OPTION: PRINT <Enter> FILE ENTRIES
                                         Enter a file
OUTPUT FROM WHAT FILE: FILE// <Enter>
                                         number range
                                                                Here the user
SORT BY: NAME// NUMBER
                                         within Kernel.
                                                                selected a print
START WITH NUMBER: FIRST// 1.0
                                                                template
GO TO NUMBER: LAST// 4.6
 WITHIN NUMBER, SORT BY: <Enter>
                                                                previously created.
FIRST PRINT ATTRIBUTE: [FILE
                              (Aug 01, 1990@18:41)
     1 FILE LIST
                                                             File #1
       FILE SECURITY ACCESS
     2
                              (Aug 16, 2006@11:23) User #1529 File #1
     3 FILE SECURITY CODES
                                                            File #1
CHOOSE 1-3: 2 <Enter>
                                      (Aug 16, 2006@11:23) User #1529 File #1
WANT TO EDIT 'FILE SECURITY ACCESS' TEMPLATE? No// Y <Enter> (Yes)
NAME: FILE SECURITY ACCESS Replace <Enter>
READ ACCESS: @// <Enter>
WRITE ACCESS: @// <Enter>
FIRST PRINT ATTRIBUTE: NAME; L25// NAME; L30
THEN PRINT ATTRIBUTE: NUMBER; L6// <Enter>
THEN PRINT ATTRIBUTE: DD ACCESS; L3// <Enter>
THEN PRINT ATTRIBUTE: RD ACCESS; L3// <Enter>
THEN PRINT ATTRIBUTE: WR ACCESS; L3// <Enter>
THEN PRINT ATTRIBUTE: DEL ACCESS; L3// <Enter>
THEN PRINT ATTRIBUTE: LAYGO ACCESS; L3// <Enter>
THEN PRINT ATTRIBUTE: AUDIT ACCESS; L3// <Enter>
THEN PRINT ATTRIBUTE: <Enter>
Heading (S/C): FILE SECURITY ACCESS Replace <Enter>
STORE PRINT LOGIC IN TEMPLATE: FILE
                              (Aug 01, 1990@18:41)
    1 FILE LIST
                                                           File #1
     2 FILE SECURITY ACCESS
                             (Jul 10, 2002@10:25) User #1529 File #1
CHOOSE 1-2: 2 <Enter>
                                      (Jul 10, 2002@10:25) User #1529 File #1
TEMPLATE ALREADY STORED THERE.... OK TO REPLACE? Y <Enter> (Yes)
START AT PAGE: 1// <Enter>
DEVICE: <Enter> Telnet terminal
```

Figure 19 lists the *recommended* file security settings for access to Kernel and Kernel Toolkit files.

Figure 19. File Security—Recommended Kernel file security access

| FILE SECURITY ACCESS | May 16,2 | May 16,2013 11:32 RD WR DEL LAYGO | | | PAGE 1 | | |
|---|----------------|--------------------------------------|--------|---------------|-------------|------------|-----------------|
| NAME | NUMBER | DD ACCESS | ACCESS | WK ACCESS | ACCESS | ACCESS | AUDIT ACCESS |
| PATLED ACCESS ATTEMPTS LOG | 3 05 | a | @ | @ | a | @ | |
| FAILED ACCESS ATTEMPTS LOG PROGRAMMER MODE LOG | 3.07 | <u>a</u> | @ | <u>@</u> | a | @ | |
| | 3.075 | C | Ü | C | Ü | · · | |
| | 3.076 | | | | | | |
| ERROR TRAP SUMMARY | 3.077 | | | | | | |
| SIGN-ON LOG | 3.081 | @ | @ | @ | @ | @ | @ |
| LOCKED IP or DEVICE | 3.083 | @ | @ | # | @ | @ | @ |
| FAILED SIGNON ATTEMPTS | 3.084 | @ | @ | # | @ | @ | @ |
| | 3.1 | # | @ | @ | # | @ | # |
| | 3.2 | # | | # | # | # | # |
| DA RETURN CODES | 3.22 | | | | | | |
| | 3.23 | @ | @ | @ | @ | @ | @ |
| | 3.5 | # | I | # | # | # | # |
| | 3.51 | @ | @ | @ | @ | @ | @ |
| | 3.519 | | | | | | |
| | 3.54 | | | | | | |
| INSTITUTION | 4 | @ | _ | # | @ | # | _ |
| | 4.001 | @ | @ | @ | @ | @ | @ |
| | 4.005 | | | | | | |
| STANDARD TERMINOLOGY VERSION F | | @ | @ | @ | @ | @ | @ |
| INSTITUTION ASSOCIATION TYPES | | @ | | @ | @ | @ | @ |
| FACILITY TYPE | 4.1 | @ | | # | @ | @ | @ |
| AGENCY | 4.11 | @ | _ | У | @ | @ | @ |
| STATE | 5 | # | @ | # | # | # | @ |
| POSTAL CODE | 5.12 | @ | | @ | @ | @ | @ |
| | 5.13 | @ | | @ | @ | @ | @ |
| | 7 | # | | | # | | |
| | 7.1 | # | | | # | | " |
| | 9.2 | # | _ | | # | | # |
| | 9.4 | # | I | # | # | # | # |
| | | @ | # | # | # | # | # |
| | 9.7 | п (9 | # | G G | # | т @ | # # |
| | 9.8 | # | I | # | # | # | # |
| RACE | 10 | # | | d | d | d d | |
| MARITAL STATUS | 11 13 | # | | d | d | d d | |
| RELIGION | | # @ | | d ^ | d @ | d e | a |
| FASKS | 14.4 | ٣ | | | e | @ | @ |
| JOLUME SET | 14.5 | | | | | | |
| JCI ASSOCIATION FASKMAN SITE PARAMETERS | 14.6 | | | | | | |
| | 14.7 | 0 | | a | a | a | a |
| | 14.71 14.72 | 0 | | @ | ۳ | @ @ | 0 |
| FASKMAN SNAPSHOT | 14.72 | @ @ | @ | a | a | @ @ | @ @ |
| FASK SYNC FLAG | 14.8 | ٣ | e | e | e e | G | е |
| DUPLICATE RECORD DUPLICATE RESOLUTION | 15 15.1 | a | # | @ | @ | # | |
| | 15.1 | @ # | # | <u>و</u> # | # | # | # |
| OPTION AUDIT LOG FOR OPTIONS | 19.081 | # @ | # | # | # | # | |
| | | | # | # | # | # | # |
| SECURITY KEY OPTION SCHEDULING | 19.1 19.2 | # @ | # @ | # @ | # @ | # @ | # @ |
| MENUMAN QUICK HELP | 19.2 | @ | @ | @ | @ | @ @ | @ |
| VENUMAN QUICK HELP VAME COMPONENTS | 20 | @ | # | # | # | # | e |
| NAME COMPONENTS HOLIDAY | 40.5 | # | # | # Dd | # Dd | # Dd | # |
| SERVICE/SECTION | 40.5 | # | # D | d d | d d | d d | ıT |
| PROTOCOL | 101 | # @ | ע | # | # | # | |
| PROTOCOL NEW PERSON | 200 | # | # | # | # | # | |
| NEW PERSON PERSON CLASS | 8932.1 | # @ | π | # ^ | # @ | # ^ | @ |
| PERSON CLASS PROGRAM OF STUDY | 8932.1 | <u>a</u> | | ^ | @ | ^ | @ |
| PROGRAM OF STUDY KERMIT HOLDING | 8932.2 | ٣ | # | # | # | | ਰ |
| ATTAIL HOUDING | 8980.2 | | π | π | π | | |
| OKT Digital Signatures | 0900.2 | | # | # | # | # | # |
| PKI Digital Signatures | 2020 22 | | | | | # | TT . |
| PKI CRL URLS | 8980.22 | # | # | π | " | " | " |
| PKI CRL URLS LOCAL KEYWORD | 8984.1 | | | | | | |
| PKI CRL URLS | | # @ @ | # | # @ @ | " @ @ | @ @ | " @ @ |

284 Kernel July 1995 Revised May 2013 Technical Manual

| KERNEL PARAMETERS KERNEL SYSTEM PARAMETERS XTV ROUTINE CHANGES XTV VERIFICATION PACKAGE XTV GLOBAL CHANGES XOAB ERRORS LOGGED | 8989.2 8989.3 8991 8991.19 8991.2 8991.5 | @ @ @ @ | @ @ @ | <u>.</u> | @ @ @ | @ @ @ | @ @ @ @ | |
|---|---|------------------|-------------|----------|-------------|-------------|------------------|--|
| XQAB ERRORS LOGGED ALERT ALERT TRACKING | 8991.5 8992 8992.1 | @ | @ | @ | @ | @ | @ | |



 $\begin{tabular}{ll} \textbf{NOTE:} This report was reformatted to fit the display area (smaller font). \end{tabular}$

15.8 Official Policies

To protect the security of VistA systems, distribution of this software for use on any other computer system by VistA sites is prohibited. All requests for copies of Kernel for *non*-VistA use should be referred to the VistA site's local Office of Information Field Office (OIFO).

Otherwise, there are no special legal requirements involved in the use of Kernel.

Glossary

| Term | Definition |
|--|--|
| ALPHA TESTING | In VA terminology, Alpha testing is when a VistA test software application is running in a site's account. |
| AUDIT ACCESS | A user's authorization to mark the information stored in a computer file to be audited. |
| AUDITING | Monitoring computer usage such as changes to the database and other user activity. Audit data can be logged in a number of VA FileMan and Kernel files. |
| AUTO MENU | An indication to MenuMan that the current user's menu items should be displayed automatically. When AUTO MENU is not in effect, the user must enter a question mark at the menu's select prompt to see the list of menu items. |
| BETA TESTING | In VA terminology, Beta testing is when a VistA test software application is running in a Production account. |
| CAPACITY MANAGEMENT | The process of assessing a system's capacity and evaluating its efficiency relative to workload in an attempt to optimize system performance. Kernel provides several utilities. |
| CARET | A symbol expressed as ^ (caret). In many M systems, a caret is used as an exiting tool from an option. Also, this symbol is sometimes referred to as the "up-arrow" symbol. |
| CHECKSUM | A numeric value that is the result of a mathematical computation involving the characters of a routine or file. |
| CIPHER | A system that arbitrarily represents each character as one or more other characters. |
| | (See also: ENCRYPTION.) |
| COMMON MENU | Options that are available to all users. Entering two question marks ("??") at the menu's select prompt will display any SECONDARY MENU OPTIONS available to the signed-on user along with the common options available to all users. |
| COMPILED MENU SYSTEM (^XUTL GLOBAL) | Job-specific information that is kept on each CPU so that it is readily available during the user's session. It is stored in the ^XUTL global, which is maintained by the menu system to hold commonly referenced information. The user's place within the menu trees is stored, for example, to enable navigation via menu jumping. |
| COMPUTED FIELD | This field takes data from other fields and performs a predetermined mathematical function (e.g., adding two columns together). You will not, however, see the results of the mathematical function on the screen. Only when you are printing or displaying information on the screen will you see the results for this type of field. |
| DEVICE HANDLER | The Kernel module that provides a mechanism for accessing peripherals and using them in controlled ways (e.g., user access to printers or other output devices). |

| Term | Definition |
|--------------------------------|--|
| DIFROM | VA FileMan utility that gathers all software components and changes them into routines (namespacel* routines) so that they can be exported and installed in another VA FileMan environment. |
| DOUBLE QUOTE (") | A symbol used in front of a Common option's menu text or synonym to select it from the Common menu. For example, the five character string "TBOX selects the User's Toolbox Common option. |
| DR STRING | The set of characters used to define the DR variable when calling VA FileMan. Since a series of parameters may be included within quotes as a literal string, the variable's definition is often called the DR string. To define the fields within an edit sequence, for example, the programmer may specify the fields using a DR string rather than an INPUT template. |
| DUZ(0) | A local variable that holds the FILE MANAGER ACCESS CODE of the signed-on user. |
| ENCRYPTION | Scrambling data or messages with a cipher or code so that they are unreadable without a secret key. In some cases encryption algorithms are one directional, that is, they only encode and the resulting data cannot be unscrambled (e.g., Access and Verify codes). |
| FILE ACCESS SECURITY SYSTEM | Formerly known as Part 3 of the Kernel Inits. If the File Access Security conversion has been run, file-level security for VA FileMan files is controlled by Kernel's File Access Security system, not by File Manager Access codes (i.e., FILE MANAGER ACCESS CODE field). |
| FORCED QUEUING | A device attribute indicating that the device can only accept queued tasks. If a job is sent for foreground processing, the device will reject it and prompt the user to queue the task instead. |
| GO-HOME JUMP | A menu jump that returns the user to the primary menu presented at signon. It is specified by entering two carets ("^^") at the menu's select prompt. It resembles the Rubber-band Jump but without an option specification after the carets. |
| HELP PROCESSOR | A Kernel module that provides a system for creating and displaying online documentation. It is integrated within the menu system so that help frames associated with options can be displayed with a standard query at the menu's select prompt. |
| HOST FILE SERVER (HFS) | A procedure available on layered systems whereby a file on the host system can be identified to receive output. It is implemented by the Device Handler's HFS device type. |
| INDEX (%INDEX) | A Kernel utility used to verify routines and other M code associated with a software application. Checking is done according to current ANSI MUMPS standards and VistA programming standards. This tool can be invoked through an option or from direct mode (>D ^%INDEX). |
| INIT | Initialization of a software application. INIT* routines are built by VA FileMan's DIFROM and, when run, recreate a set of files and other software components. |

| Term | Definition |
|---------------------------|--|
| JUMP | In VistA applications, the Jump command allows you to go from a particular field within an option to another field within that same option. You can also Jump from one menu option to another menu option without having to respond to all the prompts in between. To jump, type a caret ("^", uppercase-6 key on most keyboards) and then type the name of the field or option you wish to jump to. |
| | (See also GO-HOME JUMP, PHANTOM JUMP, RUBBER-BAND JUMP, or UP-ARROW JUMP.) |
| JUMP START | A logon procedure whereby the user enters the "Access code; Verify code; option" to go immediately to the target option, indicated by its menu text or synonym. The jump syntax can be used to reach an option within the menu trees by entering "Access; Verify; ^option". |
| KERMIT | A standard file transfer protocol. It is supported by Kernel and can be set up as an alternate editor. |
| MANAGER ACCOUNT | A UCI that can be referenced by non-manager accounts (e.g., production accounts). Like a library, the MGR UCI holds percent routines and globals (e.g., ^%ZOSF) for shared use by other UCIs. |
| MENU CYCLE | The process of first visiting a menu option by picking it from a menu's list of choices and then returning to the menu's select prompt. MenuMan keeps track of information (e.g., the user's place in the menu trees) according to the completion of a cycle through the menu system. |
| MENU MANAGER | The Kernel module that controls the presentation of user activities (e.g., menu choices or options). Information about each user's menu choices is stored in the Compiled Menu System, the ^XUTL global, for easy and efficient access. |
| MENU SYSTEM | The overall MenuMan logic as it functions within the Kernel framework. |
| MENU TEMPLATE | An association of options as pathway specifications to reach one or more final destination options. The final options must be executable activities and not merely menus for the template to function. Any user can define user-specific MENU templates via the corresponding Common option. |
| MENU TREES | The menu system's hierarchical tree-like structures that can be traversed or navigated, like pathways, to give users easy access to various options. |
| PAC | Programmer Access Code. An optional user attribute that can function as a second level password into programmer mode. |
| PART 3 OF THE KERNEL INIT | See FILE ACCESS SECURITY SYSTEM. |
| PATTERN MATCH | A preset formula used to test strings of data. Refer to your system's M Language Manuals for information on Pattern Match operations. |
| PHANTOM JUMP | Menu jumping in the background. Used by the menu system to check menu pathway restrictions. |

| Term | Definition |
|------------------------------|--|
| PRIMARY MENUS | The list of options presented at signon. Each user must have a PRIMARY MENU OPTION in order to sign on and reach MenuMan. Users are given primary menus by IRM. This menu should include most of the computing activities the user will need. |
| PROGRAMMER ACCESS | Privilege to become a programmer on the system and work outside many of the security controls of Kernel. Accessing programmer mode from Kernel's menus requires having the programmer's at-sign security code, which sets the variable DUZ(0) = @. |
| PROTOCOL | An entry in the PROTOCOL file (#101). Used by the Order Entry/Results Reporting (OE/RR) software to support the ordering of medical tests and other activities. Kernel includes several protocoltype options for enhanced menu displays within the OE/RR software. |
| QUEUING | Requesting that a job be processed in the background rather than in the foreground within the current session. Kernel's TaskMan module handles the queuing of tasks. |
| QUEUING REQUIRED | An option attribute that specifies that the option must be processed by TaskMan (the option can only be queued). The option can be invoked and the job prepared for processing, but the output can only be generated during the specified time periods. |
| RESOURCE | A method that enables sequential processing of tasks. The processing is accomplished with a RES device type designed by the application programmer and implemented by IRM. The process is controlled via the RESOURCE file (#3.54). |
| RUBBER-BAND JUMP | A menu jump used to go out to an option and then return, in a bouncing motion. The syntax of the jump is two carets ("^^", uppercase-6 on most keyboards) followed by an option's menu text or synonym (e.g., ^^Print Option File). If the two carets are not followed by an option specification, the user is returned to the primary menu. |
| | (See also: GO-HOME JUMP.) |
| SCHEDULING OPTIONS | A way of ordering TaskMan to run an option at a designated time with a specified rescheduling frequency (e.g., once per week). |
| SCROLL/NO SCROLL | The Scroll/No Scroll button (also called Hold Screen) allows the user to "stop" (No Scroll) the terminal screen when large amounts of data are displayed too fast to read and "restart" (Scroll) when the user wishes to continue. |
| SECONDARY MENU OPTIONS | Options assigned to individual users to tailor their menu choices. If a user needs a few options in addition to those available on the primary menu, the options can be assigned as secondary options. To facilitate menu jumping, secondary menus should be specific activities, not elaborate and deep menu trees. |
| SECURE MENU DELEGATION (SMD) | A controlled system whereby menus and keys can be allocated by people other than IRM staff (e.g., application coordinators) who have been so authorized. SMD is a part of MenuMan. |

| Term | Definition |
|----------------------|---|
| SERVER OPTION | In VistA, an entry in the OPTION file (#19). An automated mail protocol that is activated by sending a message to the server with the "S.server" syntax. A server option's activity is specified in the OPTION file (#19) and can be the running of a routine or the placement of data into a file. |
| SIGNON/SECURITY | The Kernel module that regulates access to the menu system. It performs a number of checks to determine whether access can be permitted at a particular time. A log of signons is maintained. |
| SPECIAL QUEUEING | An option attribute indicating that TaskMan should automatically run the option whenever the system reboots. |
| SPOOLER | An entry in the DEVICE file (#3.5). It uses the associated operating system's spool facility, whether it's a global, device, or host file. Kernel manages spooling so that the underlying OS mechanism is transparent. In any environment, the same method can be used to send output to the spooler. Kernel will subsequently transfer the text to a global for subsequent despooling (printing). |
| SYNONYM | In VistA, a field in the OPTION file (#19). Options can be selected by their menu text or synonym. |
| | (See also: MENU TEXT.) |
| TASKMAN | The Kernel module that schedules and processes background tasks (a.k.a. Task Manager). |
| TIMED READ | The amount of time Kernel will wait for a user response to an interactive READ command before starting to halt the process. |
| UP-ARROW JUMP | In the menu system, entering a carets ("^", uppercase-6 on most keyboards) followed by an option name accomplishes a jump to the target option without needing to take the usual steps through the menu pathway. |
| Z EDITOR (^%Z) | A Kernel tool used to edit routines or globals. It can be invoked with an option, or from direct mode after loading a routine with >X ^%Z. |
| ZOSF GLOBAL (^%ZOSF) | The Operating System File—a manager account global distributed with Kernel to provide an interface between VistA software and the underlying operating system. This global is built during Kernel installation when running the manager setup routine (ZTMGRSET). The nodes of the global are filled-in with operating system-specific code to enable interaction with the operating system. Nodes in the ^%ZOSF global can be referenced by application programmers so that separate versions of the software need not be written for each operating system. |



REF: For a list of commonly used terms and definitions, see the OIT Master Glossary VA Intranet Website: http://vaww.oed.wss.va.gov/process/OIT%20Master%20Glossary/Home.aspx

For a list of commonly used acronyms, see the VA Acronym Lookup Intranet Website: http://vaww1.va.gov/Acronyms/index.cfm

Index

| | %ZTMS7 Routine, 22 |
|------------------------|--|
| 0/ | %ZTMSH Routine, 22 |
| % | · |
| %INDEX Utility, 95 | ٨ |
| %XUCI, 319 | • |
| %Z Editor, 95 | ^%ET Global, 321 |
| %ZIS Routine, 18 | ^%IS Global, 321 |
| %ZIS1 Routine, 19 | ^%SY Global, 321 |
| %ZIS2 Routine, 19 | ^%Z, 320 |
| %ZIS3 Routine, 19 | ^%Z Global, 331 |
| %ZIS4, 319 | ^%ZIS Global, 24, 81 |
| %ZIS5 Routine, 19 | ^%ZIS("C") Global, 331 |
| %ZIS6 Routine, 19 | ^%ZIS("H") Global, 331 |
| %ZIS7 Routine, 19 | ^%ZISL Global, 82, 89 |
| %ZISC Routine, 19 | ^%ZOSF Global, 83, 293, 319, 320, 331, 332 |
| %ZISP Routine, 19 | ^%ZTER Global, 82 |
| %ZISS Routine, 19 | ^%ZTSCH Global, 83, 320, 331, 338 |
| %ZISS1 Routine, 19 | ^%ZTSK Global, 82, 96, 320, 331, 338 |
| %ZISS2 Routine, 19 | ^%ZUA, 320 |
| %ZISUTL Routine, 19 | ^%ZUA Global, 82, 292 |
| %ZOSF("TEST") Node, 95 | ^CPU Global, 321 |
| %ZOSV, 319 | ^DIC Global, 79 |
| %ZTER Routine, 20 | ^DIC Global;, 84 |
| %ZTER1 Routine, 20 | ^DIZ Global, 79 |
| %ZTLOAD Routine, 20 | ^HOLIDAY Global, 80 |
| %ZTLOAD1 Routine, 20 | ^RTH Global, 321 |
| %ZTLOAD2 Routine, 20 | ^SPOOL Global, 321 |
| %ZTLOAD3 Routine, 20 | ^SYS Global, 321 |
| %ZTLOAD4 Routine, 20 | ^TMP Global, 83 |
| %ZTLOAD5 Routine, 20 | ^VA Global, 81 |
| %ZTLOAD6 Routine, 20 | ^XMB Global, 84 |
| %ZTLOAD7 Routine, 21 | ^XPD Global, 80 |
| %ZTM, 319 | ^XT Global, 80 |
| %ZTM Routine, 21 | ^XTMP Global, 83, 175, 195 |
| %ZTM0 Routine, 21 | ^XTV Global, 80 |
| %ZTM1 Routine, 21 | ^XUSEC Global, 81 |
| %ZTM2 Routine, 21 | ^XUTL Global, 83, 331 |
| %ZTM3 Routine, 21 | |
| %ZTM4 Routine, 21 | Α |
| %ZTM5 Routine, 21 | A |
| %ZTM6 Routine, 21 | Access Code, 154, 216 |
| %ZTMOVE Routine, 21 | Accounts |
| %ZTMS Routine, 22 | Manager, 320 |
| %ZTMS0 Routine, 22 | Manger Account Routines, 18 |
| %ZTMS1 Routine, 22 | Production Account Routines, 26 |
| %ZTMS2 Routine, 22 | Acronyms |
| %ZTMS3 Routine, 22 | Intranet Website, 360 |
| %ZTMS4 Routine, 22 | • |
| July 1995 | Kernel 292 |
| Revised May 2013 | Technical Manual |

Version 8.0

ACTIVE by Custodial Package Option, 322 Clean Task File Option, 291 Add a New User to the System Option, 11 Clear All Users at Startup Option, 291 Additional Files Installed During Virgin Installation, 110 Access, 154, 216 Routines Installed by Virgin Install, 75 Verify, 8, 154, 216 ADP Security Key, 193, 195, 196, 197 Contents, ix AGENCY CODE Field, 5 Core Applications Menu, 112, 115 COUNTY CODE File (#5.13), 93, 169 AGENCY File (#4.11, 79 AGENCY File (#4.11), 92 Custodial Package Menu, 322 ALERT CRITICAL TEXT file (#8992.3), 81, D ALERT File (#8992), 80, 106, 184 ALERT RECIPIENT TYPE file (#8992.2), 81, DA RETURN CODES File (#3.22), 81, 88 DA RETURNS CODE File (#3.22), 203 ALERT TRACKING File (#8992.1), 81, 107, Data Dictionary 183, 185, 188 Data Dictionary Utilities Menu, xx Alerts, 340 Listings, xx ALERTS File (#8992), 187 DBA Approvals, 321 ALPHA/BETA TEST PACKAGE Multiple DBA IA CUSTODIAL MENU, 322 Field (#32), 182 DBA IA CUSTODIAL Option, 322 Application Program Interfaces (APIs), 293 DBA IA INQUIRY Option, 323 Archiving, 290 DBA IA ISC Menu, 322, 323, 324 ASK DEVICE TYPE AT SIGN-ON Field, 5 DBA IA SUBSCRIBER MENU, 324 Assumptions, xx DBA IA SUBSCRIBER Option, 324 AUDIT LOG FOR OPTIONS File (#19.081), DBA Menu, 322, 323, 324 81,98 Deactivate a User Option, 291 Audit Menu, 325 DEFAULT # OF ATTEMPTS Field, 6 Audited Options Purge Option, 290 DEFAULT AUTO-MENU Field, 6 Audit-related site parameters, 14 DEFAULT Field, 4 AUTO-GENERATE ACCESS CODES Field, 5 DEFAULT INSTITUTION Field, 6 Automatic Deactivation of Users Option, 290 DEFAULT LANGUAGE Field, 6 DEFAULT LOCK-OUT TIME Field, 6 DEFAULT MULTIPLE SIGN-ON Field, 6 В DEFAULT TIMED-READ (SECONDS) Field, BINARY OBJECT File (#8995.9), 81 BUILD File (#9.6), 31, 80, 94, 172, 173, 175, DEFAULT TYPE-AHEAD Field, 7 176, 177, 292 Delete Error Log Option, 291 BULLETIN File (#3.6), 90 Delete Old (>14 d) Alerts Option, 291 Bulletins, 341 DEVICE ATTRIBUTES Message, 5 DEVICE Field, 88 XUSSPKI SAN, 348 BYPASS DEVICE LOCK-OUT Field, 5, 6 DEVICE File (#3.5), 5, 6, 7, 23, 81, 87, 88, 328, 329 Device Handler, 89, 320, 329, 332 C Device Management Menu, 112, 116 DEVICE TO AUDIT (Multiple) Field, 16 Callable Entry Points, 293 DEVICE TO AUDIT Field, 7 Callout Boxes, xviii DIALOG File (#.84), 329 CHECKSUM REPORT Field, 202 DIINOUIRE Option, 350 Clean Error Log over Range of Dates Option, Direct Mode Utilities, 309 290 Disclaimers, xvi Clean Error Trap Option, 291 Display User Characteristics Option, 52 Clean Old Job Nodes in 'XUTL Option, 290

| Documentation | |
|---|--|
| History, iii | F |
| Information Sources | Г |
| Files | FACILITY TYPE File (#4.1), 79, 92 |
| Security Access, 352 | FAILED ACCESS ATTEMPT AUDIT Field, 16 |
| Symbols, xvii | FAILED ACCESS ATTEMPTS Field, 7 |
| Documentation Conventions, xvii | FAILED ACCESS ATTEMPTS LOG File |
| Documentation Navigation, xix | (#3.05), 82, 85 |
| DOMAIN File (#4.2), 84, 110 | Failed Access Attempts Log Purge Option, 291 |
| DR Variable, 9 | FAILED SIGNON ATTEMPTS File (#3.084), |
| DT Variable, 327 | 86 |
| DTIME Variable, 327 | Fields |
| DUPLICATE RECORD File (#15), 81, 97, 98, | AGENCY CODE, 5 |
| 160, 162, 163, 164, 166 | ALPHA/BETA TEST PACKAGE multiple |
| DUPLICATE RESOLUTION File (#15.1), 81, | (#32), 182 |
| 98, 164 | ASK DEVICE TYPE AT SIGN-ON, 5 |
| DUZ, 332 | AUTO-GENERATE ACCESS CODES, 5 |
| DUZ Variable, 327, 333 | BYPASS DEVICE LOCK-OUT, 5, 6 |
| DUZ("AG") Variable, 327 | CHECKSUM REPORT, 202 |
| DUZ("AUTO") Variable, 329 | DEFAULT, 4 |
| DUZ("LANG") Variable, 6, 329 | DEFAULT # OF ATTEMPTS, 6 |
| DUZ(0) Variable, 327, 333 | DEFAULT AUTO-MENU, 6 |
| DUZ(2) Variable, 6, 327 | DEFAULT INSTITUTION, 6 |
| (_/ ,, ., | DEFAULT LANGUAGE, 6 |
| _ | DEFAULT LOCK-OUT TIME, 6 |
| E | DEFAULT MULTIPLE SIGN-ON, 6 |
| EDIT HISTORY (Multiple) Field, 95 | DEFAULT TIMED-READ (SECONDS), 7 |
| Edit Site IP lockout Option, 8 | DEFAULT TYPE-AHEAD, 7 |
| Edit User Characteristics Option, 11 | DEVICE, 88 |
| - | · |
| Editors | DEVICE TO AUDIT, 7 |
| %Z, 95 | DEVICE TO AUDIT (Multiple), 16 |
| Electronic Signatures, 350 | EDIT HISTORY (Multiple), 95 |
| Enter/Edit Kernel Site Parameters Option, 14, | FAILED ACCESS ATTEMPT AUDIT, 16 |
| 17 EDDOD LOG E'1, (#2.075), 92, 95 | FAILED ACCESS ATTEMPTS, 7 |
| ERROR LOG File (#3.075), 82, 85 | FILE MANAGER ACCESS CODE, 327 |
| ERROR MESSAGES File (#3.076), 82, 86 | INITIATE AUDIT, 7, 15 |
| Error Trap Display Option, 52 | INTERACTIVE USER'S PRIORITY, 7 |
| ERROR TRAP SUMMARY File (#3.077), 86 | IP SECURITY ON, 8 |
| ES Anonymous Directories, xxi | LAST SIGN-ON, 5 |
| Establish System Audit Parameters Option, 14 | LIFETIME OF VERIFY CODE, 8 |
| EVE Menu, 112, 113, 115 | LOG RESOURCE USAGE?, 8 |
| Exemptions | LOG SYSTEM RT?, 8, 10 |
| SACC, 331 | MAX SIGNON ALLOWED, 8, 10 |
| Exported Options, 112 | MAX SPOOL DOCUMENT LIFE-SPAN, 9, |
| Extended-Action Options, 154 | 17 |
| External Relations, 319 | MAX SPOOL DOCUMENTS PER USER, 8, |
| Kernel | 17 |
| Other VistA Software, 319 | MAX SPOOL LINES PER USER, 9, 17 |
| M Operating Systems, 319 | NAMESPACE TO AUDIT, 9 |
| | NAMESPACE TO AUDIT (Multiple), 15, 16 |
| | NEW PERSON IDENTIFIERS 9 |

| OPTION AUDIT, 9, 15, 16 | ERROR TRAP SUMMARY (#3.077), 86 |
|--|---|
| OPTION TO AUDIT (Multiple), 9, 15, 16 | FACILITY TYPE (#4.1), 79, 92 |
| OUT OF SERVICE?, 5 | FAILED ACCESS ATTEMPTS LOG |
| PATCH APPLICATION HISTORY | (#3.05), 82, 85 |
| (Multiple), 94 | FAILED SIGNON ATTEMPTS (#3.084), 86 |
| PERFORM DEVICE CHECKING, 5 | Globals, 79 |
| PROHIBITED TIMES FOR SIGN-ON, 5 | HELP FRAME (#9.2), 79, 93 |
| REPLACEMENT, 4, 11 | HOLIDAY (#40.5), 80, 100 |
| ROUTINE MONITORING, ROUTINE N- | INSTALL (#9.7), 31, 80, 94 |
| SPACE TO MONITOR, 10 | INSTITUTION (#4), 79, 90, 92 |
| SCHEDULING RECOMMENDED (#209), | INSTITUTION ASSOCIATION TYPES |
| 218, 219 | (#4.05), 91 |
| SECURITY, 5 | KERMIT HOLDING (#8980), 79, 102 |
| SUBTYPE, 88 | Kernel |
| TERMINATE AUDIT, 10, 15 | Site Parameters File Changes, 3 |
| USER TO AUDIT, 10 | KERNEL PARAMETERS (#8989.2), 4, 11, |
| USER TO AUDIT (Multiple), 15, 16 | 80, 104 |
| VERSION (Multiple), 94 | KERNEL SYSTEM PARAMETERS |
| VOLUME SET (Multiple), 8, 10 | (#8989.3), 3, 4, 67, 80, 98, 104 |
| XUEDIT CHARACTERISTICS, 11 | LINE/PORT ADDRESS (#3.23), 81, 88 |
| XUNEW USER, 11 | LOCAL KEYWORD (#8984.1), 80, 103 |
| XUREACT USER, 11 | LOCAL LOOKUP (#8984.4), 80, 104 |
| XUSER COMPUTER ACCOUNT, 11 | LOCAL SHORTCUT (#8984.2), 80, 103 |
| Figures, xiii | LOCAL SYNONYM (#8984.3), 80, 104 |
| FILE MANAGER ACCESS CODE Field, 327 | LOCKED IP or DEVICE (#3.083), 86 |
| Filegrams Menu, 325 | MAIL GROUP (#3.8), 84, 110 |
| FileMan | MAILMAN SITE PARAMETERS (#4.3), 3 |
| File Protection, 352 | MARITAL STATUS (#11), 84, 95, 111 |
| Files | MASTER FILE PARAMETERS (#4.001), 90 |
| PATIENT (#2), 168 | MD5 Signature (#4.005), 91 |
| Files, 78, 85 | MENUMAN QUICK HELP (#19.8), 99 |
| AGENCY (#4.11), 79, 92 | MUMPS OPERATING SYSTEM (#.7), 67 |
| ALERT (#8992), 80, 106 | NEW PERSON (#200), 5, 6, 9, 65, 81, 85, 87, |
| ALERT CRITICAL TEXT (8992.3), 81, 108 | 101, 106, 154 |
| ALERT RECIPIENT TYPE (8992.2), 81, 107 | OPTION (#19), 79, 98, 154, 155 |
| ALERT TRACKING (#8992.1), 81, 107 | OPTION SCHEDULING (#19.2), 67, 79, 99 |
| AUDIT LOG FOR OPTIONS (#19.081), 81, | OPTION TOTALS (#20), 99 |
| 98 | PACKAGE (#9.4), 79, 94 |
| BINARY OBJECT (#8995.9), 81 | PARAMETER DEFINITION (#8989.51), 12, |
| BUILD (#9.6), 31, 80, 94 | 14 |
| BULLETIN (#3.6), 90 | PATIENT (#2), 166 |
| COUNTY CODE (#5.13), 93 | PERSON CLASS (#8932.1), 102 |
| DA RETURN CODES (#3.22), 81, 88 | PKI CRL URLS (#8980.22), 103 |
| DEVICE (#3.5), 5, 6, 7, 23, 81, 87, 88 | PKI Digital Signatures (#8980.2), 103 |
| DOMAIN (#4.2), 84, 110 | POSTAL CODE (#5), 92 |
| DUPLICATE RECORD (#15), 81, 97, 98, | PROGRAM OF STUD (#8932.2), 102 |
| 160, 162, 163, 164, 166 | PROGRAMMER MODE LOG (#3.07), 82, |
| DUPLICATE RESOLUTION (#15.1), 81, 98, | 85 |
| 164 | PROTOCOL (#101), 101 |
| ERROR LOG (#3.075), 82, 85 | PROVIDER CLASS (#7), 84, 93, 110 |
| FRROR MESSAGES (#3.076) 82-86 | RΔCF (#10) 84 95 111 |

| RAI MDS MONITOR (#46.11), 100 | BUILD (#9.6), 173 |
|---|---------------------------------|
| RELIGION (#13), 84, 96, 111 | Files |
| REMOTE PROCEDURE (#8994), 108 | BUILD (#9.6), 173 |
| RESOURCE (#3.54), 82, 89 | Files |
| ROUTINE (#9.8), 79, 95 | BUILD (#9.6), 175 |
| SECURITY KEY (#19.1), 79, 99 | Files |
| SERVICE/SECTION (#49), 79, 101 | INSTALL (#9.7), 175 |
| SIGN-ON LOG (#3.081), 81, 86 | Files |
| SPECIALITY (#7.1), 84, 93, 110 | PACKAGE (#9.4), 175 |
| SPOOL DATA (#3.519), 89 | Files |
| SPOOL DOCUMENT (#3.51), 89 | BUILD (#9.6), 176 |
| STANDARD TERMINOLOGY VERSION F | Files |
| (#4.009), 91 | INSTALL (#9.7), 176 |
| STATE (#5), 84, 92, 110 | Files |
| TASK SYNC FLAG (#14.8), 82, 97 | BUILD (#9.6), 176 |
| TASKMAN MONITOR (#14.71), 81 | Files |
| TASKMAN SITE PARAMETERS (#14.7), | BUILD (#9.6), 176 |
| 18, 81, 97 | Files |
| TASKMAN SNAPSHOT (#14.72), 82, 97 | ROUTINE (#9.8), 176 |
| TASKS (#14.4), 82, 96 | Files |
| TERMINAL TYPE (#3.2), 81, 87, 88 | ROUTINE (#9.8), 176 |
| TITLE (#3.1), 79, 87 | Files |
| UCI ASSOCIATION (#14.6), 18, 67, 81, 96 | BUILD (#9.6), 177 |
| USER CLASS (#201), 101 | Files |
| Virgin Installations, 110 | INSTALL (#9.7), 177 |
| VOLUME SET (#14.5), 18, 67, 81, 96 | Files |
| XQAB ERRORS LOGGED (#8991.5), 80, | BUILD (#9.6), 177 |
| 106 | Files |
| XTV GLOBAL CHANGES (#8991.2), 80, | ROUTINE (#9.8), 177 |
| 105 | Files |
| XTV ROUTINE CHANGES (#8991), 80, 105 | KERNEL SYSTEM PARAMETERS |
| XTV VERIFICATION PACKAGE | (#8989.3), 182 |
| (#8991.19), 80, 105 | Files |
| XUEPCS DATA (#8991.6), 106, 159 | ALERT TRACKING (#8992.1), 183 |
| XUEPCS PSDRPH AUDIT (#8991.7), 106, | Files |
| 159 | ALERT TRACKING (#8992.1), 183 |
| Files | Files |
| COUNTY CODE (#5.13), 169 | ALERT (#8992), 184 |
| Files | Files |
| STATE (#5), 169 | ALERT TRACKING (#8992.1), 185 |
| Files | Files |
| STATE (#5), 169 | ALERT TRACKING (#8992.1), 185 |
| Files | Files |
| POSTAL CODE (#5.12), 170 | ALERTS (#8992), 187 |
| Files | Files |
| PARAMETER DEFINITION (#8989.51), 170 | ALERTS (#8992), 187 |
| Files | Files |
| INSTALL (#9.7), 172 | ALERT TRACKING (#8992.1), 188 |
| Files PLULD (#0.6), 172 | Files |
| BUILD (#9.6), 172 Files | HELP FRAME (#9.2), 193 Files |
| THES | 1,1168 |

| OPTION (#19), 194 | Files |
|------------------------------------|--------------------------|
| Files | OPTION (#19), 216 |
| OPTION (#19), 194 | Files |
| Files | NEW PERSON (#200), 216 |
| OPTION (#19), 195 | Files |
| Files | NEW PERSON (#200), 219 |
| PROTOCOL (#101), 195 | Files |
| Files | NEW PERSON (#200), 219 |
| OPTION (#19), 196 | Files |
| Files | INSTITUTION (#4), 221 |
| PROTOCOL (#101), 196 | Files |
| Files | INSTITUTION (#4), 221 |
| OPTION (#19), 197 | Files |
| Files | KERNEL SYSTEM PARAMETERS |
| OPTION (#19), 197 | (#8989.3), 223 |
| Files | (#8989.3), 223 Files |
| NEW PERSON (#200), 201 | KERNEL SYSTEM PARAMETERS |
| Files | (#8989.3), 223 |
| ROUTINE (#9.8), 202 | (#6969.3), 223 Files |
| Files | OPTION (#19), 246 |
| ROUTINE (#9.8), 202 | Files |
| Files | NEW PERSON (#200), 247 |
| | Files |
| ROUTINE (#9.8), 202 Files | NEW PERSON (#200), 247 |
| ROUTINE (#9.8), 202 | Files |
| Files | NEW PERSON (#200), 247 |
| DA RETURNS CODE (#3.22), 203 | Files |
| Files | NEW PERSON (#200), 248 |
| OPTION (#19), 203 | Files |
| Files | NEW PERSON (#200), 248 |
| INSTITUTION (#4), 205 | Files |
| Files | NEW PERSON (#200), 248 |
| XUEPCS DATA (#8991.6), 206 | Files |
| Files | NEW PERSON (#200), 253 |
| XUEPCS PSDRPH AUDIT (#8991.7), 208 | Files |
| Files | NEW PERSON (#200), 254 |
| SIGN-ON LOG (#3.081), 211 | Files |
| Files | NEW PERSON (#200), 254 |
| OPTION (#19), 211 | Files |
| Files | NEW PERSON (#200), 262 |
| KERNEL SYSTEM PARAMETERS | Files |
| (#8989.3), 213 | Purging, 290 |
| Files | Files |
| OPTION SCHEDULING (#19.2), 213 | INSTALL (#9.7), 292 |
| Files | Files |
| KERNEL SYSTEM PARAMETERS | BUILD (#9.6), 292 |
| (#8989.3), 213 | Files |
| Files | NEW PERSON (#200), 315 |
| NEW PERSON (#200), 214 | Files |
| Files | NEW PERSON (#200), 327 |
| NEW PERSON (#200), 214 | Files |
| 1,2,1,1,2,0011 (1,200), 217 | 1 1100 |

| DEVICE (#3.5), 328 | ^XUTL, 83, 331 | |
|-------------------------------------|---|--|
| Files | Cleanup, 290 | |
| TERMINAL TYPE (#3.2), 328 | Exempt From VA FileMan Compatibility, | |
| Files | 331 | |
| LANGUAGE (#.85), 329 | Journaling, 336 | |
| Files | Management, 336 | |
| DIALOG file (#.84), 329 | Manager Account, 320 | |
| Files | MGR Account, 337 | |
| DEVICE (#3.5), 329 | Non-VA-FileMan-compatible Storage, 79, 83 | |
| Files | Operating System, 320, 321 | |
| TERMINAL TYPE (#3.2), 329 | Protection, 336 | |
| Files | Storage | |
| TERMINAL TYPE (#3.2), 329 | Used for Additional Files During Virgin | |
| Files | Install, 84 | |
| NEW PERSON (#200), 348 | Translation, 336 | |
| Files | VAH Account, 336 | |
| Security, 352 | XTMP, 172 | |
| Files | Glossary, 356 | |
| Security Access, 352 | Intranet Website, 360 | |
| • | , | |
| G | Н | |
| Clabala 70 | IIala | |
| Globals, 79 | Help | |
| ^%ET, 321 | At Prompts, xx | |
| ^%IS, 321 | Online, xx | |
| ^%SY, 321 | Question Marks, xx | |
| ^%Z, 331 | HELP FRAME File (#9.2), 79, 93, 193 | |
| ^%ZIS, 24, 81 | History, Revisions to Documentation and | |
| ^%ZIS("C"), 331 | Patches, iii | |
| ^%ZIS("H"), 331 | HOLIDAY File (#40.5), 80, 100 | |
| ^% ZISL, 82, 89 | Home Pages | |
| ^%ZOSF, 83, 293, 319, 320, 331, 332 | Acronyms Intranet Website, 360 | |
| ^% ZTER, 82 | Adobe Website, xxi | |
| ^%ZTSCH, 83, 320, 331, 338 | Glossary Intranet Website, 360 | |
| ^%ZTSK, 82, 96, 320, 331, 338 | Kernel Website, xxi | |
| ^%ZUA, 82, 292 | VHA Software Document Library (VDL) | |
| ^CPU, 321 | Website, xxi | |
| ^DIC, 79, 84 | VistA Development Website, xvi | |
| ^DIZ, 79 | How to | |
| ^HOLIDAY, 80 | Obtain | |
| ^RTH, 321 | Files Security Access, 352 | |
| ^SPOOL, 321 | Obtain Technical Information Online, xix | |
| ^SYS, 321 | Use this Manual, xv | |
| ^TMP, 83 | | |
| ^VA, 81 | 1 | |
| ^XMB, 84 | • | |
| ^XPD, 80 | Implementation, 3 | |
| ^XT, 80 | Independence of Options, 325 | |
| ^XTMP, 83, 175, 195 | Information Sources | |
| ^XTV, 80 | Documentation | |
| ^XUSEC, 81 | Files | |

Kernel Technical Manual Version 8.0

| Software, 319 ons, 325 agrams, 113 ots, 112 ns, 349 ions, 331 s File Changes, 3 Variables, 327 METERS File (#8989.2), 4, 11, |
|---|
| ons, 325 agrams, 113 ots, 112 as, 349 ions, 331 s File Changes, 3 Variables, 327 |
| ons, 325 agrams, 113 ots, 112 as, 349 ions, 331 s File Changes, 3 Variables, 327 |
| ons, 325 agrams, 113 ots, 112 as, 349 ions, 331 s File Changes, 3 Variables, 327 |
| agrams, 113 ots, 112 ns, 349 ions, 331 s File Changes, 3 Variables, 327 |
| ots, 112 ns, 349 ions, 331 s File Changes, 3 Variables, 327 |
| ions, 349 ions, 331 s File Changes, 3 Variables, 327 |
| ions, 331 s File Changes, 3 Variables, 327 |
| ions, 331 s File Changes, 3 Variables, 327 |
| s File Changes, 3 Variables, 327 |
| s File Changes, 3 Variables, 327 |
| Variables, 327 |
| |
| METERS File (#8989.2), 4, 11, |
| |
| |
| EM PARAMETERS File |
| , 67, 80, 98, 104, 182, 213, 223 |
| |
| Menu, 325 |
| 1, 325 |
| |
| |
| |
| e (#.85), 329 |
| Field, 5 |
| nts, xvi |
| ERIFY CODE Field, 8 |
| DRESS File (#3.23), 81, 88 |
| es Option, xx |
| ORD File (#8984.1, 80 |
| ORD File (#8984.1), 103 |
| P File (#8984.4, 80 |
| P File (#8984.4), 104 |
| CUT File (#8984.2, 80 |
| CUT File (#8984.2), 103 |
| YM File (#8984.3, 80 |
| YM File (#8984.3), 104 |
| DEVICE File (#3.083), 86 |
| E USAGE? Field, 8 |
| T? Field, 8, 10 |
| , , |
| |
| |
| 1. (42.0) 04.110 |
| ile (#3.8), 84, 110 |
| |
| |
| E PARAMETERS File (#4.3), 3 |
| |
| E PARAMETERS File (#4.3), 3 |
| 1. (42.0) 04.110 |
| YM YM DEV E U T? |

July 1995 Kernel
Revised May 2013 Technical Manual
Version 8.0

MARITAL STATUS File (#11), 84, 95, 111 XUMAINT, 112, 118 MASTER FILE PARAMETERS File (#4.001), XUPROG, 112, 128 XUSER, 112, 146 MAX SIGNON ALLOWED Field, 8, 10 XUSITEMGR, 112, 123 MAX SPOOL DOCUMENT LIFE-SPAN Field, XU-SPL-MGR, 112, 136 XUSPY, 112, 137 MAX SPOOL DOCUMENTS PER USER XUTIO, 112, 116 Field, 8, 17 XUTM MGR, 112, 143 MAX SPOOL LINES PER USER Field, 9, 17 ZTMQUEUABLE OPTIONS, 113, 150 MD5 Signature File (#4.005), 91 Messages Menu Management Menu, 112, 118 DEVICE ATTRIBUTES, 5 Menu Structure, 112 MUMPS OPERATING SYSTEM File (#.7), 67 MENUMAN QUICK HELP File (#19.8), 99 Menus N Audit Menu, 325 Core Applications, 112, 115 NAME COMPONENTS File (#20), 99 Custodial Package Menu, 322 NAMESPACE TO AUDIT (Multiple) Field, 15, Data Dictionary Utilities, xx DBA, 322, 323, 324 NAMESPACE TO AUDIT Field, 9 DBA IA CUSTODIAL MENU, 322 NEW PERSON File (#200), 5, 6, 9, 65, 81, 85, DBA IA ISC, 322, 323, 324 87, 101, 106, 154, 201, 214, 216, 219, 247, DBA IA SUBSCRIBER MENU, 324 248, 253, 254, 262, 315, 327, 348 DBA Option, 322, 323, 324 NEW PERSON IDENTIFIERS Field, 9 Device Management, 112, 116 **Nodes** EVE, 112, 113, 115 %ZOSF("TEST"), 95 Exported, 112 Filegrams, 325 0 Integration Agreements Menu, 322, 323, 324 KIDS Installation Menu, 325 Obtaining KIDS Main Menu, 325 Data Dictionary Listings, xx Locked, 325 Official Policies, 355 Menu Management, 112, 118 Online Menu Tree Diagrams, 113 Documentation, xx Menu Tree Roots, 112 Technical Information, How to Obtain, xix Operations Management, 112, 123 Operating System Globals, 321 Parent of Queuable Options, 113, 150 Operations Management Menu, 112, 123 Programmer Options, 112, 128, 325 OPTION AUDIT Field, 9, 15, 16 ScreenMan, 325 OPTION File (#19), 79, 98, 154, 155, 194, 195, Spool Management, 112, 136 196, 197, 203, 211, 216, 246 Subscriber Package Menu, 324 OPTION SCHEDULING File (#19.2), 67, 79, SYSTEM COMMAND OPTIONS, 113, 151 99, 213 System Security, 112, 137 OPTION TO AUDIT (Multiple) Field, 9, 15, 16 Systems Manager Menu, 112, 115 **Options** Taskman Management, 112, 143 ACTIVE by Custodial Package, 322 Add a New User to the System, 11 Systems Manager Menu [EVE], 112 Attached to Menus for Other Software, 156 User Management, 112, 146 Audit Menu, 325 VA FileMan Management, 325 Audited Options Purge, 290 XU EPCS UTILITY FUNCTIONS, 157 Automatic Deactivation of Users, 290 XUCOMMAND, 113, 151 Clean Error Log over Range of Dates, 290 XUCORE, 112, 115 Clean Error Trap, 291

301

Clean Old Job Nodes in 'XUTL, 290 Purge Error Log of Type of Error, 291 Clean Task File, 291 Purge Inactive Users' Attributes, 291 Clear All Users at Startup, 291 Purge Log of Old Access and Verify Codes, Core Applications, 112, 115 291 Custodial Package Menu, 322 Purge of ^%ZUA Global, 292 Data Dictionary Utilities, xx Purge Old Spool Documents, 292 DBA, 322, 323, 324 Purge Sign-on Log, 292 Queuable Task Log Cleanup, 292 DBA IA CUSTODIAL, 322 Reactivate a User, 11 DBA IA CUSTODIAL MENU, 322 DBA IA INQUIRY, 323 Release IP lock, 8 DBA IA ISC, 322, 323, 324 ScreenMan, 325 Server, 155 DBA IA SUBSCRIBER MENU, 324 DBA IA SUBSCRIBER Option, 324 Spool Management, 112, 136 DBA Option, 322, 323, 324 Spooler Site Parameters Edit, 17 Deactivate a User, 291 Subscriber Package Menu, 324 Delete Error Log, 291 SYSTEM COMMAND OPTIONS, 113, 151 Delete Old (>14 d) Alerts, 291 System Security, 112, 137 Device Management, 112, 116 Systems Manager Menu, 112, 115 DIINQUIRE, 350 Taskman Management, 112, 143 Display User Characteristics, 52 User Management, 112, 146 Edit Site IP lockout, 8 VA FileMan Management, 325 Edit User Characteristics, 11 XQAB ERROR LOG SERVER, 155 Enter/Edit Kernel Site Parameters, 14, 17 XQAB ERROR LOG XMIT, 155 Error Trap Display, 52 XQSCHK, 155 Establish System Audit Parameters, 14 XQSPING, 155 EVE, 112, 113, 115 XT-KERMIT SPOOL DL, 156 Exported, 112 XU EPCS DISUSER EXP DATE, 157, 158 Extended-Action Options, 154 XU EPCS DISUSER PRIVS, 157, 158 Failed Access Attempts Log Purge, 291 XU EPCS DISUSER XDATE EXPIRES, Filegrams, 325 157, 158 Independence, 325 XU EPCS EDIT DEA# AND XDATE, 157 Inquire, 323 XU EPCS EXP DATE, 157 Inquire to File Entries, 350 XU EPCS LOGICAL ACCESS, 157, 159 Integration Agreements Menu, 322, 323, 324 XU EPCS PRINT EDIT AUDIT, 157, 159 Kernel Options Listed Alphabetically by XU EPCS PRIVS, 157, 158 Name, 160 XU EPCS PSDRPH, 157, 159 Kernel Toolkit Options Listed Alphabetically XU EPCS PSDRPH AUDIT, 157, 159 by Name, 277 XU EPCS PSDRPH KEY, 157, 159 KIDS Installation Menu, 325 XU EPCS SET PARMS, 157, 159 KIDS Main Menu, 325 XU EPCS UTILITY FUNCTIONS, 157 List File Attributes, xx XU EPCS XDATE EXPIRES, 157, 158 Locked, 325 XU IP RELEASE, 8 Menu Management, 112, 118 XU SITE LOCKOUT, 8 Menu Tree Diagrams, 113 XU USER SIGN-ON, 154 Menu Tree Roots, 112 XU USER START-UP, 154 Operations Management, 112, 123 XU USER TERMINATE, 154 Options Listed Alphabetically by Name, 160 XUCOMMAND, 113, 151 Parent of Queuable Options, 113, 150 XUCORE, 112, 115 Print ACTIVE by Subscribing Package, 324 XUEDITOPT, 40 Programmer Mode Entry Log Purge, 291 XUERTRAP, 52

XUMAINT, 112, 118

Programmer Options, 112, 128, 325

302

| XU-PING-SERVER, 155 | MAX SPOOL DOCUMENT LIFE-SPAN, 9, |
|--|---|
| XUPROG, 112, 128 | 17 |
| XUSER, 112, 146 | MAX SPOOL DOCUMENTS PER USER, 8, |
| XUSITEMGR, 112, 123 | 17 |
| XU-SPL-MGR, 112, 136 | MAX SPOOL LINES PER USER, 9, 17 |
| XU-SPL-PURGE, 17 | NAMESPACE TO AUDIT, 9 |
| XUSPY, 112, 137 | NAMESPACE TO AUDIT (Multiple), 15, 16 |
| XUTIO, 112, 116 | NEW PERSON IDENTIFIERS, 9 |
| XUTM MGR, 112, 143 | OPTION AUDIT, 9, 15, 16 |
| XUTM QCLEAN, 96 | OPTION TO AUDIT (Multiple), 9, 15, 16 |
| XUUSERDISP, 52 | OUT OF SERVICE?, 5 |
| ZTMQUEUABLE OPTIONS, 113, 150 | PERFORM DEVICE CHECKING, 5 |
| ZTMSCHEDULE, 113 | PROHIBITED TIMES FOR SIGN-ON, 5 |
| ORES Security Key, 185 | ROUTINE MONITORING, ROUTINE N- |
| Orientation, xv | SPACE TO MONITOR, 10 |
| OUT OF SERVICE? Field, 5 | SECURITY, 5 |
| , | Spooler, 17 |
| _ | System, 4, 12 |
| P | TERMINATE AUDIT, 10, 15 |
| PACKAGE (#9.4), 37 | USER TO AUDIT, 10 |
| PACKAGE File (#9.4), 79, 94, 175 | USER TO AUDIT (Multiple), 15, 16 |
| PARAMETER DEFINITION File (#8989.51), | VOLUME SET (Multiple), 8, 10 |
| 12, 14, 170 | XUEDIT CHARACTERISTICS, 11 |
| Parameters | XUEPCS REPORT DEVICE, 206, 208 |
| AGENCY CODE, 5 | XUNEW USER, 11 |
| ASK DEVICE TYPE AT SIGN-ON, 5 | XUREACT USER, 11 |
| AUTO-GENERATE ACCESS CODES, 5 | XUSER COMPUTER ACCOUNT, 11 |
| BYPASS DEVICE LOCK-OUT, 5, 6 | Parent of Queuable Options Menu, 150 |
| DEFAULT # OF ATTEMPTS, 6 | Parent of Queuable Options Menu], 113 |
| DEFAULT AUTO-MENU, 6 | PATCH APPLICATION HISTORY (Multiple) |
| DEFAULT INSTITUTION, 6 | Field, 94 |
| DEFAULT LANGUAGE, 6 | Patches |
| • | History, viii |
| DEFAULT LOCK-OUT TIME, 6 | PATIENT File (#2), 166, 168 |
| DEFAULT MULTIPLE SIGN-ON, 6 | PERFORM DEVICE CHECKING Field, 5 |
| DEFAULT TIMED-READ (SECONDS), 7 DEFAULT TYPE-AHEAD, 7 | PERSON CLASS File (#8932.1), 102 |
| · · · · · · · · · · · · · · · · · · · | PKI CRL URLS File (#8980.22), 103 |
| DEVICE TO AUDIT, 7 | PKI Digital Signatures File (#8980.2), 103 |
| DEVICE TO AUDIT (Multiple), 16 | Policies, Official, 355 |
| FAILED ACCESS ATTEMPT AUDIT, 16 | POSTAL CODE File (#5.12), 92, 170 |
| FAILED ACCESS ATTEMPTS, 7 | Primary Menu, 357, 359 |
| INITIATE AUDIT, 7, 15 | Print ACTIVE by Subscribing Package Option, |
| INTERACTIVE USER'S PRIORITY, 7 | 324 |
| IP SECURITY ON, 8 | Production Account |
| Kernel, 11 | Routines, 26 |
| Site Parameters File Changes, 3 | PROGRAM OF STUD File (#8932.2), 102 |
| Kernel Site Parameters, 3 | Programmer Mode Entry Log Purge Option, 291 |
| LAST SIGN-ON, 5 | PROGRAMMER MODE LOG File (#3.07), 82, |
| LIFETIME OF VERIFY CODE, 8 | 85 |
| LOG RESOURCE USAGE?, 8 | Programmer Options, 325 |
| LOG SYSTEM RT?, 8, 10 | Programmer Options Menu, 112, 128 |
| MAX SIGNON ALLOWED, 8, 10 | 1 Togrammer Options Menu, 112, 126 |

| PROHIBITED TIMES FOR SIGN-ON Field, 5 | Routines, 18 |
|--|--|
| Protection | %ZIS, 18 |
| Globals, 336 | %ZIS1, 19 |
| PROTOCOL File (#101), 101, 195, 196 | %ZIS2, 19 |
| Protocols | %ZIS3, 19 |
| XU USER SIGN-ON, 154 | %ZIS5, 19 |
| XU USER START-UP, 154 | %ZIS6, 19 |
| XU USER TERMINATE, 154 | %ZIS7, 19 |
| PROVIDER CLASS File (#7), 84, 93, 110 | %ZISC, 19 |
| PROVIDER Security Key, 255 | %ZISP, 19 |
| PSDRPH Security Key, 106, 159, 207, 208 | %ZISS, 19 |
| Purge Error Log of Type of Error Option, 291 | %ZISS1, 19 |
| Purge Inactive Users' Attributes Option, 291 | %ZISS2, 19 |
| Purge Log of Old Access and Verify Codes | %ZISUTL, 19 |
| Option, 291 | %ZTER, 20 |
| Purge of ^%ZUA Global Option, 292 | %ZTER1, 20 |
| Purge Old Spool Documents Option, 292 | %ZTLOAD, 20 |
| Purge Sign-on Log Option, 292 | %ZTLOAD1, 20 |
| Purging, 290 | %ZTLOAD2, 20 |
| | %ZTLOAD3, 20 |
| | %ZTLOAD4, 20 |
| Q | %ZTLOAD5, 20 |
| Question Mark Help, xx | %ZTLOAD6, 20 |
| Queuable Task Log Cleanup Option, 292 | %ZTLOAD7, 21 |
| Queduoie Tusk Log Cleanap Option, 272 | %ZTM, 21 |
| | %ZTM0, 21 |
| R | %ZTM1, 21 |
| | 0/ 5777 60 - 0.1 |
| DACE Etta (#10) 94 05 111 | %ZTM2, 21 |
| RACE File (#10), 84, 95, 111 | %ZTM2, 21 %ZTM3, 21 |
| RAI MDS MONITOR File (#46.11), 100 | %ZTM3, 21 |
| RAI MDS MONITOR File (#46.11), 100 Reactivate a User Option, 11 | |
| RAI MDS MONITOR File (#46.11), 100 Reactivate a User Option, 11 Reference Materials, xxi | %ZTM3, 21 %ZTM4, 21 %ZTM5, 21 |
| RAI MDS MONITOR File (#46.11), 100 Reactivate a User Option, 11 Reference Materials, xxi Relations | %ZTM3, 21 %ZTM4, 21 |
| RAI MDS MONITOR File (#46.11), 100 Reactivate a User Option, 11 Reference Materials, xxi Relations External, 319 | %ZTM3, 21 %ZTM4, 21 %ZTM5, 21 %ZTM6, 21 |
| RAI MDS MONITOR File (#46.11), 100 Reactivate a User Option, 11 Reference Materials, xxi Relations External, 319 Kernel, 319 | %ZTM3, 21 %ZTM4, 21 %ZTM5, 21 %ZTM6, 21 %ZTMOVE, 21 |
| RAI MDS MONITOR File (#46.11), 100 Reactivate a User Option, 11 Reference Materials, xxi Relations External, 319 Kernel, 319 Internal, 325 | %ZTM3, 21 %ZTM4, 21 %ZTM5, 21 %ZTM6, 21 %ZTMOVE, 21 %ZTMS, 22 %ZTMS0, 22 |
| RAI MDS MONITOR File (#46.11), 100 Reactivate a User Option, 11 Reference Materials, xxi Relations External, 319 Kernel, 319 Internal, 325 Release IP lock Option, 8 | %ZTM3, 21 %ZTM4, 21 %ZTM5, 21 %ZTM6, 21 %ZTMOVE, 21 %ZTMS, 22 %ZTMS0, 22 %ZTMS1, 22 |
| RAI MDS MONITOR File (#46.11), 100 Reactivate a User Option, 11 Reference Materials, xxi Relations External, 319 Kernel, 319 Internal, 325 Release IP lock Option, 8 RELIGION File (#13), 84, 96, 111 | %ZTM3, 21 %ZTM4, 21 %ZTM5, 21 %ZTM6, 21 %ZTMOVE, 21 %ZTMS, 22 %ZTMS0, 22 %ZTMS1, 22 %ZTMS2, 22 |
| RAI MDS MONITOR File (#46.11), 100 Reactivate a User Option, 11 Reference Materials, xxi Relations External, 319 Kernel, 319 Internal, 325 Release IP lock Option, 8 RELIGION File (#13), 84, 96, 111 REMOTE PROCEDURE File (#8994), 108 | %ZTM3, 21 %ZTM4, 21 %ZTM5, 21 %ZTM6, 21 %ZTMOVE, 21 %ZTMS, 22 %ZTMS0, 22 %ZTMS1, 22 %ZTMS2, 22 %ZTMS3, 22 |
| RAI MDS MONITOR File (#46.11), 100 Reactivate a User Option, 11 Reference Materials, xxi Relations External, 319 Kernel, 319 Internal, 325 Release IP lock Option, 8 RELIGION File (#13), 84, 96, 111 REMOTE PROCEDURE File (#8994), 108 Remote Systems, 349 | %ZTM3, 21 %ZTM4, 21 %ZTM5, 21 %ZTM6, 21 %ZTMOVE, 21 %ZTMS, 22 %ZTMS0, 22 %ZTMS1, 22 %ZTMS2, 22 |
| RAI MDS MONITOR File (#46.11), 100 Reactivate a User Option, 11 Reference Materials, xxi Relations External, 319 Kernel, 319 Internal, 325 Release IP lock Option, 8 RELIGION File (#13), 84, 96, 111 REMOTE PROCEDURE File (#8994), 108 Remote Systems, 349 REPLACEMENT Field, 4, 11 | %ZTM3, 21 %ZTM4, 21 %ZTM5, 21 %ZTM6, 21 %ZTMOVE, 21 %ZTMS, 22 %ZTMS0, 22 %ZTMS1, 22 %ZTMS2, 22 %ZTMS3, 22 %ZTMS3, 22 %ZTMS4, 22 |
| RAI MDS MONITOR File (#46.11), 100 Reactivate a User Option, 11 Reference Materials, xxi Relations External, 319 Kernel, 319 Internal, 325 Release IP lock Option, 8 RELIGION File (#13), 84, 96, 111 REMOTE PROCEDURE File (#8994), 108 Remote Systems, 349 REPLACEMENT Field, 4, 11 Required Software, 320 | %ZTM3, 21 %ZTM4, 21 %ZTM5, 21 %ZTM6, 21 %ZTMOVE, 21 %ZTMS, 22 %ZTMS0, 22 %ZTMS1, 22 %ZTMS2, 22 %ZTMS3, 22 %ZTMS3, 22 %ZTMS4, 22 %ZTMS7, 22 |
| RAI MDS MONITOR File (#46.11), 100 Reactivate a User Option, 11 Reference Materials, xxi Relations External, 319 Kernel, 319 Internal, 325 Release IP lock Option, 8 RELIGION File (#13), 84, 96, 111 REMOTE PROCEDURE File (#8994), 108 Remote Systems, 349 REPLACEMENT Field, 4, 11 Required Software, 320 Requirements | %ZTM3, 21 %ZTM4, 21 %ZTM5, 21 %ZTM6, 21 %ZTMOVE, 21 %ZTMS, 22 %ZTMS0, 22 %ZTMS1, 22 %ZTMS2, 22 %ZTMS3, 22 %ZTMS3, 22 %ZTMS4, 22 %ZTMS7, 22 %ZTMS7, 22 %ZTMSH, 22 |
| RAI MDS MONITOR File (#46.11), 100 Reactivate a User Option, 11 Reference Materials, xxi Relations External, 319 Kernel, 319 Internal, 325 Release IP lock Option, 8 RELIGION File (#13), 84, 96, 111 REMOTE PROCEDURE File (#8994), 108 Remote Systems, 349 REPLACEMENT Field, 4, 11 Required Software, 320 Requirements Legal, xvi | %ZTM3, 21 %ZTM4, 21 %ZTM5, 21 %ZTM6, 21 %ZTMOVE, 21 %ZTMS, 22 %ZTMS0, 22 %ZTMS1, 22 %ZTMS2, 22 %ZTMS3, 22 %ZTMS4, 22 %ZTMS7, 22 %ZTMSH, 22 Additional Routines Installed by Virgin Install, 75 |
| RAI MDS MONITOR File (#46.11), 100 Reactivate a User Option, 11 Reference Materials, xxi Relations External, 319 Kernel, 319 Internal, 325 Release IP lock Option, 8 RELIGION File (#13), 84, 96, 111 REMOTE PROCEDURE File (#8994), 108 Remote Systems, 349 REPLACEMENT Field, 4, 11 Required Software, 320 Requirements Legal, xvi RESOURCE File (#3.54), 82, 89 | %ZTM3, 21 %ZTM4, 21 %ZTM5, 21 %ZTM6, 21 %ZTMOVE, 21 %ZTMS0, 22 %ZTMS0, 22 %ZTMS1, 22 %ZTMS2, 22 %ZTMS3, 22 %ZTMS3, 22 %ZTMS4, 22 %ZTMS7, 22 %ZTMSH, 22 Additional Routines Installed by Virgin |
| RAI MDS MONITOR File (#46.11), 100 Reactivate a User Option, 11 Reference Materials, xxi Relations External, 319 Kernel, 319 Internal, 325 Release IP lock Option, 8 RELIGION File (#13), 84, 96, 111 REMOTE PROCEDURE File (#8994), 108 Remote Systems, 349 REPLACEMENT Field, 4, 11 Required Software, 320 Requirements Legal, xvi RESOURCE File (#3.54), 82, 89 Revision History, iii | %ZTM3, 21 %ZTM4, 21 %ZTM5, 21 %ZTM6, 21 %ZTMOVE, 21 %ZTMS0, 22 %ZTMS1, 22 %ZTMS1, 22 %ZTMS2, 22 %ZTMS3, 22 %ZTMS4, 22 %ZTMS4, 22 %ZTMS7, 22 %ZTMSH, 22 Additional Routines Installed by Virgin Install, 75 Manager Account, 18 Mapping, 75 |
| RAI MDS MONITOR File (#46.11), 100 Reactivate a User Option, 11 Reference Materials, xxi Relations External, 319 Kernel, 319 Internal, 325 Release IP lock Option, 8 RELIGION File (#13), 84, 96, 111 REMOTE PROCEDURE File (#8994), 108 Remote Systems, 349 REPLACEMENT Field, 4, 11 Required Software, 320 Requirements Legal, xvi RESOURCE File (#3.54), 82, 89 Revision History, iii Documentation, iii | %ZTM3, 21 %ZTM4, 21 %ZTM5, 21 %ZTM6, 21 %ZTMOVE, 21 %ZTMS, 22 %ZTMS0, 22 %ZTMS1, 22 %ZTMS2, 22 %ZTMS3, 22 %ZTMS4, 22 %ZTMS7, 22 %ZTMSH, 22 Additional Routines Installed by Virgin Install, 75 Manager Account, 18 |
| RAI MDS MONITOR File (#46.11), 100 Reactivate a User Option, 11 Reference Materials, xxi Relations External, 319 Kernel, 319 Internal, 325 Release IP lock Option, 8 RELIGION File (#13), 84, 96, 111 REMOTE PROCEDURE File (#8994), 108 Remote Systems, 349 REPLACEMENT Field, 4, 11 Required Software, 320 Requirements Legal, xvi RESOURCE File (#3.54), 82, 89 Revision History, iii Documentation, iii Patches, viii | %ZTM3, 21 %ZTM4, 21 %ZTM5, 21 %ZTM6, 21 %ZTMOVE, 21 %ZTMS0, 22 %ZTMS1, 22 %ZTMS2, 22 %ZTMS3, 22 %ZTMS4, 22 %ZTMS4, 22 %ZTMS7, 22 %ZTMSH, 22 Additional Routines Installed by Virgin Install, 75 Manager Account, 18 Mapping, 75 Operating System, 319 |
| RAI MDS MONITOR File (#46.11), 100 Reactivate a User Option, 11 Reference Materials, xxi Relations External, 319 Kernel, 319 Internal, 325 Release IP lock Option, 8 RELIGION File (#13), 84, 96, 111 REMOTE PROCEDURE File (#8994), 108 Remote Systems, 349 REPLACEMENT Field, 4, 11 Required Software, 320 Requirements Legal, xvi RESOURCE File (#3.54), 82, 89 Revision History, iii Documentation, iii Patches, viii ROUTINE file (#9.8), 37 | %ZTM3, 21 %ZTM4, 21 %ZTM5, 21 %ZTM6, 21 %ZTMOVE, 21 %ZTMS0, 22 %ZTMS1, 22 %ZTMS1, 22 %ZTMS2, 22 %ZTMS3, 22 %ZTMS4, 22 %ZTMS7, 22 %ZTMSH, 22 Additional Routines Installed by Virgin Install, 75 Manager Account, 18 Mapping, 75 Operating System, 319 Production Account, 26 |
| RAI MDS MONITOR File (#46.11), 100 Reactivate a User Option, 11 Reference Materials, xxi Relations External, 319 Kernel, 319 Internal, 325 Release IP lock Option, 8 RELIGION File (#13), 84, 96, 111 REMOTE PROCEDURE File (#8994), 108 Remote Systems, 349 REPLACEMENT Field, 4, 11 Required Software, 320 Requirements Legal, xvi RESOURCE File (#3.54), 82, 89 Revision History, iii Documentation, iii Patches, viii ROUTINE file (#9.8), 37 ROUTINE File (#9.8), 79, 95, 176, 177, 202 | %ZTM3, 21 %ZTM4, 21 %ZTM5, 21 %ZTM6, 21 %ZTMOVE, 21 %ZTMS, 22 %ZTMS0, 22 %ZTMS1, 22 %ZTMS2, 22 %ZTMS3, 22 %ZTMS4, 22 %ZTMS7, 22 %ZTMSH, 22 Additional Routines Installed by Virgin Install, 75 Manager Account, 18 Mapping, 75 Operating System, 319 Production Account, 26 XGF, 26 |
| RAI MDS MONITOR File (#46.11), 100 Reactivate a User Option, 11 Reference Materials, xxi Relations External, 319 Kernel, 319 Internal, 325 Release IP lock Option, 8 RELIGION File (#13), 84, 96, 111 REMOTE PROCEDURE File (#8994), 108 Remote Systems, 349 REPLACEMENT Field, 4, 11 Required Software, 320 Requirements Legal, xvi RESOURCE File (#3.54), 82, 89 Revision History, iii Documentation, iii Patches, viii ROUTINE file (#9.8), 37 | %ZTM3, 21 %ZTM4, 21 %ZTM5, 21 %ZTM6, 21 %ZTMOVE, 21 %ZTMS, 22 %ZTMS0, 22 %ZTMS1, 22 %ZTMS2, 22 %ZTMS3, 22 %ZTMS4, 22 %ZTMS4, 22 %ZTMS7, 22 %ZTMSH, 22 Additional Routines Installed by Virgin Install, 75 Manager Account, 18 Mapping, 75 Operating System, 319 Production Account, 26 XGF, 26 XGFDEMO, 26 |

| XGKB1, 26 | XPDH, 32 |
|------------------|--------------|
| XGS, 27 | XPDI, 32 |
| XGSA, 27 | XPDI1, 32 |
| XGSBOX, 27 | XPDIA, 32 |
| • | • |
| XGSETUP, 27 | XPDIA0, 32 |
| XGSW, 27 | XPDIA1, 32 |
| XLFDT, 27 | XPDIA2, 32 |
| XLFDT1, 27 | XPDIA3, 32 |
| XLFDT2, 27 | XPDIB, 32 |
| XLFDT3, 27 | XPDID, 32 |
| XLFDT4, 27 | XPDIGP, 32 |
| XLFHYPER, 27 | XPDIJ, 33 |
| XLFLTR, 28 | XPDIJ1, 33 |
| XLFLTR1, 28 | |
| | XPDIK, 33 |
| XLFMSMT, 28 | XPDIL, 33 |
| XLFMSMT2, 28 | XPDIL1, 33 |
| XLFMTH, 28 | XPDIN001, 33 |
| XLFMTH1, 28 | XPDIN002, 33 |
| XLFSTR, 28 | XPDIN003, 33 |
| XLFUTL, 28 | XPDIN004, 33 |
| XPAR, 28 | XPDIN005, 33 |
| XPAR1, 28 | XPDIN006, 34 |
| XPAR2, 29 | XPDIN007, 34 |
| XPAR3, 29 | XPDIN008, 34 |
| XPARDD, 29 | XPDIN009, 34 |
| XPARDD1, 29 | XPDIN00A, 34 |
| XPARDD2, 29 | XPDIN00B, 34 |
| XPARDDAC, 29 | • |
| · | XPDINOOD, 34 |
| XPAREDIT, 14, 29 | XPDINOOE 35 |
| XPAREDT1, 29 | XPDINO0E, 35 |
| XPAREDT2, 29 | XPDIN00F, 35 |
| XPAREDT3, 30 | XPDIN00G, 35 |
| XPARLIST, 30 | XPDIN00H, 35 |
| XPARTPV, 30 | XPDIN00I, 35 |
| XPARTPV1, 30 | XPDIN00J, 35 |
| XPARY26, 30 | XPDIN00K, 35 |
| XPDB1, 30 | XPDIN00L, 35 |
| XPDCOM, 30 | XPDIN00M, 36 |
| XPDCOMF, 30 | XPDIN00N, 36 |
| XPDCOMG, 30 | XPDIN000, 36 |
| XPDCOML, 31 | XPDIN00P, 36 |
| XPDCPU, 31 | XPDIN00Q, 36 |
| · | XPDIN00Q, 36 |
| XPDDCS, 31 | • |
| XPDDI, 31 | XPDINOOS, 36 |
| XPDDP, 31 | XPDINOOT, 36 |
| XPDDP1, 31 | XPDINIT, 37 |
| XPDDPCK, 31 | XPDINIT1, 37 |
| XPDE, 31 | XPDINIT2, 37 |
| XPDER, 31 | XPDINIT3, 37 |
| XPDET, 31 | XPDINIT4, 37 |
| XPDGCDEL, 32 | XPDINIT5, 37 |
| | |

| XPDIP, 37 | XQ82, 42 |
|--------------------|-----------------------------|
| XPDIPM, 37 | XQ83, 42 |
| XPDIQ, 37 | XQ83A, 42 |
| XPDIR, 37 | XQ83D, 42 |
| XPDIST, 38 | XQ83R, 42 |
| XPDIU, 38 | XQ8A, 42 |
| | • . |
| XPDKEY, 38 | XQ9, 42 |
| XPDKRN, 38 | XQ91, 42 |
| XPDMENU, 38 | XQ92, 42 |
| XPDNTEG, 38 | XQ93, 42 |
| XPDPINIT, 38 | XQABELOG, 42 |
| XPDR, 38 | XQABERR, 42 |
| XPDRSUM, 38 | XQABLIST, 43 |
| XPDT, 38 | XQABLOAD, 43 |
| XPDTA, 39 | XQALBUTL, 43 |
| XPDTA1, 39 | XQALDATA, 43 |
| XPDTA2, 39 | XQALDEL, 43 |
| XPDTC, 39 | XQALDOIT, 43 |
| XPDTP, 39 | XQALERT, 43 |
| XPDUTL, 39 | XQALERT1, 43 |
| XPDUTL1, 39 | XQALERT1, 43 XQALFWD, 44 |
| | • |
| XPDV, 39 | XQALGUI, 44 |
| XQ, 39 | XQALMAKE, 44 |
| XQ1, 39 | XQALSET, 44 |
| XQ11, 39 | XQALSET1, 44 |
| XQ12, 40, 154, 216 | XQALSUR1, 44 |
| XQ2, 40 | XQALSUR2, 44 |
| XQ21, 40 | XQALSURO, 44 |
| XQ3, 40 | XQARPRT1, 45 |
| XQ31, 40 | XQARPRT2, 45 |
| XQ32, 40 | XQCHK, 45 |
| XQ33, 40 | XQCHK1, 45 |
| XQ4, 40 | XQCHK2, 45 |
| XQ41, 40 | XQCHK3, 45 |
| XQ5, 40 | XQCS, 45 |
| XQ55, 40 | XQDATE, 45 |
| XQ55SPEC, 40 | XQH, 45 |
| XQ6, 40 | XQH0, 45 |
| XQ61, 41 | XQH1, 46 |
| XQ62, 41 | XQH2, 46 |
| | • . |
| XQ6A, 41 | XQH3, 46 |
| XQ6B, 41 | XQH4, 46 |
| XQ7, 41 | XQH5, 46 |
| XQ71, 41 | XQHLP, 46 |
| XQ72, 41 | XQKEY, 46 |
| XQ72A, 41 | XQLOCK, 46 |
| XQ73, 41 | XQLOCK1, 46 |
| XQ74, 41 | XQOO, 46 |
| XQ75, 41 | XQOO1, 46 |
| XQ8, 41 | XQOO2, 46 |
| XQ81, 41 | XQOO3, 47 |
| | |

| WOODED 47 | MEED 50 |
|--------------|-------------------------|
| XQOPED, 47 | XTER, 52 |
| XQOR, 47 | XTER1, 52 |
| XQOR1, 47 | XTER1A, 52 |
| XQOR2, 47 | XTER1A1, 52 |
| XQOR3, 47 | XTER1B, 52 |
| XQOR4, 47 | XTER15, 32 XTER2, 52 |
| | · |
| XQORD, 47 | XTERPUR, 52 |
| XQORD1, 47 | XTERSUM, 53 |
| XQORD101, 47 | XTERSUM1, 53 |
| XQORDD1, 48 | XTERSUM3, 53 |
| XQORM, 48 | XTERSUM4, 53 |
| XQORM1, 48 | XTFC1, 53 |
| XQORM2, 48 | XTFCE, 53 |
| XQORM3, 48 | XTFCE1, 53 |
| XQORM4, 48 | XTHC, 53 |
| XQORM5, 48 | |
| | XTHC10, 53 |
| XQORMX, 48 | XTHC10A, 53 |
| XQORO, 48 | XTHCDEM, 54 |
| XQOROP, 49 | XTHCURL, 54 |
| XQP46INI, 49 | XTHCUTL, 54 |
| XQP50, 49 | XTID, 54 |
| XQSET, 49 | XTID1, 54 |
| XQSMD, 49 | XTIDCTX, 54 |
| XQSMD1, 49 | XTIDSET, 54 |
| XQSMD2, 49 | XTIDTBL, 54 |
| XQSMD21, 49 | XTIDTERM, 54 |
| | · |
| XQSMD3, 49 | XTIDTRM, 55 |
| XQSMD31, 50 | XTLATSET, 55 |
| XQSMD4, 50 | XTPMKPCF, 55 |
| XQSMD5, 50 | XTPMKPP, 55 |
| XQSMDCPY, 50 | XTPMKPTC, 55 |
| XQSMDFM, 50 | XTPMNEX7, 55 |
| XQSMDP, 50 | XTPMSTA2, 55 |
| XQSRV, 50 | XTPOST, 56 |
| XQSRV1, 50 | XTRCMP, 56 |
| XQSRV2, 50 | XTRMON, 56 |
| XQSRV3, 51 | XTRUTL, 56 |
| XQSRV4, 51 | XTRUTL1, 56 |
| XQSRV5, 51 | XTRUTL2, 56 |
| XQSTCK, 51 | XTSUMBLD, 56 |
| XQT, 51 | XTSUMCK, 56 |
| XQT1, 51 | |
| | XTSUMCK1, 57 |
| XQT2, 51 | XTVNUM, 57 |
| XQT3, 51 | XUA4A7, 57 |
| XQT4, 51 | XUA4A71, 57 |
| XQT5, 51 | XUA4A72, 57 |
| XQTOC, 51 | XUA4A73, 57 |
| XQUIT, 52 | XUAF4, 57 |
| XQUSR, 52 | XUAPURGE, 57 |
| XQUTL, 52 | XUBA, 57 |
| XTEDTVXD, 52 | XUCIDTM, 22, 58 |
| | |

| XUCIGTM, 58 | XUSERNEW, 64 |
|-----------------|------------------|
| XUCIMSM, 23, 58 | XUSERP, 154 |
| XUCIMSQ, 23, 58 | XUSESIG, 64 |
| XUCIVXD, 23, 58 | XUSG, 64 |
| XUEPCSED, 58 | XUSG1, 65 |
| XUEPCSRT, 58 | XUSHSH, 65 |
| XUFILE, 58 | XUSHSHP, 65 |
| XUFILEO, 59 | XUSMGR, 65 |
| XUFILE1, 59 | XUSPURGE, 65 |
| XUFILE3, 59 | XUSRA, 65 |
| XUGET, 59 | XUSTAT, 65 |
| XUINCON, 59 | XUSTAT1, 65 |
| XUINEACH, 59 | XUSTAT2, 65 |
| XUINEND, 59 | XUSTERM, 66, 154 |
| XUINENV, 59 | XUSTERM1, 66 |
| XUINOK, 59 | XUSTERM2, 66 |
| XUINPCH, 60 | XUSTZ, 66 |
| XUINPCH2, 60 | XUTMD, 66 |
| XUINPCH3, 60 | XUTMD1, 66 |
| XUINPCH4, 60 | XUTMDEVQ, 66 |
| XUINPRE, 60 | XUTMDQ, 66 |
| XUINPRE1, 60 | XUTMDQ1, 66 |
| XUINTSK, 60 | XUTMG145, 67 |
| XUINTSK1, 60 | XUTMG146, 67 |
| XUINTSK2, 61 | XUTMG14P, 67 |
| XUMF, 61 | XUTMG19, 67 |
| XUMF0, 61 | XUTMG43, 67 |
| XUMF04, 61 | XUTMK, 67 |
| XUMF04H, 61 | XUTMKE, 67 |
| XUMF04P, 61 | XUTMKE1, 67 |
| XUMF04Q, 61 | XUTMKE2, 67 |
| XUMF1H, 61 | XUTMONH, 68 |
| XUP, 63 | XUTMONH1, 68 |
| XUPARAM, 63 | XUTMONH2, 68 |
| XUPCF, 63 | XUTMOPT, 68 |
| XUPROD, 63 | XUTMQ, 68 |
| XUS, 63 | XUTMQ0, 68 |
| XUS1, 63 | XUTMQ1, 68 |
| XUS11, 63 | XUTMQ2, 68 |
| XUS1A, 63, 154 | XUTMQ3, 68 |
| XUS2, 63 | XUTMQH, 69 |
| XUS3, 63 | XUTMR, 69 |
| XUS3A, 63 | XUTMR1, 69 |
| XUS4, 64 | XUTMRJD, 69 |
| XUS5, 64 | XUTMRJD1, 69 |
| XUS6, 64 | XUTMSYNC, 69 |
| XUS9, 64 | XUTMT, 69 |
| XUS91, 64 | XUTMTA, 69 |
| XUSCLEAN, 64 | XUTMTAL, 69 |
| XUSER, 64 | XUTMTD, 70 |
| XUSERBLK, 64 | XUTMTDL, 70 |
| | |

| XUTMTED, 70 | ZTBKCMSM, 25 |
|--------------|--|
| XUTMTEIO, 70 | ZTBKCVXD, 25 |
| XUTMTEP, 70 | ZTMB, 25, 74 |
| XUTMTES, 70 | ZTMCHK, 25, 74 |
| XUTMTL, 70 | ZTMCHK1, 25, 74 |
| XUTMTLD, 70 | ZTMDCL, 25 |
| XUTMTLU, 71 | ZTMGRSET, 25 |
| XUTMTP, 71 | ZTMKU, 25, 74 |
| XUTMTP0, 71 | ZTMON, 25, 74 |
| XUTMTP1, 71 | ZTMON1, 26, 74 |
| XUTMTPD, 71 | ZUA, 26, 74 |
| XUTMTPU, 71 | ZUMSM, 75 |
| XUTMTR1, 71 | ZUVXD, 75 |
| XUTMTR2, 71 | ROUTINES |
| XUTMTR3, 72 | XUCIONT, 58 |
| XUTMTR4, 72 | A00101(1, 50 |
| XUTMTS, 72 | |
| XUTMTU, 72 | S |
| XUTMTUL, 72 | GA GG F |
| | SACC Exemptions, 331 |
| XUTMTZ, 72 | SCHEDULING RECOMMENDED Field |
| XUTMTZ1, 72 | (#209), 218, 219 |
| XUTMTZ2, 72 | ScreenMan Menu, 325 |
| XUTMTZ3, 73 | Security, 340 |
| XUTMUSE, 73 | File Access, 352 |
| XUTMUSE1, 73 | Files, 352 |
| XUTMUSE2, 73 | Keys, 350 |
| XUTMUSE3, 73 | Management, 340 |
| XUTMUTL, 73 | SECURITY Field, 5 |
| XUVERIFY, 73 | SECURITY KEY File (#19.1), 79, 99 |
| XUWORKDY, 73 | Security Keys |
| XVIRENV, 75 | ADP, 193, 195, 196, 197 |
| XVIRPOST, 75 | ORES, 185 |
| ZIS4VXDM, 23 | PROVIDER, 255 |
| ZISEDIT, 73 | PSDRPH, 106, 159, 207, 208 |
| ZISETDTM, 23 | XQAL-DELETE, 188 |
| ZISETMSM, 23 | XUADD, 256 |
| ZISETVXD, 23 | XUAUDITING, 325 |
| ZISFMSM, 23 | XUEPCSEDIT, 159, 205, 209 |
| ZISFVXD, 24 | XUFILEGRAM, 325 |
| ZISHMSM, 24 | XUMF INSTITUTION, 239, 240, 241, 242 |
| ZISHVXD, 24 | XUMGR, 213, 248, 256, 325 |
| ZISPL, 74 | XUPROG, 325 |
| ZISPL1, 74 | XUPROGMODE, 190, 325 |
| ZISPL2, 74 | XUPROGMODE, 245 |
| ZISX, 24, 74 | XUPROGMODE, 246 |
| ZOSFMSM, 24 | XUSCREENMAN, 325 |
| ZOSFVXD, 24 | Server Options, 155 |
| ZOSV2VXD, 24 | SERVICE/SECTION File (#49), 79, 101 |
| ZOSVMSM, 24 | Signatures, Electronic, 350 |
| ZOSVVXD, 24 | SIGN-ON LOG File (#3.081), 81, 86, 211 |
| ZTBKCDTM, 25 | Site parameters |
| • | one parameters |

| TaskMan, 18 | Globals, 79 |
|--|--|
| Site Parameters | Internal Relations, 325 |
| Changeable, 11 | Menu Tree Diagrams, 113 |
| Kernel, 3 | Menu Tree Roots, 112 |
| Software | Purging, 290 |
| Product Security, 340 | Routines, 18 |
| Required, 320 | SACC Exemptions, 331 |
| Software-wide Variables, 327 | Software-wide Variables, 327 |
| SPECIALITY File (#7.1), 84, 93, 110 | Translation |
| | |
| SPOOL DOCUMENT File (#3.51), 89 | Globals, 336 |
| SPOOL DOCUMENT File (#3.51), 89 | |
| Spool Management Menu, 112, 136 | U |
| Spooler Site Parameters, 17 | • |
| Spooler Site Parameters Edit Option, 17 | UCI ASSOCIATION File (#14.6), 18, 67, 81, 96 |
| STANDARD TERMINOLOGY VERSION F | URLs |
| File (#4.009), 91 | Acronyms Intranet Website, 361 |
| STATE File (#5), 84, 92, 110, 169 | Adobe Website, xxi |
| Subscriber Package Menu Option, 324 | Glossary Intranet Website, 360 |
| SUBTYPE Field, 88 | Kernel Website, xxi |
| Symbols | VHA Software Document Library (VDL) |
| Found in the Documentation, xvii | Website, xxi |
| SYSTEM COMMAND OPTIONS Menu, 113, | VistA Development Website, xvi |
| 151 | Use this Manual, How to, xv |
| System Parameters, 4, 12 | |
| System Security Menu, 112, 137 | USER CLASS File (#201), 101 |
| Systems Manager Menu, 112, 115 | User Management Menu, 112, 146 |
| System-wide Variables, 320 | USER TO AUDIT (Multiple) Field, 15, 16 |
| System-wide Variables, 320 | USER TO AUDIT field, 10 |
| | Utilities |
| T | %INDEX, 95 |
| • | Direct Mode, 309 |
| Tables, xiii | |
| TASK SYNC FLAG File (#14.8), 82, 97 | V |
| TaskMan, 89, 96, 97, 104, 113, 320, 332, 338 | V |
| Taskman Management Menu, 112, 143 | VA FileMan |
| TASKMAN MONITOR File (#14.71), 81 | File Protection, 352 |
| TaskMan site parameters, 18 | Globals Exempt From Compatibility, 331 |
| TASKMAN SITE PARAMETERS File (#14.7), | VA FileMan File Protection, 352 |
| 18, 81, 97 | VA FileMan Management Menu, 325 |
| TASKMAN SNAPSHOT File (#14.72), 82, 97 | Variables |
| TASKS File (#14.4), 82, 96 | |
| Terminal Type, 5 | DR, 9 |
| TERMINAL TYPE File (#3.2), 81, 87, 88, 328, | DT, 327 |
| 329 | DTIME, 327 |
| | DUZ, 327, 333 |
| TERMINATE AUDIT Field, 10, 15 | DUZ("AG"), 327 |
| TITLE File (#3.1), 79, 87 | DUZ("AUTO"), 329 |
| Toolkit | DUZ("LANG"), 6, 329 |
| APIs, 293 | DUZ(0), 327, 333 |
| Archiving, 290 | DUZ(2), 6, 327 |
| Callable Entry Points, 293 | IO, 327 |
| Direct Mode Utilities, 309 | IO(0), 329 |
| Files, 78 | IOBS, 329 |
| | |

310

| IOF, 327 IOM, 328 ION, 328 ION, 329 IOSL, 328 IOST, 328 IOST(0), 329 IOT, 328 IOXY, 329 Software-wide, 327 System-wide, 320 XQABTST, 330 Verify Code, 8, 154, 216 VERSION (Multiple) Field, 94 VHA Software Document Library (VDL) Website, xxi Virgin Installation, 110 | XLFDT4 Routine, 27 XLFHYPER Routine, 27 XLFLTR Routine, 28 XLFLTR1 Routine, 28 XLFMSMT Routine, 28 XLFMSMT2 Routine, 28 XLFMSHT4 Routine, 28 XLFMTH Routine, 28 XLFSTR Routine, 28 XLFSTR Routine, 28 XLFUTL Routine, 28 XPAR Routine, 28 XPAR1 Routine, 28 XPAR2 Routine, 29 XPAR3 Routine, 29 XPARDD Routine, 29 XPARDD1 Routine, 29 XPARDD1 Routine, 29 XPARDD2 Routine, 29 |
|--|---|
| VOLUME SET (Multiple) Field, 8, 10 VOLUME SET File (#14.5), 18, 67, 81, 96 | XPARDDAC Routine, 29 XPAREDIT Routine, 14, 29 XPAREDT1 Routine, 29 |
| | XPAREDIT Routine, 14, 29 XPAREDT1 Routine, 29 XPAREDT2 Routine, 29 XPAREDT3 Routine, 30 XPARLIST Routine, 30 XPARTPV Routine, 30 XPARTPV1 Routine, 30 XPARY26 Routine, 30 XPDCOM Routine, 30 XPDCOMF Routine, 30 XPDCOMF Routine, 31 XPDCOML Routine, 31 XPDCPU Routine, 31 XPDDI Routine, 31 XPDDI Routine, 31 XPDDP Routine, 31 XPDDP Routine, 31 XPDDP Routine, 31 XPDDP Routine, 31 XPDER Routine, 31 XPDER Routine, 31 XPDER Routine, 31 XPDER Routine, 31 XPDER Routine, 31 XPDER Routine, 31 XPDER Routine, 31 XPDER Routine, 31 XPDER Routine, 31 XPDER Routine, 31 XPDER Routine, 31 XPDER Routine, 31 XPDER Routine, 31 XPDER Routine, 31 XPDER Routine, 31 XPDER Routine, 31 XPDER Routine, 32 XPDI Routine, 32 XPDI Routine, 32 XPDIA Routine, 32 |
| XGSETUP Routine, 27 XGSW Routine, 27 XLFDT Routine, 27 XLFDT1 Routine, 27 XLFDT2 Routine, 27 XLFDT3 Routine, 27 | XPDIA0 Routine, 32 XPDIA1 Routine, 32 XPDIA2 Routine, 32 XPDIA3 Routine, 32 XPDIB Routine, 32 XPDID Routine, 32 |

| XPDIGP Routine, 32 | XPDPINIT Routine, 38 |
|----------------------|----------------------------|
| XPDIJ Routine, 33 | XPDR Routine, 38 |
| XPDIJ1 Routine, 33 | XPDRSUM Routine, 38 |
| XPDIK Routine, 33 | XPDT Routine, 38 |
| XPDIL Routine, 33 | XPDTA Routine, 39 |
| XPDIL1 Routine, 33 | XPDTA1 Routine, 39 |
| XPDIN001 Routine, 33 | XPDTA2 Routine, 39 |
| XPDIN002 Routine, 33 | XPDTC Routine, 39 |
| XPDIN003 Routine, 33 | XPDTP Routine, 39 |
| XPDIN004 Routine, 33 | XPDUTL Routine, 39 |
| XPDIN005 Routine, 33 | XPDUTL1 Routine, 39 |
| XPDIN006 Routine, 34 | XPDV Routine, 39 |
| XPDIN007 Routine, 34 | XQ Routine, 39 |
| XPDIN008 Routine, 34 | XQ1 Routine, 39 |
| · | |
| XPDIN009 Routine, 34 | XQ11 Routine, 39 |
| XPDINOOA Routine, 34 | XQ12 Routine, 40, 154, 216 |
| XPDINOOB Routine, 34 | XQ2 Routine, 40 |
| XPDINOOC Routine, 34 | XQ21 Routine, 40 |
| XPDIN00D Routine, 34 | XQ3 Routine, 40 |
| XPDIN00E Routine, 35 | XQ31 Routine, 40 |
| XPDIN00F Routine, 35 | XQ32 Routine, 40 |
| XPDIN00G Routine, 35 | XQ33 Routine, 40 |
| XPDIN00H Routine, 35 | XQ4 Routine, 40 |
| XPDIN00I Routine, 35 | XQ41 Routine, 40 |
| XPDIN00J Routine, 35 | XQ5 Routine, 40 |
| XPDIN00K Routine, 35 | XQ55 Routine, 40 |
| XPDIN00L Routine, 35 | XQ55SPEC Routine, 40 |
| XPDIN00M Routine, 36 | XQ6 Routine, 40 |
| XPDIN00N Routine, 36 | XQ61 Routine, 41 |
| XPDIN000 Routine, 36 | XQ62 Routine, 41 |
| XPDIN00P Routine, 36 | XQ6A Routine, 41 |
| XPDIN00Q Routine, 36 | XQ6B Routine, 41 |
| XPDIN00R Routine, 36 | XQ7 Routine, 41 |
| XPDIN00S Routine, 36 | XQ71 Routine, 41 |
| XPDIN00T Routine, 36 | XQ72 Routine, 41 |
| XPDINIT Routine, 37 | XQ72 Routine, 41 |
| XPDINIT1 Routine, 37 | XQ727 Routine, 41 |
| XPDINIT2 Routine, 37 | XQ74 Routine, 41 |
| • | |
| XPDINIT3 Routine, 37 | XQ75 Routine, 41 |
| XPDINIT4 Routine, 37 | XQ8 Routine, 41 |
| XPDINIT5 Routine, 37 | XQ81 Routine, 41 |
| XPDIP Routine, 37 | XQ82 Routine, 42 |
| XPDIPM Routine, 37 | XQ83 Routine, 42 |
| XPDIQ Routine, 37 | XQ83A Routine, 42 |
| XPDIR Routine, 37 | XQ83D Routine, 42 |
| XPDIST Routine, 38 | XQ83R Routine, 42 |
| XPDIU Routine, 38 | XQ8A Routine, 42 |
| XPDKEY Routine, 38 | XQ9 Routine, 42 |
| XPDKRN Routine, 38 | XQ91 Routine, 42 |
| XPDMENU Routine, 38 | XQ92 Routine, 42 |
| XPDNTEG Routine, 38 | XQ93 Routine, 42 |
| | |

XQAB ERROR LOG SERVER Option, 155 XQOR3 Routine, 47 XQAB ERROR LOG XMIT Option, 155 XQOR4 Routine, 47 XQAB ERRORS LOGGED File (#8991.5), 80, XOORD Routine, 47 XQORD1 Routine, 47 106 **XOABELOG** Routine, 42 XQORD101 Routine, 47 XQABERR Routine, 42 XQORDD1 Routine, 48 **XQABLIST** Routine, 43 XQORM Routine, 48 XQABLOAD Routine, 43 XQORM1 Routine, 48 XOABTST Variable, 330 XOORM2 Routine, 48 **XQALBUTL** Routine, 43 XQORM3 Routine, 48 XOORM4 Routine, 48 XOALDATA Routine, 43 XQALDEL Routine, 43 XQORM5 Routine, 48 XQAL-DELETE Security Key, 188 XQORMX Routine, 48 XQALDOIT Routine, 43 XOORO Routine, 48 **XQALERT** Routine, 43 XQOROP Routine, 49 XQP46INI Routine, 49 XQALERT1 Routine, 43 XQALFWD Routine, 44 XOP50 Routine, 49 XQALGUI Routine, 44 XQSCHK Option, 155 **XQSET Routine**, 49 XQALMAKE Routine, 44 **XOALSET** Routine, 44 XOSMD Routine, 49 XQALSET1 Routine, 44 XQSMD1 Routine, 49 XOSMD2 Routine, 49 XQALSUR1 Routine, 44 XOALSUR2 Routine, 44 XOSMD21 Routine, 49 XQALSURO Routine, 44 XQSMD3 Routine, 49 XOARPRT1 Routine, 45 XQSMD31 Routine, 50 XQARPRT2 Routine, 45 XQSMD4 Routine, 50 XOCHK Routine, 45 XOSMD5 Routine, 50 XQSMDCPY Routine, 50 XQCHK1 Routine, 45 XQCHK2 Routine, 45 XQSMDFM Routine, 50 XQCHK3 Routine, 45 XQSMDP Routine, 50 XOCS Routine, 45 **XOSPING Option, 155** XQDATE Routine, 45 XQSRV Routine, 50 XQSRV1 Routine, 50 XQH Routine, 45 XQH0 Routine, 45 XQSRV2 Routine, 50 XQH1 Routine, 46 XQSRV3 Routine, 51 XQH2 Routine, 46 XQSRV4 Routine, 51 XOH3 Routine, 46 XOSRV5 Routine, 51 XQH4 Routine, 46 **XOSTCK** Routine, 51 XQH5 Routine, 46 XQT Routine, 51 XQHLP Routine, 46 XQT1 Routine, 51 XQKEY Routine, 46 XQT2 Routine, 51 XOLOCK Routine, 46 XOT3 Routine, 51 XQLOCK1 Routine, 46 XQT4 Routine, 51 XQOO Routine, 46 XQT5 Routine, 51 XQOO1 Routine, 46 XQTOC Routine, 51 XQOO2 Routine, 46 XQUIT Routine, 52 XQOO3 Routine, 47 XQUSR Routine, 52 XOOPED Routine, 47 XOUTL Routine, 52 XQOR Routine, 47 XTEDTVXD Routine, 52 XQOR1 Routine, 47 XTER Routine, 52 XQOR2 Routine, 47 XTER1 Routine, 52

Version 8.0

313

| XTER1A Routine, 52 | XU EPCS DISUSER PRIVS Option, 157, 158 |
|---|--|
| XTER1A1 Routine, 52 | XU EPCS DISUSER XDATE EXPIRES |
| XTER1B Routine, 52 | Option, 157, 158 |
| XTER2 Routine, 52 | XU EPCS EDIT DEA# AND XDATE Option, |
| XTERPUR Routine, 52 | 157 |
| XTERSUM Routine, 53 | XU EPCS EXP DATE Option, 157 |
| XTERSUM1 Routine, 53 | XU EPCS LOGICAL ACCESS Option, 157, |
| XTERSUM3 Routine, 53 | 159 |
| XTERSUM4 Routine, 53 | XU EPCS PRINT EDIT AUDIT Option, 157, |
| XTFC1 Routine, 53 | 159 |
| XTFCE Routine, 53 | XU EPCS PRIVS Option, 157, 158 |
| XTFCE1 Routine, 53 | XU EPCS PSDRPH AUDIT Option, 157, 159 |
| XTHC Routine, 53 | XU EPCS PSDRPH KEY Option, 157, 159 |
| XTHC10 Routine, 53 | XU EPCS PSDRPH Option, 157, 159 |
| XTHC10A Routine, 53 | XU EPCS SET PARMS Option, 157, 159 |
| XTHCDEM Routine, 54 | XU EPCS UTILITY FUNCTIONS Menu, 157 |
| XTHCURL Routine, 54 | XU EPCS XDATE EXPIRES Option, 157, 158 |
| XTHCUTL Routine, 54 | XU IP RELEASE Option, 8 |
| XTID Routine, 54 | XU SITE LOCKOUT Option, 8 |
| XTID1 Routine, 54 | XU USER SIGN-ON Option, 154 |
| XTIDCTX Routine, 54 | XU USER START-UP Option, 154 |
| XTIDSET Routine, 54 | XU USER TERMINATE Option, 154 |
| XTIDTBL Routine, 54 | XUA4A7 Routine, 57 |
| XTIDTER Routine, 54 | XUA4A71 Routine, 57 |
| XTIDTENVI Routine, 54 XTIDTRM Routine, 55 | XUA4A71 Routine, 57 XUA4A72 Routine, 57 |
| XT-KERMIT SPOOL DL Option, 156 | XUA4A72 Routine, 57 XUA4A73 Routine, 57 |
| XTLATSET Routine, 55 | XUADD Security Key, 256 |
| XTMP Global, 172 | XUAUDITING Security Key, 325 |
| XTPMKPCF Routine, 55 | The state of the s |
| | XUAF4 Routine, 57 |
| XTPMKPP Routine, 55 | XUAPURGE Routine, 57 |
| XTPMKPTC Routine, 55 | XUBA Routine, 57 |
| XTPMNEX7 Routine, 55 | XUCIDTM Routine, 22, 58 |
| XTPMSTA2 Routine, 55 | XUCIGTM Routine, 58 |
| XTPOST Routine, 56 | XUCIMSM Routine, 23, 58 |
| XTRCMP Routine, 56 | XUCIMSQ Routine, 23, 58 |
| XTRMON Routine, 56 | XUCIONT Routine, 58 |
| XTRUTL Routine, 56 | XUCIVXD Routine, 23, 58 |
| XTRUTL1 Routine, 56 | XUCOMMAND Menu, 113, 151 |
| XTRUTL2 Routine, 56 | XUCORE Menu, 112, 115 |
| XTSUMBLD Routine, 56 | XUEDIT CHARACTERISTICS Field, 11 |
| XTSUMCK Routine, 56 | XUEDITOPT Option, 40 |
| XTSUMCK1 Routine, 57 | XUEPCS DATA File (#8991.6), 106, 159, 206 |
| XTV GLOBAL CHANGES File (#8991.2), 80, | XUEPCS PSDRPH AUDIT File (#8991.7), 106, |
| 105 | 159, 208 |
| XTV ROUTINE CHANGES File (#8991), 80, | XUEPCS REPORT DEVICE parameter, 206, |
| 105 | 208 |
| XTV VERIFICATION PACKAGE File | XUEPCSED Routine, 58 |
| (#8991.19), 80, 105 | XUEPCSEDIT Security Key, 159, 205, 209 |
| XTVNUM Routine, 57 | XUEPCSRT Routine, 58 |
| XU EPCS DISUSER EXP DATE Option, 157, | XUERTRAP Option, 52 |
| 158 | XUFILE Routine, 58 |
| | |

XUFILE0 Routine, 59 XUS9 Routine, 64 XUFILE1 Routine, 59 XUS91 Routine, 64 XUFILE3 Routine, 59 XUSCLEAN Routine, 64 XUFILEGRAM Security Key, 325 XUSCREENMAN Security Key, 325 XUGET Routine, 59 XUSER COMPUTER ACCOUNT Field, 11 XUINCON Routine, 59 XUSER Menu, 112, 146 XUINEACH Routine, 59 XUSER Routine, 64 XUSERBLK Routine, 64 XUINEND Routine, 59 XUINENV Routine, 59 XUSERNEW Routine, 64 XUSERP Routine, 154 XUINOK Routine, 59 XUINPCH Routine, 60 XUSESIG Routine, 64 XUINPCH2 Routine, 60 XUSG Routine, 64 XUINPCH3 Routine, 60 XUSG1 Routine, 65 XUINPCH4 Routine, 60 XUSHSH Routine, 65 XUINPRE Routine, 60 XUSHSHP Routine, 65 XUINPRE1 Routine, 60 XUSITEMGR Menu, 112, 123 XUINTSK Routine, 60 XUSMGR Routine, 65 XUINTSK1 Routine, 60 XU-SPL-MGR Menu, 112, 136 XUINTSK2 Routine, 61 XU-SPL-PURGE Option, 17 XUMAINT Menu, 112, 118 XUSPURGE Routine, 65 XUMF INSTITUTION Security Key, 239, 240, XUSPY Menu, 112, 137 241, 242 XUSRA Routine, 65 XUMF Routine, 61 XUSSPKI SAN Bulletin, 348 XUMF0 Routine, 61 XUSTAT Routine, 65 XUMF04 Routine, 61 XUSTAT1 Routine, 65 XUMF04H Routine, 61 XUSTAT2 Routine, 65 XUMF04P Routine, 61 XUSTERM Routine, 66, 154 XUMF04Q Routine, 61 XUSTERM1 Routine, 66 XUMF1H Routine, 61 XUSTERM2 Routine, 66 XUMGR Security Key, 213, 248, 256, 325 XUSTZ Routine, 66 XUNEW USER Field, 11 XUTIO Menu, 112, 116 XUP Routine, 63 XUTM MGR Menu, 112, 143 XUTM QCLEAN Option, 96 XUPARAM Routine, 63 XUTMD Routine, 66 XUPCF Routine, 63 XU-PING-SERVER Option, 155 XUTMD1 Routine, 66 XUPROD Routine, 63 XUTMDEVQ Routine, 66 XUPROG Menu, 112, 128 XUTMDO Routine, 66 XUPROG Security Key, 325 XUTMDQ1 Routine, 66 XUPROGMODE Security Key, 190, 245, 246, XUTMG145 Routine, 67 325 XUTMG146 Routine, 67 XUREACT USER Field, 11 XUTMG14P Routine, 67 XUS Routine, 63 XUTMG19 Routine, 67 XUS1 Routine, 63 XUTMG43 Routine, 67 XUS11 Routine, 63 XUTMK Routine, 67 XUTMKE Routine, 67 XUS1A Routine, 63, 154 XUS2 Routine, 63 XUTMKE1 Routine, 67 XUS3 Routine, 63 XUTMKE2 Routine, 67 XUS3A Routine, 63 XUTMONH Routine, 68 XUS4 Routine, 64 XUTMONH1 Routine, 68 XUS5 Routine, 64 XUTMONH2 Routine, 68 XUS6 Routine, 64 XUTMOPT Routine, 68

XUTMQ Routine, 68 XUTMQ0 Routine, 68 XUTMQ1 Routine, 68 XUTMQ2 Routine, 68 XUTMQ3 Routine, 68 XUTMOH Routine, 69 XUTMR Routine, 69 XUTMR1 Routine, 69 XUTMRJD Routine, 69 XUTMRJD1 Routine, 69 XUTMSYNC Routine, 69 XUTMT Routine, 69 XUTMTA Routine, 69 XUTMTAL Routine, 69 XUTMTD Routine, 70 XUTMTDL Routine, 70 XUTMTED Routine, 70 XUTMTEIO Routine, 70 XUTMTEP Routine, 70 XUTMTES Routine, 70 XUTMTL Routine, 70 XUTMTLD Routine, 70 XUTMTLU Routine, 71 XUTMTP Routine, 71 XUTMTP0 Routine, 71 XUTMTP1 Routine, 71 XUTMTPD Routine, 71 XUTMTPU Routine, 71 XUTMTR1 Routine, 71 XUTMTR2 Routine, 71 XUTMTR3 Routine, 72 XUTMTR4 Routine, 72 XUTMTS Routine, 72 XUTMTU Routine, 72 XUTMTUL Routine, 72 XUTMTZ Routine, 72 XUTMTZ1 Routine, 72 XUTMTZ2 Routine, 72 XUTMTZ3 Routine, 73 XUTMUSE Routine, 73 XUTMUSE1 Routine, 73 XUTMUSE2 Routine, 73 XUTMUSE3 Routine, 73 XUTMUTL Routine, 73

XUUSERDISP Option, 52 XUVERIFY Routine, 73 XUWORKDY Routine, 73 XVIRENV Routine, 75 XVIRPOST Routine, 75

Z

ZIS4VXD Routine, 23 ZISEDIT Routine, 73 **ZISETDTM Routine. 23 ZISETMSM** Routine, 23 ZISETVXD Routine, 23 ZISFMSM Routine, 23 ZISFVXD Routine, 24 ZISHMSM Routine, 24 ZISHVXD Routine, 24 ZISPL Routine, 74 ZISPL1 Routine, 74 ZISPL2 Routine, 74 ZISX Routine, 24, 74 **ZOSFMSM Routine**, 24 **ZOSFVXD** Routine, 24 **ZOSV2VXD** Routine, 24 **ZOSVMSM** Routine, 24 **ZOSVVXD** Routine, 24 ZTBKCDTM Routine, 25 ZTBKCMSM Routine, 25 ZTBKCVXD Routine, 25 ZTMB Routine, 25, 74 ZTMCHK Routine, 25, 74 ZTMCHK1 Routine, 25, 74 ZTMDCL Routine, 25 ZTMGRSET Routine, 25 ZTMKU Routine, 25, 74 ZTMON Routine, 25, 74 ZTMON1 Routine, 26, 74 ZTMQUEUABLE OPTIONS Menu, 113, 150 ZTMSCHEDULE Option, 113 ZU, 319 ZUA Routine, 26, 74 **ZUMSM** Routine, 75 **ZUVXD** Routine, 75

Version 8.0

Index