VistA<sup>®</sup>

# INTEGRATED BILLING USER MANUAL

# Version 2.0

# March 1994

**Revised March 2013** 

Department of Veterans Affairs Office of Information and Technology Product Development

# **Revision History**

#### Initiated on 12/29/04

Date	Description (Patch # if applic.)	Project Manager	Technical Writer
3/26/2013	Updated for patch IB*2.0*474.	April Scott	Bob Sutton
8/17/11	Updated for patch IB*2.0*449. Technical writer review— formatting and convert to Section 508 compliant PDF.	Chris Minardi	Ed Zeigler (Oakland); Susan Strack (Oakland), technical writer review
10/16/07	Updated for patch IB*2*303		Tim Dawson
5/27/05	Re-paged for clarity.		Mary Ellen Gray
12/29/04	Updated to comply with SOP 192- 352 Displaying Sensitive Data.		Mary Ellen Gray
12/29/04	Pdf file checked for accessibility to readers with disabilities.		Mary Ellen Gray

## Preface

This is the user manual for the Integrated Billing (IB) software package.

This manual is designed to provide guidance to a broad range of users within VA medical facilities in daily usage of the Integrated Billing software.

Preface

# Table of Contents

Revision History	ii
Preface	iii
Introduction	
Orientation	7
Package Management	9
Package Operation	
Billing Clerk's Menu	
Claims Tracking Menu for Billing	
Claims Tracking Edit	
Print CT Summary for Billing	
Assign Reason Not Billable	
Third Party Joint Inquiry	
Enter/Edit Billing Information	
Automated Means Test Billing Menu	
Cancel/Edit/Add Patient Charges	
Patient Billing Clock Maintenance	
Estimate Category C Charges for an Admission	
On Hold Menu	
On Hold Charges Released to AR	
Count/Dollar Amount of Charges On Hold	
Days on Hold Report	
Held Charges Report	
History of Held Charges	
Release Charges 'On Hold'	
List Charges Awaiting New Copay Rate	
Send Converted Charges to A/R	
Release Charges 'Pending Review'	
List Current/Past Held Charges by Pt	
Release Charges Awaiting New Copay Rate	
Patient Billing Clock Inquiry	
Category C Billing Activity List	
Single Patient Category C Billing Profile	
Disposition Special Inpatient Billing Cases	
List Special Inpatient Billing Cases	
CHAMPUS Billing Menu	
Delete Reject Entry	
Reject Report	
Resubmit a Claim	
Reverse a Claim	
Transmission Report	
Patient Billing Reports Menu	
Catastrophically Disabled Copay Report	
Patient Currently Cont. Hospitalized since 1986	

Print IB Actions by Date	58
Employer Report	59
Episode of Care Bill List	60
Estimate Category C Charges for an Admission	60
Outpatient/Registration Events Report	62
Held Charges Report	64
Patient Billing Inquiry	65
List all Bills for a Patient	68
Category C Billing Activity List	69
Third Party Output Menu	
Veterans w/Insurance and Discharges	70
Veteran Patient Insurance Information	
Veterans w/Insurance and Inpatient Admissions	72
Veterans w/Insurance and Opt. Visits	
Patient Review Document.	
Inpatients w/Unknown or Expired Insurance	76
Outpatients w/Unknown or Expired Insurance	
Single Patient Category C Billing Profile	
Third Party Billing Menu	
Print Bill Addendum Sheet	
Authorize Bill Generation	
Enter/Edit Billing Information	
Cancel Bill	
Copy and Cancel	
Delete Auto Biller Results	
Print Bill	
Patient Billing Inquiry	88
Print Auto Biller Results	
Print Authorized Bills	
Return Bill Menu	
Edit Returned Bill	91
Returned Bill List	92
Return Bill to A/R	93
UB-82 Test Pattern Print	93
UB-92 Test Pattern Print	95
HCFA-1500 Test Pattern Print	97
Outpatient Visit Date Inquiry	98
Claims Tracking Master Menu	
Pending Reviews	
Single Patient Admission Sheet	. 108
Insurance Review Edit	
Appeal/Denial Edit	
Inquire to Claims Tracking	
Supervisors Menu (Claims Tracking)	
Manually Add Opt. Encounters to Claims Tracking	
-	

Claims Tracking Parameter Edit	124
Manually Add Rx Refills to Claims Tracking	127
Reports Menu (Claims Tracking)	128
UR Activity Report	128
Days Denied Report	131
Inquire to Claims Tracking	131
MCCR/UR Summary Report	133
List Visits Requiring Reviews	134
Review Worksheet Print	135
Scheduled Admissions w/Insurance	136
Single Patient Admission Sheet	137
Pending Work Report	138
Unscheduled Admissions w/Insurance	138
Hospital Reviews	139
Third Party Joint Inquiry	144
AR Transaction Profile Screen	146
Expanded Appeals/Denials Screen	147
Expanded Insurance Reviews Screen	147
Patient Insurance Menu	161
Patient Insurance Info View/Edit	161
View Patient Insurance	168
Insurance Company Entry/Edit	172
View Insurance Company	176
Process Insurance Buffer	179
List Inactive Ins. Co. Covering Patients	183
List Plans by Insurance Company	184
List New not Verified Policies	185
Billing Supervisor Menu	186
Insurance Buffer Activity	187
Statistical Report (IB)	
Most Commonly used Outpatient CPT Codes	191
Insurance Buffer Employee	192
Clerk Productivity	
Rank Insurance Carriers By Amount Billed	
Billing Rates List	
Revenue Code Totals by Rate Type	
Bill Status Report	
Rate Type Billing Totals Report	
Insurance Payment Trend Report	
Unbilled BASC for Insured Patient Appointments	
Print Charges Canceled Due to Income Exemption	
Edit Copay Exemption Letter	
Inquire to Medication Copay Income Exemptions	
Manually Change Copay Exemption (Hardships)	
Letters to Exempt Patients	213

List Income Thresholds	215
Print Patient Exemptions or summary	216
Reprint Single Income Test Reminder Letter	
Add Income Thresholds	
Print/Verify Patient Exemption Status	219
MCCR System Definition Menu	
Enter/Edit Automated Billing Parameters	220
Charge Master Menu	222
Enter/Edit Charge Master	222
Activate Revenue Codes	226
Enter/Edit Billing Rates	227
Flag Stop Codes/Dispositions/Clinics	228
Flag Stop Codes/Clinics for Third Party	228
Insurance Company Entry/Edit	229
List Flagged Stop Codes/Dispositions/Clinics	233
List Flagged Stop Codes/Clinics for Third Party	234
Billing Rates List	236
MCCR Site Parameter Enter/Edit	239
Purge Insurance Buffer	246
MCCR Site Parameter Display/Edit	247
Re-Generate Average Bill Amounts	252
Re-Generate Unbilled Amounts Report	252
Send Test Unbilled Amounts Bulletin	253
View Unbilled Amounts	254
Third Party Joint Inquiry	255
AR Transaction Profile Screen	257
Expanded Appeals/Denials Screen	258
Expanded Insurance Reviews Screen	258
Fast Enter of New Billing Rates	
Delete Charges from the Charge Master	271
Inactivate/List Inactive Codes in Charge Master	
IRM System Manager's Integrated Billing Menu	273
Select Default Device for Forms	275
Display Integrated Billing Status	276
Enter/Edit IB Site Parameters	277
Inquire an IB Action	278
Patient IB Action Inquiry	278
Purge Update File	278
Archive Billing Data	279
Archive/Purge Log Inquiry	
Delete Entry from Search Template	
Find Billing Data to Archive	
List Archive/Purge Log Entries	
List Search Template Entries	
Purge Billing Data	286

Repost IB Action to Filer	287
Start the Integrated Billing Background Filer	287
Stop the Integrated Billing Background Filer	287
Verify RX Co-Pay Links	288
Forms Output Utility	289
Load Host File Into Charge Master	296
Rate Schedule Adjustment Enter/Edit	296
Start the CHAMPUS Rx Billing Engine	297
Stop the CHAMPUS Rx Billing Engine	297
Edit the CIDC Insurance Switch	297
Glossary	299
List Manager Appendix	

Table of Contents

### Introduction

The release of Integrated Billing (IB) version 2.0 introduces fundamental changes to the way MCCR-related tasks are done. This software introduces three new modules: Claims Tracking, Encounter Form Utilities, and Insurance Data Capture.

There are also significant enhancements to the two previous modules, Patient Billing and Third Party Billing. IB has moved from a package with the singular purpose of identifying billable episodes of care and creating bills, to a package responsible for the whole billing process through to the passing of charges to Accounts Receivable (AR). Functionality has been added to assist in capturing patient data, tracking potentially billable episodes of care, completing utilization review (UR) tasks, and capturing more complete insurance information.

This version of IB has been targeted for a much wider audience than previous versions.

- The Encounter Form Utilities module is used by MAS ADPACs or clinic supervisors to create and print clinic-specific forms. Physicians use the forms and consequently provide input into their creation.
- The Claims Tracking module is used by UR nurses within MCCR and Quality Management (QM) to track episodes of care, do pre-certifications, do continued stay reviews, and complete other UR tasks.
- Insurance verifiers use the Insurance Data Capture module to collect and store patient and insurance carrier-specific data.
- The billing clerks see substantial changes to their jobs with the enhancements provided in the Patient Billing and Third Party Billing modules.

Following is an overview of the major functions of the Integrated Billing software, excluding the Encounter Form functionality. That information can be found in the IB User Manual, Encounter Form Utilities Module.

#### **Patient Billing**

- automates billing of pharmacy, inpatient, nursing home care unit (NHCU), and outpatient copayments; inpatient and NHCU per diem charges; and passing charges to Accounts Receivable (AR).
- automatically exempts patients who are eligible for VA Pension, Aid and Attendance, or House Bound benefits from the Medication Copayment requirement.
- provides for manual assignment of hardship exemptions from the copayment requirement and the ability to track those exemptions.
- integrates with the checkout functionality released in the PIMS V. 5.3 package. Patients who claim exposure to Agent Orange and environmental contaminants, and who are treated for conditions not related to this exposure, are billed automatically.
- allows patient charges to be added, edited, or deleted if there is no automated charge or the automated charge is incorrect.
- creates subsistence charges for CHAMPVA patients and passes to Accounts Receivable. This functionality will not be activated until the AR package releases a patch that allows AR to process CHAMPVA receivables.
- allows Means Test billing data to be transmitted between facilities in conjunction with PDX V. 1.5.
- automatically creates Means Test charges when a verified Means Test is electronically received from the Income Verification Match (IVM) Center.

#### **Third Party Billing**

- automates the creation of third party billing forms (UB-82, UB-92, HCFA-1500), allowing for the entry, editing, authorizing, printing, and canceling of bills.
- provides the ability to add prescription refills and prosthetic items to bills.
- expands the UB-92 functionality to include ability to add/edit all unlabeled form locators (except 49), additional diagnosis, some occurrence spans, and value codes.

- provides a check-off sheet (can be replaced by the Encounter Form depending on local needs) that can be printed in a variety of site configurable formats to be used in clinics to identify CPT codes.
- allows the transfer of CPT codes between the billing screens and the SCHEDULING VISITS file.
- provides reports to identify billable episodes of care, patient and insurance inquiries, and statistical data.
- provides the ability to create CHAMPVA bills. You will not be able to pass them to Accounts Receivable until the AR package releases a patch that allows AR to process CHAMPVA receivables.
- provides an employer report, which lists uninsured patients who are employed.
- allows printing of all authorized bills in user-specified order.
- provides an Automated Biller which will automatically generate reimbursable insurance bills for inpatient stays, outpatient visits, and prescription refills. Through the use of site parameters, sites can specify what types of events are billed using the Automated Biller.
- provides an expanded HCFA-1500 claim form to include inpatient bills, user-specified charges, and multiple pages.
- provides an addendum sheet to HCFA-1500 claim form to list the bill's prescription refills and prosthetic items.

#### **Insurance Data Capture**

- stores multiple addresses (main mailing, outpatient claims, inpatient claims, prescription claims, appeals, inquiries) for each insurance carrier.
- provides insurance company-specific billing parameters so bills can reflect local insurance company requirements.
- provides the ability to establish group plans which will be pointed to by each patient with a policy attached to the plan. This saves re-entry of the same policy data for each patient.
- stores annual benefits associated with group plans.

- provides tools to maintain and/or clean up the INSURANCE COMPANY file.
- allows patient insurance information to be updated and verified.
- stores benefits used by a patient, such as deductibles and lifetime maximums.
- provides an insurance worksheet for use by the insurance verifier.

#### **Claims Tracking**

- provides the ability to track billing information concerning inpatient visits, outpatient visits, prescription refills, prosthetics, and fee basis visits from time of event until payment.
- provides a pending review (to do ) list.
- introduces an Admission Sheet which can be placed in the front of the inpatient chart and used to document concurrent reviews.
- provides the feeding mechanism for automated bill preparation of third party bills.
- provides tracking of those cases requiring utilization review by VA Central Office (VACO) Quality Management (QM) office based on Interqual criteria.
- provides tracking of those cases where the insurance company requires reviews.
- provides tracking of appeals and denials.
- provides U/R management reports.

#### **Additional Functionality**

- purges data from selected IB files.
- provides the medical centers flexibility in implementing the package functionality through site parameters.
- provides the ability to enter new billing rates and VA pension income thresholds.
- produces management reports to provide workload, productivity, statistical, and historical data.

Related materials include the IB User Manual, Encounter Form Utilities Module; IB Technical Manual; Package Security Guide; Installation Guide; and Release Notes. The Technical Manual assists the site manager in maintenance of the software. The Package Security Guide provides information concerning security requirements for the package. The Installation Guide provides assistance in installation of the package while the Release Notes describe modifications and enhancements to the software that are new to this version.

Introduction

## Orientation

#### How To Use This Manual

This manual is presented in an online format, but it may also be printed; however, because its intent is for online viewing, and it is not anticipated that is will be printed in its entirety, it has not been formatted for double-sided printing.

The best way to navigate through this manual is by using the Table of Contents (for Word format) and Bookmarks (for pdf format).

The Table of Contents and Bookmarks are presented in a format similar to the exported menu structure.

Orientation

# Package Management

Data in the INTEGRATED BILLING ACTION file should not be added to, edited, or deleted. This data is designed to provide an audit trail of transactions. If the charges for a copayment are removed, a separate transaction that is a cancellation type will be created and cause the decrease adjustment to be made. If charges are to be changed, the original (or last) charges are cancelled and the new charges are set-up as an update type transaction. Data in this file is maintained through documented routine calls from the Outpatient Pharmacy and MAS packages to Integrated Billing. Data in other Integrated Billing files should be maintained through package options.

Instructions to enter new billing rates and VA pension income thresholds will be provided by VACO and/or the Albany ISC.

The automated billing of Category C veterans for outpatient copayments, inpatient copayments, and per diems happens automatically through links to the scheduling event driver, the MAS movement event driver, and the nightly background job.

There are numerous parameters in the IB SITE PARAMETERS file that affect the functional and technical operations of the billing software.

There are several options that contain parameters that affect the operation of the IB package. The MCCR Site Parameter Enter/Edit option parameters affect the operation of the Patient and Third Party Billing modules. The Select Default Device for Forms option affects where forms will print. The Claims Tracking Parameter Edit option affects the operation of the Claims Tracking module. The Enter/Edit Automated Billing Parameters option allows the site to determine when and what bills the Automated Biller generates. The Enter/Edit IB Site Parameters option on the System Manager's IB Menu affects many of the technical aspects of the IB package.

Per VHA Directive 10-93-142, many of the IB routines, data dictionaries, and data files are not to be modified. Only the routines for Encounter Form utilities and selected outputs may be modified.

An electronic signature code is required for users of the Manually Change Copay Exemption (Hardships) option under the Medication Copayment Income Exemption Menu and the Purge Update File and Archive Billing Data options under the Purge Menu.

Package Management

# Package Operation

#### **On-line Help**

When the format of a response is specific, a Help message is usually provided for that prompt. Help messages provide lists of acceptable responses or format requirements which provide instruction on how to respond.

A Help message can be requested by typing one or two question marks. The Help message will appear under the prompt, then the prompt will be repeated. For example:

```
BILLING LOCATION OF CARE: 1//
```

and you need assistance answering. You enter ?? and the Help message would appear.

For some prompts, the system will list the possible answers from which you can choose. Any time choices appear with numbers, the system will usually accept the number or the name.

A Help message may not be available for every prompt. If you enter question marks at a prompt that does not have a Help message, the system will repeat the prompt.

#### Note to Users With "QUME" Terminals

It is very important that you set up your Qume terminal properly. After entering your access and verify codes, you will see the following prompt.

Select TERMINAL TYPE NAME: {type}//

Please make sure that C-QUME is entered here. This entry will become the default and you can then enter <RET> for all subsequent log-ins. If any other terminal type configuration is set, options using the List Manager utilities will not display nor function properly on your terminal.

Package Operation

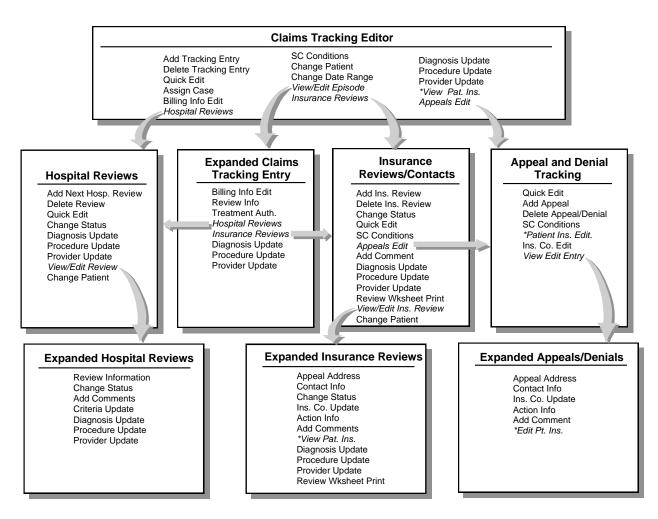
# **Billing Clerk's Menu**

#### Claims Tracking Menu for Billing

#### **Claims Tracking Edit**

This option allows entering/editing of Claims Tracking Entries. Data associated with a CT entry may affect if or how it is billed and the types of reviews that may or must be entered. It is the main gateway to most Claims Tracking functions. Each visit, whether inpatient, outpatient, or prescription refill, has a unique entry where it is tracked to see whether or not it is billable. Normally, only visits of insured patients are tracked; however, all visits may be tracked. You can edit information about anticipated revenues and required reviews with this option, and perform a number of maintenance and clinical update edits. Depending on how your site parameters are set, admissions, outpatient visits, and prescription refills may be added automatically. If you are using the Scheduled Admissions module of the PIMS software, scheduled admissions will also be added.

The following chart shows the Claims Tracking Screens accessed through this option and the actions available on each screen. Actions might not be shown in the order in which they actually appear on the screens.



\*These actions bring you to the Patient Insurance Screens. Please refer to the Patient Insurance Menu section of this manual for documentation of these screens.

In the top left corner of each screen is the screen title. A plus sign (+) at the bottom left of the screen indicates there are additional screens. Left or right arrows (<<< >>>) may be displayed to indicate there is additional information to the left or right on the screen. Available actions are displayed below the screen. Two question marks entered at any "Select Action" prompt displays all available actions for that screen. For more information on the use of the screens, please refer to the appendix at the end of this manual.

You may quit from any screen, which will bring you back one level or screen, or you may exit (this exits the option entirely and returns you to the menu).

#### **Common Actions**

The following actions are common to more than one screen accessed through this option. They are listed here to avoid duplication of documentation.

Quick Edit - This action allows you to edit most of the fields in Claims Tracking, specify if there should be insurance or hospital reviews, add billing information, and assign the visit to a reviewer.

SC Conditions - This action allows a quick look at the patient's eligibility, SC status, service-connected conditions, and percent of service connection for service-connected veterans.

Change Patient - This action allows you to change the selected patient without having to leave and reenter the option.

Diagnosis Update - This action allows input of ICD-9 diagnoses for the patient. Whether diagnoses are input on this screen or another screen, they are available across the Claims Tracking module. You may enter an admitting diagnosis, primary (DXLS) diagnosis, secondary diagnosis, and the onset of the diagnosis for this admission. For outpatient visits, this information is stored with the outpatient encounter information.

Procedure Update - This action allows the input of ICD-9 procedures for the patient. You may input the procedure and the date. This is a separate procedure entry from the PTF module and is optional for use.

Provider Update - This action allows you to input the admitting physician, attending physician, and care provider separate from the MAS information. The purpose is to provide a location to document the attending physician and to provide an alternate place to document actual physicians if the administrative record indicates teams or vice versa.

Change Status - This action allows you to quickly change the status of a review. Only completed reviews are used in the report preparation and by the MCCR NDB roll-up or the QM roll-up (which is tentatively scheduled for release in June, 1994).

Reviews have a status of ENTERED when automatically added. A status of PENDING may be used for those you are still working on or when one person does the data entry and another needs to review it.

Add Comment - This action allows you to edit the word processing (comments) field in Hospital or Insurance Reviews without having to edit other fields.

Review Worksheet Print - This action prints a worksheet for use on the wards for writing notes prior to calling the insurance company and entering the review. Basic information about the patient and the visit is included. Please note that the format is slightly different for 80 and 132 column outputs.

Contact Info - This action allows you to enter/edit the review date, person contacted, method of contact, phone and reference numbers.

View Pat. Ins. - This action takes you to the Patient Insurance Screens. Please refer to the Patient Insurance Menu documentation.

Following is a list of the screens, the actions they provide, and a brief description of each action.

#### **Claims Tracking Editor Screen**

Add Tracking Entry - This action can be used to add an entry to be tracked if it was not automatically added. This will most commonly be used to add old visits or to add scheduled admissions if you are not using the scheduled admission package. After installation, this action should be used to add past admissions for Quality Management required reviews.

Delete Tracking Entry - This action allows you to delete a tracking entry. If for some reason an entry was mistakenly added, use this action to delete the entry; however, if there is associated data with a review, it is preferable to inactivate the entry rather than delete it. Deleting a tracking entry will automatically delete all associated reviews.

Assign Case - This action allows you to assign a visit to a reviewer. This is useful in sorting pending reviews by the reviewer to whom they are assigned. Insurance and hospital reviews can be assigned separately.

Billing Info Edit - This action allows you to edit the billing information about expected revenues and next auto bill date. This is useful for comparing expected revenues versus what was received.

View/Edit Episode - This action allows you to jump to the Expanded Claims Tracking Screen where you can view data on a specific episode/visit and perform related actions.

Hospital Reviews - This action allows you to jump to the Hospital Reviews Screen. For details please refer to the Hospital Reviews option. This is not available on the Claims Tracking for Insurance Reviewers option.

Insurance Reviews - This action allows you to jump to the Insurance Reviews Screen. For details see the Insurance Reviews option. This is not available on the Claims Tracking for Hospital Reviewers option.

Appeals Edit - This action allows you to jump to the Appeals and Denials Screen. For details see the Appeals and Denials option.. Only denials and penalties may be appealed. This is not available on the Claims Tracking for Hospital Reviews option.

Change Date Range - This action allows you to change the default date range for the list of visits. Normally only the past year's visits are displayed, including any current admission. If you wish to view or take action on a visit outside of the current year, use this action to select the correct date range. Note that for inpatient care, the admission date is used.

#### **Expanded Claims Tracking Entry Screen**

Billing Info Edit - This action allows you to edit the billing information about expected revenues and next auto bill date. This is useful for comparing expected revenues versus what was received.

Review Info - This action allows you to review/edit whether or not a special consent release of information form (ROI) for this patient for this episode of care is required, obtained, or not necessary; and whether this review should be tracked as a random sample, insurance claim, special condition, or local addition.

Treatment Auth. - This action allows you to enter whether a second opinion for this patient insurance policy was required and obtained. (If a second opinion was obtained but did not meet the insurance company's criteria, enter NO in the SECOND OPINION OBTAINED field.) This field will be used to help determine the estimated reimbursement from the insurance carrier. If a second opinion was not obtained, certain denials and penalties may be assessed.

Hospital Reviews - This action accesses the Hospital Reviews Screen.

Insurance Reviews - This action accesses the Insurance Reviews/Contacts Screen.

#### **Insurance Reviews/Contacts Screen**

Add Ins. Review - This action will add a new review for the visit. Following are the default review types.

- Pre-certification Review (if it is a scheduled admission and no previous review)
- Urgent Admission review (if it is not a scheduled admission and no previous review)
- Continued Stay Review (for follow-up reviews)

Delete Ins. Review - This action allows an insurance review to be deleted. If a review is automatically created, but the visit does not require reviews and follow-up with the insurance company, it can be deleted. Use care in exercising this action. It can be as important to document that no review is required as it is to document the required reviews.

View/Edit Ins. Review - This action allows access to the Expanded Insurance Reviews Screen.

Appeals Edit - This action allows you to jump to the Appeals and Denials Screen. For details see the Appeals and Denials option. Only denials and penalties may be appealed. This action is not available on the Claims Tracking for Hospital Reviews option.

#### **Expanded Insurance Reviews**

Appeal Address - This action allows you to edit the appeals address information for the insurance company.

Ins. Co. Update - This action allows you to view/edit the billing, pre-certification, verification, claims, appeals, and inquiry phone numbers for the insurance company.

Action Info - This action allows you to view/edit information pertaining to action taken on a review such as type of contact, care authorization from and to dates, authorization number, and review date and status.

#### **Hospital Reviews Screen**

Add Next Hosp. Review - This action will add the next review and automatically set it to either an admission review or continued stay review. The day for review and review date are automatically computed but can be edited. The category of severity of illness and intensity of service that was met can be entered; or if not met, the reason it wasn't met.

Delete Review - This action allows a hospital review to be deleted. If a review is automatically created, but the visit does not require reviews and follow-up with the insurance company, it can be deleted. Use care in exercising this action. It can be as important to document that no review is required as it is to document the required reviews.

View/Edit Review - This action allows access to the Expanded Hospital Reviews Screen.

#### **Expanded Hospital Reviews Screen**

Review Information - This action allows you to enter/edit the type of review (admission or continued stay), review date, and the specialty and methodology for the review. There should be only one admission review (pre-certification or urgent/ emergent admission review) for an admission. Normally, reviews are done for UR purposes on days 3, 6, 9, 14, 21, 28, and every 7 days thereafter. (Usually, the INTERQUAL method is used as the methodology for UR required review. Insurance carriers may require other review methodologies.)

Criteria Update - This action allows you to enter or edit data regarding criteria met/not met for an acute admission within 24 hours, such as the review date and methodology; severity of illness and intensity of service; and whether additional reviews are required

#### **Appeal and Denial Tracking Screen**

View/Edit Entry - This action allows you to jump to the Expanded Appeal/Denial Screen where you can view much of the data for one visit and perform related actions.

Add Appeal - This action allows adding an appeal to a denial or penalty. The first appeal will be an initial appeal. All other appeals will be subsequent appeals. You may enter an administrative or clinical appeal. There is no limit to the number of appeals that may be entered.

Delete Appeal/Denial - This action allows deletion of appeals and denials. This was designed to be used in cases of erroneous entry.

Patient Ins. Edit - This action allows editing of fields in the Insurance Company file (#36) that pertain to appeals address and phone numbers.

Ins. Co. Edit - This action allows you to edit patient policy information.

#### **Expanded Appeals/Denials Screen**

Appeal Address - This action allows you to edit the name and address for a selected appeal.

Ins. Co. Update - This action allows you to view/edit the billing, pre-certification, verification, claims, appeals, and inquiry phone numbers for the insurance company.

Action Info - This action allows you to view/edit information pertaining to action taken on a review such as type of contact, care authorization from and to dates, authorization number, and review date and status.

Edit Pt. Ins. - This action brings you to the Patient Insurance Screen. Please refer to the Patient Insurance Menu section of this manual for documentation.

#### Sample Screens

Cla	ims Tracki	ng Edito	r	Feb 03	, 1994 (	)9:24:2	20	P	age:	1 of	1
Cla	Claims Tracking Entries for: IBpatient, one 1111										
	for Visit	s beginn	ing on:	02/03/93	3 to 02/	/10/94					
	Туре	Urgent	Date		Ins.	UR	ROI		Bill	Ward	
1	*ADMIT	NO	02/03/9	4 9:30 8	am YES	R	OBTA	INED	NO	11-B	MED
	Ser	vice Con	nected:	20% P:	revious	Spec.	Bills	: OWC			>>>
AT	Add Track	ing Entr	y HR	Hospita	al Revie	ews	DU	Diagno	sis Upo	late	
DT	Delete Tr	acking E	ntry IR	Insura	nce Revi	lews	PU	Proced	ure Upo	late	
QE	Quick Edi	t	SC	SC Cond	ditions		PV	Provid	er Upda	ate	
			7 17	Appeals	a Edit				at. Ins		
AC	Assign Ca	se	AE	Appear	s BUIL		VI	1 T C II T	ac. 111	· ·	
AC BI	Assign Ca Billing I				Patient			Exit	ac. 110	•	

Cla	ims Tracking Editor		Feb 03, 1994 09:26:1	.8	Page: 0 o	f 0
Cla	ims Tracking Entries fo			.1		
	for Visits beginning (	on:	02/03/93 to 02/10/94			
	Type Urgent Date	е	Ins. UR	ROI	Bill Wa	rd
	Service Connecte	ed:	20% *=Current Admi	ssion		>>>
AT	Add Tracking Entry				Diagnosis Update	
DT	Delete Tracking Entry	IR	Insurance Reviews	PU	Procedure Update	
QE	Quick Edit	SC	SC Conditions	PV	Provider Update	
AC	Assign Case	AE	Appeals Edit	VP	View Pat. Ins.	
BI	Billing Info Edit	CP	Change Patient	ΕX	Exit	
VE	View/Edit Episode	CD	Change Date Range			

Cla	ims Tracking	Editor		Feb 03,	1994 1	L5:47:4	0	Pag	e:	1 of	1
Cla	ims Tracking			-		111	.1				
	for Visits k										
		rgent Dat			Ins.	-	ROI		Bill	Ward	
1	ADMIT NO	D 02,	/03/94	1 9:30 a	m YES	R	OBTA	INED	YES		
	Servic	ce Connect	-od• í	) N & Dr		Snec	Bille	OWC			>>>
AT	Add Tracking							. Owc Diagnosi	s Unda		
DT	Delete Track			-				Procedur	-		
QE	Ouick Edit		2					Provider	-		
AC	Assign Case								-		
BI	Billing Info							Exit	· 1115.	•	
VE	View/Edit Ep			Change							
L	1			2		2					

Cla	ims Trackir	ng Edito:	r	Feb 03	, 1994 C	9:40:2	.9	P	age:	1 of	1
Cla	ims Trackir					111	.1				
	for Visits					10/94					
	Туре	Urgent	Date		Ins.	UR	ROI		Bill	Ward	
1	*ADMIT	NO	02/03/94	4 9:30 a	am YES	R	OBTAI	NED	YES	11-B	MED
-	Serv	vice Con	nected: 2	208	*=Curren	t Admi	ssion				>>>
AT	Add Track	ing Entr	y HR	Hospita	al Revie	WS	DU	Diagno	sis Upd	ate	
DT	Delete Tra	acking Ei	ntry IR	Insura	nce Revi	ews	PU	Proced	lure Upd	ate	
QE	Quick Edit		SC					Provid	ler Upda	te	
AC	Assign Cas	se	AE	Appeal	s Edit		VP	View F	at. Ins		
BI	Billing Ir				Patient						
VE	View/Edit			2	Date Ra			-			

#### Print CT Summary for Billing

The Bill Preparation Report is designed to provide as much detailed information about a visit as possible for use by billers when entering claims, or answering questions about claims. It may also be of interest to MCCR and UR employees wishing to verify information entered into Claims Tracking.

The following types of summary information may be included.

- visit •
- insurance •
- billing •
- eligibility
- diagnosis •
- procedure •
- provider •
- insurance review •
- hospital review •

#### Sample Output

Bill Preparation Report	Page 1 Feb 10, 1994@13:58:52
	Tage 1 100 107 1991610.00.02
IBpatient, one 000- INPATIENT ADMISSION on Jan 13, 1994@09	11-1111 DOB: Jan 01, 1940 :30:35
Visit Information Visit Type: INPATIENT ADMISSION Admission Date: JAN 13,1994@09:30:35 Ward: 11-B MEDICINE XREF Specialty: MEDICINE Discharge Date:	Second Opinion: NOT REQUIRED Auto Bill Date: Special Consent: ROI OBTAINED Special Billing:
Insurance Information Ins. Co 1: ABC INS Subsc.: IBpatient,one Subsc. ID: 000111111 Coord Ben: Filing Time Fr: Group Plan Comments:	Pre-Cert Phone: 555-432-4312 Type: MAJOR MEDICAL EXPE Group: 4446333 Billing Phone: 555-678-6568 Claims Phone: 000-444-5656
Bill Status: ENTERED/NOT RE Total Charges: \$ 0	
Eligibility Information Primary Eligibility: SC LESS TH	AN 50%

IB V. 2.0 User Manual

March 1994

```
Means Test Status:
Service Connected Percent: 20%
   Service Connected Conditions:
   NONE STATED
   _____
                                    Page 2 Feb 10, 1994@13:58:52
Bill Preparation Report
                        000-11-1111
                                     DOB: Jan 01, 1940
IBpatient, one
INPATIENT ADMISSION on Jan 13, 1994@09:30:35
_____
 Diagnosis Information
 1 101.0 VINCENTS ANGINA 01/13/94 ADMITTING
   _____
 Procedure Information
 1 89.44 CARDIAC STRESS TEST NEC
                                          01/13/94
   _____
 Provider Information
 1 IBprovider, one 01/13/94 ADMITTING
   Bill Preparation Report
                                   Page 3 Feb 10, 1994@13:58:52
                     000-11-1111
IBpatient, one
                                          DOB: Jan 01, 1940
INPATIENT ADMISSION on Jan 13, 1994@09:30:35
_____
   _____
 Insurance Review Information
Type Review: URGENT/EMERGENT ADMIT<br/>Action: APPROVEDReview Date: 02/03/94<br/>Insurance Co.: ABCAuthorized From: 02/03/94<br/>Authorized To: 02/08/94Person Contacted: SPOUSE<br/>Contact Method: VOICE MAD
                              Contact Method: VOICE MAIL
Authorized Diag: 101.0 - VINCENTS ANG D Call Ref. Number: 8995444a
  Auth. Number: 8995444a
                                       Status: COMPLETE
                                Last Edited By: EMPLOYEE
Comment:
                        _____
  Type Review: INITIAL APPEALReview Date: 01/17Appeal Type: CLINICALInsurance Co.: ABCCase Status: PENDINGPerson Contacted: JOHNDays Pending: 10Contact Method: MALL
                                  Review Date: 01/17/94
No Days Pending: 10
                               Contact Method: MAIL
 Final Outcome:
                              Call Ref. Number:
                                       Status: ENTERED
                                Last Edited By: EMPLOYEE
Comment:
                       _____
```

Type Review: CONTINUED STAY REVIEW Action: DENIAL Denied From: 01/21/94 Denied To: 01/31/94 Review Date: 01/15/9 Insurance Co.: ABC Person Contacted: SPOUSE Contact Method: PHONE Review Date: 01/15/94 Denial Reasons: TREATMENT PROVIDED NOT Call Ref. Number: Status: PENDING Last Edited By: EMPLOYEE Comment: \_\_\_\_\_ Hospital Review Information Review Date: 01/15/94 Day of Review: 3 Review Type: CONTINUED STAY REVIEW Severity of Ill: GENERIC 

 Specialty: MEDICINE
 Intensity of Svc: GENERIC

 Methodology: INTERQUAL
 Dschg Screen Met:

 Status: ENTERED
 Acute Care Dschg:

 Last Edited By: EMPLOYEE
 Data Screen Met:

 Next Review Date: 02/06/94 Comment: \_\_\_\_\_ Page 4 Feb 10, 1994@13:58:52 Bill Preparation Report 000-11-1111 IBpatient, one DOB: Jan 01, 1940 INPATIENT ADMISSION on Jan 13, 1994@09:30:35 \_\_\_\_\_ Review Date: 01/14/94 Day of Review: 2 Review Type: CONTINUED STAY REVIEW Severity of Ill: GENERIC 

 Specialty: MEDICINE
 Intensity of Svc: GENERIC

 Methodology: INTERQUAL
 Dschg Screen Met:

 Status: ENTERED
 Acute Care Dschg:

 Last Edited By: EMPLOYEE
 Last Edited Discussion

 Next Review Date: Comment: -----Review Date: 01/13/94 Review Type: ADMISSION REVIEW Specialty: MEDICINE Methodology: INTERQUAL Status: ENTERED Last Edited By: EMPLOYEE Nethodology: INTERQUAL Last Edited By: EMPLOYEE Nethodology: INTERCUAL Last Edited By: EMPLOYEE Next Review Date: Comment: \_\_\_\_\_

#### Assign Reason Not Billable

This option allows you to flag an inpatient or outpatient visit, or Rx refill as billable or nonbillable by assigning a Reason Not Billable. If there is no Reason Not Billable assigned, the billing information can be entered into Claims Tracking for the visit.

#### Third Party Joint Inquiry

This option provides information needed to answer questions from insurance carriers regarding specific bills or episodes of care. This information is presented in List Manager Screens.

Because the same actions are available on most screens, and most screens can be accessed from any other screen; these "Common Actions" are listed first and are not repeated under each screen description. Only actions specific to a screen are included with that screen description.

You may QUIT from any screen, which will bring you back one level or screen. EXIT is also available on most screens. EXIT returns you to the menu. For more information on the use of the List Manager utility, please refer to the appendix at the end of this manual.

#### **Common Actions**

BC Bill Charges - Accesses the Bill Charges screen.

DX Bill Diagnoses - Accesses the Bill Diagnoses screen.

PR Bill Procedures - Accesses the Bill Procedures screen.

CI Go to Claim Screen - Returns you to the Claim Information screen. Available on all screens that may be opened from the Claim Information screen.

AR Account Profile - Accesses the AR Account Profile screen.

CM Comment History - Accesses the AR Comment History screen.

IR Insurance Reviews - Accesses the Insurance Reviews/ Contacts screen.

HS Health Summary - Displays a Health Summary report. The information displayed on the Health Summary is site specified through the MCCR Site Parameter Display/Edit option.

*AL Go to Active List* - Returns you to the Third Party Active Bills screen if that screen was accessed upon entering this option; otherwise, this action returns you to the menu.

- VI Insurance Company Accesses the Insurance Company screen.
- VP Policy Accesses the Patient Policy Information screen.
- AB Annual Benefits Accesses the Annual Benefits screen.
- EL Patient Eligibility Accesses the Patient Eligibility screen.

#### Third Party Active Bills Screen

This is the first screen displayed if you enter a patient name at the first prompt of this option. It lists all active third party bills for the specified patient in order of date created. All bills created in the Integrated Billing Third Party Billing module can be found on this screen or the Inactive Bills screen.

#### Actions

IL Inactive Bills - Accesses the Inactive Bills screen.

PI Patient Insurance - Accesses the Patient Insurance screen.

CP Change Patient - Allows you to choose another patient and re-displays the Third Party Active Bills screen for that patient.

#### **Inactive Bills Screen**

This screen lists inactive bills for a specified patient. All bills created in the Integrated Billing Third Party Billing module are found on this screen or the Third Party Active Bills screen. Bills are displayed beginning with most recent "statement from" date.

#### Actions

CD Change Dates - Allows you to change the bills listed by changing the most recent "statement from" date to be displayed.

#### **Patient Insurance Screen**

This screen displays the list of insurance policies for a patient. It is based on the Patient Insurance Management screen of the Patient Insurance Info View/Edit option. It is only available from the Third Party Active Bills screen.

### **Claim Information Screen**

This screen contains bill data and status information to provide an overall status of the bill. This is the primary claim screen for the inquiry, and many actions are provided to expand on the details of the claim.

If a policy has been updated but the bill has not, those changes are not reflected on this screen. Updated or current insurance information may be viewed using the three insurance screens.

### Actions

CB Change Bill - Allows you to change the bill being displayed. If you entered a patient name at the first prompt of this option, only bills for that patient may be selected. If you entered a bill number at the first prompt, any bill may be selected.

### **Bill Charges Screen**

This screen displays a bill's charge information as it would print on the bill. For UB-92 bills, this closely corresponds to Form Locators 42-49; therefore, any prosthetic items, Rx refills, or additional diagnoses and procedures are included. For HCFA 1500 bills, this closely corresponds to Block 24.

### **Bill Diagnosis Screen**

This screen displays all diagnoses assigned to the bill, in the order they are printed on the bill.

### **Bill Procedures Screen**

This screen lists all procedures assigned to a bill, in the order they are printed on the bill.

### **AR Account Profile Screen**

This screen provides the financial history of a claim's account. This includes the current status of the bill in both IB and AR, as well as the payment or transaction history of the bill from Accounts Receivable. This screen is loosely based on the Profile of Accounts Receivable option.

### Actions

VT Transaction Profile - Accesses the AR Transaction Profile screen for a selected transaction.

### **AR Transaction Profile Screen**

This screen displays detailed account transaction information for individual claim transactions. It is loosely based on the Accounts Receivable Transaction Profile option.

## **AR Comment History Screen**

This screen displays AR comments for the claim's account.

## Actions

AD Add AR Comment - Allows you to add an AR Transaction Comment to the bill being displayed. Comment transactions may not be added to a bill that has not been authorized in IB.

## **Insurance Reviews/Contacts Screen**

This screen displays all insurance reviews and contacts for the episodes of care on a bill. It is based on the Insurance Reviews/Contacts screen of the Claims Tracking Insurance Review Edit option. The primary difference between the two screens is that this screen consolidates all contacts for each episode being billed on a claim, while the Claims Tracking screen displays the contacts for a single episode of care.

## Actions

*VR Reviews/Appeals* - Displays expanded information on a selected insurance contact. The screen accessed by this action will depend on the type of contact selected. If the contact is an appeal or denial, the Expanded Appeals/Denials screen is opened; otherwise, the Expanded Insurance Reviews screen is opened.

## **Expanded Appeals/Denials Screen**

This screen displays expanded information on insurance appeals and denials listed on the Insurance Review/Contacts screen. This screen is based on the Expanded Appeals/Denials screen of the Claims Tracking Appeal/Denial Edit option.

## **Expanded Insurance Reviews Screen**

This screen displays expanded information on insurance reviews listed on the Insurance Reviews/Contacts screen. This screen is based on the Expanded Insurance Reviews screen of the Claims Tracking Insurance Review Edit option.

### **Insurance Company Screen**

This screen displays extended information on an Insurance Company. It is based on the Insurance Company Editor screen of the Insurance Company Entry/Edit option. This screen may be entered from the Patient Insurance screen or from any of the bill specific screens. Once a bill is selected, this screen displays only information related to the insurance carriers assigned to that bill.

## **Patient Policy Information Screen**

This screen displays extended information on insurance policies. It is based on the Patient Policy Information screen of the Patient Insurance Info View/Edit option. This screen may be entered from either the Patient Insurance screen or from any of the bill specific screens. Once a bill is selected, this screen will only display information related to the insurance policies assigned to the bill.

## **Annual Benefits Screen**

This screen displays extended information on the annual benefits of insurance policies. It is based on the Annual Benefits Editor screen of the Patient Insurance Info View/Edit option. This screen may be entered from the Patient Insurance screen or from any of the bill specific screens. Once a bill has been chosen, this screen displays information related to the insurance policies assigned to that bill.

## **Patient Eligibility Screen**

This screen displays the current information on the patient's eligibility for care and service connection status. It is loosely based on the Eligibility Inquiry for Patient Billing option. This screen is available from the Third Party Active Bills screen and the bill specific screens.

If this screen is accessed from one of the bill specific screens, such as the Claim Information screen, the standard list of bill screen actions will be available from this screen.

If this screen is accessed from the Patient Insurance screen, no other screens are available as actions from this screen; and you must return to a previous screen to access other screens.

Sample Screens											
Thi	rd Part	ЗУ	Active Bill	s	May 31,	1995	5 @10:07	:11		Pag	ge 1 of 1
IBp	atient,	0	ne 1	.111							NSC
Bil	.1 #		From	То	Туре	Stat	t Rate		Insurer	Orig Amt	Curr Amt
1 1	T10263		04/20/92	04/20/92	OP	BI	REIM I	NS	HEALTH	0.00	0.00
2 7	T10270		04/20/92	04/24/92	OP	PC	REIM I	NS	HEALTH	698.30	698.30
3 5	T10072	*	11/16/93	11/17/93	OP	Ν	REIM I	NS	+ HEALTH	199.00	199.00
4 1	T10094		02/16/94	02/16/94	OP	PC	REIM I	NS	+ HEALTH	196.00	196.00
5 5	T10123	*	03/01/94	03/15/94	OP	BI	REIM I	NS	+ HEALTH	0.00	0.00
6 5	T10150	*	03/14/94	03/15/94	OP	BI	REIM I	NS	+ ABC	0.00	0.00
7 5	T10173	*	03/02/94	03/03/94	OP	BI	REIM I	NS	ABC	0.00	0.00
8 5	T10174	*	03/06/94	03/07/94	OP	Ν	REIM I	NS	ABC	356.00	356.00
9 :	T10222		05/01/94	05/31/94	IP-F	BI	REIM I	NS	HEALTH	0.00	0.00
10 7	T10236		06/01/94	06/05/94	IP-L	BI	REIM I	NS	HEALTH	0.00	0.00
11 7	T10273	*	03/03/94	03/31/94	IP-F	A	REIM I	NS	+ HEALTH	11221.00	856.45
12 1	T10275		08/30/94	09/30/94	IP	BI	REIM I	NS	ABC	0.00	0.00
+			* Cat C Cha	arges on Ho	old   + 2	2nd/3	rd Carri	ier			
CI	Claim	I	nformation	IL Ina	active B	ills	I	ΡI	Patient Insu	irance	
CP	CP Change Patient HS Health Summary EL Patient Eligibility										
Sel	ect Act	:i	on: Next Scr	ceen//							

Sample Screens

Inactive Bills	May	17, 19	96 13:3	30:26				Page:	1 of	2
IBpatient, one	1111					** A	ll Ina	ctive Bi	lls **	(9)
Bill # From	То	Type	Stat	Rate		Insu	rer (	Drig Amt	Curr	Amt
1 T10397 06/01/9	4 06/05/94	IL-L	CC	REIM	INS	+ AB	SC	935.00	C	.00
2 T10198 06/01/9	06/05/94	IP-L	СВ	REIM	INS	+ HE	ALTH	0.00	C	.00
3 T10212 05/07/9	4 05/12/94	IP-C	CB	REIM	INS	HE	ALTH	0.00	C	.00
4 T10148 * 03/02/9	4 03/03/94	OP	CB	REIM	INS			0.00	C	.00
5 T10162 * 03/02/9	4 03/03/94	OP	CB	REIM	INS			0.00	C	.00
6 T10095 02/16/9	02/16/94	OP	CB	REIM	INS			0.00	C	.00
7 T10260 04/14/9	04/20/92	OP-F	СВ	REIM	INS	AE	SC	1026.02	1026	.02
8 T00389 02/08/9	0 02/08/90	OP	CC	REIM	INS	BC	:/BS	26.00	C	.00
9 T0036A 02/07/9	0 02/07/90	OP	CC	REIM	INS	BC	:/BS	26.00	C	.00
+  * Cat C (	Charges on Hol	d  + 2no	d/3rd (	Carri	er					
CI Claim Informatio	on AL Go	to Acti	ve List	:	CD	Change	e Date	es		
					ΕX	Exit	Action	1		
Select Action: Next	Screen//									
Claim Information		May 17	, 1996					Page:	1 of	2
N10072 IBpatient	t,one 11	.11		DOB	: 5/	22/50	Su	bsc ID:	000111	.111
Insurance De	emographics			5	Subs	cribe	r Dem	ographic	cs	
Carrier Name: H		MITED				Number		4892322		
Claim Address: 7					-	o Name				
	LBANY, NY 44				-			0111111		
Claim Phone: 3		100		Subb	-			ow Movei	~~	
Claim Filone. 5	55-444-5070		т					patient,		
			T						one	
				Rei	atio	onship	: PA	TIENT		
		<b>01</b>								
		Claim 3	Inform					14 6 100		(
Bill Type: O								/16/93 -	- 11/17	/93
Time Frame: A			CLAIN							
Rate Type: R	EIMBURSABLE	INS		0	rig	Claim	: 19	9.00		
AR Status: N	EW BILL			Ba	land	ce Due	: 19	9.00		
Secondary: A	BC									
-										
Entered: 1	2/23/93 by	John								
Authorized: 0	<b>_</b>	Jane								
First Printed: 0	· · · <u>·</u>	Jane								
Last Printed: 0										
	? for more ac		L D 7	. 1		<b>* * *</b>	Τ.,	~		
BC Bill Charges		Accoun				VI		rance Co	ompany	
DX Bill Diagnosis		Commen		-		VP		-		
PR Bill Procedure		Insura			S	AB		al Bene		
CB Change Bill		Health				ΕL	Pati	ent Eli	gibilit	ЗУ
-		Go to 2			t	ΕX		Action		
Select Action: Nex										
	, ,									

Patient Insurance	May	31, 1995 @10	):07:11	Page	1 of 1			
Insurance Management for Patient: IBpatient, one 1111								
Insurance Co.	Type of Policy	Group	Holder	Effect.	Expires			
1 HEALTH INS LTD		GN 48923222	SELF	01/01/87				
2 ABC	MAJOR MEDICAL	AE 76899354	SPOUSE	10/1/90	19/30/95			
3 XYZ INS	INDEMNITY	T109	OTHER	10/1/94	01/01/95			
4 BC/BS	MAJOR MEDICAL	GN 392043	SELF	01/01/90	12/31/92			
VI Insurance Comp AL Go to Active I Select Action: Qu	List	Policy		nual Benefi it Action	ts			

Bill	L Charges		1995 @10:07:	11 Page 1 of 1
N100	)72 IBpatient, one	1111 DOB:	5/22/50	Subsc ID: 000111111
11/1	16/93 - 11/17/93	ADMIT THRU	DISCHARGE	Orig Amt: 199.00
500	OUTPATIENT VISIT OUTPATIENT SVS	178.00	1	178.00
500	PRESCRIPTION	170.00	±	170.00
257		21.00	1	21.00
-				
001	TOTAL CHARGE			199.00
	OP VISIT DATE(S) BI	LLED:	NOV 16, 1993	
	PRESCRIPTION REFILL	c.		
		17, 1993	ABBOCATH-T 1	8G 1 25 TN
		1, 1990		10 days supply
			~	
Bill	Remark: This is a d	emonstration	bill created	for Joint Billing Inquiry.
<u></u>	Enter ?? for mo	re actions		
DX	Bill Diagnosis	AR Account	Profile	VI Insurance Company VP Policy AB Annual Benefits
PR	Co to Claim Scroon	TP Treuran	HISLORY	VP POLICY AB Appual Bopofits
CI	GO CO CIAIM SCIEEN	HS Health	Summary	EL Patient Eligibility
		AL Go to A	ctive List	EL Patient Eligibility EX Exit Action
Sele	ect Action: Quit//			
Bill	Charges	Mav 31.	1995 @10:07:	11 Page 1 of 1
	273 IBpatient, one			
03/0	02/94 - 03/31/94	INTERIM -	FIRST CLAIM	Orig Amt: 11221.00
30 I	DAYS INPATIENT CARE			
1 0 1	INTERMEDIATE CARE	246 00	2.0	7200 00
101	ALL INCL R&B ALL INCL ANCIL	246.00 48.00	30 30	7380.00 1440.00
240 960		49.00	30	1470.00
274		931.00	1	931.00
<i>_</i> / I		JJT . 00	±	JJ1.00
001	TOTAL CHARGE			11221.00
	PROSTHETIC ITEMS:			
	Sep 18, 1994 WHEEL	CHAIR		
	Sep 21, 1994 CANE-			

	Enter ?? for r	nore a	ctions		
DX	Bill Diagnosis	AR	Account Profile	VI	Insurance Company
PR	Bill Procedures	CM	Comment History	VP	Policy
CI	Go to Claim Screen	IR	Insurance Reviews	AB	Annual Benefits
		HS	Health Summary	ΕL	Patient Eligibility
		AL	Go to Active List	ΕX	Exit Action
Sel	ect Action: Quit//				

Bill Diagnosis	May 17, 1996 14:07:	FC	Deser	1 of 1
N10072 IBpatient, one	1111 DOB: 5/2		Page:	<u>1 of 1</u> 000111111
11/16/93 - 11/17/93	ADMIT THRU DISCHARGE		Orig Amt:	199.00
11/10/93 - 11/1//93	ADMII INKO DISCHARGE	CLAIM	OTIG ANC.	199.00
1) 400				
,	HITIS NOS			
	CULOID LEPROSY			
-	NT'S ANGINA RAL LIPIDOSES			
	XILLARY SINUSITIS			
6) 310.0 FRONT.				
	ULOSARCOMA HEAD			
7) 200.01 REIIC	ULUSARCOMA HEAD			
Enter ?? for m				
BC Bill Charges	AR Account Profile	VI		mpany
PR Bill Procedures	CM Comment History	VP	4	• .
CI Go to Claim Screen	IR Insurance Reviews	AB		
	HS Health Summary	EL	-	ibility
Quint Deting Ouit //	AL Go to Active List	ΕX	Exit Action	
Select Action: Quit//				
Bill Procedures	May 17, 1996 14:12:		Page:	1 of 1
N10072 IBpatient, one	1111 DOB: 5/2		Subsc ID:	
11/16/93 - 11/17/93	ADMIT THRU DISCHARGE	CLAIM	Orig Amt:	199.00
11000 SURGICAL CLEANS	ING OF SKIN 11/16/93			
11000 SURGICAL CLEANS				
12001 REPAIR SUPERFIC				
12001 REPAIR SUPERFIC	IAL WOOND(S) II/10/93			
Enter ?? for m	ore actions			
BC Bill Charges	AR Account Profile	VI	Insurance Co	mpany
DX Bill Diagnosis	CM Comment History	VP		-
CI Go to Claim Screen	IR Insurance Reviews	AB	Annual Benef	its
	HS Health Summary	EL	Patient Elig	ibility
	AL Go to Active List	ΕX		-
Select Action: Quit//				
AR Account Profile	May 31, 1995 @10:07	:11	Page:	1 of

AR	Account	Profile		May 31,	1995 @1(	0:07:11		Page:	1 of	1
N1(	0273 II	Bpatient,one	1	111	DOF	3: 5/22,	/50	Subsc ID:	0001111	111
AR	Status:	ACTIVE	Ori	g Amt:	11221.0	0 C	Ba	alance Due:	856.45	
		04/01/94	IB S	Status:	Printed	(Last)		11221.00	11221.0	0
1	1578	05/07/94	PAYN	AENT (IN	PART)			7856.21	3364.7	9
2	1598	07/07/94	PAYN	4ENT (IN	PART)			2508.34	856.4	5
3	1601	07/08/94	COM	1ENT				0.00	856.4	5
	Total Collected: 10364.55									
	Percent	t Collected:	92.3	378						
	]	Enter ?? for m	ore a	ctions						
BC	Bill C	harges	VT	Transac	ction Prot	file Y	VI	Insurance Co	ompany	
DX	Bill D	iagnosis	CM	Comment	t History	7	VP	Policy		
PR	Bill P	rocedures	IR	Insurar	nce Review	ws 2	AB	Annual Bener	fits	
CI	Go to (	Claim Screen	HS	Health	Summary	I	ΞL	Patient Elig	gibility	
			AL	Go to A	Active Lis	st I	ΞX	Exit Action		
Se	lect Act	ion: Quit//								

	ofile May 3			
N10273 IBpatient	,one 1111 DO	B: 5/22/50	Subs	c ID: 000111111
AR Status: ACTIV	E Orio	g Amt: 11221	.00 Balanc	e Due: 856.45
TRANS. DATE:	1578 05/07/94 7856.21	DATE POSTED:	05/10/94	
		BALANCE	COLLECTED	
	PRINCIPLE: INTEREST: ADMINISTRATIVE: MARSHALL FEE: COURT COST:	0.00 0.00 0.00	0.00 0.00 0.00	
	TOTAL:	3364.79	7856.21	
FY: 94	PR AMT:	3364.79	FY TR A	MT: 7856.21
COMMENTS: Date	of Deposit: MAY 10	D, 1994		
Enter ?	? for more actions	5		
CI Go to Claim S Select Action: Qu	creen AL it//	Go to Active Li	.st E	X Exit Action

AR Comment History	May 17, 1996 14:21:3	87 Page: 1 of 1				
L10260 IBpatient, one	1111 DOB: 5/	22/50 Subsc ID: AH33334				
AR Status: CANCELLED	Orig Amt: 1026.02	Balance Due: 1026.02				
1582 04/21/92 Copy of k	oill sent.	FOLLOW-UP DT: 05/12/92				
Carrier did not receive initial bill.						
1594 05/20/92 Bill canceled, wrong form type. FOLLOW-UP DT: 06/01/92 Carrier refuses to process this type of bill on a UB-92. They are requiring the HCFA 1500 form.						
Enter ?? for mo	re actions					
BC Bill Charges	AR Account Profile	VI Insurance Company				
DX Bill Diagnosis	AD Add AR Comment	VP Policy				
PR Bill Procedures	IR Insurance Reviews	AB Annual Benefits				
CI Go to Claim Screen	HS Health Summary	EL Patient Eligibility				
	AL Go to Active List	EX Exit Action				
Select Action: Quit//						

Ins	urance Revi	ews/Contact	s	May 31, 199	5 @10:07:1	1	Pa	ge:	1 of	1
Ins	urance Revi	ew Entries	for:	N10072	IBpatient	, one	1	1111		
	Date	Ins. Co.		Туре Сол	ntact	Ac	tion	Auth.	No.	Days
1 2	11/30/93 11/17/93 PRESCRIPTIC	HEALTH INS HEALTH INS ON REFILL O	LIM LIM f 309	ITED OPT	eal-Clin	AI DE	PROVED			0
3	11/17/93	HEALTH INS	LIM	ITED OPT		AI	PROVED	RN 93	84222	
-	Servi	ce Connecte	d: N	O Previous	Spec. Bil	ls:	TORT			>>>
BC	Bill Charge	es	AR	Account Pro	file	VI	Insura	nce Co	mpany	
DX	Bill Diagno	osis	CM	Comment His	tory	VP	Policy			
PR	Bill Proce	dures	VR	Reviews/App	eals	AB	Annual	Benef	its	
CI	Go to Claim			Health Summa		ΕL	Patien	t Elig	ibili	ty
			AL	Go to Active	-			_		-
Sel	ect Action:	Ouit//								

Expanded Appeals/Denials May 31, 1995 @10:07:11 Page 1 of 2 1111 ROI: NOT REQUIRED Insurance Appeal/Denial for: IBpatient, one Action Information Visit Information Visit Type: OUTPATIENT VISIT Type Contact: INITIAL APPEAL Visit Date: 03/09/94 9:00 am Appeal Type: CLINICAL Clinic: AMBULATORY SURGERY Case Status: OPEN Appt. Status: CHECKED OUT No Days Pending: Appt. Type: REGULAR Final Outcome: Special Cond: Clinical Information Appeal Address Information Provider: Ins. Co. Name: HEALTH INS LIMITED Alternate Name: Provider: Street line 1: HIL - APPEALS OFFICE Diagnosis: Street line 2: 1099 THIRD AVE, SUITE Diagnosis: Special Cond: Street line 3: City/State/Zip: TROY, NY 12345 Insurance Policy Information Ins. Co. Name: HEALTH INS LIMITED Subscriber Name: IBpatient, one Group Number: GN 48923222 Subscriber ID: 000111111 Whose Insurance: VETERAN Effective Date: 01/01/87 Pre-Cert Phone: 444-444-444 E Expiration Date: User Information Contact Information Entered By: EMPLOYEE Contact Date: 04/01/94 Entered On: 11/16/93 3:30 pm Person Contacted: SPOUSE Last Edited By: Contact Method: PHONE Call Ref. Number: RN 3320944 Last Edited On: Review Date: 06/02/95 Comments Policy should cover treatment. Service Connected Conditions: Service Connected: NO NO SC DISABILITIES LISTED Enter ?? for more actions >>> CI Go to Claim Screen AL Go to Active List EX Exit Action Select Action: Quit//

Expanded Insurance Reviews May 31, 1995 @10:07:11	Page 1 of 2
Insurance Review Entries for: IBpatient, one	1111 ROI:
NOT REQUIRED	
Contact Information Action Information	
Contact Date: 11/17/93 Type Contact: OUTPATIENT	TREATMEN
Person Contacted: Steve Opt Treatment: RX REFILL	
Contact Method: PHONE Action: APPROVED	
Call Ref. Number: RN 9384222 Auth. Number: RN 9384222	
Review Date: 06/02/95	
Insurance Policy Information	
Ins. Co. Name: HEALTH INS LIMITED Subscriber Name: IBpatie	
Group Number: GN 48923222 Subscriber ID: 0001111	
Whose Insurance: VETERANEffective Date: 01/01/8Pre-Cert Phone: 933-3434Expiration Date:	
Pre-Cert Phone: 933-3434 Expiration Date:	
Appeal Address Information User Information	
Ins. Co. Name: HEALTH INS LIMITED Entered By: EN	IPLOYEE
1	L/17/93 12:54 pm
Street line 1: HIL - APPEALS OFFICE Last Edited By: EN	-
Street line 2: 1099 THIRD AVE, SUITE 301 Last Edited On: 11	
Street line 3:	, ., <u>1</u>
City/State/Zip: TROY, NY 12345	
Comments	
One refill of prescription approved.	
Service Connected Conditions:	
Service Connected: NO	
NO SC DISABILITIES LISTED	
Enter ?? for more actions	>>>
	Exit Action
Select Action: Quit//	

Insurance Company	May 1 <mark>7,</mark> 1	996 15:25:42	Page: 1 of 5
Insurance Company Info		LTH INS LIMITED	Primary
Type of Company: HEAL'	TH INSURANCE	Curre	ntly Active
	Billing Paramo	eters	
Signature Required?:	2	Attending Phys. ID:	AT PH TD VAH500000
		Hosp. Provider No.:	
Mult. Bedsections:		Primary Form Type:	
Diff. Rev. Codes:		Billing Phone:	
One Opt. Visit:	NO	Verification Phone:	
Amb. Sur. Rev. Code:		Precert Comp. Name:	ABC INSURANCE
Rx Refill Rev. Code:		Precert Phone:	444 - 444 - 4444
Filing Time Frame:			
	Main Mailing Ad	ddress	
Street:	2345 CENTRAL AVE	ENUE City/State:	ALBANY, NY 12345
Street 2:	FREAR BUILDING	Phone:	555-1234
Street 3:		Fax:	555-4884
Inpat	ient Claims Offic	e Information	
		ENUE City/State:	ALBANY, NY 12345
	FREAR BUILDING		555-0392
Street 3:		Fax:	555-4432
Outpat	tient Claims Offic	ce Information	
-	789 3RD STREET		ALBANY, NY 12345
Street 2:			333-444-5676
Street 3:		Fax:	333-444-9245

E	rescriptio	Prescription Claims Office Information												
Company Name				et 3:										
					RIVERSIDE, NY 39332									
	: TANGLEW		Ē											
Fax	:													
	Appea	als Office I	nformation											
Street	: HIL - A	PPEALS OFFIC	E City/S	State:	TROY, NY 12345									
Street 2	: 1099 TH	IRD AVE, SUI	TE 301 E											
Street 3	:			Fax:	555-5464									
Inquiry Office Information Street: 2345 CENTRAL AVENUE City/State: ALBANY, NY 12345														
			<u> </u>		ALBANY, NY 12345									
	: FREAR B	UILDING	F		555-1923									
Street 3	:			Fax:	555-5336									
Remarks														
Remarks														
Synonyms														
Synonyms														
Enter	?? for mo	re actions				>>>								
BC Bill Charges		AR Account	Profile	VI	Insurance Company									
DX Bill Diagnos				VP	Policy									
PR Bill Procedu	ires	IR Insuran	ce Reviews	AB	Annual Benefits									
CI Go to Claim	Screen	HS Health	Summary	EL	Patient Eligibility	Y								
		AL Go to A	ctive List	ΕX	Exit Action									
Select Action: (	Quit//													

Pat	ient Policy Informatio	on	May 31	, 1995 @10:	07:11	Pa	age:	1 of	3	
	ended Policy Informat.					000-1	1-1111			
Pri	mary									
HEA	LTH INS LIMITED Insura	ance	Company		* *	Plan Cu	ırrentl	y Active	* *	
- 10	an Information			The		e Compar				
FT	Is Group Plan: YES			1115		-	-	LIMITED		
	_					et: 2345				
	Group Name:		2							
	Group Number: GN 48					te: ALBA	ANI, NI	12100		
	Type of Plan: DUAL (	LOVER	AGE		ling E cert E					
	Plan Filing TF:			Pre	cert F	211:				
U	tilization Review Info	c		Effect	ive Da	ates & S	Source			
	Require UR: YE:	S		Effective Date: 01/01/94						
	Require Amb Cert:			Expiration Date:						
	Require Pre-Cert: YE:	S		Source of Info: INTERVIEW						
	Exclude Pre-Cond: NO			Policy Not Billable: NO						
Su	bscriber Information			Subscrib	er's E	Imployei	. Infor	mation		
W	hose Insurance: VETER	AN		Emp Spons	ored H	Plan: No	>			
+	Enter ?? for mo	ore a	ctions							
BC	Bill Charges	AR	Account	t Profile	V	/I Insu	irance	Company		
DX	Bill Diagnosis	CM	Comment	t History	V	/P Poli	Lcy	_		
PR	Bill Procedures	IR	Insura	nce Reviews	P	AB Annı	ıal Ben	efits		
CI	Go to Claim Screen	HS	Health	Summary	E	IL Pati	lent El	igibilit	У	
		AL	Go to A	Active List	. E	EX Exit	: Actio	n		

Select Action: Quit//

Annual Benefits	May_17,	1996 15:39:	23	Page:	1 of 3	
Annual Benefits for:	GHI Ins. Co				Primary	
Policy:	GN 48923222		n Yr:	MAR 01, 19	93	
	Policy Info					
	Out of Pocket:					
Ambulanc	e Coverage (%):	85 %				
	<b>-</b>	. 4				
Annual Deduc	Inpatie		achal	Tifot Mour	Ċ	
Per Admis. Deduc				Lifet. Max: Annual Max:		
Inpt. Lifetime				g Home (%):	Ŷ	
Inpt. Annual				harges (%):		
Room & Board			1	- ) (-, -		
	Outpatie	nt				
Annual Deduc				urgery (%):		
Per Visit Deduc				rgency (%):	85%	
Lifetime				iption (%):	80%	
	l Max: \$			alth Care?:		
Max Visits Per	t (%): Xoar:			1 Cov. (%):	PERCENTAGE	AMOU
Max VISIUS FEI	ieai.		Denta	1 000. (%).	40%	
Mental Health	n Inpatient	м	ental	Health Outpa	atient	
MH Inpt. Max Days.	-			Days/Year:		
MH Lifetime Inpt	. Max: \$	MH L	ifetim	e Opt. Max:	\$	
MH Annual Inpt				l Opt. Max:	\$	
Mental Health Inpt	. (%):	Mental	Healt	h Opt. (%):		
Home Health	Care		HO	spice		
	Level:	A		Deductible:	Ś	
Visits Per				nnual Max.:		
Max. Days Per	Year:	-		etime Max.:		
Med. Equipmen	t (%):	Ro	om and	Board (%):		
Visit Defin:	ition:	Other I	npt. C	harges (%):		
Rehabilita				agement		
OT Visits/ PT Visits/		IV Infus IV Infusi				
ST Visits/		IV Antibiot				
Med Cnslg. Visits/		IV Antibioti				
-			-			
User Info:						
	By: EMPLOYEE					
	On: 02/02/94					
Last Updated Last Updated	-					
Last opualed	011. 02/10/94					
Enter ?? fo	r more actions				>>>	
C Bill Charges		: Profile	VI	Insurance	Company	
X Bill Diagnosis	CM Comment	History	VP	Policy		
R Bill Procedures		nce Reviews	AB	Annual Ben		
I Go to Claim Scree		Summary	EL	Patient El		
		Active List	ΕX	Exit Actio	n	
elect Action: Quit//						

Pat	ient Eligibility	May 2	0, 1996 07:45	:44	Page:	1 of 1
N103	273 IBpatient, one	1111	DOB: 07	/07/50	Subsc ID:	
	Means Test:	CATECODY A			Insured:	Voc
	Date of Test:			A/O	Exposure:	165
C	o-pay Exemption Test:	00/24/94			Exposure:	
	Date of Test:			nau.	INPOSUIC.	
	Primary Elig. Code: Other Elig. Code(s):					
	Service Connected:		NDANCE			
	Rated Disabilities:	-	CE (OS-NGC)			
	Rated Disabilities.		VE ARTHRITIS	(40%-NS	C)	
					,	
	Enter ?? for mo				-	~
BC	Bill Charges		nt Profile	VI	Insurance	Company
DX	Bill Diagnosis		nt History		Policy	
PR	Bill Procedures		ance Reviews		Annual Ber	
CI	Go to Claim Screen		-	EX	Exit Actic	n
		AL Go to	Active List			
Sel	ect Action: Quit//					

# Enter/Edit Billing Information

The IB EDIT security key is required to access this option.

The Enter/Edit Billing Information option is used to enter the information required to generate a third party bill and to edit existing billing information. A new bill can be entered or an existing bill can be edited, as long as the existing bill has not been authorized or cancelled. Once a bill has been filed (billing record number established), it cannot be deleted. The bill can be cancelled through the Cancel Bill option.

If the selected patient's eligibility has not been verified and the ASK HINQ IN MCCR parameter is set to YES, the user will have the opportunity to enter a HINQ (Hospital Inquiry) request into the HINQ Suspense File. This request will be transmitted to the Veterans Benefits Administration to obtain the patient's eligibility information. If Means Test data such as category, Means Test last applied, and date Means Test completed is available, it will be displayed after the patient name or bill number has been entered.

When entering a new bill, the system will prompt for EVENT DATE. When billing for multiple outpatient visits, the date of the initial visit is used. For an inpatient bill, the date of the admission is used. If an interim bill is being issued, the EVENT DATE should be the date of admission for that episode of care.

The Medical Care Cost Recovery data is arranged so that it can be viewed and edited through various screens. The data is grouped into sections for editing. Each section is labeled with a number to the left of the data items. Data group numbers enclosed by brackets ([]) can be edited while those enclosed by arrows (< >) cannot. The patient's name, social security number, bill number, the bill classification (Inpatient or Outpatient) and the screen number appear at the top of every screen. A <?> entered at the prompt which appears at the bottom of every screen will provide you with a HELP SCREEN for that particular screen. The HELP SCREEN lists the data groups found on that screen, and provides the name and number of each available screen in the option. Please see the Supplement at the end of this section for descriptions and samples of the billing screens.

The bill mailing address appears on this screen. Please see the Supplement at the end of this section for important information on how this is determined.

When insurance companies are entered into the INSURANCE COMPANY file, the system prompts for whether or not this company will reimburse VA for the cost of the patient's care. Entry of an insurance company that has been designated as "will not reimburse" is not allowed at this screen. For bills where the payer is the insurance company and the patient has <u>one</u> insurance company that will reimburse the government, that company will be stored as the primary insurance company. Inactivating the insurance company has no effect on the insurance carriers associated with the bill.

Selection of insurance companies is limited to the primary, secondary, and tertiary insurance companies that are billable for the event date. A provider number can be entered for each of the three possible insurance carriers. This field will be loaded from the Hospital Provider Number if one has been entered for the insurance carrier.

Insurance company addresses can only be edited through the Insurance Company Entry/Edit option.

Any bill with a CHAMPVA rate type requires the primary insurance carrier to have a type of coverage defined as CHAMPVA; otherwise, the bill cannot be authorized.

If the MULTIPLE FORM TYPES site parameter is set to YES, a form type prompt will appear. The UB-82 and UB-92 are considered a single form, so for a site to have multiple forms they would have to use one of the UB forms and the HCFA-1500.

Changing the form type to HCFA-1500 will cause the CODING METHOD field to default to CPT-4 if it has not already been defined. Changing the primary insurance carrier or responsible institution will cause the revenue codes to be rebuilt and charges to be recalculated.

If the MCCR site parameter USE OP CPT SCREEN is set to YES, the Current Procedural Terminology Code Screen will appear when editing procedure codes. The screen will list CPT codes for the dates associated with the bill.

An associated diagnosis (diagnosis responsible for the procedure being performed) must be entered for each procedure for HCFA-1500s. You can enter from 1 to 4 associated diagnoses. The associated diagnosis must match one of the first four diagnoses entered.

Adding a BASC procedure or an OP VISIT DATE will cause the revenue codes to be rebuilt and charges recalculated for both UB-82/92 and HCFA-1500 form types. Only one visit date is allowed on a UB-82/92 that also has BASC procedures. This restriction does not apply to HCFA-1500s.

A print order can be specified for each procedure/diagnosis entered. If no print order is specified, the procedures/diagnoses will print in the order entered. The six procedures and nine diagnoses with the lowest print order will be printed in the boxes on the form and the remainder will print as additional procedures/diagnoses.

If the TRANSFER PROCEDURES TO SCHED? parameter is set to YES, any ambulatory surgery entered on the bill can be transferred to the Scheduling Visits file and stored under a 900 stop code. An associated clinic must be entered for all procedures that are to be transferred to the SCHEDULING VISITS file.

Several site parameters and two security keys affect the prompts that will appear at the end of this option. Please see the Supplement at the end of this section for an explanation of how these site parameters and security keys affect the option.

A mail group can be specified (through the site parameters) so that every time a bill is disapproved during the authorization phase of the billing process, all members of this group are notified via electronic mail. If this group is not specified, only the billing supervisor, the initiator of the billing record and the user who disapproved the bill will be a recipient of the message. An example of this message can be found in the Supplement.

The UB-82, UB-92, and HCFA-1500 billing forms are the output which can be produced from this option. The data elements and design of these forms has been determined by the National Uniform Billing Committee and has been adapted to meet the specific needs of the Department of Veterans Affairs. They must be generated (printed) at 80 characters per line at 10 pitch. Copies of the billing forms are included in the Print Bill option documentation.

The UB-82, UB-92, and HCFA-1500 billing forms are the output which may be produced from this option. The data elements and design of these forms has been determined by the National Uniform Billing Committee and has been adapted to meet the specific needs of the Department of Veterans Affairs. They must be generated (printed) at 80 characters per line at 10 pitch. Copies of the billing forms are included in the Print Bill option documentation.

# Automated Means Test Billing Menu

## Cancel/Edit/Add Patient Charges

The IB AUTHORIZE security key is required to access this option.

The Cancel/Edit/Add Patient Charges option allows you to manually cancel, edit, or add per diem and copayment patient charges or fee services for a specified patient and date range. When a charge is edited, the original charge is canceled and a new charge is added. Once added or edited, the charges are passed to Accounts Receivable. You may receive Accounts Receivable mail messages when editing/canceling through this option.

You cannot add medication copayment charges for patients determined to be exempt from the medication copayment requirement.

You can choose whether or not to include pharmacy copay charges. Only pharmacy charges which have been added through this option can be edited or deleted through this option.

You can also choose to bill CHAMPVA inpatient subsistence charges for past admissions. (Current and future admissions will be billed automatically at discharge.) The CHAMPVA inpatient subsistence charge may be canceled through this option, but it will be canceled **only** in IB. You **must** go into the AR module to decrease the receivable to zero (\$0).

Charges are displayed for the specified patient and date range and several "actions" can be taken against these charges. You can add/edit/cancel a charge, pass a charge to Accounts Receivable, change to another patient or date range, update an event by changing the event status, or change the date used to record the last date for which Means Test charges were billed for the admission.

List Manager actions are also available (i.e., First Screen, Last Screen, Up a Line, Down a Line, etc.). If you need help in using the List Manager functionality, please refer to the Appendix of this user manual.

Once action has been taken on a charge, the screen is redisplayed showing the new data. If you have edited a charge, the status of the original entry is changed to CANCELLED, and two new entries are added. The first entry offsets the original charge (the amount appears in parentheses indicating a credit) and the new charge is shown.

Charges added or edited through this option are added/edited to the INTEGRATED BILLING ACTION file (#350). When adjustments are made through this option which affect the number of inpatient days or inpatient amount, you are prompted to choose whether or not you wish to make the adjustment to the Means Test Billing Clock.

# Patient Billing Clock Maintenance

The IB AUTHORIZE security key is required to access this option.

This option allows adding or editing of patient billing clocks. Most often this option will be used to add or edit clocks of patients transferred from other facilities. The following fields are editable: clock begin date, status, 90 day inpatient amounts, and number of inpatient days. A free text field to include a reason for the update is also provided.

The fields contained in this option are used to determine, and directly affect, the copayment charges billed to the patient for care received. These fields can also be affected by other options such as the Cancel/Edit/Add Patient Charges option. For further details, please see that option documentation.

The clock will automatically be closed after 365 days or on the date the patient is no longer Category C, whichever is earlier. Billing clocks which may have been "left open" due to a lack of billable activity will be closed during the nightly compilation job which is run automatically. Billing clocks which must be deleted for any reason will have a status of CANCELLED.

# Estimate Category C Charges for an Admission

This option is used to estimate the Means Test/Category C charges for an episode of hospital or nursing home care for a proposed length of stay. It can also be used to estimate charges to be billed to a current inpatient for the remainder of his/her stay.

The report will indicate whether or not the patient has an active billing clock, the start date, and the number of inpatient days of care within that clock.

If a patient has an active clock and has already been charged a copayment for the current 90 days of inpatient care, that amount billed is shown. Also provided is the amount of copay and per diem that would be billed for this proposed episode of care. Following is a description of fields.

## **Field Description**

CLOCK DATE	Date the current billing clock began for this patient.
DAYS OF INPATIENT	Number of days of inpatient care within the current billing clock.
CARE WITHIN CLOCK	CIUCK.
COPAYMENTS MADE FOR CURRENT 90 DAYS OF INPATIENT CARE	Total amount of copayment made for the current 90 days of inpatient care for the current billing clock.

COPAYMENT CHARGES FOR {type of care}	Amount of the copayment charge for this proposed inpatient stay. The copayment charge differs depending on the type of inpatient care; however, it will not exceed the current Medicaid deductible. Once the deductible is met, the patient is covered for a 90 day period. For the second, third and fourth 90 days of hospital care, the copayment charge is half of the current Medicaid deductible. For other than hospital care (i.e., NHCU), the full deductible applies for each 90 days of care.
BILLING DATES {FROM/TO}	Date(s) the copayment occurred. If the proposed episode of care was for a total of five days $(2/1/92 - 2/5/92)$ but the deductible was met the first day, the billing dates (from and to) would reflect the first day only $(2/1/92)$ .
INPATIENT DAYS {1st/Last}	On which days of the current 90 days of inpatient care this copayment occurred. If the patient previously had two days of inpatient care in the current 90 days and the deductible was met the first day of this proposed episode of care, the "inpatient days" would reflect day three as the days (1st and last) this copayment was incurred.
CLOCK DAYS {1st/Last}	On which days of the current billing clock this copayment was incurred. If the current billing clock began on $2/1/92$ and the copayment for this proposed episode of care was incurred on $2/15$ and $2/16/92$ , the "clock days" would reflect day 15 for the 1st and day 16 for the last.
CHARGE	Amount of the copayment or per diem charge for this proposed episode of care.
PER DIEM CHARGES FOR {type of care}	A daily charge for the inpatient stay. No charge is incurred for the day of discharge (i.e., if the proposed inpatient stay is $2/1/92$ thru $2/5/92$ and the per diem rate is \$10.00, the total per diem charge would be \$40.00).
TOTAL ESTIMATED CHARGES	Total of the copayment and the per diem charges for the proposed inpatient stay.

# **On Hold Menu**

## On Hold Charges Released to AR

This report lists all charges identified as once being ON HOLD (after the installation of patch IB\*2\*70) that currently have a status of BILLED, and the DATE LAST UPDATED is within the specified date range.

### Sample Output

List of ON HOLD C Date Printed: MAR	2	leased to	o AR betwe	en J	AN 09, 3	1998 and MAF	R 10, 1998 Page 1
Name	Pt.ID A	ct.ID	Bill #	Туре	From	То	Charge
IBpatient, one IBpatient, two IBpatient, three IBpatient, four IBpatient, five	1111 2222 3333 4444 5555 500	500759 5001083 500852 500592 5001140 1244 K70	K700069 K700079 K700071 K700068 K700077 D0078 INF	OPT OPT OPT OPT OPT T 01	08/30, 02/07, 01/25, 05/02, 05/14, /21/97	/96 02/07/9 /95 01/25/9 /94 05/02/9	9641.009539.009436.00
IBpatient,six	6666 500 500		K700063 00063 INE 00064 NHC		07/15, 1/13/94 ./09/94	/94 07/15/9 10/13/94 11/10/94	94 696.00 348.00 348.00

## Count/Dollar Amount of Charges On Hold

This option produces the Count and Dollar Amount of Charges On Hold Report. The report provides a subtotal and subcount, by action type, of each patient charge with an ON HOLD status. These charges have not been passed to Accounts Receivable. Accounting is responsible for supplying these figures to FMS on a monthly basis.

## Days on Hold Report

This option produces the "Days On Hold Report". The report lists all Integrated Billing charges that have had a status of ON HOLD for an extended period of time.

HELD CHARGES		CHARGES	ON HOLD L	ONGER THAN 60 :	DAYS		10, 1998@11:42:0 PONDING THIRD PAR	
	Pt.ID Act.ID	Type From	то	On Hold Date	# Days On Hold	    Charge   Bill#	AR Status Charge	Paid
IBpatient, one	1550P 500: 5001256			/10/97 08/11 /97 08/11/97	/97 88	88 368.00   736.00		

## Held Charges Report

The Held Charges Report provides you with a list of all charges with a status of ON HOLD. Charges for Category C patients with insurance are placed on hold until the patient's insurance company bill is resolved. When payment is received from the insurance carrier, the status of the charge is updated through the Release Charges 'On Hold' option.

This report can be used to insure that there is an insurance bill established for each charge on hold, and to identify charges that should be released when payments are received from insurance carriers.

### Sample Output

HELD CHARGES	-				CHARGES ON			CORRESPON	IDING THI	RD PARTY		
Name =======	Pt.ID Act.II	) Type	Bill#	From 	To	Charge    E	Bill# =====	AR-Stat	us	Charge	e Pa	id
IBpatient, one	500948 500954	00942 03 3 INPT 4 OPT	PT L102 L10233 L10229	20 03/01, 03/11/92 03/11/92	/92 03/11/ 03/14/92 03/11/92	92 30.00 652.00    30.00	L10			148.00	0.00	:==
IBpatient, two IBpatient, three IBpatient, four	3333 50 500151	L2 OPT	PT L102	59 04/07 04/03/92	/92 04/07/ 04/03/92	92 30.00 30.00    I	 10342	NEW BII	L 296.	00 0.	. 0	
IBpatient, five IBpatient, six	5555 50	001449 II	VPT L101 VPT L102	78 03/01	/92 03/01/	92 652.00	L10	0235 NEV	BILL 5	736.00	0.00	
IBpatient, sever	7777 50 500102 500102 500102 500103	25 OPT 26 OPT 29 OPT	L10121 L10121 L10121	03/23/92	03/23/92 03/23/92 03/23/92	92 30.00 30.00    30.00    30.00    30.00	L10	)329 NEV	/ BILL	740.00	0.00	
HELD CHARGES					CHARGES ON			CORRESPON	IDING THI	RD PARTY		
 Name 	Pt.ID	Act.ID	Type E	ill# F:	rom To	Cha	arge    =====	Bill# ========	AR-Stat	us ======	Charge	Paid
IBpatient, one	1111	In	surance Co	. Sub	scriber ID	Group		Eff Dt	Ex	p Dt		
			LUE CROSS/	BLUE GEI	E302	MAN32 te Covered?		01/00/93 Limit Comm	3			
			INPATIE OUTPATI PHARMAC DENTAL MENTAL	ENT Y			E E	BY DEFAULT BY DEFAULT BY DEFAULT BY DEFAULT BY DEFAULT BY DEFAULT	- - - -			

## History of Held Charges

This option provides a count and dollar amount of charges that have been on hold for a specified date range. This report sorts charges by their current status. You will be able to keep track of how many charges are cancelled, released (billed), or remain on hold. This report only counts charges with an ON HOLD DATE defined.

# Release Charges 'On Hold'

The IB AUTHORIZE security key is required to access this option.

The Release Charges 'On Hold' option is used to release Means Test Category C charges, with a status of ON HOLD, to Accounts Receivable. This option is also available on the Agent Cashier's Menu in Accounts Receivable.

If the HOLD MT BILL W/INS parameter is set to YES, inpatient and outpatient copayments for Category C patients with insurance will automatically be placed on hold. These charges will not be passed to Accounts Receivable until they are released through this option. Please note that the \$5/\$10 hospital/NHCU per diem charges are not placed on hold.

If the original bill number is no longer open when the charge is passed to Accounts Receivable, a new bill number is assigned.

## List Charges Awaiting New Copay Rate

The List Charges Awaiting New Copay Rate option is used to generate a list of all Means Test outpatient copayment charges which have been placed on hold because the copay rate is over one year old.

New billing rates are scheduled to be released from VA Central Office at the beginning of each fiscal year (10/1). However, there may be a delay in the release of these new rates. If the rate on file for the Means Test outpatient copayment charge is over one year old at the time the bill is created, these charges will be held until the new copay rate is entered. When the rate is entered, you are given the opportunity to release the charges to Accounts Receivable at that time or they can be released through the Release Charges Awaiting New Copay Rate option.

LIS		ENT COPAYMENT CHARGES 'ON OF THE NEW COPAYMENT RATE	HOLD'	
			Page: Run Date:	
Patient Name (ID)		Visit Date	Charge	
IBpatient, one	(1111)	10/08/93	\$33	
IBpatient, two	(2222)	10/12/93	\$33	
IBpatient,three	(3333)	10/05/93	\$33	
IBpatient, four	(4444)	10/04/93 10/01/93	\$33 \$33	
IBpatient, five	(5555)	10/05/93	\$33	

# Send Converted Charges to A/R

The IB AUTHORIZE security key is required to access this option.

This option is designed for use after the Integrated Billing conversion is completed. After the conversion, certain inpatient and outpatient charges will have a status of CONVERTED. This option allows you to choose which converted charges are passed to Accounts Receivable.

During the conversion, the BILLS/CLAIMS file (#399) is checked to insure that each outpatient visit has been billed. For each visit without an established bill, one is established and given a status of CONVERTED. The conversion cannot determine whether or not an episode of care has been billed for inpatients; therefore, all billable inpatient episodes are provided a status of CONVERTED and you must determine which ones should be passed.

You can choose to pass the charges by patient or date. If patient is selected, all billing actions with a status of CONVERTED are displayed. You can then select which actions will be passed to accounts receivable. If date is selected, all outpatient copay and fee service billing actions that were created on or before the selected date are passed to accounts receivable.

If the HOLD MT BILL W/INS parameter at your site is set to YES, inpatient and outpatient copayments for Category C patients with insurance will automatically be placed on hold. These charges will not be passed to Accounts Receivable until they are released through the Release Charges 'On Hold' or Cancel/Edit/Add Patient Charges options. You may wish to set this parameter to NO until all charges that should be passed to A/R are passed.

This option is being distributed as "out of order" as it is no longer needed and will probably be deleted in the next release of Integrated Billing.

# Release Charges 'Pending Review'

The Release Charges 'Pending Review' option is used to review charges which have been created when an Income Verification Match (IVM) verified Means Test has been received and filed at the medical facility. If such a Means Test results in changing the patient's Means Test status from Category A to Category C, copayment and per diem charges for previous episodes of care will automatically be created. The charges will not be automatically passed to Accounts Receivable but will be held in Billing until a review of the charges is complete. A mail message is sent to the Category C Billing mail group notifying users that the charges have been created and are pending review.

After review, you may pass the charges to Accounts Receivable for billing or cancel the charges. If passed to AR, the billing information will also be passed to the IVM software which will in turn transmit it to the IVM Center in Atlanta.

Since the billing clock was updated when the charge was originally built, you may need to update the billing clock if the charge is cancelled. This can be accomplished through the Patient Billing Clock Maintenance option.

# List Current/Past Held Charges by Pt

This option lists all IB Actions for a patient that are currently on hold or were on hold for a specified date range. The report lists IB Action ID, Rate Type, Bill #, AR status, IB Status and information related to corresponding Third Party Claims. Only charges placed on hold since the installation of patch IB\*2\*70 will appear on this report.

List of all HELD bills for IBpatient, one SSN: 000-11-1111 PATIENT CHARGES								PONDING TH	IRD PARTY	97 PAGE 1 BILLS
Action ID			Dt to AR					AR-Status		% Paid
5001254	INPT C	08/11/97		368.00		ON HOL				
5001256	INPT C	08/11/97		736.00		ON HOL				
5003424	OPT CO K70025	02/20/97	05/07/97	38.80	ACTIVE	BILLED				
5003423	OPT CO K70007	02/18/97	04/25/97	38.80	COLLEC	BILLED				
5003411	OPT CO K70007	02/06/97	04/25/97	38.80	COLLEC	BILLED	K70073	ACTIVE	194.00	80%
5003409	OPT CO K70007	02/05/97	04/25/97	38.80	COLLEC	BILLED				
5003398	OPT CO	02/04/97		38.80		CANCEL	REASON:	INSURANCE	CO PD IN	FULL
5003396	OPT CO K70006	02/03/97	05/19/97	38.80	COLLEC	BILLED	K70212	NEW BILL	194.00	08

## Release Charges Awaiting New Copay Rate

The Release Charges Awaiting New Copay Rate option is used to release charges which have been placed on hold because the outpatient copay rate is over one year old.

New billing rates are scheduled to be released from VA Central Office at the beginning of each fiscal year (10/1). However, there may be a delay in the release of these new rates. If the rate on file for the Means Test outpatient copayment charge is over one year old at the time the bill is created, these charges will be held until the new copay rate is entered. When the rate is entered, you are given the opportunity to release the charges to Accounts Receivable at that time or they can be released through this option. You will be prompted to task off a job which will automatically update the dollar amount and bill all such charges. The user will receive a message when the tasked job has completed.

If the copay rate currently in your Billing Table is too old to use, the following message will appear.

"The current copay rate (effective {date}) is still too old to use. Please be sure that you have entered the most current rate in your Billing Rates table."

## Patient Billing Clock Inquiry

This option allows you to display data contained in the patient billing clock. It can be used to view the number of inpatient days and amount billed for inpatient copayments for Category C patients.

When the patient is selected, all billing clocks for that patient are displayed. The reference number, patient name, and the cycle begin date are provided. Once a clock is selected, information such as the clock status, primary eligibility code, cycle begin and end dates, number of inpatient days, and 90 day inpatient amounts are displayed.

# Category C Billing Activity List

The Category C Billing Activity List option is used to list all Means Test/Category C charges within a specified date range. The list is alphabetical by patient name.

This output provides the patient name and ID, a brief description, the status and the billing period for the bill, the units (the number of days a charge occurred), and the amount of the charge. For inpatient copay charges, the description includes the treating specialty for the episode of care.

As stated above, the units reflect the number of days a charge occurred. For inpatient copay charges the unit will always be one, even if the patient accrued the charges over a number of days before the Medicaid deductible was met.

Category C Billir Charges from 01/0	2	-	FEB 26, 19	992009:14:28	8 Page	e: 1	
5		DESCRIPTION	STATUS	FROM	TO T	UNIT	S CHARGE
IBpatient, one	2086	INPT PER DIEM	BILLED	01/02/92	01/03/92	2	\$20.00
		INPT COPAY (ALC)	BILLED	01/02/92	01/03/92	1	\$476.00
IBpatient, two	8745	OPT COPAY	PENDING A/H	R 02/11/92	02/11/92	1	\$0.00
IBpatient, three	8761	INPT PER DIEM	BILLED	01/13/92	01/14/92	2	\$20.00
_		INPT COPAY (MED)	BILLED	01/13/92	01/14/92	1	\$652.00
IBpatient, four	0978	OPT COPAY	PENDING A/H	R 02/12/92	02/12/92	1	\$0.00
IBpatient, five	9065	OPT COPAY	BILLED	02/17/92	02/17/92	1	\$30.00
IBpatient, six	1243	OPT COPAY	BILLED	02/13/92	02/13/92	1	\$30.00
IBpatient, seven	1122	INPT PER DIEM	BILLED	01/13/91	01/18/92	6	\$60.00
		INPT COPAY (MED)	BILLED	01/13/92	01/18/92	1	\$24.00
IBpatient,eight	9467	OPT COPAY	BILLED	02/12/92	02/12/92	1	\$30.00

# Single Patient Category C Billing Profile

The Single Patient Category C Billing Profile option provides a list of all Means Test/Category C charges within a specified date range for a selected patient.

You will be prompted for patient name, date range, and device. The default at the "Start with DATE" prompt is October 1, 1990. This is the earliest date for which charges can be displayed.

This output displays the date the Category C billing clock began, bill date, bill type (including the treating specialty for inpatient copay charges), the bill number, bill to date (for inpatient charges), amount of each charge, and the total charges for the selected date range.

### Sample Output

	Billing Profile for IBpat '91 through 02/26/92			Page: 1
BILL DATE	BILL TYPE	BILL #	BILL TO	TOT CHARGE
04/28/91	Begin Category C Billing	Clock		
04/28/91	OPT COPAYMENT	L10038		\$26.00
09/07/91	INPT PER DIEM	L10085	09/08/91	\$20.00
09/07/91	INPT CO-PAY (NEU)	L10084	09/08/91	\$628.00
02/10/92	OPT COPAYMENT	L10038		\$30.00
02/24/92	OPT COPAYMENT	L10038		\$30.00
				\$774.00

## **Disposition Special Inpatient Billing Cases**

The Disposition Special Inpatient Billing Cases option is used to enter the reason for not billing inpatient billing cases for veterans whose care is related to their exposure to Agent Orange, ionizing radiation, or environmental contaminants. This option can also be used to edit the reason on cases that have already been dispositioned.

Inpatient bills created for veterans who claim exposure to Agent Orange, ionizing radiation, or environmental contaminants are automatically placed on hold. Once the veteran's treatment has been completed and s/he is discharged, a determination needs to be made if in fact the care rendered was related to the claimed exposure. If the case was not related, charges will have to be entered through the Cancel/Edit/Add Patient Charges option and passed to Accounts Receivable for billing. If the care was related, the patient will not be billed and the case will be dispositioned after the reason for not billing is entered through this option.

You will be prompted for the patient name. The following information will be displayed for the case record: patient name, type, admission date, discharge date, care related to exposure (yes/no), case dispositioned (yes/no), date record last edited, and edited by. You will then be prompted for the reason the case was not billed. This is a free text field allowing up to 80 characters.

# List Special Inpatient Billing Cases

The List Special Inpatient Billing Cases option is used to provide a listing of all special inpatient billing cases, both dispositioned and un-dispositioned. Special inpatient billing cases are those where the veteran has claimed his need for treatment is related to exposure to Agent Orange, ionizing radiation, or environmental contaminants.

Inpatient care for NSC Category C veterans who claim exposure to Agent Orange, ionizing radiation, or environmental contaminants is not automatically billed. Once the veteran's treatment has been completed and s/he is discharged, a determination needs to be made if in fact the care rendered was related to the claimed exposure. If the care was related, the patient should not be billed and the case should be dispositioned through the Disposition Special Inpatient Billing Cases option. If the case was not related to exposure, charges will have to be entered manually through the Cancel/Edit/Add Patient Charges option and passed to Accounts Receivable for billing. If the case is billed, the system automatically dispositions the special case.

The following information may be displayed for each case record on the output: patient name, type, admission date, discharge date, care related to exposure (yes/no), case dispositioned (yes/no), date record last edited, and edited by.

LIST ALL	SPECIAL INPATIENT BILLING CASES Page: 1 Run Date: 10/20/93
Type: ENV CONTAMINANT	<pre>(1111) Care related to EC: NO Case Dispositioned: YES Date Last Edited: 11/22/93 10:04 am Last Edited By: JOHN</pre>
Charges Billed: INPT COPAY (MED) NEW INPT PER DIEM NEW	11/17/93 11/17/93 \$676 BILLED 11/17/93 11/21/93 \$40 BILLED
-	
Reason for Non-Billing: TREATMENT FOR AGENT ORANGE	

# CHAMPUS Billing Menu

## Delete Reject Entry

This option allows you to delete individual entries from the CHAMPUS PHARMACY REJECTS (#351.52) file. Entries are automatically deleted from this file when a rejected transmission is re-submitted and subsequently approved. However, there will be instances when rejected transmissions will not be re-submitted. Therefore, this option may be used to purge unwanted reject transactions from the file.

## **Reject Report**

The Reject Report allows you to view all of the entries in the CHAMPUS PHARMACY REJECTS (#351.52) file and determine the reason(s) for the rejected entries. Rejected entries for transactions which will not be re-submitted and continue to be displayed on this report may be deleted using the Delete Reject Entry option.

## Sample Output

Date: 05/30/97 IPS Unresolved Reject Report Page: 1
Page:

## Resubmit a Claim

This option is used to re-submit a transaction that was originally rejected by the FI (Fiscal Intermediary - the company with which a Tricare patient holds their Tricare insurance coverage). The user is allowed to select a prescription that has not been submitted for billing, or was submitted and then rejected. The prescription is then placed in the queue to be processed by the IB background filer, and it is processed in the same manner as prescriptions that are queued by the foreground processor. If the prescription was previously submitted and rejected, the reject entry in file #351.52 will automatically be deleted if the prescription is authorized for billing.

## Reverse a Claim

This option may be used to reverse or cancel a claim for a prescription that was submitted in error. The user is allowed to select a prescription that was previously billed. The prescription is then placed in the queue to be processed by the IB background filer. The filer creates a cancellation-type transaction message that is transmitted to the RNA package. When the receipt confirmation has been received by VISTA from the Fiscal Intermediary (FI), through RNA, another job is queued which cancels the patient copayment charge and the claim for the FI.

## Transmission Report

The Transmission report allows you to view a list of pharmacy transmissions for prescriptions which were filled during a specified date range.

Date: 05/30/97	-	-	on Status Re ugh MAY 30,1	-	I	Page: 1
RX# NDC	Fill Date	Patient Nam	J ,		Patient S PD	SSN
Reject Failure	Codes					
100126		IProtiont o			000	
100136 09/10/96 IBpatient, one 000111111 Drug Name: PRESAMINE 50MG TABS Status: Rejected Invalid NDC Number						
Drug Name: P Status: R	RESAMINE 50MG ejected	-	ne		0001	
Drug Name: P Status: R Invalid ND Missing/In	RESAMINE 50MG ejected C Number valid Insuran local AWP fi	G TABS	IIE		000	

# Patient Billing Reports Menu

## Catastrophically Disabled Copay Report

The Catastrophically Disabled Copay Report option provides a list of charges for a specified date range that may need to be cancelled due to a patient's Catastrophically Disabled status. The Catastrophically Disabled legislation effective date is May 5, 2010. You should not enter a date prior to that date, any date entered before that will be automatically changed to May 5, 2010. It should be queued to a printer off hours as it can take some time to run with at least a margin of 132 columns. The report is based on the Date of Decision date stored in the Patient (#2) file. Even though charges may be cancelled, the report may continue to show \$0 charges. If the charge in IB is cancelled but there are still charges on the AR side on the same bill number they will continue to appear on the report. This is because there is no way of determining which charges on an AR bill are actually cancelled vs. not cancelled. Sites should not expect to see a clean report; the report is for informational purposes for review. After review of a specified timeframe is completed it is recommended sites use subsequent timeframes for review.

### Sample Output

Catastrophically D PATIENT	isabled Copayment SSN CD DATE	Charge I DOS	Report RX	TYPE	BILL NO	STATUS	BALANCE PI	PRIN	INT	ADM	TOP	PAGE: 1 FUND RSC
IBPATIENT, ONE	0469 03/01/11	03/25/1	1	DG OPT CC	K402KHM	BILLED	15.00	0.00	0.00	0.00		528703
IBPATIENT, TWO A	7271 03/31/11	03/31/13	1 712815	PSO NSC F	K402MEQ	BILLED	64.00	0.00	0.00	0.00		528701
IBPATIENT, THREE	2111 02/05/11	05/31/1	1 712816	PSO NSC F	K402MRR	BILLED	64.00	0.00	0.00	0.00		528701
IBPATIENT, FOUR	3675 03/21/11	03/31/1	1	DG OPT CC	K402LX1	BILLED	185.00	0.00	0.00	0.00		528703

## Patient Currently Cont. Hospitalized since 1986

This option allows you to print a list (from the IB CONTINUOUS PATIENT file) of current inpatients continuously hospitalized at the same level of care since 1986. This report can be used to verify that all continuous patients are correctly identified. The margin width for this report is 132 columns.

Patients continuously hospitalized since 7/1/86 are exempt from the Medicare deductible copayments, but may still be subject to per diem charges. Facilities are authorized to charge inpatients a per diem charge of \$10.00 a day for each day of inpatient care or \$5.00 for each day of NHCU care.

APR 28,1992	***Patients Continuously Hospitalized Since July 1, 1986*** PAGE 1					
Patient NAME	Pt-Id Wa	ard Location	Last Means Test Date	Means Test Status	Eligibility	
IBpatient, one IBpatient, two IBpatient, three IBpatient, four	000-11-1111 000-22-2222 000-33-3333 000-44-4444	( /	04/02/90 02/18/92 02/18/92	2 CATEGORY	C NSC	

## Print IB Actions by Date

The Print IB Actions by Date option provides a list of the Integrated Billing actions for a specified date range. Although totals are included, this output should not be used for statistical reporting. The Statistical Report option is provided for that purpose.

This output can be sorted by a specified field. <??> can be entered for a list of appropriate fields for selection and additional commands which may be used to customize your report. If you choose to sort by a certain field, you will be prompted to enter a range for that field. If you accept the default of FIRST, the system will assume you want to include first to last.

INTEGRATED BIL PATIENT		G ACTION I 7. NO TYP		ATUS DAI	'E ADD	ED UNIT	s	CHARGE BR	APR 19,1991 10:34 IEF DESCRIPTION CHA	PAGE 1 ARGE ID
IBpatient,one IBpatient,two IBpatient,thre IBpatient,four		500283 500285 500286 500287	SC RX COPAY NEW SC RX COPAY NEW NSC RX COPAY NEW SC RX COPAY NEW	BILLED BILLED BILLED BILLED	APR APR APR APR	5,1991		1 2.00 1 2.00 1 2.00 3 6.00	230A-AMPICILLIN 50-1 193B-BELLADONNA TI-1	500-M10027 500-M10033 500-M10033 500-M10009
SUBTOTAL							6	12.00		
SUBCOUNT IBpatient,one IBpatient,two IBpatient,thre	4 e	500263 500264 500275	SC RX COPAY NEW SC RX COPAY NEW SC RX COPAY NEW	CANCELLED CANCELLED CANCELLED	APR APR APR	4,1991 4,1991 4,1991		1 2.00 1 2.00 3 6.00	286A-CIMETIDINE 3, 1	500-M10027
SUBTOTAL SUBCOUNT	3						5	10.00		
TOTAL COUNT	7					1	1	22.00		

## **Employer Report**

The Employer Report option is used to provide a listing of patients and spouses' employers for patients without active insurance that can be used by billing clerks to confirm insurance coverage with those employers.

The report is sorted by employer name and is run for a selected date range. You can run the report for inpatient admissions or outpatient visits. One, many, or all divisions can be chosen. For outpatients, patients are included on the report if they have an event within the specified date range, do not have active insurance on the event date, and the patient or spouse's employment status is one of the following.

EMPLOYED FULL TIME EMPLOYED PART TIME SELF EMPLOYED RETIRED

Events include admissions for inpatients and scheduled/ unscheduled visits and dispositions that are not Application Without Exam for outpatients.

Deceased veterans do not appear on the report.

The following information may appear on the output: employer name, address, phone number, patient name, SSN, occupation, employment status, home and work phone numbers, primary eligibility, admission date, transaction type, appointment date, and appointment type. This report requires a 132 column margin width.

EMPLOYER REPORT FOR INPATIENT ADMISSIC	NS JUN 1,1993 - OCT 21,1993	OCT 21, 1993 11:15	5 PAGE 1
ACME	4444 E KINDER RD, ALBANY, NEW YO	RK 12443	
Patient: IBpatient,one Employed: Spouse: SPOUSE	000-11-1111 NSC JUN DAY CARE	10, 1993 ADMISSION RETIRED	Home:
XYZ, INC. 518-5551234	5678 South St, Troy, New York	: 12345	
Patient: IBpatient,three Employed: Patient: IBpatient,one	000-11-1111 NSC JUN 10, 000-22-2222 Hertygertyman		Home: 518-5559393 Work: 518-5558383
XXX CORPORATION 000-11-1111	1 XXX LANE, OSSINING, NEW YOR	K 10045	
	000-33-3333 SC 1 JUN 02, 000-44-4444 Computer Opera		Home: 345-5552332 Work: 345-5551234

# Episode of Care Bill List

The Episode of Care Bill List option is used to list all bills related to an episode of care. The bills are listed by event date in reverse date order. The bill number, rate type, bill classification, event date, statement from and to dates, bill status, and time frame of bill will be displayed for each bill on the list.

You may enter the bill number, event date, or patient name at the bill selection prompt. If the event date or patient name is entered, all bills with that event date or for that patient will be listed for selection. Only patients with bills on file may be entered.

The output produced by this option must be generated at a 132 column margin width.

#### **Sample Output**

	L BILLS FOR AN EPISON T: IBpatient,one	в 13,1987		J	UL 5,1990008	:16 PAGE	1	
BILL NO.	RATE TYPE	CLASSIFICATION	EVENT DATE	STATEMENT FROM DATE	STATEMEN TO DATE		TIMEFRAME	OF BILL
	MEANS TEST/CAT. C		02/13/87	02/13/87	03/12/87	PRINTED	INTERIM -	CONTINUING
000491		INPATIENT	02/13/87	03/13/87	04/12/87	PRINTED	INTERIM -	CONTINUING
000543		INPATIENT	02/13/87	04/13/87	04/30/87	AUTHORIZED	INTERIM -	LAST
PAYOR:	Insurance Co ABC	INSURANCE						

## Estimate Category C Charges for an Admission

This option is used to estimate the Means Test/Category C charges for an episode of hospital or nursing home care for a proposed length of stay. It may be used to answer patient inquiries pertaining to estimated charges to be billed for an inpatient stay.

The report will indicate whether or not the patient has an active billing clock, the start date, and the number of inpatient days of care within that clock.

If a patient has an active clock and has already been charged a copayment for the current 90 days of inpatient care, the amount billed is shown. Also provided is the amount of copay and per diem that would be billed for this proposed episode of care. A description of fields follows.

DATA ELEMENT	DESCRIPTION
CLOCK DATE	Date the current billing clock began for this patient.
DAYS OF INPATIENT CARE WITHIN CLOCK	Number of days of inpatient or nursing home care within the current billing clock.

DATA ELEMENT	DESCRIPTION
COPAYMENTS MADE FOR CURRENT 90 DAYS OF INPATIENT CARE	Total amount of copayments made for the current 90 days of inpatient care for the current billing clock.
COPAYMENT CHARGES FOR {type of care}	Amount of the copayment charge for this proposed inpatient stay. The copayment charge differs depending on the type of inpatient care; however, it will not exceed the current Medicare deductible. Once the deductible is met, the patient is covered for 90 days of hospital care. For the second, third, and fourth 90 days of hospital care, the copayment charge is half of the current Medicaid deductible. For other than hospital care (i.e., NHCU), the full deductible applies for each 90 days of care.
BILLING DATES	Date(s) the copayment occurred. If the
{FROM/TO}	proposed episode of care was for a total of five days (2/1/92 - 2/5/92), but the deductible was met the first day; the billing dates (from and to) would reflect the first day only (2/1/92).
INPATIENT DAYS {1st/Last}	On which days of the current 90 days of inpatient care this copayment occurred. If the patient previously had two days of inpatient care in the current 90 days and the deductible was met the first day of this proposed episode of care, the "inpatient days" would reflect day three as the days (1st and last) this copayment was incurred.

DATA ELEMENT	DESCRIPTION
CLOCK DAYS	On which days of the current billing
{1st/Last}	clock this copayment was incurred. If the current billing clock began on 2/1/92 and the copayment for this proposed episode of care was incurred on 2/15/92 and 2/16/92, the "clock days" would reflect day 15 for the 1st and day 16 for the last.
CHARGE	Amount of the copayment or per diem charge for this proposed episode of care.
PER DIEM CHARGES FOR {type of care}	A daily charge for the inpatient stay. No charge is incurred for the day of discharge (i.e., if the proposed inpatient stay is 2/1/92 thru 2/5/92 and the per diem rate is \$10.00, the total per diem charge would be \$40.00).
TOTAL ESTIMATED CHARGES	Total of the copayment and the per diem charges for the proposed inpatient stay.

## **Outpatient/Registration Events Report**

In Integrated Billing V. 1.5, the Outpatient/Registration Events Report was used primarily to list potentially billable outpatient activity (for Category C veterans) for the purpose of billing charges that were not automatically billable by the system. As IB V. 2.0 completes the automation of Means Test billing for all outpatient activity, this report becomes a validation tool.

This option lists all episodes of outpatient care for Category C veterans within a user specified date range; appointments, stop codes, and registrations. For each visit, the clinic, appointment time, type, and status are provided. Clinics with a default type of "research" are flagged on the report to assist sites in determining if regular appointments are being scheduled in clinics where the primary intent is research. For each patient listed, the report indicates whether the patient has claimed exposure to Agent Orange, ionizing radiation, or environmental contaminants and whether the patient has active insurance. If exposure is claimed, the responses to the Classification questions answered during the checkout process are displayed. Any charges associated with the episode of care are included.

A separate page will print for each date within the date range; therefore, you may wish to limit the date range selected. You may also wish to run this report during off hours, as it may be quite time consuming.

Sample	Output
--------	--------

Category C Outp	atient and Registr Printed: 09/	ation Activity for 13/93	09/01/93 Page: 1
Patient/Event Time	Clinic/Stop	Appt.Type	(Status)
IBpatient,one 1111 CLINIC APPT 12:00			NO ACTION TAKEN
IBpatient,two 2222 CLINIC APPT 09:00 Care related to AO?	GEN. MEDICAL		CHECKED OUT
STOP CODE 09:00 09:00	EKG LABORATORY		
Catagory C. Outp	ationt and Pogistr	ation Activity for	09/02/93
Category C outp	Printed: 09/		Page: 2
Patient/Event Time	Clinic/Stop	Appt.Type	(Status)
No Outpatient activity re	corded for Categor	y C patients on 09/	/02/93.

# Held Charges Report

The Held Charges Report provides you with a list of all charges with a status of ON HOLD. Charges for Category C patients with insurance are placed on hold until the patient's insurance company bill is resolved. When payment is received from the insurance carrier, the status of the charge is updated through the Release Charges 'On Hold' option.

This report may be used to insure that there is an insurance bill established for each charge on hold, and to identify charges that should be released when payments are received from insurance carriers.

HELD CHARGES	CATEGORY C CHARGES ON HOLD MAY 26,1992 CORRESPONDING THIRD PARTY BILL						PAGE 1 .S			
======================================	Pt.ID	ActionID	 Туре	Bill#	From	То	=====  ===============================	AR-Status	Charge	Paid
IBpatient, one	1111	500942 500948 500954	OPT INPT OPT	L10220 L10233 L10229	03/01/92 03/11/92 03/11/92	03/11/92 03/14/92 03/11/92	30.00    L10209 652.00    30.00	NEW BILL	148.00	0.00
IBpatient,two IBpatient,three	2222 3333	5002661 5001488 5001512	OPT OPT OPT	L10305 L10259 L10259	05/08/92 04/07/92 04/03/92	05/08/92 04/07/92 04/03/92	30.00    30.00    30.00    L10342		296.00	0.00
IBpatient,four IBpatient,five	4444 5555	5002673 5001449	INPT INPT	L10304 L10178	05/19/92 03/01/92	05/19/92 03/01/92	238.00    652.00    L10235	NEW BILL NEW BILL	5736.00	0.00
IBpatient,six IBpatient,seven	6666 7777	5001476 5001024 5001025	INPT OPT OPT	L10261 L10121 L10121	04/13/92 03/23/92 03/23/92	04/16/92 03/23/92 03/23/92	652.00    30.00    L10329 30.00	NEW BILL	740.00	0.00
		5001026 5001029 5001030	OPT OPT OPT	L10121 L10121 L10121	03/23/92 03/23/92 03/23/92	03/23/92 03/23/92 03/23/92	30.00    30.00    30.00			

## Patient Billing Inquiry

The Patient Billing Inquiry option allows you to display/print information on any reimbursable insurance bill, Pharmacy Copay, or Means Test bill. The information provided differs depending on the bill type.

For reimbursable insurance bills, the information provided includes bill status, rate type, reason cancelled (if applicable), admission date (for inpatients), all outpatient visits (for outpatients), charges, amount paid, statement to and from dates, each action that was taken on that bill, and the user who performed it. If you choose to view the full inquiry, address information from the PATIENT file (#2) and the bill is also provided.

The information provided in a brief inquiry for Pharmacy Copay charges includes date of charge, type of charge (syntax: patient eligibility - action type - status), brief description (syntax: prescription # - drug name - # of units), amount of charge or credit, and an explanation of any charge removed, if applicable. A full inquiry, in addition to the information provided in the brief inquiry, provides information from the PRESCRIPTION file (#52), as well as address information on the patient.

The display/output for Means Test bills is very similar to the brief inquiry for Pharmacy Copay. It includes the date of charge, charge type, brief description, units, and amount of charge. A full inquiry also includes address information on the patient.

The medication copayment exemption status and reason are displayed for medication copayment and Means Test bills.

## Sample Output of Brief Inquiry

IBpatient, one	<u> </u>				
Bill Status :	PRINTED - RECORD IS REIMBURSABLE INSURAN	UNEDITABLE			
Op Visit dates :	APR 14,1992				
Charges : LESS Offset : Bill Total :					
Statement From : Statement To :					
First Reviewed : Last Reviewed : Authorized :	APR 15, 1992 by ED APR 16, 1992 by SUE APR 16, 1992 by SUE APR 16, 1992 by SUE APR 16, 1992 by GARS	Y			
IBpatient,one	000-11-1111 5	500-000303 F.	EB 19, 19	92@14 <b>:</b> 17 =============	PAGE: 2
*** ADDRESS INFOR	RMATION ***				
Patient Address:	117 TEST DRIVE COLONIE, NEW YORK 518-555-0990				
Mailing Address:	ABC INS 1262 MOONBEAM AVENU LOS ANGELES, CALIFO				
Ins Co. Address:	ABC INS 1262 MOONBEAM AVENU LOS ANGELES, CALIFO 618-555-5555				

# Sample Output of Full Inquiry

Medication Copaym	000-11-1111 ent Exemption Statu is greater than Cop	as: NON-EXEMPT	C .	1992@09:09	PAGE: 1
FEB 20, 1992 IN	PT COPAY (MED) NEW PT COPAY (MED) CAN al Reason: MT CHARG	INPT CO-PAY	(MED) (MED)	1 1	\$200.00 (\$200.00)
					\$0.00
Medication Copaym	000-11-1111 ent Exemption Statu is greater than Cop	as: NON-EXEMPT	C	1992@09:09	PAGE: 2
	*** ADDRESS	S INFORMATION	* * *		
Patient Address:	28 TEST RD EASTHAM, MASSACHUS 508-555-4321	SETTS			

## Sample Output of Brief Inquiry for a Pharmacy Copay bill.

	1 1			
IBpatient, one	000-11-1111	500-M10004 FEB 24,	1992@09:18	PAGE: 1
Medication Cop	ayment Exemption Sta	tus: EXEMPT		
Patient's inco	ome below Copay Income	e Threshold		
DATE	CHARGE TYPE	BRIEF DESCRIPTION	UNITS	CHARGE
=======================================				
MAR 15, 1991	SC RX COPAY NEW	RX#111128-REF 5-ENDU	3	\$6.00
MAR 15, 1991	SC RX COPAY NEW	RX#111199 9999-CLONI	4	\$8.00
				\$14.00

# List all Bills for a Patient

The List all Bills for a Patient option is used to print a list of all bills on file for a selected patient. The patient may be selected by name or social security number.

The bills are listed by date of care in reverse date order. The bill number, date printed, action/rate type, classification, date of care, statement from and to dates, amount collected, status, and time-frame of the bill will be displayed for each bill on the list. Below is a brief explanation of some of these data elements.

Bill Number	If IB action is incomplete, "pending" is displayed. If IB action is converted, this field will be blank.
Date Printed	Date bill generated.
Action/Rate Type	Action for IB actions; rate type for insurance bills.
Date of Care	Admission date for inpatients; opt visit date for outpatients; date medication dispensed for Pharmacy Copay.
Amount Collected	Not applicable to patient bills; amount from Accounts Receivable for insurance bills.
Time frame of Bill	Null if IB action.

You will be prompted for a patient name and whether or not to include Pharmacy Copay charges on the report.

The output produced by this option must be generated at a 132 column margin width.

Sample	Output
--------	--------

List of	all Bills	for IBpatient,one						MAR 5,1	992008:16 PAGE 1
BILL NO.	DATE PRINTED	ACTION/RATE TYPE	CLASSIFICATION	DATE OF CARE	STATEMENT FROM DATE	STATEMENT TO DATE	AMOUNT COLLECTED	STATUS	TIMEFRAME OF BILL
M10053	02/20/92	NSC RX COPAY	PHARMACY COPAY	02/20/92	02/20/92	02/20/92	N/A	BILLED	
L10157	02/07/92	NSC RX COPAY	PHARMACY COPAY	02/07/92	02/07/92	02/07/92	N/A	UPDATED	
L10063	02/11/92	REIMBURSABLE INS.	OUTPATIENT	01/30/92	01/01/92	01/31/92	0.00	PRINTED	ADMIT-DISCHARGE

# Category C Billing Activity List

The Category C Billing Activity List option is used to list all Means Test/Category C charges within a specified date range. The list is alphabetical by patient name.

This output provides the patient name and ID, a brief description, the status and the billing period for the bill, the units (the number of days a charge occurred), and the amount of the charge. For inpatient copay charges, the description includes the treating specialty for the episode of care.

As stated above, the units reflect the number of days a charge occurred. For inpatient copay charges the unit will always be one, even if the patient accrued the charges over a number of days before the Medicare deductible was met.

	ng Activity List 01/92 through 02/26/92	F	EB 26, 199	2009:14:2	28	Page: 1
PATIENT/ID	DESCRIPTION	STATUS	FROM	то	UNITS	CHARGE
IBpatient, one	1111 INPT PER DIEM	BILLED	01/02/92	01/03/92	2 2	\$20.00
	INPT COPAY (ALC)	BILLED	01/02/92	01/03/92	2 1	\$476.00
IBpatient, two	2222 OPT COPAY	PENDING A/R	02/11/92	02/11/92	2 1	\$0.00
IBpatient, three	3333 INPT PER DIEM	BILLED	01/13/92	01/14/92	2 2	\$20.00
_	INPT COPAY (MED)	BILLED	01/13/92	01/14/92	2 1	\$652.00
IBpatient, four	4444 OPT COPAY	PENDING A/R	02/12/92	02/12/92	2 1	\$0.00

# Third Party Output Menu

#### Veterans w/Insurance and Discharges

The Veterans w/Insurance and Discharges option is used to produce a list of all patients who have reimbursable insurance and who were discharged from the medical center during a selected date range. For dates of care prior to 10/1/90, service-connected veterans with insurance who were treated for a non service-connected condition (from the PTF record) will be included on the list. This list may be used to help insure that a bill exists for all billable inpatient episodes of care for that date range.

You may include unbilled patients, previously billed patients, or both on the report. If you choose to print ALL (both unbilled and previously billed), the report is sorted by these two categories. The unbilled patients portion displays the patient ID#, patient name, SSN, eligibility status, date of care (event date), and the patient's insurance companies. The previously billed list displays the same data plus every bill within the selected date range for each patient showing the bill number, bill rate type, statement from and to dates, and the debtor.

The lists are printed in alphabetical order by patient name or numerically by terminal digit (8th and 9th digit of the SSN, then 6th and 7th, etc.). For multidivisional sites, you may print a list for each division.

It is recommended the report be queued to print during non-peak user hours.

Jui	npie Output						
UNBII PT II	LLED PATIENTS for D PATIENT	Division ALBANY SSN	ELIGIBILITY	Printed: MAR 01,19 DATE OF DISCHA	992@06:00 ARGE INSURANCE	COMPANIES	,1992
			11 NON-SERVICE CC				
2222	IBpatient, two	000-22-22	22 NON-SERVICE CC	DNN FEB 19,1992012	2:52:51 ALLSTATE		
3333	IBpatient, three	000-33-33	33 NON-SERVICE CO	NN FEB 19,1992014	4:40:18 NORTHWEST		
PREV: PT II	IOUSLY BILLED PATI D PATIENT	ENTS for Divisio SSN	n ALBANY ELIGIBILITY	Printed: MAR 01,19 DATE OF DISCHARGE	992@06:00 S INSURANCE CO	MPANIES	
		000-11-1111	NON-SERVICE CONN From: 02/07/92	FEB 7,1992@13:48	23 ABC		
2222			NON-SERVICE CONN From: 02/14/92				
3333		000-33-3333 IM INS-INPT	NON-SERVICE CONN From: 02/07/92	FEB 7,1992@13:48	23 ABC Debtor: ABC		

## Veteran Patient Insurance Information

The Veteran Patient Insurance Information option provides insurance information on veteran inpatients. This includes such information as insurance company, insurance number, group number, and insurance expiration date. Medical information is also shown. Dates of admission and discharge and status of the PTF records are provided. The report is broken down by patient, with information on length of stay for each bedsection, diagnoses, and diagnostic codes. The total length of stay is shown with the primary diagnosis.

The form indicates whether or not the policy shown will reimburse VA for the cost of medical care. If the REIMBURSE field of the INSURANCE COMPANY file is set to NO for any of the companies that cover the applicant, an asterisk (\*) will be shown next to the insurance company name and the following message will appear.

```
* - Insurer may not reimburse!!
```

All of this information is used in billing the insurance companies for the cost of the veteran's care.

The report may be sorted sequentially by discharge or admission date. You will be prompted for a date range and device. Depending on the number of applicable admissions and the size of the date range specified, generation of this report could be time-consuming. You may choose to queue the report to print during non-peak user hours.

Sample Output					
THIRD PARTY REIMBURSEMENT IBpatient,one (PT ID: 000111111) 307 TEST BLVD TOLEDO, OHIO 55555			PRI	NTED: JAN 11,1	99100915
			EMPI	CATUS: EMPLOYED OYER: ABC LUME ATION: CARPENTE	BER
INSURANCE TYPE	INSURANCE #		GROUP #	EXPIRES	HOLDER
ABC INS *XYZ INS	123 64098 * - Insurer may not	t reimbur	887 21 se!!	01/01/93 12/31/91	
Admitted: APR 9,11 PTF Record not clos	-	Dis	charged: APF	R 19,1990@13:39	
DATE	LOS BEDSECTION	LOS	DIAGNOSES		
APR 10,1990@11:29 APR 11,1990@10:10	OPHTHALMOLOGY UROLOGY	 1 1		IEAL ABRASION) IARY TRACT INFEC PEC.)	CTION,
APR 19,1990013:39	CARDIOLOGY	8	654.00 (MYC	CARDIAL INFARCI	TION)
	TOTAL LOS:	10	DXLS: 654.0	00 (MYOCARDIAL I	INFARCTION)

# Veterans w/Insurance and Inpatient Admissions

The Veterans w/Insurance and Inpatient Admissions option is used to produce a list of all patients who have reimbursable insurance and who had admissions to the medical center during a selected date range. For dates of care prior to 10/1/90, service-connected veterans with insurance who were treated for a non service-connected condition (from the PTF record) will be included on the list. This list may be used to help insure that a bill exists for all inpatient billable episodes of care for the selected date range.

You may include unbilled patients, previously billed patients, or both on the report. If you choose to print ALL (both unbilled and previously billed), the report is sorted by these two categories. The unbilled patients portion displays the patient ID#, patient name, SSN, eligibility status, date of care (event date), and the patient's insurance companies. The previously billed list displays the same data plus every bill within the selected date range for each patient showing the bill number, bill rate type, statement from and to dates, and the debtor.

The lists are printed in alphabetical order by patient name or numerically by terminal digit (8th and 9th digit of the SSN, then 6th and 7th, etc.). For multidivisional sites, you may print a list for each division.

Depending on the size of your database and the date range selected, this report could be quite lengthy. It is recommended the report be queued to print during non-peak user hours.

1992				*	vering FEB 1,1992 through FEB 29,
UNBILL PT ID	ED PATIENTS for Div	SSN	ELIGIBILITY	Printed: M DATE OF CARE	AR 01,1992@06:00 Page: 1 INSURANCE COMPANIES
1111	IBpatient, one	000-11-1111	NON-SERVICE CONN	FEB 05,1992@15:51	:15 ABC
2222	IBpatient, two	000-22-2222	NON-SERVICE CONN	FEB 13,1992@13:40	NATIONWIDE
1992				-	vering FEB 1,1992 through FEB 29, MAR 01,1992@06:00 Page: 1 INSURANCE COMPANIES
1111				NN FEB 1,1992@11: To: 02/10/92	
2222	000312 REIM	INS-INPT F	rom: 02/24/92	To: 02/28/92	:09 UNITED WORKERS Debtor: UNITED WORKERS Debtor: UNITED WORKERS
3333	IBpatient, three	000-33-3333	NON-SERVICE CO	NN FEB 10,1992@13	234 INTERNATIONAL Debtor: INTERNATIONAL

### Veterans w/Insurance and Opt. Visits

The Veterans w/Insurance and Opt. Visits option is used to produce a list of all patients who have reimbursable insurance and who had outpatient visits to the medical center during a selected date range. For dates of care prior to 10/1/90, service-connected veterans with insurance will be included on the list.

Non-count clinics and unbillable appointment types are excluded from the list. This list may be used to help insure that a bill exists for all outpatient billable episodes of care for that time frame.

This report includes patients who have either add/edit stop codes, 10-10 registrations, or scheduled appointments during the selected date range. The stop code, registration type, or clinic is included on the output for each entry. This information may be used to aid in determining how a charge should be billed.

You may include unbilled patients, previously billed patients, or both on the report. If you choose to print ALL (both unbilled and previously billed), the report is sorted by these two categories. The unbilled patients portion displays the patient ID#, patient name, SSN, eligibility status, date of care (event date), and the patient's insurance companies. The previously billed list displays the same data plus every bill within the selected date range for each patient showing the bill number, bill rate type, statement from and to dates, and the debtor.

The lists are printed in alphabetical order by patient name or numerically by terminal digit (8th and 9th digit of the SSN, then 6th and 7th, etc.). For multidivisional sites, you may print a list for each division.

It is recommended the report be queued to print during non-peak user hours.

UNBILL PT ID	ED PATIENTS for Divi PATIENT	sion ALBANY SSN	ELIGIBILITY	Printed: MAR ( DATE OF CARE	vering FEB 1,1992 through 01,1992@06:00 Page: 1 INSURANCE COMPANIES	FEB 29, 1992
		000-11-1111		N FEB 12,1992@09:45		
2222	IBpatient,two Clinic: DERMATC		NON-SERVICE CONN	N FEB 23,1992@13:40	ABC	
3333		000-33-3333	NON-SERVICE CON	N FEB 29,1992@09:44	ABC	
4444	TBpatient, four	000-44-4444	NON-SERVICE CON	N FEB 18,1992023:45	BLUE SHIELD	
Vetera PREVIC	Registration: F ns with Reimbursable USLY BILLED PATIENTS	OSPITAL ADMIS: Insurance and for Division	SION d OUTPATIENT Appo ALBANY	pintments for period co Printed: MAR	vering FEB 1,1992 through 01,1992@06:00 Page: 1	FEB 29, 1992
Vetera PREVIC PT ID	Registration: F ns with Reimbursable USLY BILLED PATIENTS PATIENT	OSPITAL ADMIS: Insurance and for Division SSN	SION d OUTPATIENT Appo ALBANY ELIGIBILITY	ointments for period cov Printed: MAR DATE OF CARE	vering FEB 1,1992 through	FEB 29, 1992
Vetera PREVIC PT ID ======	Registration: F ns with Reimbursable USLY BILLED PATIENTS PATIENT IBpatient,one Add/Edit Stop C	OSPITAL ADMIS: Insurance and for Division SSN 000-11-111: code with 102,	SION d OUTPATIENT Appo ALBANY ELIGIBILITY 	ointments for period cov Printed: MAR DATE OF CARE	vering FEB 1,1992 through 01,1992@06:00 Page: 1 INSURANCE COMPANIES BLUE CROSS	FEB 29, 1992
Vetera PREVIC PT ID ======	Registration: F ns with Reimbursable USLY BILLED PATIENTS PATIENT IBpatient, one Add/Edit Stop C 00024A REIM IBpatient, two Clinic: MEDICAI	INSURAL ADMIS: Insurance and for Division SSN 000-11-111: Ode with 102, INS-OUTP F: 000-22-222:	SION d OUTPATIENT Appo ALBANY ELIGIBILITY 1 NON-SERVICE ( 301, 706 rom: 02/11/92 2 NON-SERVICE (	CONN FEB 12,1992@07:09	vering FEB 1,1992 through 01,1992@06:00 Page: 1 INSURANCE COMPANIES BLUE CROSS Debtor: BLUE CROSS ABC INSURANCE	FEB 29, 1992
Vetera PREVIC PT ID 1111 2222	Registration: F ns with Reimbursable USLY BILLED PATIENTS PATIENT IBpatient, one Add/Edit Stop C 00024A REIM IBpatient, two Clinic: MEDICAI 00089A REIM IBpatient, three Clinic: MEDICAI	INSPITAL ADMIS: Insurance and for Division SSN 000-11-111: Ode with 102, INS-OUTP F: 000-22-2222 INS-OUTP F: 000-33-333	SION d OUTPATIENT Appo ALBANY ELIGIBILITY 1 NON-SERVICE ( 301, 706 rom: 02/11/92 2 NON-SERVICE ( rom: 02/12/92 3 NON-SERVICE (	Dintments for period comprinted: MAR           DATE OF CARE           CONN FEB 11,1992@14:34           To: 02/11/92           CONN FEB 12,1992@07:09           To: 02/12/92           To: 02/12/92           CONN FEB 26,1992@09:45	vering FEB 1,1992 through 01,1992@06:00 Page: 1 INSURANCE COMPANIES BLUE CROSS Debtor: BLUE CROSS ABC INSURANCE Debtor: ABC INSURANCE	FEB 29, 1992

# Patient Review Document

The Patient Review Document option is used to print the Third Party Review Form by patient name and admission date specifications. This form is used in connection with veteran patients admitted to the hospital who have private medical insurance. The form provides patient's name, patient ID#, admission date, diagnoses, and ward location. Insurance information provided includes insurance company name, address and phone number, policy number, and group number. The insurance data is not displayed if the insurance has expired.

The form is then divided into four sections. Section one concerns pre-admission certification. It shows whether or not pre-admission certification is required. If required, it provides information concerning the decision made by the insurance company regarding the admission. Information includes number of days certified, whether medical information is insufficient, and whether outpatient care is more appropriate. Section two concerns the need for a second surgical opinion, if required, and results of the second opinion. Section three provides information concerning the length of stay review; if further stay was approved or if disapproved, the reasons for denial. Section four shows bill status - denied in full, denied in part, or paid in full. If denied, the reasons for denial are given. The bill number is also shown.

#### Sample Output

DATE PRINTED: DEC 12, 1990 NAME: IBpatient, one PT ID: 000111111 INSURANCE CARRIER: ABC Insurance Company ADDRESS: 234 Test St., Loma Linda, California 15436 PHONE: 555-4789 POLICY #: 67408 BILLING PHONE: POLICY #: 6740879BB GROUP #: 10 INSURANCE CARRIER: ADDRESS: GROUP #: POLICY #: PRE-CERT PHONE: BILLING PHONE: INSURANCE CARRIER: ADDRESS: POLICI ... BILLING PHONE: GROUP #. PRE-CERT PHONE: ADMITTING DX: Pneumonia WARD: 8A SCHEDULED ADMISSION DATE: ADMISSION DATE: JUN 26, 1986 \_\_\_\_\_ PRE-ADMISSION CERTIFICATION: NUMBER DAYS CERTIFIED AUTHORIZATION NUMBER NOT REQUIRED FAILURE TO MEET ESTABLISHED ADMISSION CRITERIA MEDICAL INFORMATION IS INSUFFICIENT \_\_\_\_\_OTHER LEVELS OF SERVICE ARE MORE APPROPRIATE (NURSING HOME VS HOSPITAL) \_\_\_\_\_\_OLICY DOES NOT COVER MEDICAL CARE REQUIRED COVERAGE EXHAUSTED OTHER PREPARED BY \_\_\_\_ \_\_\_\_\_\_ SECOND SURGICAL OPINION NEEDED: YES NO SECOND SURGICAL OPINION OBTAINED: YES SECOND SURGICAL OPINION NEEDED: \_\_\_\_IES \_\_\_\_OUTSIDE MD RECOMMENDED AGAINST SURGERY \_\_\_\_\_OUTSIDE MD RECOMMENDED AGAINST SURGERY \_\_\_\_\_OT APPLICABLE \_\_\_OTHER \_\_\_\_\_OTHER \_\_\_\_OTHER \_\_\_\_\_OTHER \_\_\_\_\_OTHER \_\_\_\_\_OTHER \_\_\_\_\_OTHER \_\_\_\_\_OTHER \_\_\_\_\_OTHER \_\_\_\_OTHER \_\_\_\_OTHER \_\_\_\_OTHER \_\_\_\_\_OTHER \_\_\_\_\_OTHER \_\_\_\_\_OTHER \_\_\_\_\_OTHER \_\_\_\_\_OTHER \_\_\_\_\_OTHER \_\_\_\_\_OTHER \_\_\_\_OTHER \_\_\_\_\_OTHER \_\_\_\_\_OTHER \_\_\_\_\_OTHER \_\_\_\_OTHER \_\_\_\_\_OTHER \_\_\_\_OTHER \_\_\_\_\_OTHER \_\_\_\_OTHER \_\_\_\_\_OTHER \_\_\_\_\_OTHER \_\_\_\_\_OTHER \_\_\_\_OTHER \_\_\_\_OTHER \_\_\_\_OTHER \_\_\_\_\_OTHER \_\_\_\_\_OTHER \_\_\_\_\_OTHER \_\_\_\_\_OTHER \_\_\_\_\_OTHER \_\_\_\_\_OTHER \_\_\_\_\_OTHER \_\_\_\_\_OTHER \_\_\_\_OTHER \_\_\_OTHER \_\_\_\_OTHER \_\_\_ LOS REVIEW DATE: DATE APPROVED: NUMBER OF DAYS EXTENDED: AUTHORIZATION NUMBER \_\_\_\_\_ PREPARED BY \_\_\_\_\_ OTHER BILLS DENIED IN FULL: BILL DENIED IN PART: \_\_\_\_\_DEDUCTIBLE/COPAYMENT APPLIES EXCLUSIONARY CLAUSE STILL IN EFFECT 

 DEDUCTIBLE/COPAYMENT APPLIES
 PORTION OF CARE NOT COVERED BY POLICY

 TYPE OF CARE NOT COVERED BY POLICY
 EXCEEDS USUAL AND CUSTOMARY CHARGES

 PATIENT DOES NOT HAVE CURRENT COVERAGE
 PAYMENT LIMITED TO PREAUTHORIZED DAYS

 INSURER WILL NOT PAY PER DIEM RATES
 OTHER

 TREATMENT/ADMISSION NOT AUTHORIZED BY INSURANCE CARRIER OTHER \_\_\_\_\_ \_\_\_\_\_BILL PAID IN FULL OTHER PREPARED BY \_ \_\_\_\_\_ \_\_\_\_\_ REMARKS: BILL #

# Inpatients w/Unknown or Expired Insurance

This option allows you to print a list of veteran inpatients with no insurance, expiring insurance (expired or will expire within 30 days), or unknown insurance. You may include any or all of these categories. The output may then be used to obtain insurance information from veterans while they are current inpatients.

If your site is multidivisional, one, many, or all divisions may be included. A subtotal is provided for each division.

The report may be printed for the current date or a specified date range. When you select a date range, all patients who were admitted during that date range are included. If you choose to display for the current date, all patients who are currently inpatients are included. The report may be further sorted by ward.

Producing this output may be very time consuming. It is recommended you queue this option to run during off hours. The required margin width is 132 columns.

Sample	Output
--------	--------

ERANS WITH NO INSUR	ANCE THAT WERE ADMI	TTED BETWEEN MAY 22,199	93 AND JU	JN 1,199	93	JUN 1,1993 PAG
PATIENT/WARD	PT ID	ADMISSION DATE	AGE	%SC	MARITAL STATUS	EMPLOYMENT STATUS
Division:						
Ward:	11B					
IBpatient, one 11B	000-11-1111 Address:	MAY 22,1993016:37 555 KILBOURN TROY,NY 12180	55	40	WIDOW/WIDOWER Tele:	EMPLOYED FULL TIME 518-272-9292
	Employer:	ACME CONSTRUCTION MAPLE AVE ALBANY,NY 12208			Tele:	518-462-0926
IBpatient,two 11B	000-22-2222 Address:	MAY 30,1993@07:00 000 1ST ST. ALBANY,NY 12208	62	0	MARRIED Tele:	EMPLOYED FULL TIME 518-555-0909
	Employer:	ALBANY,NY 12208 ALBANY PLUMBING 23 RAILROAD AVE. ALBANY,NY 12208			Tele:	518-555-3311
Ward:	11C					
IBpatient, three 11C	000-33-3333 Address:	JUN 1,1993@11:32 121 TEST AVE COHOES,NY 12184	42	0	MARRIED Tele:	EMPLOYED FULL TIME 518-555-0097
	Employer:	VAMC ALBANY 113 HOLLAND AVE. ALBANY,NY 12208			Tele:	518-555-3311
Subtotal: 3						
Total: 3						
'ERANS WHOSE INSURAN	CE IS EXPIRED OR WI	LL EXPIRE WITHIN 30 DAY	/S THAT W	VERE ADI	MITTED BETWEEN MA	JUN 1,1993 PAG Y 22,1993 AND JUN 1,1993
PATIENT/WARD	PT ID	ADMISSION DATE	AGE	%SC	MARITAL STATUS	EMPLOYMENT STATUS
Division:	NORTHSIDE					
Ward:	11B					
IBpatient, one 11B		MAY 25,1993@16:37 49 TEST AVE	35	0	WIDOW/WIDOWER Tele:	NOT EMPLOYED 518-555-8374
	Insurance:	TROY,NY 12180 XYZ INS			Expiration:	JUN 15,1993
  Subtotal: 1						
Total: 1						

Division:         NORTHSIDE           Ward:         11C           IBpatient,one         000-11-1111         MAY 22,1993@16:37         82         10         WIDOW/WIDOWER         RETIRED	
TRatient one 000-11-1111 May 22 1993016-37 82 10 WIDOW/WIDOWER RETIRED	
Information         Address:         55 TEST AVE         Tele:         518-555-9090           TROY, NY 12180         Tele:         518-555-9090	
IBpatient,two 000-22-2222 MAY 25,1993@07:00 60 0 MARRIED EMPLOYED FULL T 11C Address: 256 HOLLAND AVE. Tele: 518-555-0786 ALBANY,NY 12208 Employer: ABC SECURITY Tele: 518-555-7485 519 4TH ST TROY,NY 12208	IME

## Outpatients w/Unknown or Expired Insurance

This option allows you to print a list of veteran outpatients with no insurance, expiring insurance (expired or will expire within 30 days), or unknown insurance for a specified date range. You may include any or all of these categories.

One, many, or all divisions (if your site is multidivisional) and clinics may be included. A subtotal is provided for each division/clinic.

This option may be used to identify those patients who should be interviewed for insurance information while visiting a specified clinic. This report may be printed for a specified date or range of dates and sent to the appropriate clinic for follow-up.

This output may be very time consuming and should be queued. The margin width is 132 columns.

PATIENT VISITS FOR N APPOINTMENTS FROM N						JUN 1,1992 PAGE 1
		APPT DATE/TIME			MARITAL STATUS	EMPLOYMENT STATUS
Division:	ALBANY					
Clinic:	DERMATOLOGY					
IBpatient, one	000-11-1111 Address:	MAY 22,1992@16:37 555 TEST	55	40	WIDOW/WIDOWER Tele:	EMPLOYED FULL TIME 518-555-9292
	Employer:	TROY,NY 12180 ACME CONSTRUCTION MAPLE AVE ALBANY,NY 12208			Tele:	518-555-0926
Clinic Subtotal : 3						
Clinic:	ORTHOPEDIC					
IBpatient,two	000-22-2222 Address:	JUN 1,1992@11:32 121 TEST AVE COHOES,NY 12184	42	0	MARRIED Tele:	EMPLOYED FULL TIME 518-555-0097
	Employer:	VAMC ALBANY 113 HOLLAND AVE. ALBANY,NY 12208			Tele:	518-555-3311
Clinic Subtotal : 1						
Division Subtotal: 2	2					
Total : 2	2					

## Billing Clerk's Menu

APPOINTMENTS FROM MA	Y 22,1992 TO JUN 1,1	1992				
ATIENT NAME		APPT DATE/TIME				
Division:	ALBANY					
Clinic:	OPHTHALMOLOGY					
Bpatient, one	000-11-1111 Address:	MAY 25,1992016:37 49 TEST AVE TROY,NY 12180	35	0	WIDOW/WIDOWER Tele:	NOT EMPLOYED 518-555-8374
	Insurance:	XYZ INS			Expiration:	JUN 15,1992
linic Subtotal : 1	_					
ivision Subtotal: 1						
otal : 1						
ATIENT VISITS FOR VE APPOINTMENTS FROM MA						JUN 1,1992 PAGE 1
	1 22,1992 10 JUN 1,1	1992				
ATIENT NAME	PT ID	APPT DATE/TIME				
ATIENT NAME	PT ID	APPT DATE/TIME				
ATIENT NAME	PT ID	APPT DATE/TIME				
ATIENT NAME Division:	PT ID ALBANY MEDICAL	APPT DATE/TIME	82	10		RETIRED
ATIENT NAME Division: Clinic:	PT ID ALBANY MEDICAL 000-22-2222 Address:	APPT DATE/TIME MAY 22,1992016:37 55 TEST AVE	82	10	WIDOW/WIDOWER	RETIRED
ATIENT NAME Division: Clinic: Bpatient,two linic Subtotal : 1	PT ID ALBANY MEDICAL 000-22-2222 Address:	APPT DATE/TIME MAY 22,1992016:37 55 TEST AVE	82	10	WIDOW/WIDOWER	RETIRED
ATIENT NAME Division: Clinic: Bpatient,two linic Subtotal : 1	PT ID ALBANY MEDICAL 000-22-2222 Address: 	APPT DATE/TIME MAY 22,1992016:37 55 TEST AVE TROY,NY 12180 MAY 25,1990007:00 256 TESTING AVE.	82	10 Te: 0	WIDOW/WIDOWER le: 51 MARRIED	RETIRED 8-555-9090
ATIENT NAME Division: Clinic: Bpatient,two linic Subtotal : 1 Clinic:	PT ID ALBANY MEDICAL 000-22-2222 Address: SURGICAL 000-33-3333	APPT DATE/TIME MAY 22,1992016:37 55 TEST AVE TROY,NY 12180 MAY 25,1990007:00	82	10 Te: 0	WIDOW/WIDOWER Le: 51 MARRIED Tele:	RETIRED 8-555-9090 EMPLOYED FULL TIME
ATIENT NAME Division: Clinic: Bpatient,two linic Subtotal : 1 Clinic:	PT ID ALBANY MEDICAL 000-22-2222 Address: SURGICAL 000-33-3333 Address: Employer:	APPT DATE/TIME MAY 22,1992016:37 55 TEST AVE TROY,NY 12180 MAY 25,1990007:00 256 TESTING AVE. ALBANY,NY 12208 GAVIN'S SECURITY 519 4T ST	82	10 Te: 0	WIDOW/WIDOWER Le: 51 MARRIED Tele:	RETIRED 8-555-9090 EMPLOYED FULL TIME 518-555-0786
ATIENT NAME Division: Clinic: Bpatient,two linic Subtotal : 1 Clinic: Bpatient,three	PT ID ALBANY MEDICAL 000-22-2222 Address: SURGICAL 000-33-3333 Address: Employer:	APPT DATE/TIME MAY 22,1992016:37 55 TEST AVE TROY,NY 12180 MAY 25,1990007:00 256 TESTING AVE. ALBANY,NY 12208 GAVIN'S SECURITY 519 4T ST	82	10 Te: 0	WIDOW/WIDOWER Le: 51 MARRIED Tele:	RETIRED 8-555-9090 EMPLOYED FULL TIME 518-555-0786

## Single Patient Category C Billing Profile

The Single Patient Category C Billing Profile option provides a list of all Means Test/Category C charges within a specified date range for a selected patient.

You will be prompted for patient name, date range, and device. The default at the "Start with DATE" prompt is October 1, 1990. This is the earliest date for which charges may be displayed.

This output displays the date the Category C billing clock began, bill date, bill type (including the treating specialty for inpatient copay charges), the bill number, bill to date (for inpatient charges), amount of each charge, and the total charges for the selected date range.

	Billing Profile for IBpa /91 through 02/26/92			Page: 1
BILL DATE	BILL TYPE	BILL #	BILL TO	TOT CHARGE
04/28/91	Begin Category C Billin	g Clock		
04/28/91	OPT COPAYMENT	L10038		\$26.00
09/07/91	INPT PER DIEM	L10085	09/08/91	\$20.00
09/07/91	INPT CO-PAY (NEU)	L10084	09/08/91	\$628.00
02/10/92	OPT COPAYMENT	L10038		\$30.00
02/24/92	OPT COPAYMENT	L10038		\$30.00
				\$774.00

# Third Party Billing Menu

## Print Bill Addendum Sheet

This option is used to print the addendum sheets that may accompany HCFA-1500 prescription refill or prosthetic bills. The addendum contains information that could not fit on the bill form.

Prescription refill data provided on the addendum sheet may include prescription number, refill date, drug, quantity, # of days supply, and the National Drug Code (NDC) #. Prosthetic data will include the date delivered to the patient and the item.

In order for the bill addendums to automatically print for every HCFA-1500 bill with prescription refills or prosthetic items, the billing default printer for the BILL ADDENDUM form type must be set through the Select Default Device for Forms option found on the System Manager's Integrated Billing Menu.

#### Sample Output

## Authorize Bill Generation

The Authorize Bill Generation option is used to authorize the printing of third party bills and the release of the information to Fiscal Service.

When a billing record is selected, the system performs a check to determine if another user is currently processing the same record. If not, the system will lock the record. If the lock is unsuccessful, it means another user already has that record locked and the following message will be displayed.

"No further processing of this record permitted at this time. Record locked by another user. Try again later."

A final review/edit of the information in the billing record may be performed through this option. The data is arranged so that it may be viewed and edited through various screens. The data is grouped into sections for editing. Each section is labeled with a number to the left of the data items. Data group numbers enclosed by brackets ([]) may be edited while those enclosed by arrows (< >) may not. The patient's name, social security number, bill number, the bill classification (Inpatient or Outpatient), and the screen number appear at the top of every screen. A <?> entered at the prompt which appears at the bottom of every screen will provide you with a HELP SCREEN for that particular screen. The HELP SCREEN lists the data groups found on that screen, and also provides the name and number of each available screen in the option. For more detailed documentation on editing a bill, please see the Enter/Edit Billing Information option documentation.

For a detailed explanation of all screens, please see the Supplement at the end of this section.

The CAN INITIATOR AUTHORIZE? site parameter and the IB AUTHORIZE security key affect the prompts which appear at the end of this option.

#### CAN INITIATOR AUTHORIZE?

If set to YES, the user who initiated the bill can authorize generation of billing form (if required security key held). If this parameter is set to NO, the initiator of the bill will not be allowed to authorize its generation.

#### **IB AUTHORIZE**

Allows the holder to authorize generation of bills. You must hold this key to access this option.

The UB-82, UB-92, and HCFA-1500 billing forms are the output which may be produced from this option. The data elements and design of these forms has been determined by the National Uniform Billing Committee and has been adapted to meet the specific needs of the Department of Veterans Affairs. They must be generated (printed) at 80 characters per line at 10 pitch. Copies of the billing forms are included in the Print Bill option documentation.

# Enter/Edit Billing Information

The IB EDIT security key is required to access this option.

The Enter/Edit Billing Information option is used to enter the information required to generate a third party bill and to edit existing billing information. A new bill may be entered or an existing bill can be edited. Only existing bills that have not been authorized or cancelled may be edited. Once a bill has been filed (billing record number established), it cannot be deleted. The bill may be cancelled through the Cancel Bill option.

If the selected patient's eligibility has not been verified and the ASK HINQ IN MCCR parameter is set to YES, the user will have the opportunity to enter a HINQ (Hospital Inquiry) request into the HINQ Suspense File. This request will be transmitted to the Veterans Benefits Administration to obtain the patient's eligibility information. If Means Test data such as category, Means Test last applied, and date Means Test completed is available, it will be displayed after the patient name or bill number has been entered.

When entering a new bill, the system will prompt for EVENT DATE. When billing for multiple outpatient visits, the date of the initial visit is used. For an inpatient bill, the date of the admission is used. If an interim bill is being issued, the EVENT DATE should be the date of admission for that episode of care.

The Medical Care Cost Recovery data is arranged so that it may be viewed and edited through various screens. The data is grouped into sections for editing. Each section is labeled with a number to the left of the data items. Data group numbers enclosed by brackets ([]) may be edited while those enclosed by arrows (< >) may not. The patient's name, social security number, bill number, the bill classification (Inpatient or Outpatient) and the screen number appear at the top of every screen. A <?> entered at the prompt which appears at the bottom of every screen will provide you with a HELP SCREEN for that particular screen. The HELP SCREEN lists the data groups found on that screen and also provides the name and number of each available screen in the option.

# Cancel Bill

The IB AUTHORIZE security key is required to access this option.

The Cancel Bill option allows the user to cancel a bill at any point in the billing process. Once the bill is cancelled, there is no way to view the data contained in that bill.

If you select a bill which has been previously cancelled, certain prompts will appear with defaults.

A mail group may be specified (through the site parameters) so that every time a bill is cancelled, all members of this group are notified through electronic mail. If this group is not specified, only the billing supervisor and the user who cancelled the bill will be recipients of the message. An example of this message may be found in the Example Section of this option.

When a bill is cancelled, it is removed as a Prior Bill Number from previous bills in the Primary/Secondary/Tertiary Series.

#### Sample Mail Message

Subj: MAS UB-92 BILL CANCELLATION BULLETIN [#120774] 22 Mar 95 13:22 11 Lines From: EMPLOYEE (ALBANY ISC) in 'IN' basket. Page 1 The following UB-92 bill has been cancelled: Bill Number: N10276 Patient Name: IBpatient,one PT ID: 000-11-1111 Event Date: MAR 12,1995008:00 Reason for cancellation: Patient is service connected. Status when cancelled: CANCELLED - Not passed to AR Select MESSAGE Action: IGNORE (in IN basket)//

# Copy and Cancel

The IB AUTHORIZE security key is required to access this option.

The CAN INITIATOR AUTHORIZE? site parameter affects this option.

This option is used to cancel a bill, copy all the information into a new bill, and edit the new bill where necessary. The status of the new bill is ENTERED/NOT REVIEWED. This process prevents having to use the Enter/Edit Billing Information option to create a new bill which would require re-entry of ALL data. Bills returned from Accounts Receivable with minor inconsistencies can quickly and easily be corrected through this option.

The Medical Care Cost Recovery data is arranged so that it may be viewed and edited through various screens. The data is grouped into sections for editing. Each section is labeled with a number to the left of the data items. Data group numbers enclosed by brackets ([]) may be edited while those enclosed by arrows (< >) may not. The patient's name, social security number, bill number, the bill classification (Inpatient or Outpatient), and the screen number appear at the top of every screen. A <?> entered at the prompt which appears at the bottom of every screen will provide you with a HELP SCREEN for that particular screen. The HELP SCREEN lists the data groups found on that screen and also provides the name and number of each available screen in the option.

A mail group may be specified (through the site parameters) so that every time a bill is disapproved during the authorization phase of the billing process, or suspended during the generation phase, all members of this group are notified via electronic mail. If this group is not specified, only the billing supervisor, the initiator of the billing record, and the user who disapproved or generated the bill will be recipients of the message. Examples of messages may be found in the Enter/Edit Billing Information documentation. An explanation of how the bill mailing address field is determined is provided in the Supplement at the end of this option documentation.

The UB-82, UB-92, and HCFA-1500 billing forms are the output which may be produced from this option. The data elements and design of both forms has been determined by the National Uniform Billing Committee and has been adapted to meet the specific needs of the Department of Veterans Affairs. Both must be generated (printed) at 80 characters per line at 10 pitch. Copies of the billing forms are included in the Print Bill option documentation.

Please see the Supplement found at the end of this section for descriptions of the parameter and security key as well as a description of most fields included on the billing screens.

# **Delete Auto Biller Results**

This option is used to delete entries from the Automated Biller Errors/Comments report prior to a user-selected date for any entry not associated with a bill.

The auto biller checks a variety of data elements concerning an event before a bill is created. The auto biller will only create reimbursable insurance bills, so the patient must be a veteran with active insurance. The disposition prior to the event date is checked and if the need for care was related to an accident or the veteran's occupation, the auto biller will not create a bill. Since dental is usually billed separately, any event with a dental clinic stop will also be excluded. The auto biller also checks to ensure that the event has not already been billed.

Entries are removed from the Automated Biller Errors/ Comments report in two ways. If a bill was created for the event, the bill's entry is removed from the report when the bill is either printed or cancelled. If a bill was not created, this option must be used to delete the entry.

You will be prompted for a date. The default value provided is three days previous to the current date.

# Print Bill

The Print Bill option is used to print third party bills on the appropriate form (UB-82/92 or HCFA-1500) after all required information has been input and the billing record has been authorized. You may also reprint a previously printed bill.

A final review of the information in the billing record may be performed through this option. The data is arranged so that it may be viewed through various screens. The patient's name, social security number, bill number, the bill classification (Inpatient or Outpatient), and the screen number appear at the top of every screen. A <?> entered at the prompt which appears at the bottom of each screen will provide you with a HELP SCREEN for that particular screen. The HELP SCREEN lists the name and number of each available screen for the bill you are working on and the data groups for that particular screen.

No editing of the data is allowed in this option. Data can be edited through the Enter/Edit Billing Information option, if necessary.

The UB-82, UB-92, and HCFA-1500 billing forms are the output which may be produced from this option. The data elements and design of these forms has been determined by the National Uniform Billing Committee and has been adapted to meet the specific needs of the Department of Veterans Affairs. They must be generated (printed) at 80 characters per line at 10 pitch.

# Patient Billing Inquiry

The Patient Billing Inquiry option allows you to display/print information on any reimbursable insurance bill, pharmacy copay, or Means Test bill. The information provided differs depending on the bill type.

For reimbursable insurance bills, the information provided includes bill status, rate type, reason cancelled (if applicable), admission date (for inpatients), all outpatient visits (for outpatients), charges, amount paid, statement to and from dates, each action that was taken on that bill, and the user who performed it. If you choose to view the full inquiry, address information from the PATIENT file and the bill is also provided.

The information provided in a brief inquiry for Pharmacy Copay charges includes date of charge, type of charge (syntax: patient eligibility - action type - status), brief description (syntax: prescription # - drug name - # of units), amount of charge or credit, and an explanation of any charge removed, if applicable. A full inquiry, in addition to the information provided in the brief inquiry, provides information from the PRESCRIPTION file, as well as address information on the patient.

The display/output for Means Test bills is very similar to the brief inquiry for Pharmacy Copay. It includes the date of charge, charge type, brief description, units, and amount of charge. A full inquiry also includes address information on the patient.

# Sample Outputs

# Full inquiry for a reimbursable insurance bill.

```
IBpatient,one000-11-1111500-000303FEB 19, 1992@14:17PAGE: 1Bill Status:PRINTED - RECORD IS UNEDITABLERate Type:REIMBURSABLE INSURANCEOp Visit dates:APR 14,1992Charges:$148.00LESS Offset:$30.00Bill Total:$118.00Statement From:APR 14,1992Entered:APR 14,1992Entered:APR 14,1992Last Reviewed:APR 16, 1992 by EDAuthorized:APR 16, 1992 by SUELast Printed:APR 16, 1992 by SUELast Printed:APR 16, 1992 by SUELast Printed:APR 16, 1992 by SUE
```

IBpatient, one	000-11-1111	500-000303	FEB 19,	1992@14:17	PAGE: 2
*** ADDRESS INFOR	======================================				
Patient Address:	117 TEST DRIVE COLONIE, NEW YORK 518-786-0990				
Mailing Address:	ABC 1262 TEST AVENUE LOS ANGELES, CALIE	FORNIA 123	45		
Ins Co. Address:	ABC 1262 TEST AVENUE LOS ANGELES, CALIE 618-567-5555	FORNIA 123	45		

# Full inquiry for a Means Test bill.

IBpatient, one	000-11-1111	500-L10098	FEB 2	4, 1992@09:09	PAGE: 1				
FEB 20, 1992	INPT COPAY (MED) NEW INPT COPAY (MED) CAN DVal Reason: MT CHARGH	INPT CO-PAY (MED)		1 \$200 1 (\$200					
				S	\$0.00				
IBpatient,one	000-11-1111	500-L10098	FEB 2	4, 1992@09:09 	PAGE: 2				
*** ADDRESS INFORMATION ***									
Patient Address	: 28 TEST RD EASTHAM, MASSACHUSI 508-321-4321	STTS							

# Brief inquiry for a Pharmacy Copay bill.

IBpatient, one	000-11-1111	500-M10004 FEB 24,	1992@09:18	PAGE: 1
DATE	CHARGE TYPE	BRIEF DESCRIPTION	UNITS	CHARGE
MAR 15, 1991	SC RX COPAY NEW	RX#111128-REF 5-ENDU	3	\$6.00
MAR 15, 1991	SC RX COPAY NEW	RX#111199 9999-CLONI	4	\$8.00
				\$14.00

# Print Auto Biller Results

This option is used to print the Automated Biller Errors/Comments report. The results of the execution of the auto biller are listed on this report. For Claims Tracking events for which the auto biller attempted to create a bill, this report will list either the reason a bill was not created or the bill number and any comments on the bill.

The auto biller checks a variety of data elements concerning an event before a bill is created. The auto biller will only create reimbursable insurance bills, so the patient must be a veteran with active insurance. The disposition prior to the event date is checked and if the need for care was related to an accident or the veteran's occupation, the auto biller will not create a bill. Since dental is usually billed separately, any event with a dental clinic stop will also be excluded. The auto biller also checks to ensure that the event has not already been billed.

Entries are removed from the Automated Biller Errors/ Comments report in two ways. If a bill was created for the event, the bill's entry is removed from the report when the bill is either printed or cancelled. If a bill was not created, the Delete Auto Biller Results option must be used to delete the entry.

The bills will be grouped on the output by the date entered. The following information may appear on the report: patient name, event type, episode date, bill number, bill status, timeframe of bill, and statement covers from and to dates. Comments relating to individual bills may also be provided.

You will be prompted for a date range, a patient range, and a device.

Sample Output									
AUTOMATED BILLER ERRO	DRS/COMMEN	ITS FOR	Nov 1, 1993 -	- Nov 10,	1993		DEC 10,19	93 13:19 PA	GE 1
		EVENT			BILL		TIMEFRAME OF	STATEMENT	STATEMENT
PATIENT		TYPE	EPISODE DATE		NUMBER	STATUS	BILL	COVERS FROM	COVERS TO
DATE ENTERED:	: NOV 1,1	1993							
IBpatient, one	B6711	INPA	SEP 1,1993	17:07	N10003	ENTERED	INTERIM - FIRST	SEP 1,1993	SEP 30,1993
IBpatient, two	C4949	INPA	SEP 1,1993	01:00	N10005	ENTERED	INTERIM - FIRST	SEP 1,1993	SEP 30,1993
IBpatient, three	K2123	INPA	SEP 14,1993 No billable D	11:42 Days.	N10002	ENTERED	ADMIT THRU DISC	SEP 14,1993	SEP 14,1993
DATE ENTERED:	: NOV 3,1	L993							
IBpatient, one	B6711	INPA		17:07	N10023	ENTERED	INTERIM - CONTI	OCT 1,1993	OCT 31,1993
IBpatient, one	C4949	INPA	SEP 1,1993	01:00	N10025	ENTERED	INTERIM - CONTI	OCT 1,1993	OCT 31,1993
DATE ENTERED:	: NOV 8,1	1993							
IBpatient, one	D3333	INPA	SEP 15,1993	12:30	N10027	ENTERED	INTERIM - CONTI	OCT 1,1993	OCT 31,1993

## Print Authorized Bills

The Print Authorized Bills option will print all bills with a status of AUTHORIZED in a userspecified order. The bills may be sorted by zip code, insurance company name, and patient name.

You may enter <??> at the "Begin printing bills?" prompt to see a list of all the bills which will print when this option is utilized. The list will show bill number, patient name, event date, inpatient or outpatient bill, bill type, bill status (AUTHORIZED), and bill form type. If this list is quite lengthy, you may wish to queue the output to print during off hours.

You are not prompted for a device in this option. Each bill form type will print on the billing default printer specified through the Select Default Device for Forms option on the System Manager's Integrated Billing Menu. Any form type not set up there, will not print when utilizing this option.

## Return Bill Menu

## Edit Returned Bill

The IB EDIT security key is required to access this option.

The Edit Returned Bill option is used to correct bills with a

status of RETURNED FROM AR (NEW) which have been returned to MAS from Accounts Receivable. You should generate the returned bill report through the Returned Bill List option before utilizing this option. That report contains a listing of all bills which have been returned to MAS providing the reason returned for each. This information is required to make the appropriate corrections to each bill. The bill number appears on that report preceded by the station number. The station number should not be entered when selecting the bill for editing.

After editing, the option allows you to return the bill to Accounts Receivable and print the bill if the required security key is held. It should be noted that returned bills with a status of RETURNED FOR AMENDMENT cannot be edited through this option and must be corrected through the Copy and Cancel option.

Supplemental information such as sample billing screens is provided in the Supplement at the end of this section.

Note: It is possible to edit a returned bill if it is not an "electronically transmittable" bill. For returned electronically transmittable bills/claims, the IB COPY AND CANCEL option will need to be used.

# **Returned Bill List**

The Returned Bill List option prints a listing of all bills that have been returned to MAS from Accounts Receivable. When you log on the Billing System, you may see the following message.

"You have {#} bill(s) returned from Fiscal (New Bill)."

When this occurs, you need to generate the output produced by this option to obtain a listing of the returned bills.

The following data items may be provided for each bill on the list: bill number, payer, previous and current status of bill, original bill amount, service which approved bill and when, returned by, reason returned, and date returned. The bill number appears on this report preceded by the station number. The station number should not be entered when selecting the bill for editing.

You will need this report when using the Edit Returned Bill option to determine why the bill was returned and what needs to be corrected. Once the bills have been corrected and sent back to Accounts Receivable, they no longer will appear on the Returned Bill List.

<pre>&lt;&lt; BILL RETURNED FROM AR &gt;&gt;</pre>	
BILL NO.: 500-90032A PREV. STATUS: NEW BILL ORIGINAL AMOUNT: \$70	PAYER: ABC CURR. STATUS: RETURNED FROM AR (NEW) SERVICE: MEDICAL ADMINISTRATION
	<< SERVICE >>
APPROV. BY: JAMES	DATE: JUL 2,1990
	<< FISCAL >>
RETN'D BY: ALAN RETN'D REASON: RETURNED FOR CORRECT RATES	DATE: JUL 5,1990
<pre>&lt;&lt; BILL RETURNED FROM AR &gt;&gt;</pre>	
BILL NO.: 500-T00006	PAYER: ABC
PREV. STATUS: NEW BILL ORIGINAL AMOUNT: \$673	CURR. STATUS: RETURNED FROM AR (NEW) SERVICE: MEDICAL ADMINISTRATION
	<< SERVICE >>
APPROV. BY: JAMES	DATE: JUL 2,1990
	<< FISCAL >>
RETN'D BY: ALAN	DATE: JUL 5,1990
RETN'D REASON: RETURNED FOR CORRECT INS ADD	
RETORNED FOR CORRECT INS ADDI	

## Return Bill to A/R

The IB AUTHORIZE security key is required to access this option.

The Return Bill to A/R option is used to send bills that have been returned to MAS back to Accounts Receivable after they have been corrected. Editing is not allowed in this option. All editing is done through the Edit Returned Bill option; however, all billing screens associated with the bill may be displayed for viewing.

## **UB-82 Test Pattern Print**

The UB-82 Test Pattern Print option is used to print a test pattern on the UB-82 billing form so that the form alignment in the printer may be checked. This will insure that each data item prints in the correct block on the form.

The test pattern displays what data element should appear in the different blocks of the billing form. For example, in Block 3 - Patient Control Number, "BILL NUMBER" will be printed in that block when this option is utilized.

	UB-82 TEST PATTERN ***	
AGENT CASHIER AGENT CASHIER STREET CITY STATE ZIP	F. L. 2	BILL NUMBER XXX
	BC/BS # FED TAX #	F. L. 9
PATIENT NAME	PATIENT ADDRESS	
PT DOB X X ADM DT	HR X X AH DH XX FROM TO	F. L. 27
OC DATE OC DATE MAILING ADDRESS NAME	OC DATE OC DATE OC DATE	
	CC CC CC CC	F. L. 45
000 DAYS MEDICAL CAR	Σ	
REV CODE 1 REV CODE 2 REV CODE 3	000.0000000000.00000.00000000000.00000.00000000000.00	
SUBTOTAL	00000.00	
TOTAL	00000.00	

PAYER 1 PAYER 2 PAYER 3	X X X X X X		
INSURED NAME 2	XXXPOLICY # 1GROUP NAME 1GROUP # 1XXXPOLICY # 2GROUP NAME 2GROUP # 2XXXPOLICY # 3GROUP NAME 3GROUP # 3		
X X EMPLOYER NAME	CITY STATE ZIP		
PRINCIPAL DIAGNOSIS X PRINCIPAL PROCEDURE	CODE CODE CODE CODE CODE CODE DATE CODE DATE CODE DATE		
	TX. AUTH. Dept. Veterans Affairs F. L. 93		
Patient ID: XXXXXXXX Bill Type: XXXX XXXXXX UB-82 TEST PATTERN **TEST PATTERN** UB-82 SIGNER NAME UB-82 SIGNER TITLE DATE			

## **UB-92** Test Pattern Print

The UB-92 Test Pattern Print option is used to print a test pattern on the UB-92 billing form so that the form alignment in the printer may be checked. This will insure that each data item prints in the correct block on the form.

#### Sample Output

\*\*\* UB-92 TEST PATTERN \*\*\* ##SR AGENT CASHIER AGENT CASHIER STREET BN XXX XXX CITY STATE ZIP PHONE # TAX# XXXX 5/1/93 5/4/93 PATIENT NAME PT SHORT ADDRESS DOB X X DATE HR X X DR ST 000-00-0000 CC CC CC CC CC CC CC OC DATE OC DATE OC DATE OC DATE OC DATE RESPONSIBLE PARTY'S NAME STREET ADDRESS 1 STREET ADDRESS 2 STREET ADDRESS 3 CITY STATE ZIP CD1 REV CODE description XX XXXX.XX CD2 REV CODE description XX XXXX.XX CD3 REV CODE description XX XXXX.XX Subtotal XXXX.XX Total XXXX.XX

For your information, even though the patient may be otherwise eligible for Medicare, no payment may be made under Medicare to any Federal provider of medical care or services and may not be used as a reason for non-payment. Please make your check payable to the Department of Veterans Affairs and send to the address listed above. The undersigned certifies that treatment rendered is not for a service connected disability. Name of Payer 1Provider #xxName of Payer 2Provider #xxName of Payer 3Provider #xx Insured's Name 1xInsurance #Group NameGroup #Insured's Name 2xInsurance #Group NameGroup #Insured's Name 3xInsurance #Group NameGroup # x Employer NameEmployer Locationx Employer NameEmployer Locationx Employer NameEmployer Location Treatment Auth. Cd x Employer Name PDX Dx Cd ADMT DX P-code mmddyy P-code mmddyy Attending Phys. ID# P-code mmddyy P-code mmddyy Other Phys. ID# Patient ID#: xxx-xx-xxxx Bill Type: xxx xxxxxx UB 92 TEST PATTERN Provider Representative DATE \*\*\* comment \*\*\*

# HCFA-1500 Test Pattern Print

This option allows you to print a test pattern on the HCFA-1500 form in order for the form alignment in the printer to be checked. The test pattern displays what data element should appear in the different blocks of the billing form. This insures that each data item prints in the correct block on the form.

Sample Output					
INSURANCE CARRIER NA CARRIER ADDRESS LINE CARRIER ADDRESS LINE CARRIER ADDRESS LINE CARRIER CITY, STATE	1 2 3				
				SUBSCRIBER ID#	
PATIENT NAME		MM DD YY		INSURED'S NAME	
PATIENT ADDRESS STRE	ET			INSURED'S ADDRE	ESS STREET
PATIENT ADDRESS CITY	ST			INSURED'S ADDRE	ESS CITY ST
PT ZIP CODE 999 99	9-9999			INS ZIP CODE	999 999-9999
OTHER INSURED'S NAME				INSURED'S POLIC	CY GROUP
OTHER POLICY NUMBER				MM DD YY	
MM DD YY			ST	INSURED'S EMPLO	DYER
OTHER'S EMPLOYER				INSURANCE PLAN	NAME
OTHER'S INSURANCE PL	AN				
MM DD YY		MM	DD YY	MM DD YY	MM DD YY
REFERRING PHYSICIAN	PHY	SICIAN II	)	MM DD YY	MM DD YY
				999	99.99 9999.99
X99.99	Х	99.99			
X99.99	Х	99.99			
MM DD YY MM DD YY	CPT	MODIF	DIAG	9999.99	BC/BS#
MM DD YY MM DD YY	CPT	MODIF	DIAG	9999.99	BC/BS#
FEDERAL TAX ID	PAT ACCT	#		9999.99 99	999.99 9999.99
	VAMC STREET A CITY, ST			AGENT CASHIER STREET ADDRESS CITY, STATE ZIB	

## **Outpatient Visit Date Inquiry**

The Outpatient Visit Date Inquiry option allows you to display information on any outpatient insurance bill for a selected patient. You will be prompted for a patient name and an outpatient visit date. You may select any patient with billed outpatient visits. <??> may be entered at the second prompt for a list of billed visits for the selected patient.

The information provided includes bill status, rate type, reason cancelled (if applicable), outpatient visit date, charges, amount paid, statement from and to dates, each action that was taken on that bill, the date, and the user who performed it.

IBpatient,one PAGE: 1	000-11-1111	500-L10171	MAR 19, 1992@14:17
	: CANCELLED - RECORD : REIMBURSABLE INS. : WRITE OFF	IS UNEDITABLE	
Op Visit dates	: JAN 25,1992		
Charges LESS Offset Bill Total	: \$148.00 : \$30.00 : \$118.00		
Statement From Statement To			
First Reviewed Last Reviewed Authorized Last Printed	: FEB 15, 1991 by ED : FEB 16, 1991 by SU : FEB 16, 1991 by GA : MAR 6, 1992 by EM	E E RY	

# Claims Tracking Master Menu

# **Task Chart**

The following chart was taken from questions most commonly asked during testing of the Claims Tracking software.

To accomplish this	Do this
Print a screen when you don't have a slave printer	Type PL (Print List) from any screen to print the entire list region including headers.
Let the computer remind you when a case should be reviewed again	Go into either the Hospital Reviews or Insurance Reviews screen, at the NEXT REVIEW DATE field enter the date you would like to review this case again. It will appear on the Pending Work Report for that day.
Remove pending items from the Pending Work Report (Especially after installation of this software, you might have items appearing on the list that do not actually require follow-up.)	<ul> <li>Print the list (Pending Work Report); mark the cases you wish to follow; go into the Pending Reviews option; at the "Select Action:" prompt enter "RL" (Remove From List); enter the corresponding number(s) from the list of the cases you wish to delete. This removes the entry from the list, but not from Claims Tracking.</li> <li>HINT: You can use abbreviations such as RL=3-8 to remove items 3 thru 8; however, on a list screen you can only select items that are shown. Taking an action such as RL=3-99 won't work.</li> </ul>
Print a list of random sample patients	Go into the List Visits Requiring Reviews option; include only Hospital Reviews and answer YES to "List Admissions Only?". Accept the default at the "START WITH PATIENT:" prompt, and enter the date range you want.

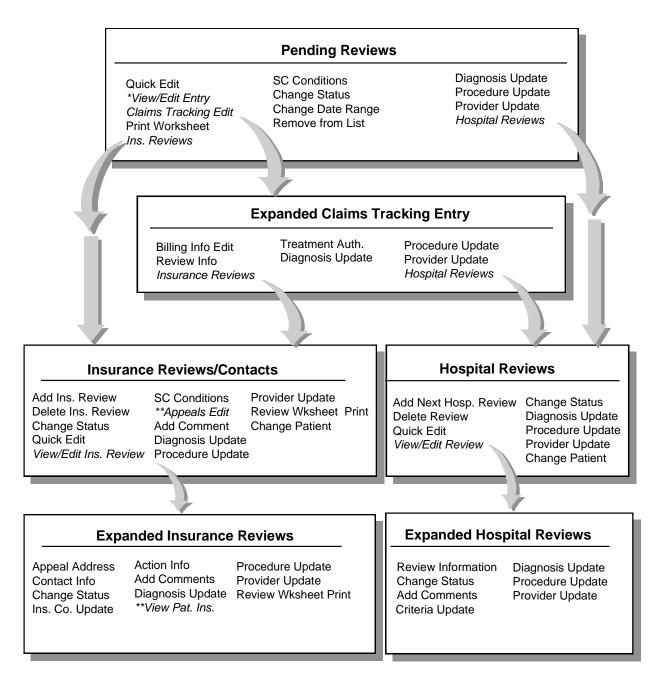
To accomplish this	Do this
Print a summary of Hospital Reviews	UR Activity Report - prints cases reviewed and the results Inquire to Claims Tracking - prints visit, billing, and insurance information for a single visit, and lists all reviews performed Print CT Summary for Billing - visit, insurance, billing, eligibility
Have one person enter data, and another review and "complete" it.	The person entering the data should give the review a status of PENDING. The person reviewing/approving should then use the Inquire to Claims Tracking or Print CT Summary for Billing option to print the reviews. Then go into the Insurance Reviews Edit or Hospital Reviews option to edit, if necessary, then use the CS (Change Status) action on these screens to update the status to COMPLETE.

## Pending Reviews

This option uses a series of screens to display all pending reviews that have a pending review date within the last seven days. Each day, a Pending Review List should be printed sorted by ward, patient, assignment or date and used on the ward to perform reviews. The Pending Reviews option may then be used to perform all necessary actions on the reviews. This option is available to individuals who do Insurance Reviews, Hospital Reviews or both. If the user performs both types of reviews, a plus sign (+) will appear by the names of patients needing both types of review. On admission, appropriate reviews are automatically made pending for the day they are added. Please refer to the Insurance Reviews are automatically created.

For examples of screens accessed while using this option, please refer to the example section of the appropriate option documentation (i.e., Claims Tracking Edit option for the Claims Tracking Entry Screen, Hospital Reviews option for the Hospital Review Screens, etc.).

The chart on the following page shows the Claims Tracking Screens accessed through this option and the actions available on each screen. Actions may not be shown in the order in which they actually appear on the screens.



\*The View Edit Entry action will take you directly to the Expanded Insurance or Expanded Hospital Reviews Screens depending on the type of review.

\*\*The View Pat. Ins action brings you to the Patient Insurance Screens. The Appeals Edit action brings you to the Appeal and Denial Tracking screen. Please refer to the Patient Insurance Menu and the Appeal/Denial Edit option for details.

#### About the Screens

In the top left corner of each screen is the screen title. A plus sign (+) at the bottom left of the screen indicates there are additional screens. Left or right arrows (<<< >>>) may be displayed to indicate there is additional information to the left or right on the screen. Available actions are displayed below the screen. Two question marks entered at any "Select Action" prompt displays all available actions for that screen. For more information on the use of the screens, please refer to the appendix at the end of this manual.

You may quit from any screen, which will bring you back one level or screen, or you may exit (this exits the option entirely and returns you to the menu).

#### **Common Actions**

The following actions are common to more than one screen accessed through this option. They are listed here to avoid duplication of documentation.

Quick Edit - This action allows you to quickly edit all information about the review without leaving the Pending Review option.

SC Conditions - This action allows a quick look at the patient's eligibility, SC status, service-connected conditions, and percent of service connection for service-connected veterans.

Change Status - This action allows you to quickly change the status of a review. Only completed reviews are used in the report preparation and by the MCCR NDB roll-up or the QM roll-up (which is tentatively scheduled for release in June 1994).

Reviews have a status of ENTERED when automatically added. A status of PENDING may be used for those you are still working on or when one person does the data entry and another needs to review it.

Add Comment - This action allows you to edit the word processing (comments) field in Hospital or Insurance Reviews without having to edit other fields.

Diagnosis Update - This action allows input of ICD-9 diagnoses for the patient. Whether diagnoses are input on this screen or another screen, they are available across the Claims Tracking module. You may enter an admitting diagnosis, primary (DXLS) diagnosis, secondary diagnosis and the onset date of the diagnosis for this admission. For outpatient visits this information is stored with the outpatient encounter information.

Procedure Update - This action allows the input of ICD-9 procedures for the patient. You may input the procedure and the date. This is a separate procedure entry from the PTF module and is optional for use.

Provider Update - This action allows you to input the admitting physician, attending physician, and care provider separate from the MAS information. The purpose is to provide a location to document the attending physician and to provide an alternate place to document individual physicians if the administrative record indicates teams, or vice versa.

Change Patient - This action allows you to change the selected patient without having to leave and reenter the option.

Review Worksheet Print - This action prints a worksheet for use on the wards for writing notes prior to calling the insurance company and entering the review. Basic information about the patient and the visit is included. Please note that the format is slightly different for 80 and 132 column outputs.

#### **Pending Reviews Screen**

*View/Edit Entry* - This action allows you to jump to either the expanded Insurance Review screen or the expanded Hospital Review screen, depending on the type of review.

*Claims Tracking Edit* - This action allows you to jump to the expanded Claims Tracking screen and perform all necessary edits to the entry in that file. This may include the input of billing information.

Print Worksheet - This action allows you to print a generic worksheet for selected entries. The latest administrative data is printed on the worksheet including patient name, ward, physicians, room-bed, etc.

Insurance Reviews - This action allows you to jump to the Insurance Reviews Screen. For details see the Insurance Reviews option documentation. Please note that if you try to perform an Insurance Review on a pending Hospital Review, the software will automatically take you to the Hospital Review screen. This action is not available on the Claims Tracking Menu (Hospital Reviews).

Hospital Reviews - This action allows you to jump to the Hospital Reviews screen. For details see the Hospital Reviews option documentation. Please note that if you try to perform a Hospital Review on a pending Insurance Review, the software will automatically take you to the Insurance Review screen. This action is not available on the Claims Tracking Menu (Insurance Reviews).

Change Date Range - This action allows you to change the beginning and ending date of the search for pending reviews. You can search into the past or future for pending reviews. Reviews for the past 7 days is the default.

Remove From List - This action allows you to quickly remove the review from the Pending Review List by automatically deleting the Next Review Date. For Insurance Reviews, the TRACK AS INSURANCE CLAIM field is also asked. If this is set to NO, no further reviews are automatically created for this visit.

On installation of IB V. 2.0, current inpatients with insurance are loaded. This action can be used to remove those you are not following.

# **Expanded Claims Tracking Entry Screen**

Billing Info Edit - This action allows you to edit the billing information about expected revenues and next auto bill date. This is useful for comparing expected revenues versus what was received.

Review Info - This action allows you to review/edit whether or not a special consent release of information form (ROI) for this patient for this episode of care is required, obtained, or not necessary; and whether this review should be tracked as a random sample, insurance claim, special condition, or local addition.

Treatment Auth. - This action allows you to enter whether a second opinion for this patient insurance policy was required and obtained. (If a second opinion was obtained but did not meet the insurance company's criteria, enter NO in the SECOND OPINION OBTAINED field.) This field will be used to help determine the estimated reimbursement from the insurance carrier. If a second opinion was not obtained, certain denials and penalties may be assessed.

Hospital Reviews - This action accesses the Hospital Reviews Screen.

Insurance Reviews - This action accesses the Insurance Reviews/Contacts Screen.

# **Insurance Reviews/Contacts Screen**

Add Ins. Review - This action will add a new review for the visit. Following are the default review types.

- Pre-certification Review (if it is a scheduled admission and no previous review)
- Urgent Admission review (if it is not a scheduled admission and no previous review)
- Continued Stay Review (for follow-up reviews)

Delete Ins. Review - This action allows an insurance review to be deleted. If a review is automatically created, but the visit does not require reviews and follow-up with the insurance company, it can be deleted. Use care in exercising this action. It can be as important to document that no review is required as it is to document the required reviews.

View/Edit Ins. Review - This action allows access to the Expanded Insurance Reviews Screen.

Appeals Edit - This action allows you to jump to the Appeals and Denials Screen. For details see the Appeals and Denials option. Only denials and penalties may be appealed. This action is not available on the Claims Tracking for Hospital Reviews option.

#### **Expanded Insurance Reviews**

Appeal Address - This action allows you to edit the appeals address information for the insurance company.

Contact Info - This action allows you to enter/edit the review date, person contacted, method of contact, phone and reference numbers.

Ins. Co. Update - This action allows you to view/edit the billing, pre-certification, verification, claims, appeals, and inquiry phone numbers for the insurance company.

Action Info - This action allows you to view/edit information pertaining to action taken on a review such as type of contact, care authorization from and to dates, authorization number, and review date and status.

View Pat. Ins. - This action takes you to the Patient Insurance Screens. Please refer to the Patient Insurance Menu documentation.

#### **Hospital Reviews Screen**

Add Next Hosp. Review - This action will add the next review and automatically set it to either an admission review or continued stay review. The day for review and review date are automatically computed but can be edited. The category of severity of illness and intensity of service that was met can be entered; or if not met, the reason it wasn't met.

Delete Review - This action allows a hospital review to be deleted. If a review is automatically created, but the visit does not require reviews and follow-up with the insurance company, it can be deleted. Use care in exercising this action. It can be as important to document that no review is required as it is to document the required reviews.

View/Edit Review - This action allows access to the Expanded Hospital Reviews Screen.

# **Expanded Hospital Reviews Screen**

Review Information - This action allows you to enter/edit the type of review (admission or continued stay), review date, and the specialty and methodology for the review. There should be only one admission review for an admission. Normally, reviews are done for UR purposes on days 3, 6, 9, 14, 21, 28, and every 7 days thereafter. (Usually, the INTERQUAL method is used as the methodology for UR required review. Insurance carriers may require other review methodologies.)

Criteria Update - This action allows you to enter or edit data regarding criteria met/not met for an acute admission within 24 hours, such as the review date and methodology; severity of illness and intensity of service; and whether additional reviews are required

# Single Patient Admission Sheet

This option allows you to print an admission sheet for a single visit (either the current admission or a selected admission). The admission sheet serves as a temporary cover sheet in the inpatient chart where reviewers and coders can make notes about the visit in summary form. If the facility chooses to have physicians sign the admission sheet, it can then be used as documentation to prepare inpatient bills prior to the signing of the discharge summary.

# Insurance Review Edit

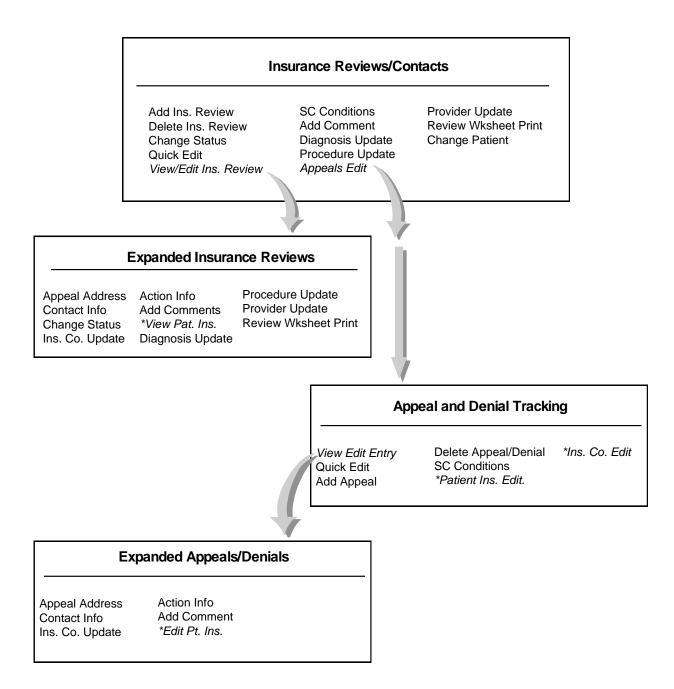
This option uses a series of screens to allow you to enter and edit MCCR/UR related contacts associated with a claims tracking entry.

An initial review is automatically created upon admission for all insured patients. If UR is not required for the patient, the review can be deleted, inactivated, or left in an Entered status. If reviews are performed, and contact with the insurance company is made, the following information can be documented through this option.

- Contact with the insurance company
- Action taken by the insurance company
- Relevant clinical information
- The need for further reviews

Once a review or entry is complete, its status should be updated to COMPLETE in order to be used in reporting. If further reviews are required, the NEXT REVIEW DATE should contain the date the next review is required. It will then appear in the Pending Reviews option or the Pending Reviews List.

The following chart shows the Claims Tracking Screens accessed through this option and the actions available on each screen. Actions may not be shown in the order in which they actually appear on the screens.



\*These actions bring you to the Patient Insurance Screens. Please refer to the Patient Insurance Menu section of this manual for documentation of these screens.

#### About the Screens...

In the top left corner of each screen is the screen title. A plus sign (+) at the bottom left of the screen indicates there are additional screens. Left or right arrows (<<< >>>) may be displayed to indicate there is additional information to the left or right on the screen. Available actions are displayed below the screen. Two question marks entered at any "Select Action" prompt displays all available actions for that screen. For more information on the use of the screens, please refer to the appendix at the end of this manual.

You may quit from any screen, which will bring you back one level or screen, or you may exit (this exits the option entirely and returns you to the menu).

## **Common Actions**

The following actions are common to more than one screen accessed through this option. They are listed here to avoid duplication of documentation.

Quick Edit - This action allows you to edit most of the fields in Claims Tracking, specify if there should be insurance or hospital reviews, add billing information, and assign the visit to a reviewer.

SC Conditions - This action allows a quick look at the patient's eligibility, SC status, service-connected conditions, and percent of service connection for service-connected veterans.

Diagnosis Update - This action allows input of ICD-9 diagnoses for the patient. Whether diagnoses are input on this screen or another screen, they are available across the Claims Tracking module. You may enter an admitting diagnosis, primary (DXLS) diagnosis, secondary diagnosis, and the onset of the diagnosis for this admission. For outpatient visits, this information is stored with the outpatient encounter information.

Procedure Update - This action allows the input of ICD-9 procedures for the patient. You may input the procedure and the date. This is a separate procedure entry from the PTF module and is optional for use.

Provider Update - This action allows you to input the admitting physician, attending physician, and care provider separate from the MAS information. The purpose is to provide a location to document the attending physician and to provide an alternate place to document actual physicians if the administrative record indicates teams or vice versa.

Change Status - This action allows you to quickly change the status of a review. Only completed reviews are used in the report preparation and by the MCCR NDB roll-up or the QM roll-up (which is tentatively scheduled for release in June, 1994).

Reviews have a status of ENTERED when automatically added. A status of PENDING may be used for those you are still working on or when one person does the data entry and another needs to review it.

Add Comment - This action allows you to edit the word processing (comments) field in Hospital or Insurance Reviews without having to edit other fields.

Review Worksheet Print - This action prints a worksheet for use on the wards for writing notes prior to calling the insurance company and entering the review. Basic information about the patient and the visit is included. Please note that the format is slightly different for 80 and 132 column outputs.

Following is a list of the screens, the actions they provide, and a brief description of each action.

#### **Insurance Reviews/Contacts**

Add Ins. Review - This action will add a new review for the visit. Following are the default review types.

- Pre-certification Review (if it is a scheduled admission and no previous review)
- Urgent Admission review (if it is not a scheduled admission and no previous review)
- Continued Stay Review (for follow-up reviews)

Delete Ins. Review - This action allows an insurance review to be deleted. If a review is automatically created, but the visit does not require reviews and follow-up with the insurance company, it can be deleted. Use care in exercising this action. It may be just as important to document that no review is required as it is to document the required reviews.

View/Edit Ins. Review - This action allows access to the Expanded Insurance Reviews Screen.

Appeals Edit - This action allows you to jump to the Appeals and Denials Screen to add/edit appeals. Only reviews where the action is either a denial or a penalty can be appealed. The denials and penalties can be edited on either the appeals screen or the insurance reviews screen. Appeals can only be edited on the appeals screen.

Change Patient - This action allows you to change to another patient without going back to the beginning of the option.

# **Expanded Insurance Reviews**

Appeal Address - This action allows you to edit the appeals address information for the insurance company.

Contact Info - This action allows you to enter/edit the review date, person contacted, method of contact, phone and reference numbers.

<u>Ins. Co. Update</u> - This action allows you to view/edit the billing, pre-certification, verification, claims, appeals, and inquiry phone numbers for the insurance company.

<u>Action Info</u> - This action allows you to view/edit information pertaining to action taken on a review such as type of contact, care authorization from and to dates, authorization number, and review date and status.

View Pat. Ins. - This action takes you to the Patient Insurance Screens. Please refer to the Patient Insurance Menu documentation.

# **Appeal and Denial Tracking Screen**

View/Edit Entry - This action allows you to jump to the Expanded Appeal/Denial Screen where you can view much of the data for one visit and perform related actions.

<u>Add Appeal</u> - This action allows adding an appeal to a denial or penalty. The first appeal will be an initial appeal. All other appeals will be subsequent appeals. You may enter an administrative or clinical appeal. There is no limit to the number of appeals that may be entered.

Delete Appeal/Denial - This action allows deletion of appeals and denials. This was designed for use in cases of erroneous entry.

Patient Ins. Edit - This action allows editing of fields in the Insurance Company file (#36) that pertain to appeals address and phone numbers.

Ins. Co. Edit - This action allows you to edit patient policy information.

With the exception of the Edit Pt. Ins. action, all other actions available on this screen are also available on the Expanded Insurance Reviews Screen documented on the previous page.

Edit Pt. Ins. - This action brings you to the Patient Insurance Screen. Please refer to the Patient Insurance Menu section of this manual for documentation.

#### Sample Screens

Dan	ipie Bei een								
Ins	urance Re	eviews/Contact	ts	Feb 04, 1994 10:37:	09	Pa	ige:	1 of	1
Ins	urance Re	eview Entries	for:	IBpatient, one 11	111	ROI: OBI	AINED		
			for:	INPATIENT ADMISSION	on	01/13/94 9	:30 am		
	Date	Ins. Co.		Type Contact		Action	Auth.	No.	Days
1	01/14/94	A ABC INS		URG ADM					
	Se	ervice Connect	ted:	20% Previous Spec.	Bil	ls: OWC			>>>
AI	Add Ins.	. Review	SC	SC Conditions	P	V Provide	er Updat	е	
DI		Ins. Review		Appeals Edit			Wksheet		ıt
CS				Add Comment					
QE				Diagnosis Update		X Exit			
×				Procedure Update	-				

Ins	urance	Reviews/	Contact	s	Feb 07	, 1994 1	15:45:0	)7	Pá	age:	1 of	1
Ins	urance	Review E	Intries		-				ROI: OB			
				for:		ENT ADMI						
	Date		. Co.		Т	ype Cont	tact	A	ction	Auth.	No.	Days
1	01/14/	'94 ABC	: INS		U	rg adm		A	PPROVED	888893	354A	5
		Service	Connect	ed:	20% P	revious	Spec.	Bills	: OWC			>>>
AI	Add Ir	ns. Revie	W	SC	SC Con	ditions		PV	Provide	er Updat	ce	
DI	Delete	e Ins. Re	view	AE	Appeal	s Edit		RW	Review	Wksheet	: Prir	nt
CS	Change	e Status		AC	Add Co	mment		CP	Change	Patient	ī.	
QE	Quick	Edit		DU	Diagno	sis Upda	ate	ΕX	Exit			
VE	View/E	Edit Ins.	Review	v PU	Proced	ure Upda	ate					

Insu	urance	Reviews/0	Contact	CS	Feb	07, 1	994 1	5 <b>:</b> 53 <b>:</b> 2	12		Pa	age:	-	l of	1
Insu	urance	Review En	ntries	for:	IBpa	atient	, one	11	111	RO	I: OB	<b>FAINE</b>	D		
				for:	INPA	ATIENI	ADMI:	SSION	on	01/1	3/94	9:30 8	am		
	Date	Ins	. Co.			Туре	e Conta	act		Act	ion	Autl	h. 1	Jo.	Days
1	01/16,	/94 ABC	INS			CONT	C. STA	Y		DEN	IAL				3
2	01/14,	/94 ABC	INS			URG	ADM			APP	ROVED	888	8935	54A	5
										_					
		Service (						-					1 .		>>>
AI		ns. Review									rovid	-			
DI		e Ins. Rev									eview			Prir	nt
CS	Change	e Status		AC	Add	Comme	ent		C	P C	hange	Pati	ent		
QE	Quick	Edit		DU	Diag	ynosis	s Upda <sup>.</sup>	te	E	X E	xit				
VE	View/I	Edit Ins.	Review	v PU	Prod	cedure	e Upda <sup>.</sup>	te							

Expanded Insurance Reviews	s Feb 07, 1994	15:54:38 Page: 1 of 2
Expanded Insurance Review	s for: IBpatient,o	ne 1111 ROI: OBTAINED
	for: INPATIENT A	DMISSION on 01/13/94 9:30 am
Contact Information		Action Information
Contact Date: 01/16/	94	Type Contact: CONTINUED STAY REVI
Person Contacted: SPOUSE		Action: DENIAL
Contact Method: PHONE		Denied From: 01/17/94
Call Ref. Number: 888885	G	Denied To: 01/20/94
	5	
Review Date:		Denial Reasons: NOT MEDICALLY NECES
		Denial Reasons: TREATMENT PROVIDED
	Insurance Policy	Information
Ins. Co. Name: ABC IN	S	Subscriber Name: IBpatient,one
Group Number: 444633	3	Subscriber ID: 000111111
Whose Insurance: VETERA	N	Effective Date: 01/01/88
Pre-Cert Phone: 555-432	2-4312	Expiration Date:
		1
+ Enter ?? for mo:	re actions	
AA Appeal Address		PU Procedure Update
CI Contact Info		PV Provider Update
CS Change Status	VP View Pat. Ins	. RW Review Wksheet Print
IU Ins. Co. Update		
paa.oo	nooopo	

Exp	anded Insurance Review	٧S	Feb 07, 1994	15:54	:38		Page:	2 03	f 2
Exp	anded Insurance Review	vs fo	r: IBpatient, o	ne	1111	RO	I: OBTAINE	ED	
		fo	r: INPATIENT A	DMISS	ION on	01/1	3/94 9:30	am	
A	ppeal Address Informa <sup>.</sup>	tion		U	ser Info	orma	tion		
	Ins. Co. Name: ABC IN	5		]	Entered	By:	ALAN		
A	lternate Name: ABC IN	5		]	Entered	On:	01/14/94	3:01	pm
	Street line 1: 122 MA	IN ST	REET	Last	Edited	By:	ALAN		
	Street line 2: APPEAL	S OFF	ICE	Last	Edited	On:	01/14/94	3:04	pm
	Street line 3: BOX 13	SUIT	E 305						
C	ity/State/Zip: TROY, 1	NY 1	2180						
C	omments								
	Per June, policy does	not	cover provided	care	. File	adm	inistrativ	ve	
	Appeal if not convince	ed.							
S	ervice Connected Cond	ition	s:						
Se	rvice Connected: 20%								
	Enter ?? for mo	ore a	ctions						
AA	Appeal Address	AI	Action Info		PU	Pro	cedure Upo	date	
CI	Contact Info	AC	Add Comments		PV	Pro	vider Upda	ate	
CS	Change Status	VP	View Pat. Ins	•	RW	Rev	iew Wkshee	et Pr	int
IU	Ins. Co. Update	DU	Diagnosis Upd	ate	ΕX	Exi	t		

					eb 07, 1994					2
Exp	anded	Insurance	Reviews	for:	IBpatient	, one	1111	ROI: OBTAIN	ED	
				for:	INPATIENT	ADMISSI	ON on	01/13/94 9:30	am	
C	ontact	Informat:	ion			Action	Infor	mation		
	Cont	act Date:	01/16/94	1		Tvpe	Conta	ct: CONTINUED	STAY F	REVI
Pe		contacted:						DENIAL		
		t Method:				-		om: 01/17/94		
		. Number:						To: 01/20/94		
cu		iew Date:	0000000					ons: NOT MEDIC.	ATTV NE	- CFS
	I/E V	iew Date.						ons: TREATMENT		
						Denial	Reaso	MS: IREAIMENI	PROVIL	PED
				-	<b>D</b> .1/	<b>-</b>				
				Insu	rance Polio	-				
	Ins.	Co. Name:	ABC INS					Name: IBpatie	•	
	Grou	p Number:	4446333			Sub	scribe	er ID: 0001111	11	
W	hose I	nsurance:	VETERAN			Effe	ctive	Date: 01/01/8	8	
	Pre-Ce	rt Phone:	555-555-	-4312		Expir	ation	Date:		
						-				
+		Enter ??	for more	act	ions					
AA	Appea	1 Address	I	AI A	ction Info		PU	Procedure Up	date	
CI					dd Comment:		PV	Provider Upd		
CS					iew Pat. In					nt.
IU	-	Co. Update			iagnosis U					
- 0		ee. spaae			100010 0]					

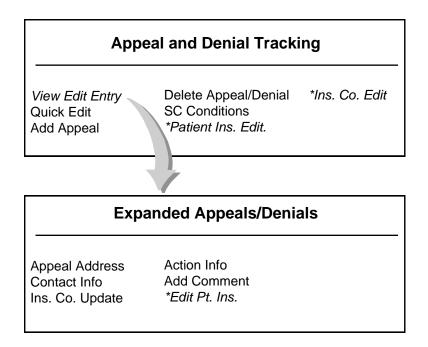
Ins	urance Rev	iews/Contact	s	Feb 07, 1994 15:53:	12	Pa	age:	1 of	1
Ins	urance Rev	iew Entries	for:	IBpatient, one 11	111	ROI: OB7	TAINED		
			for:	INPATIENT ADMISSION	on 01	/13/94 9	9:30 am		
	Date	Ins. Co.		Type Contact	A	ction	Auth.	No.	Days
1	01/16/94	ABC INS		CONT. STAY	D	ENIAL			3
2	01/14/94	ABC INS		URG ADM	A	PPROVED	888893	54A	5
	Ser	vice Connect	ed:	20% Previous Spec.	Bills	: OWC			>>>
AI		Review		SC Conditions			er Updat	е	
DI		s. Review		Appeals Edit			Wksheet		nt
CS				Add Comment			Patient		
QE	2			Diagnosis Update		2			
VE VE		Ins. Review		Procedure Update					

# Appeal/Denial Edit

This option allows you to enter, edit, and track the appeals for either a patient or an insurance company. You can speed processing by using the following syntax: 2.<entry name> (i.e., 2.John) to enter a patient name or 36.<entry name> (i.e., 36.GHI) to select an insurance company. If you simply enter a name, the system searches both files for the name you have entered.

This option uses a series of screens to display denials and penalties with all associated appeals. It is very similar to the Insurance Review option; however, if an appeal is approved or partially approved, the amount won on appeal is tracked.

The following chart shows the Claims Tracking Screens accessed through this option and the actions available on each screen. Actions may not be shown in the order in which they actually appear on the screens.



\*These actions bring you to the Patient Insurance Screens. Please refer to the Patient Insurance Menu section of this manual for documentation of these screens.

#### About the Screens...

In the top left corner of each screen is the screen title. A plus sign (+) at the bottom left of the screen indicates there are additional screens. Left or right arrows (<<< >>>) may be displayed to indicate there is additional information to the left or right on the screen. Available actions are displayed below the screen. Two question marks entered at any "Select Action" prompt displays all available actions for that screen. For more information on the use of the screens, please refer to the appendix at the end of this manual.

You may quit from any screen, which will bring you back one level or screen, or you may exit (this exits the option entirely and returns you to the menu).

Following is a list of the screens accessed through this option, the actions they provide, and a brief description of each action.

## **Appeal and Denial Tracking Screen**

View/Edit Entry - This action allows you to jump to the Expanded Appeal/Denial Screen where you can view much of the data for one visit and perform related actions.

Quick Edit - This action allows you to edit nearly all of the fields in the appeal or denial, add comments, maintain its status, and assign follow-up dates.

Add Appeal - This action allows adding an appeal to a denial or penalty. The first appeal will be an initial appeal. All other appeals will be subsequent appeals. You may enter an administrative or clinical appeal. There is no limit to the number of appeals that may be entered.

Delete Appeal/Denial - This action allows deletion of appeals and denials. This was designed to be used in cases of erroneous entry.

SC Conditions - This action allows a quick look at the patient's eligibility, SC status, service-connected conditions, and percent of service connection for service-connected veterans.

Ins. Co. Edit - This action allows editing of fields in the Insurance Company file (#36) that pertain to appeals address and phone numbers.

Patient Ins. Edit - This action allows you to edit patient policy information.

#### **Expanded Appeals/Denials Screen**

Appeal Address - This action allows you to edit the name and address for a selected appeal.

Contact Info - This action allows you to enter/edit the review date, person contacted, method of contact, phone and reference numbers.

Ins. Co. Update - This action allows you to view/edit the billing, pre-certification, verification, claims, appeals, and inquiry phone numbers for the insurance company.

Action Info - This action allows you to view/edit information pertaining to action taken on a review such as type of contact, care authorization from and to dates, authorization number, and review date and status.

Add Comment - This action allows you to edit the word processing (comments) field in Hospital or Insurance Reviews without having to edit other fields.

Edit Pt. Ins. - This action brings you to the Patient Insurance Screen. Please refer to the Patient Insurance Menu section of this manual for documentation.

#### Sample Screens

	eal and Denial			09:59:09		Page:	1 of	1
Den	ials and Appea	ls for: IBpa	tient,one	1111				
	Ins. Co.	Group	Date	Action	Visit	Visit	Date	
1	ABC INS	4446333	01/16/94	DENIAL	ADMIT	01/13,	/94 9:30	а
	Service	Connected:	20% Previous	S Spec. Bil	ls: OWC		>>	>>
VE			Delete Appeal			Co. Edit		
QE			SC Conditions		EX Exit			
AA	Add Appeal	PI	Patient Ins.	Edit.				

	eal and Denial				Pa	ige: 1	of	1
Den	ials and Appeal	s for: IBpa	tient, one	1111				
	Ins. Co.	Group	Date	Action	Visit	Visit D	ate	
1	ABC INS	4446333	01/16/94		ADMIT	01/13/9		
2	ABC INS	4446333	01/17/94	1st Appeal	ADMIT	01/13/9	4 9:30 8	a
	Contriao	Connected.	20% Previous	Spog Pill			>>>	
<u>л т</u>				•		n Indata		
AI	Add Ins. Revie		SC Conditions			er Update		
DI	Delete Ins. Re		Appeals Edit			Wksheet	Print	
CS	Change Status	AC	Add Comment	CP	Change	Patient		
QE	Quick Edit	DU	Diagnosis Upo	late EX	Exit			
VE	View/Edit Ins.	Review PU	Procedure Upo	late				

# Inquire to Claims Tracking

This option will display or print stored information about a single visit. You are prompted to select a patient and the Claims Tracking entry you wish to view/print. Visit, billing, and insurance information is provided, as well as all reviews performed. This output is less detailed than the Claims Tracking Summary for Billing option, and does not contain the word processing fields from the reviews.

Claim Tracking In IBpatient, one INPATIENT ADMISSI	1 1	Page 1 Jan 14, 1994@15:55:54 000-11-1111 DOB: Jan 01, 1940 994@09:30:35
Visit Informatio	 on	
Visit Type: 1	INPATIENT ADMISSI	ION Visit Billable: YES
Admission Date: 3		
	11-B MEDICINE XRE	
Specialty: N		Special Consent: ROI OBTAINED
Discharge Date:	-	Special Billing: FEDERAL OWCP
Billing Informa	ation	
Initial Bill:		Estimated Recv (Pri): \$
Bill Status:		Estimated Recv (Sec): \$
Total Charges: S	\$0	Estimated Recv (ter): \$
Amount Paid: S	\$0	Means Test Charges: \$
Claim Tracking In	nquiry	Page 2 Jan 14, 1994@15:55:54
IBpatient, one		000-11-1111 DOB: Jan 01, 1940
INPATIENT ADMISS	ION on Jan 13, 19	994@09:30:35

Insurance Review Information Type Review: INITIAL APPEAL Appeal Type: ADMINISTRATIVE Case Status: OPEN No Days Pending: 3 Final Outcome:	Review Date: Insurance Co.: Person Contacted: Contact Method: Call Ref. Number: Status: Last Edited By:	ABC Mary
Type Review: CONTINUED STAY REVIEW Action: DENIAL Denied From: 01/17/94 Denied To: 01/20/94 Denial Reasons: NOT MEDICALLY NECESSAR Denial Reasons: TREATMENT PROVIDED NOT	Insurance Co.: Person Contacted: Contact Method: Call Ref. Number:	ABC SPOUSE PHONE 88888SS COMPLETE

Claim Tracking Inquiry IBpatient,one 000-1 INPATIENT ADMISSION on Jan 13, 1994@09:	Page 3 Jan 14, 1994@15:55:54 1-1111 DOB: Jan 01, 1940 30:35
	Insurance Co.: ABC Person Contacted: Mary Contact Method: VOICE MAIL
Hospital Review Information Review Date: 01/15/94 Review Type: CONTINUED STAY REVIEW Specialty: MEDICINE Methodology: INTERQUAL Status: ENTERED Last Edited By: ALAN	Day of Review: 3 Severity of Ill: Generic Intensity of Svc: Generic Non-Acute Reason:

# Supervisors Menu (Claims Tracking)

## Manually Add Opt. Encounters to Claims Tracking

Outpatient encounters that have been checked out through the Scheduling module are normally added during the IB nightly background job. Only primary outpatient encounters that have been checked out will be added in the first twenty days after the date of the encounter. This option allows you to search for outpatient encounters that were not checked out within twenty days and automatically add them to Claims Tracking. If you choose to run the automated bill preparation portion of IB V. 2.0, you should periodically run this report to insure that all outpatient care is billed. This option is automatically queued and a mail message is sent upon completion.

You may queue this option into the future; however, only outpatient encounters checked out at least one day prior to the actual running will be added automatically. A message indicating any change will be added to the completion mail message.

#### Sample Mail Message

Select MESSAGE Action: IGNORE (in IN basket)//  $\!\!$ 

## **Claims Tracking Parameter Edit**

This option allows you to edit MCCR site parameters that affect the Claims Tracking module.

Following is a list of each parameter with a brief description.

#### **INSURANCE EXTENDED HELP**

Should the extended help display always be on in the Insurance Management options.

ON - if you always want it to display automatically OFF - if you do not want to see it

It is recommended that the extended help be turned on initially after V. 2 is installed. As users become more familiar with the new functionality, the parameter can be turned off.

## CLAIMS TRACKING START DATE

If you choose to run the Claims Tracking module and populate the files with past episodes of care, (If the year is omitted, the computer uses the CURRENT YEAR.) this is the earliest visit date that the Claims Tracking software will add visits. (Earlier visit dates may be added manually.)

#### INPATIENT CLAIMS TRACKING

This field determines what inpatients will automatically be added to the Claims Tracking module. It is recommended that it is set to INSURED AND UR ONLY.

OFF - no new patients will be added

INSURED AND UR ONLY - only the insured patients and random sample patients will be added ALL PATIENTS -a record of all admissions will be created

If a patient is not insured, each record will be so annotated automatically on creation and no follow-up will be required. The advantage of tracking all patients is that you can determine the percentage of billable cases and make necessary adjustments if the patients are later found to have insurance. The disadvantage is that additional capacity is used.

# OUTPATIENT CLAIMS TRACKING

This field determines whether outpatient visit dates will automatically be entered into the Claims Tracking module.

OFF - no entries will be entered INSURED ONLY - only outpatient encounters for insured patients will be added ALL PATIENTS - an entry for all outpatient encounters will be added

## PRESCRIPTION CLAIMS TRACKING

This field determines whether prescriptions will automatically be entered into the Claims Tracking module.

If a prescription or refill does not appear to be billable, that is it may be for SC care, or there is a visit date associated with that prescription or refill, this will be so noted in the reason not billable.

It is recommended that this field is set to INSURED ONLY.

OFF - no prescriptions or refills will be entered INSURED ONLY - only prescriptions and refills will be added if the patient is insured ALL PATIENTS - an entry for all prescriptions will be entered

## **PROSTHETICS CLAIMS TRACKING**

This field will be used to determine if prosthetics should be tracked in the Claims Tracking module.

OFF - no prosthetic items should be tracked INSURED ONLY - only prosthetic items for patients with insurance will be tracked

ALL PATIENTS - prosthetic items for all patients will be tracked

## **REPORTS ADD TO CLAIMS TRACKING**

This field determines whether or not you wish to allow the Veterans with Insurance reports to add entries to Claims tracking. Enter YES for admissions and outpatient visits found as billable but not found in claims tracking to be added to claims tracking for billing information purposes only. No review will be set up. This is to allow flagging of these visits as unbillable so that they can be removed from these reports.

Answering 'YES' does not guarantee that the entry will be added. The related parameters about whether Claims Tracking is turned on and the Claims Tracking Start Date will over ride this parameter.

#### **USE ADMISSION SHEETS**

Indicate whether your facility is using Admission Sheets as part of the MCCR/UR functionality. If this parameter is answered YES, users will be asked for the device to print admissions sheets to. The default device will be from the BILL FORM TYPE file.

In the future, it may be possible to print an admission sheet upon admission if this field is set to YES.

## **ADMISSION SHEET HEADER LINE 1**

Enter the text that your facility would like to have printed as the first line of the header on the admission sheet. This is usually the name of your medical center.

## **ADMISSION SHEET HEADER LINE 2**

Enter the text that your facility would like to have printed as the second line of the header on the admission sheet. This is usually the street address of your medical center.

## **ADMISSION SHEET HEADER LINE 3**

Enter the text that your facility would like to have printed as the third line of the header on the admission sheet. This is usually the city, state, and zip code of your medical center.

## **MEDICINE SAMPLE SIZE**

This is the number of required Utilization Reviews that you wish to have done each week for Medicine admissions. The minimum recommended by the QA office is one per week.

## MEDICINE WEEKLY ADMISSIONS

This is the minimum number of admissions that your facility usually averages for Medicine. This is used along with the Medicine Sample Size to compute a random number. Changing this number to a lower value will cause the random sample case to be selected earlier in the week. A higher number provides a more even distribution of cases during the week. If the number exceeds the admissions for the week, the possibility exists that a random sample case may not be generated for this service.

#### SURGERY SAMPLE SIZE

This is the number of required Utilization Reviews that you wish to have done each week for Surgery admissions. The minimum recommended by the QA office is one per week.

#### SURGERY WEEKLY ADMISSIONS

This is the minimum number of admissions that your medical center usually averages for Surgery. This is used along with the Surgery Sample Size to compute a random number. Changing this number to a lower value will cause the random sample case to be selected earlier in the week. A higher number provides a more even distribution of cases during the week. If the number exceeds the admissions for the week, the possibility exists that a random sample case may not be generated for this service.

#### **PSYCH SAMPLE SIZE**

This is the number of required Utilization Reviews that you wish to have done each week for Psychiatry admissions. The minimum recommended by the QA office is one per week.

#### **PSYCH WEEKLY ADMISSIONS**

This is the minimum number of admissions that your medical center usually averages for Psychiatry. This is used along with the Psychiatry Sample Size to compute a random number. Changing this number to a lower value will cause the random sample case to be selected earlier in the week. A higher number provides a more even distribution of cases during the week. If the number exceeds the admissions for the week, the possibility exists that a random sample case may not be generated for this service.

## Manually Add Rx Refills to Claims Tracking

Prescription refills that have been released within ten days of the fill date are automatically added during the IB nightly background job. This option allows you to search for refills that were not released within ten days and automatically add them to Claims Tracking. If you choose to run the automated bill preparation portion of IB V. 2.0, you should run this report periodically to insure that all outpatient care is billed. This option is automatically queued and a mail message is sent upon completion.

You may queue this option into the future; however, only outpatient encounters checked out at least one day prior to the actual running will be added automatically. A message indicating any change will be added to the completion mail message.

#### Sample Mail Message

```
Subj: Rx Refills added to Claims Tracking Complete [#114894] 02 Feb 94 08:52
10 Lines
From: INTEGRATED BILLING PACKAGE in 'IN' basket. Page 1 **NEW**
The process to automatically add Rx Refills has successfully completed.
Start Date: 01/22/94
End Date: 01/29/94
(Selected end date of 02/01/94 automatically changed to 01/29/94.)
Total Rx fills checked: 0
Total NSC Rx fills Added: 0
Total SC Rx fills Added: 0
*The fills added as SC require determination and editing to be billed
Select MESSAGE Action: IGNORE (in IN basket)//
```

# Reports Menu (Claims Tracking)

## UR Activity Report

The UR Activity Report includes the **total** activity during the date range. It provides a detailed listing of the Insurance Reviews, Hospital Reviews, or both for the selected dates; a summary report by admission; and a summary report by specialty. All completed Insurance Reviews are included. For Hospital Reviews, it lists each case reviewed indicating whether it met admission criteria, and the number of days that met/did not meet the criteria for acute care. The detailed report can be sorted by reviewer, specialty, or patient. If sorted by reviewer, it sorts within reviewer by type of review.

These reports could be shared with hospital management and clinical staff to communicate trends in care.

This report is formatted to print at 132 columns.

#### Sample Outputs

Sample Output	5				
	ew Activity Report iews Dated 01/01/94			E	Page 1 Feb 15, 1994@10:17:10
Patient Reviewer		es of are Review Type	Review e Date	Ins. Co.	Action Last
IBpatient, one	000-11-1111 02	2/07/94 URG ADM	02/07/94	ABC INS	APPROVED MARY
IBpatient, two	000-22-2222 12/	/24/93 to PRE-ADM 29/93	01/07/94	CDPHP	APPROVED JOHN
IBpatient, three	000-33-3333 02/01/	/94 to URG ADM )9/94	02/11/94	BLUE SHIELD	APPROVED MARY

UR ACTIVITY SUMMARY	REPORT					
for Insurance Revi	ews					
ALBANY (500)						
From: JAN 1, 1994						
To: FEB 15, 1994						
Date Printed: Feb 15,	1994@10:17:10					
Page: 2						
Total Admissions:	15					
Total Admissions to NHCU:	4					
Total Admissions to Domiciliary:	1					
Total Admissions Requiring Reviews:	0					
Number of Scheduled Adm. Reviewed:	0					
Total Admissions with Insurance:	4					
Total Billable Admissions:	3					
Cases with Pre-Cert and Follow-up:	0					
Cases with Pre-Cert no Follow-up:	0					
Number of Closed Cases:	0					
Number of Billable Closed Cases:	0					
Number of Unbillable Closed Cases:	0					
Number of New Case Still Open:	0					
Number of Previous Cases:	0					
Number of Previous Cases Closed and Billable:	9					

	ious Cases Closed, not Billable: er of Previous Cases still Open:	0 0		
Numbe	er of Outpatient Cases Reviewed:	0		
	Reason Not Billable Report:	Reason	Count	
		NOT INSURED	1	

INSURANCE REVIEW SPECIALTY SUMMARY REPORT For Insurance Reviews Dated 01/01/94 to 02/15/94			Feb 15, 1994@1	0:17:10 Page 3
Specialty	Days Approved	Days Denied	Amount Approved	Amount Denied
GENERAL MEDICINE	0	0	\$0	\$0
MEDICINE	5	10	\$4,135	\$8 <b>,</b> 270
ORTHOPEDIC SURGERY	0	0	\$0	\$0
UROLOGY	0	1	\$0	\$1,164
Unknown	0	0	\$0	\$0
	5	11	\$4,135	\$9,434

UR Hospital Review Activity Report For Hospital Reviews Dated 01/01/94 to 02/15/94						Page 4 Feb 3	15, 1994@10:17:10
Patient	I Pt. ID	Dates of Care	Review Type	Admission Met Criteria	Days Met Criteria	Days Not Met Criteria	Assigned Reviewer
IBpatient, one	000-11-1111	02/07/94	RANDOM	YES	1	0	JOHN
IBpatient, two	000-22-2222	12/23/93	RANDOM	YES	1	0	ED
IBpatient, three	000-33-3333 02,	/01/94 to 02/09/94	COPD	YES	1	0	STEVE
IBpatient, four		2/29/93	LOCAL		1	0	SEAN

UR ACTIVITY SUMMARY REPORT for Hospital Reviews ALBANY (500) From: JAN 1, 1994 To: FEB 15, 1994 Date Printed: Feb 15, 1994@10:17:10 Fage: 5 							
ALBANY (500) From: JAN 1, 1994 To: FEB 15, 1994 Date Printed: Feb 15, 1994@10:17:10 Page: 5  Total Admissions: 15 Total Cases Reviewed: 14 Number of New Case Still Open: 0 Number of Previous Cases: 3 Number of Previous Cases: 12 Total Random Sample Cases: 12 Total Special Condition Cases: 1 COPD: 1 CVD: 0 Total Special Condition Cases: 1 Total Locally Added Cases: 1 Total Locally Added Cases: 1 Total Cases Meeting Criteria on Adm.: 13 Total Cases Not Meeting Crit. on Adm.: 1	UR ACTIVITY SUMMARY	REPORT					
From: JAN 1, 1994 To: FEB 15, 1994 Date Printed: Feb 15, 1994@10:17:10 Page: 5 	-	ews					
To: FEB 15, 1994 Date Printed: Feb 15, 1994@10:17:10 Page: 5 	ALBANY (500)						
To: FEB 15, 1994 Date Printed: Feb 15, 1994@10:17:10 Page: 5 							
Date Printed: Feb 15, 1994@10:17:10 Page: 5 Total Admissions: 15 Total Cases Reviewed: 14 Number of New Case Still Open: 0 Number of Previous Cases: 3 Number of Previous Cases: 12 Total Random Sample Cases: 12 Total Special Condition Cases: 1 COPD: 1 CVD: 0 TURP: 0 Total Locally Added Cases: 1 Total Cases Meeting Criteria on Adm.: 13 Total Cases Not Meeting Crit. on Adm.: 14							
Page: 5         Total Admissions:       15         Total Cases Reviewed:       14         Number of New Case Still Open:       0         Number of Previous Cases:       3         Number of Previous Cases:       12         Total Random Sample Cases:       12         Total Special Condition Cases:       1         COPD:       1         CVD:       0         TURP:       0         Total Locally Added Cases:       1         Total Cases Meeting Criteria on Adm.:       13         Total Cases Not Meeting Crit. on Adm.:       1         Total Days Reviewed:       20         Total Days Meeting Criteria:       14	TO: FEB 15, 1994						
Page: 5         Total Admissions:       15         Total Cases Reviewed:       14         Number of New Case Still Open:       0         Number of Previous Cases:       3         Number of Previous Cases:       3         Number of Previous Cases:       12         Total Random Sample Cases:       12         Total Special Condition Cases:       1         COPD:       1         CVD:       0         TURP:       0         Total Locally Added Cases:       1         Total Cases Meeting Criteria on Adm.:       13         Total Cases Not Meeting Crit. on Adm.:       1         Total Days Reviewed:       20         Total Days Meeting Criteria:       14	Date Printed. Feb 15	1994@10.17.10					
Total Admissions: 15 Total Cases Reviewed: 14 Number of New Case Still Open: 0 Number of Previous Cases: 3 Number of Previous Cases still Open: 0 Total Random Sample Cases: 12 Total Special Condition Cases: 1 COPD: 1 CVD: 0 TURP: 0 Total Locally Added Cases: 1 Total Cases Meeting Criteria on Adm.: 13 Total Cases Not Meeting Crit. on Adm.: 1 Total Days Reviewed: 20 Total Days Meeting Criteria: 14		1991010.17.10					
Total Cases Reviewed: 14 Number of New Case Still Open: 0 Number of Previous Cases: 3 Number of Previous Cases still Open: 0 Total Random Sample Cases: 12 Total Special Condition Cases: 1 COPD: 1 CVD: 0 TURP: 0 Total Locally Added Cases: 1 Total Cases Meeting Criteria on Adm.: 13 Total Cases Not Meeting Crit. on Adm.: 1 Total Days Reviewed: 20 Total Days Meeting Criteria: 14							
Total Cases Reviewed: 14 Number of New Case Still Open: 0 Number of Previous Cases: 3 Number of Previous Cases still Open: 0 Total Random Sample Cases: 12 Total Special Condition Cases: 1 COPD: 1 CVD: 0 TURP: 0 Total Locally Added Cases: 1 Total Cases Meeting Criteria on Adm.: 13 Total Cases Not Meeting Crit. on Adm.: 1 Total Days Reviewed: 20 Total Days Meeting Criteria: 14							
Total Cases Reviewed: 14 Number of New Case Still Open: 0 Number of Previous Cases: 3 Number of Previous Cases still Open: 0 Total Random Sample Cases: 12 Total Special Condition Cases: 1 COPD: 1 CVD: 0 TURP: 0 Total Locally Added Cases: 1 Total Cases Meeting Criteria on Adm.: 13 Total Cases Not Meeting Crit. on Adm.: 1 Total Days Reviewed: 20 Total Days Meeting Criteria: 14							
Number of New Case Still Open: 0 Number of Previous Cases: 3 Number of Previous Cases still Open: 0 Total Random Sample Cases: 12 Total Special Condition Cases: 1 COPD: 1 CVD: 0 TURP: 0 Total Locally Added Cases: 1 Total Cases Meeting Criteria on Adm.: 13 Total Cases Not Meeting Crit. on Adm.: 1 Total Days Reviewed: 20 Total Days Meeting Criteria: 14	Total Admissions:	15					
Number of New Case Still Open: 0 Number of Previous Cases: 3 Number of Previous Cases still Open: 0 Total Random Sample Cases: 12 Total Special Condition Cases: 1 COPD: 1 CVD: 0 TURP: 0 Total Locally Added Cases: 1 Total Cases Meeting Criteria on Adm.: 13 Total Cases Not Meeting Crit. on Adm.: 1 Total Days Reviewed: 20 Total Days Meeting Criteria: 14	Total Cases Reviewed.	14					
Number of Previous Cases: 3 Number of Previous Cases still Open: 0 Total Random Sample Cases: 12 Total Special Condition Cases: 1 COPD: 1 CVD: 0 TURP: 0 Total Locally Added Cases: 1 Total Cases Meeting Criteria on Adm.: 13 Total Cases Not Meeting Crit. on Adm.: 1 Total Days Reviewed: 20 Total Days Meeting Criteria: 14							
Total Random Sample Cases: 12 Total Special Condition Cases: 1 COPD: 1 CVD: 0 TURP: 0 Total Locally Added Cases: 1 Total Cases Meeting Criteria on Adm.: 13 Total Cases Not Meeting Crit. on Adm.: 1 Total Days Reviewed: 20 Total Days Meeting Criteria: 14		3					
Total Random Sample Cases: 12 Total Special Condition Cases: 1 COPD: 1 CVD: 0 TURP: 0 Total Locally Added Cases: 1 Total Cases Meeting Criteria on Adm.: 13 Total Cases Not Meeting Crit. on Adm.: 1 Total Days Reviewed: 20 Total Days Meeting Criteria: 14		0					
Total Special Condition Cases: 1 COPD: 1 CVD: 0 TURP: 0 Total Locally Added Cases: 1 Total Cases Meeting Criteria on Adm.: 13 Total Cases Not Meeting Crit. on Adm.: 1 Total Days Reviewed: 20 Total Days Meeting Criteria: 14	-						
COPD: 1 CVD: 0 TURP: 0 Total Locally Added Cases: 1 Total Cases Meeting Criteria on Adm.: 13 Total Cases Not Meeting Crit. on Adm.: 1 Total Days Reviewed: 20 Total Days Meeting Criteria: 14	Total Random Sample Cases:	12					
TURP:       0         Total Locally Added Cases:       1         Total Cases Meeting Criteria on Adm.:       13         Total Cases Not Meeting Crit. on Adm.:       1         Total Days Reviewed:       20         Total Days Meeting Criteria:       14	Total Special Condition Cases:	1					
TURP:       0         Total Locally Added Cases:       1         Total Cases Meeting Criteria on Adm.:       13         Total Cases Not Meeting Crit. on Adm.:       1         Total Days Reviewed:       20         Total Days Meeting Criteria:       14		1					
Total Cases Meeting Criteria on Adm.: 13 Total Cases Not Meeting Crit. on Adm.: 1 Total Days Reviewed: 20 Total Days Meeting Criteria: 14	CVD:	0					
Total Cases Meeting Criteria on Adm.: 13 Total Cases Not Meeting Crit. on Adm.: 1 Total Days Reviewed: 20 Total Days Meeting Criteria: 14		0					
Total Cases Not Meeting Crit. on Adm.: 1 Total Days Reviewed: 20 Total Days Meeting Criteria: 14	Total Locally Added Cases:	1					
Total Cases Not Meeting Crit. on Adm.: 1 Total Days Reviewed: 20 Total Days Meeting Criteria: 14	Total Cases Meeting Criteria on 1dm .	13					
Total Days Reviewed:20Total Days Meeting Criteria:14	5						
Total Days Meeting Criteria: 14	Total cases not meeting efft. On Adm	÷					
	Total Days Reviewed:	20					
Total Days Not Meeting Criteria: 6	Total Days Meeting Criteria:	14					
	Total Days Not Meeting Criteria:	6					

HOSPITAL REVIEW SPEC	IALTY SUMMARY REP	Feb 15, 1994@10	):17:10 Page 6	
For Hospital Reviews Specialty	Dated 01/01/94 t Admissions Met Criteria	Admissions	Days Met Criteria	Days Not Met Crit.
GENERAL MEDICINE	5	0	0	5
MEDICINE	1	0	2	1
NEUROLOGY	0	0	1	0
ORTHOPEDIC SURGERY	3	0	0	3
PSYCHIATRY	1	0	0	1
SURGERY	2	0	1	2
UROLOGY	1	1	2	1
	13	1	6	14

## Days Denied Report

This report can print a summary or detailed listing of denials. It can be sorted by patient, attending physician, or bed service (i.e., surgery, psychiatry, medicine). The summary report shows the number of denials, the total days denied, the dollar amount of the denials, and the days won on appeal by service.

This report is formatted to print at 132 columns.

#### Sample Output

MCCR/UR DENIED DAY	IS Report for Re	views Dated D	ec 12, 1993 to	o Feb 10, 1994	Page 1 Feb	10, 1994@14:5	55:10
Patient	Pt. ID	Dates of Care	Attending	Dates Denied	Denial Reason	Appealed	Days Approved on Appeal
IBpatient, one	000-11-1111	01/13/94	12114	01/21/94 to 01/31/94 (11)	TREATMENT PROVIDED NOT	CO YES	0
IBpatient, two	000-22-2222	01/13/94	1	01/14/94 to 01/14/94 (1)	NOT MEDICALLY NECESSAR	MO NO	0
				12			
MCCR/UR DENIED DAY	/S Summary Repor	t for Reviews	Dated Dec 12,	, 1993 to Feb	10, 1994 Page 2	Feb 10, 1994	1014:55:10
Service		Number Denials	Days Denied	Amount Denied	Days won on Appeal	Maximum Billing Ra	ite
MEDICINE SURGERY		1 1	11 1	\$9,097 \$1,164	0 0	\$827 \$1,164	
			12				

# Inquire to Claims Tracking

This option will display or print stored information about a single visit. You are prompted to select a patient and the Claims Tracking entry you wish to view/print. Visit, billing, and insurance information is provided, as well as all reviews performed. This output is less detailed than the Claims Tracking Summary for Billing option, and does not contain the word processing fields from the reviews.

#### Sample Output

Claim Tracking 1	Inquiry		Page 1	Jan 14	, 1994015:5	5:54
IBpatient, one		000-11-1111		DOB:	Jan 01, 1940	C
INPATIENT ADMISS	SION on Jan 13, 1	L994@09:30:35				
Visit Informati	lon					
Visit Type:	INPATIENT ADMISS	SION V	isit Bill	lable:	YES	
Admission Date:	JAN 13,1994009:3	30:35 S	econd Op:	inion: 1	NOT REQUIRED	C
Ward:	11-B MEDICINE XF	ref A	uto Bill	Date:		
Specialty:	MEDICINE	Sp	ecial Con	nsent: 1	ROI OBTAINE	D
Discharge Date:		Sp	ecial Bil	lling:	FEDERAL OWC	2
Billing Inform	nation					
Initial Bill:		Estimat	ed Recv	(Pri):	\$	
Bill Status:		Estimat	ed Recv	(Sec):	\$	
Total Charges:	\$ 0	Estimat	ed Recv	(ter):	\$	
Amount Paid:	\$ 0	Means	Test Cha	arges:	\$	
Press RETURN to	continue or '^'	to exit: <ret></ret>				

Claim Tracking Inquiry rays 2 000-22-2222 Page 2 Jan 14, 1994@15:55:54 DOB: Jan 01, 1940 INPATIENT ADMISSION on Jan 13, 1994@09:30:35 \_\_\_\_\_ Insurance Review Information Type Review: INITIAL APPEALReview Date: 01/17/94Appeal Type: ADMINISTRATIVEInsurance Co.: ABCCase Status: OPENPerson Contacted: MaryDays Pending: 3Contact Method: Letter No Days Pending: 3 Call Ref. Number: Final Outcome: Status: COMPLETE Last Edited By: Type Review: CONTINUED STAY REVIEW Review Date: 01/1 Insurance Co.: ABC Review Date: 01/16/94 Action: DENIALInsurance Co.: ABCDenied From: 01/17/94Person Contacted: SPOUSEDenied To: 01/20/94Contact Method: PHONE Denial Reasons: NOT MEDICALLY NECESSAR Call Ref. Number: 888888S Denial Reasons: TREATMENT PROVIDED NOT Status: COMPLETE Last Edited By: ALAN

Claim Tracking Inquiry IBpatient, three 000 INPATIENT ADMISSION on Jan 13, 1994@09:	Page 3 Jan 14, 1994@15:55:54 -33-3333 DOB: Jan 01, 1940 30:35
	Insurance Co.: ABC Person Contacted: Mary Contact Method: VOICE MAIL
Hospital Review Information Review Date: 01/15/94 Review Type: CONTINUED STAY REVIEW Specialty: MEDICINE Methodology: INTERQUAL Status: ENTERED Last Edited By: ALAN	Intensity of Svc: Generic

# MCCR/UR Summary Report

This report prints a summary of hospital activity by either admission or discharge for a specified date range including the number of reviews. If sorted by discharge, only reviews for discharges for the date range are counted. Included is a Penalty Report and, if appropriate, a Days Approved Report, and a Days Denied Report, all sorted by specialty.

#### Sample Output

MCCR/UR SUMMA	ARY REPORT								
for									
ALBANY (500)									
for Disch	for Discharges								
From: AUG 1									
To: FEB 1	4, 1994								
Date Printed: FEB 14, 1994									
Page:									
rage.	±								
Total Discharges:	29								
Total Discharges with Insurance:	5								
TOCAL DISCHALGES WICH INSULANCE,									
Total Billable Discharges:	4								
Total Discharges Requiring Reviews:	4								
Total Discharges Reviewed:	4								
Total Discharges Reviewed, Multi Carrier:	0								
iotal Discharges Reviewed, Multi Califer.	0								
Total Reviews Done:	5								
Number of Days Approved:	10								
Amount Collectible Approved for Billing:									
Amount collectible Approved for Billing:	ζζ <b>,</b> ζ / U								
Number of Days Denied:	4								
Amount Denied for Billing:									
innoune benied for bitting.	+ 1 / 3 1 3								
	0								
Total Cases Appealed:	0								
Number of Initial Appeals:	0								
Number of Subsequent Appeals:	0								
Develter Develte	Number of an and		D - 1 1						
Penalty Report:		5	Dollars						
No Pre Admission Certification:	0		\$0						
Untimely Pre Admission Certification:	0		\$0						
_									
VA a Non-Provider:	0		\$0						
Reason Not Billable Report:	Reason		Count						
			1						
	OTHER		Ţ						
Days Approved by Specialty:	Specialty	No. Days	Dollars						
	ALCOHOL	1 ∩	\$3,370						
	YTCOIIOT	ΤU	Υς <b>,</b> ς/Ο						
Days Denied by Specialty:	Specialty	No. Days	Dollars						
	ALCOHOL	4	\$1,348						
	11001101	г	Y±1 JIU						

# List Visits Requiring Reviews

This option prints a list of visits that require either an insurance review, hospital review or both. Only visits that are admissions are included. It can be used to list the random sample cases being tracked for hospital reviews by selecting only hospital reviews for admissions to be included.

#### Sample Output

LIST OF VISITS FROM:	01/01/94 TO:		QUIRING RE SIT	VIEWS	INS.	RANDOM	SPECIAL	FEB LOCAL	18,1994 14 HOSP	:40 PAGE 1
PATIENT	PT. ID	WARD	TYPE	DATE	CASE	CASE	COND.	CASE	REVIEWER	INS REVIEWER
IBpatient, one	000-11-1111	8C ORTHO S	ADMIT	FEB 7,1994	YES	YES				DAVID
IBpatient, two	000-22-2222		SCH ADM.	FEB 4,1994	YES	NO	COPD	NO		GAVIN
IBpatient, three	000-33-3333		OUTPT	FEB 11,1994	YES					DAVID
IBpatient, four	000-44-4444	7A (NHCU)	ADMIT	FEB 7,1994	NO	YES			JANE	
IBpatient, five	000-55-5555	11-B MEDIC	ADMIT	JAN 13,1994	YES	YES	NONE	NO		JOHN
COUNT					4	3	1	0		

## **Review Worksheet Print**

This option is similar to the Review Worksheet action on the Insurance Review screen. A worksheet for a current inpatient can be printed containing demographic data and information about current room/bed, ward, and provider.

	II	NSURANCE RE'	VIEW WORKSP	HEET	Feb 10	, 1994@15:
Specialt	y: MEDICINE			Ward:	11-B MEDIC	CINE XREF
Pt I	e: IBpatient, D: 000-11-111 B: Jan 01, 19	1		Insuranc	ce Co: ABC	
Admission Dat	e: JAN 13,199	94009:30:35	Ι	DC Date:		LOS:
Attending M	D: SMITH		Prin	nary MD:	RICHARD	
Complaint/His	t:					
Treatmen	t:					
Date  Dia	gnosis		rocedure		DRG	
					!	 
						!
 						I
 		 			 	I
 					I	 
 		 			 	I
Insurance Co	ntact:					
Date  Com	ments (#day a	approved, ne	ext review	date, et	.)	
Reviewer:				Date:		

## Scheduled Admissions w/Insurance

This option prints a list of scheduled admissions in Claims Tracking for insured patients. Included are patients with past scheduled admissions and scheduled admissions up to three days into the future. This differs from the Scheduled Admission List from MAS, as it does not contain all scheduled admissions from MAS. Scheduled admissions are normally moved to Claims Tracking four days prior to the scheduled admission date so that reviews can be completed prior to admission. Included are the number and type of reviews performed and the insurance company actions.

This report is formatted to print at 132 columns.

Scheduled Admissions For Period beginning		11/94		Page 1 Feb 11, 1	994009:05:48
Patient	Pt. ID	Adm. Date	Billable	Ward	Type
IBpatient, one	000-11-1111	12/23/93 1:00 pm	YES	5D SURG	SCHEDULED
IBpatient, two	000-22-2222	12/24/93 2:40 pm	YES	9D MED	SCHEDULED
IBpatient, three	000-33-3333	01/31/94 11:40 pm	YES	2D CARD	SCHEDULED
IBpatient, four	000-44-4444	02/04/94 10:11 am	NO	4a nurs	SCHEDULED
IBpatient, five	000-55-5555	12/09/93 9:00 am	YES	9D MED	SCHEDULED
IBpatient, six	000-66-6666	02/01/94 2:52 pm	YES	2B ICU	SCHEDULED
TOTAL = 6					

## Single Patient Admission Sheet

This option allows you to print an admission sheet for a single visit (either the current admission or a selected admission). The admission sheet serves as a temporary cover sheet in the inpatient chart where reviewers and coders can make notes about the visit in summary form. If the facility chooses to have physicians sign the admission sheet, it can then be used as documentation to prepare inpatient bills prior to the signing of the discharge summary.

	A: 113	SSION SHEET LBANY VAMC HOLLAND AVE ALBANY,NY							
Pt ID: Dob: SC:	IBpatient,one 000-11-1111 JAN 1,1940 YES - 20% MALE	Ado Phone:	dress: 123 : TROY, NY						
Provider: Ward:	JAN 13,1994@09:30:35 IBprovider,one 11-B MEDICINE XREF 259.0 - DELAY SEXUAL	Specialty: Room/Bed:							
Employer:		E-Cont.:							
Phone:		Phone:							
Ins. Co 1: Subsc.: Subsc. ID:	ABC INS IBpatient,one	Phone: 555-555-4312 Type: MAJOR MEDICAL EXPENS Group: 4446333							
Date Di.	agnosis       	Procedure	Final	DRG LOS					
	    .		i i	 					
NONE STATE I attest that Patient was tr		es and procedures for sode of care.							
Sex: Adm. Date: Provider: Ward: Adm. Diag: Employer: Phone: Ins. Co 1: Subsc. ID: Date Di. Date Di. I Service Co: NONE STATE: I attest that Patient was true	MALE JAN 13,1994@09:30:35 IBprovider,one 11-B MEDICINE XREF 259.0 - DELAY SEXUAL ABC INS IBpatient,one 00011111 agnosis	Adm. Type: Specialty: Room/Bed: DEVELOP NEC E-Cont.: Phone: Type: Group: Procedure Trees and procedures for sode of care. Date:	URGENT MEDICINE	12 CAL EXPENS DRG LOS                                       					

## **Pending Work Report**

This option will print a Pending Work List similar to the Pending Reviews option. The list can be sorted by who the review is assigned to, due date, patient, type of review, or by current ward of the patient, for either Insurance Reviews, Hospital Reviews, or both. This option will limit the list to those reviews that meet the sort criteria you have selected. A plus sign (+) before the patient's name indicates there is both a hospital and insurance review on the list for that patient.

This report is formatted to print at 132 columns.

#### Sample Output

Pending Reviews Repo For Period Feb 01, 1			Y			Page 1	Feb 11,	1994@09:44:52
Patient		Ward	Review Type	Due Date	Status	Assigned to	Visit	Date
+IBpatient, one	1111	8C ORTHO SI	U Hosp Review-Admissio	n 02/07/94	ENTERED	JOHN	ADMIT	02/07/94 2:42 pm
IBpatient, two	2222	2B ICU	Hosp Review-Admissio	n 02/11/94	ENTERED	Unassigned	ADMIT	02/01/94 2:01 am
IBpatient, three	3333	11-B MEDIC	I Hosp Review-CONT. ST.	AY 02/06/94	ENTERED	JANE	ADMIT	01/13/94 9:30 am
IBpatient, four	4444	2D ICU	Ins. Review-URG ADM	02/11/94	ENTERED	Unassigned	ADMIT	02/01/94 2:01 am
IBpatient, five	5555	11-B MEDIC	I Ins. Review-URG ADM	02/09/94	COMPLETE	MARK	ADMIT	01/13/94 9:30 am
+IBpatient, one	4554	8C ORTHO SI	U Hosp Review-Admissio	n 02/07/94	ENTERED	JOHN	ADMIT	02/07/94 2:42 pm

## Unscheduled Admissions w/Insurance

This option prints a list of patients who were insured on their admission date and were unscheduled admissions. In addition, it prints information about the number of reviews completed and the insurance company actions.

This report is formatted to print at 132 columns.

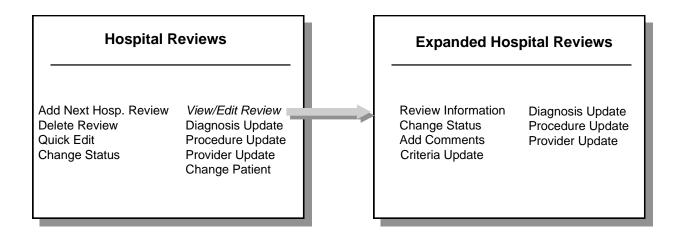
with Insurance		Page 1 Feb 11, 1994@10:					
Pt. ID	Adm. Date	Billable	Ward	Туре			
000-11-1111	09/01/93 5:07 pm	YES	9D MED				
000-22-2222	05/01/93 11:00 <sup>°</sup> am	YES	13B PSYCH				
000-33-3333	02/07/94 2:42 pm	YES	8C ORTHO SUR	URGENT			
000-44-4444	02/07/94 11:38 a	YES	2D ICU	URGENT			
000-55-5555	02/01/94 2:01 am	YES	5D SURGICAL	URGENT			
	n 02/01/94 to 02/ Pt. ID 000-11-1111 000-22-2222 000-33-3333 000-44-4444	n 02/01/94 to 02/11/94 Pt. ID Adm. Date 000-11-1111 09/01/93 5:07 pm 000-22-2222 05/01/93 11:00 am 000-33-3333 02/07/94 2:42 pm 000-44-4444 02/07/94 11:38 a	n 02/01/94 to 02/11/94 Pt. ID Adm. Date Billable 000-11-1111 09/01/93 5:07 pm YES 000-22-2222 05/01/93 11:00 am YES 000-33-3333 02/07/94 2:42 pm YES 000-44-4444 02/07/94 11:38 a YES	n 02/01/94 to 02/11/94 Pt. ID Adm. Date Billable Ward 000-11-1111 09/01/93 5:07 pm YES 9D MED 000-22-2222 05/01/93 11:00 am YES 13B PSYCH 000-33-3333 02/07/94 2:42 pm YES 8C ORTHO SUR 000-44-4444 02/07/94 11:38 a YES 2D ICU			

# Hospital Reviews

This option is designed to allow the entry of the utilization management information required by the Quality Management office. The Claims Tracking module will automatically identify a random sample of admissions (see the Claim Tracking Parameter Edit option) that require review. Hospital reviews are the application of Interqual criteria to determine if the admission or continued stay meets specific criteria. This module will allow entry of the category of criteria that was met for Severity of Illness and Intensity of Service or the reasons that criteria was not met. An entry for every day being reviewed is required. This can easily be accomplished by using the Add Next Review action which is designed to reduce the data entry time by duplicating the entries for days where the information is identical.

A national rollup of this data is scheduled to be released in early summer of 1994. Only reviews with a status of complete will be extracted.

The following chart shows the Claims Tracking Screens accessed through this option and the actions available on each screen. Actions may not be shown in the order in which they actually appear on the screens.



#### About the Screens...

In the top left corner of each screen is the screen title. A plus sign (+) at the bottom left of the screen indicates there are additional screens. Left or right arrows (<<< >>>) may be displayed to indicate there is additional information to the left or right on the screen. Available actions are displayed below the screen. Two question marks entered at any "Select Action" prompt displays all available actions for that screen. For more information on the use of the screens, please refer to the appendix at the end of this manual.

You may quit from any screen, which will bring you back one level or screen, or you may exit (this exits the option entirely and returns you to the menu).

#### **Common Actions**

The following are actions common to both screens accessed through this option. They are listed here to avoid duplication of documentation.

<u>Change Status</u> - This action allows you to quickly change the status of a review. Only completed reviews are used in the report preparation and by the MCCR NDB roll-up or the QM roll-up (which is tentatively scheduled for release in June, 1994).

Reviews have a status of ENTERED when automatically added. A status of PENDING may be used for those you are still working on or when one person does the data entry and another needs to review it.

<u>Diagnosis Update</u> - This action allows input of ICD-9 diagnoses for the patient. Whether diagnoses are input on this screen or another screen, they are available across the Claims Tracking module. You may enter an admitting diagnosis, primary (DXLS) diagnosis, secondary diagnosis and the onset date of the diagnosis for this admission. For outpatient visits this information is stored with the outpatient encounter information.

<u>Procedure Update</u> - This action allows the input of ICD-9 procedures for the patient. You may input the procedure and the date. This is a separate procedure entry from the PTF module and is optional for use.

<u>Provider Update</u> - This action allows you to input the admitting physician, attending physician, and care provider separate from the MAS information. The purpose is to provide a location to document the attending physician and to provide an alternate place to document individual physicians if the administrative record indicates teams, or vice versa.

Following is a list of the screens, the actions they provide, and a brief description of each action.

## Hospital Reviews Screen

<u>Add Next Hosp. Review</u> - This action will add the next review and automatically set it to either an admission review or continued stay review. The day for review and review date are automatically computed but can be edited. The category of severity of illness and intensity of service that was met can be entered; or if not met, the reason it wasn't met.

<u>Delete Review</u> - This action allows a hospital review to be deleted. If a review is automatically created, but the visit does not require reviews and follow-up with the insurance company, it can be deleted. Use care in exercising this action. It can be as important to document that no review is required as it is to document the required reviews.

<u>Quick Edit</u> - This action allows you to quickly edit all information about the review without leaving the Pending Review option.

View/Edit Review - This action allows access to the Expanded Hospital Reviews Screen.

<u>Change Patient</u> - This action allows you to change the selected patient without leaving the option.

## **Expanded Hospital Reviews Screen**

<u>Review Information</u> - This action allows you to enter/edit the type of review (admission or continued stay), review date, and the specialty and methodology for the review. There should be only one admission review (pre-certification or urgent/ emergent admission review) for an admission. Normally, reviews are done for UR purposes on days 3, 6, 9, 14, 21, 28, and every 7 days thereafter. (Usually, the INTERQUAL method is used as the methodology for UR required review. Insurance carriers may require other review methodologies.)

<u>Add Comment</u> - This action allows you to edit the word processing (comments) field in Hospital or Insurance Reviews without having to edit other fields.

<u>Criteria Update</u> - This action allows you to enter or edit data regarding criteria met/not met for an acute admission within 24 hours, such as the review date and methodology; severity of illness and intensity of service; and whether additional reviews are required

## Sample Screens

			- 1 00 7		. –			4 6	-
pital Reviews			Feb 03, 19				age:	1 of	1
spital Review	Entries	for:	IBpatient,	one 11	111	ROI: OB	TAINED		
		for:	INPATIENT	ADMISSION	on 01	/13/94	9:30 a	m	
Review Date	Туре		Ward	Status	Spec	ialty	Day	Next Rev	view
01/15/94	CONT.	STA	11-B ME	COMPLETE	MEDI	CINE	3	01/17/94	1
01/14/94	CONT.	STA	11-B ME	COMPLETE	MEDI	CINE	2		
					MEDI	CINE	1		
,,									
Random	Sample								>>>
	-	J VE	View/Edit	Review	CP	Change	Patio	nt	
-						-	ratie	110	
			2	-	ΕX	EXIT			
Quick Edit		PU	Procedure	Update					
Change Status		PV	Provider U	Jpdate					
	Review Date 01/15/94 01/14/94 01/13/94 01/13/94 Random Add Next Hosp Delete Review Quick Edit	Review Date Type 01/15/94 CONT. 01/14/94 CONT. 01/13/94 Admiss Random Sample Add Next Hosp. Review Delete Review Quick Edit	Review Date Type 01/15/94 CONT. STA 01/14/94 CONT. STA 01/13/94 Admission Random Sample Add Next Hosp. Review VE Delete Review DU Quick Edit PU	spital Review Entries for: IBpatient, for: INPATIENT         Review Date       Type       Ward         01/15/94       CONT. STA       11-B       ME         01/14/94       CONT. STA       11-B       ME         01/13/94       Admission       11-B       ME         Random Sample       Keview VE       View/Edit         Add Next Hosp. Review VE       View/Edit       Delete Review       DU       Diagnosis         Quick Edit       FU       Procedure	Review Entries for: IBpatient,one       1         for: INPATIENT ADMISSION         Review Date       Type       Ward       Status         01/15/94       CONT. STA       11-B       ME       COMPLETE         01/14/94       CONT. STA       11-B       ME       COMPLETE         01/13/94       Admission       11-B       ME       COMPLETE         01/13/94       Display       Me       Update       Update         01/13/94       PU       Procedure       Update	Review Entries for: IBpatient,one       1111         for: INPATIENT ADMISSION on 01         Review Date       Type       Ward       Status       Spec         01/15/94       CONT. STA       11-B       ME       COMPLETE       MEDI         01/14/94       CONT. STA       11-B       ME       COMPLETE       MEDI         01/13/94       Admission       11-B       ME       COMPLETE       MEDI         01/13/94       Admission       11-B       ME       COMPLETE       MEDI         01/13/94       Admission       11-B       ME       COMPLETE       MEDI         Add Next Hosp. Review VE       View/Edit Review       CP       CP         Delete Review       DU       Diagnosis Update       EX         Quick Edit       PU       Procedure Update       X	Review Entries for: IBpatient,one       1111       ROI: OB         for: INPATIENT ADMISSION on 01/13/94         Review Date       Type       Ward       Status       Specialty         01/15/94       CONT. STA       11-B       ME       COMPLETE       MEDICINE         01/14/94       CONT. STA       11-B       ME       COMPLETE       MEDICINE         01/13/94       Admission       11-B       ME       COMPLETE       MEDICINE         Add Next Hosp. Review VE       View/Edit Review       CP       Change         Delete Review       DU       Diagnosis       Update       EX       Exit         Quick Edit       PU       Procedure       Update       EX       Exit	Review Entries for: IBpatient,one       1111       ROI: OBTAINED for: INPATIENT ADMISSION on 01/13/94 9:30 a         Review Date       Type       Ward       Status       Specialty       Day         01/15/94       CONT. STA       11-B       ME       COMPLETE       MEDICINE       3         01/14/94       CONT. STA       11-B       ME       COMPLETE       MEDICINE       2         01/13/94       Admission       11-B       ME       COMPLETE       MEDICINE       1         01/13/94       Admission       11-B       KE       COMPLETE       MEDICINE       1         01/13/94       Admission       11-B       KE       COMPLETE       MEDICINE       1         Add       Next Hosp. Review       View/Edit Review       CP       Change Patie         Delete Review<	Review Entries for: IBpatient, one       1111       ROI: OBTAINED for: INPATIENT ADMISSION on 01/13/94 9:30 am         Review Date       Type       Ward       Status       Specialty       Day       Next Review         01/15/94       CONT. STA       11-B       ME       COMPLETE       MEDICINE       3       01/17/94         01/14/94       CONT. STA       11-B       ME       COMPLETE       MEDICINE       2         01/13/94       Admission       11-B       ME       COMPLETE       MEDICINE       1         Next Hosp. Review       View/Edit Review       CP       Change Patient         Delete Review       DU       Diagnosis       Update       EX       Exit         Quick Edit       PU       Procedure       Update       EX       Exit

Expanded Hospital Review	s Fel	03, 1994	13:55:38		Page:	1	of	3
Expanded Review for: IBp								
for: CON	TINUED ST	AY REVIEW	on 01/15/94					
Visit Information			Review Inf	ormat	ion			
Visit Type: INPATIEN	T ADMISSI	ON	Review	Type:	CONTINUE	D S	TAY	REVI
Admission Date: JAN 13,1	994009:30	:35	Review	Date:	01/15/94			
Ward: 11-B MED	ICINE XRE	F	Speci	alty:	MEDICINE			
Specialty: MEDICINE				21	INTERQUA	L		
			Ins. A	ction	:			
Criteria Information Day of Review: 3 Severity of Ill: CARDI Intensity of Svc: CARDI Apply all Days: Non-Acute Reason: No. Acute Days: Non-Acute Days:	OVASCULAI	2						
+ Enter ?? for m								
RI Review Information						ate		
CS Change Status				Exi	t			
AC Add Comments	PU Pro	cedure Upd	ate					

	anded Hospital Reviews						2	of	3
Exp	anded Review for: IBpa	tien	it, one	1111 ROI	:OBTAI	NED			
	for: CONT	INUE	D STAY R	EVIEW on 01/	15/94				
+									
S	tatus Information			Clini	.cal In	formation			
	Review Status: ENTERE	D			Provid	er: IBprovio	der,o	ne	
	Entered by: ALAN			Admitt	ing Di	ag: 101.0 -	VINC	ENTS	ANG
	Entered on: 01/14/	94 2	:51 pm	Prim	nary Di	ag:			
	Completed by: ALAN			lst F	rocedu	re: 89.44 -	CARD	IAC S	STRE
	Completed on: 01/14/	94 2	:53 pm	2nd F	rocedu	re:			
Ne	xt Review Date: 01/17/	94		Int	erim D	RG: 0 - on			
				Estim	nate AL	OS: 0.0			
				Days R	Remaini	ng: 0.0			
R	eview Comments								
	Patient not doing well	, co	onsult to	psych is re	commen	ded.			
+	Enter ?? for mo			1-1					
RI	Review Information			a Update	PV	Provider Un	odate		
CS	Change Status								
AC	Add Comments								

Exp	anded Hospital Revie	ews	Feb 03. 1994 14	:09:46		Page:	3 о	f 3
	anded Review for: IB							
-		-	STAY REVIEW or					
+								
v	isit Information		Re	view Info	rmati	on		
•	Visit Type: INPATI	TENT ADM				CONTINUED	STAY	REVT
Ad	mission Date: JAN 13						01111	1(1) ( 1
	Ward: 11-B N					MEDICINE		
	Specialty: MEDICI	-				INTERQUAL		
				Ins. Act		~ -		
C	riteria Information							
Ŭ	Day of Review: 3							
S	everity of Ill: CARI	DTOVASCU	TAR					
	tensity of Svc: CARI							
	Apply all Days:							
	n-Acute Reason:							
	No. Acute Days:							
+	Enter ?? for	more ac	tions					
RI	Review Information	CU	Criteria Update	e PV	Pro	vider Upd	ate	
CS	Change Status	DU	Diagnosis Updat	e EX	Exi	.t		
AC	Add Comments	PU	Procedure Updat	e				

# Third Party Joint Inquiry

This option provides information needed to answer questions from insurance carriers regarding specific bills or episodes of care. This information is presented in List Manager Screens.

Because the same actions are available on most screens, and most screens can be accessed from any other screen; these "Common Actions" are listed first and are not repeated under each screen description. Only actions specific to a screen are included with that screen description.

You may QUIT from any screen, which will bring you back one level or screen. EXIT is also available on most screens, and returns you to the menu. For more information on the use of the List Manager utility, please refer to the appendix at the end of this manual.

# **Common Actions**

BC Bill Charges - Accesses the Bill Charges screen.

DX Bill Diagnoses - Accesses the Bill Diagnoses screen.

PR Bill Procedures - Accesses the Bill Procedures screen.

CI Go to Claim Screen - Returns you to the Claim Information screen. Available on all screens that may be opened from the Claim Information screen.

AR Account Profile - Accesses the AR Account Profile screen.

CM Comment History - Accesses the AR Comment History screen.

IR Insurance Reviews - Accesses the Insurance Reviews/ Contacts screen.

HS Health Summary - Displays a Health Summary report. The information displayed on the Health Summary is site specified through the MCCR Site Parameter Display/Edit option.

*AL Go to Active List* - Returns you to the Third Party Active Bills screen if that screen was accessed upon entering this option; otherwise, this action returns you to the menu.

VI Insurance Company - Accesses the Insurance Company screen.

VP Policy - Accesses the Patient Policy Information screen.

AB Annual Benefits - Accesses the Annual Benefits screen.

EL Patient Eligibility - Accesses the Patient Eligibility screen.

EX Exit Action - Exits the option.

## Third Party Active Bills Screen

This is the first screen displayed if you enter a patient name at the first prompt of this option. It lists all active third party bills for the specified patient in order of date created. All bills created in the Integrated Billing Third Party Billing module can be found on this screen or the Inactive Bills screen.

## Actions

IL Inactive Bills - Accesses the Inactive Bills screen.

PI Patient Insurance - Accesses the Patient Insurance screen.

CP Change Patient - Allows you to choose another patient and re-displays the Third Party Active Bills screen for that patient.

#### **Inactive Bills Screen**

This screen lists inactive bills for a specified patient. All bills created in the Integrated Billing Third Party Billing module are found on this screen or the Third Party Active Bills screen. Bills are displayed beginning with most recent "statement from" date.

#### Actions

CD Change Dates - Allows you to change the bills listed by changing the most recent "statement from" date to be displayed.

## **Patient Insurance Screen**

This screen displays the list of insurance policies for a patient. It is based on the Patient Insurance Management screen of the Patient Insurance Info View/Edit option. It is only available from the Third Party Active Bills screen.

## **Claim Information Screen**

This screen contains bill data and status information to provide an overall status of the bill. This is the primary claim screen for the inquiry, and many actions are provided to expand on the details of the claim.

If a policy has been updated but the bill has not, those changes are not reflected on this screen. Updated or current insurance information may be viewed using the three insurance screens.

## Actions

CB Change Bill - Allows you to change the bill being displayed. If you entered a patient name at the first prompt of this option, only bills for that patient may be selected. If you entered a bill number at the first prompt, any bill may be selected.

## **Bill Charges Screen**

This screen displays a bill's charge information as it would print on the bill. For UB-92 bills, this closely corresponds to Form Locators 42-49; therefore, any prosthetic items, Rx refills, or additional diagnoses and procedures are included. For HCFA 1500 bills, this closely corresponds to Block 24.

#### **Bill Diagnosis Screen**

This screen displays all diagnoses assigned to the bill, in the order they are printed on the bill.

#### **Bill Procedures Screen**

This screen lists all procedures assigned to a bill, in the order they are printed on the bill.

## **AR Account Profile Screen**

This screen provides the financial history of a claim's account. This includes the current status of the bill in both IB and AR, as well as the payment or transaction history of the bill from Accounts Receivable. This screen is loosely based on the Profile of Accounts Receivable option.

#### Actions

VT Transaction Profile - Accesses the AR Transaction Profile screen for a selected transaction.

## AR Transaction Profile Screen

This screen displays detailed account transaction information for individual claim transactions. It is loosely based on the Accounts Receivable Transaction Profile option.

## **AR Comment History Screen**

This screen displays AR comments for the claim's account.

## Actions

AD Add AR Comment - Allows you to add an AR Transaction Comment to the bill being displayed. Comment transactions may not be added to a bill that has not been authorized in IB.

#### **Insurance Reviews/Contacts Screen**

This screen displays all insurance reviews and contacts for the episodes of care on a bill. It is based on the Insurance Reviews/Contacts screen of the Claims Tracking Insurance Review Edit option. The primary difference between the two screens is that this screen consolidates all contacts for each episode being billed on a claim, while the Claims Tracking screen displays the contacts for a single episode of care.

#### Actions

*VR Reviews/Appeals* - Displays expanded information on a selected insurance contact. The screen accessed by this action will depend on the type of contact selected. If the contact is an appeal or denial, the Expanded Appeals/Denials screen is opened; otherwise, the Expanded Insurance Reviews screen is opened.

#### Expanded Appeals/Denials Screen

This screen displays expanded information on insurance appeals and denials listed on the Insurance Review/Contacts screen. This screen is based on the Expanded Appeals/Denials screen of the Claims Tracking Appeal/Denial Edit option.

## Expanded Insurance Reviews Screen

This screen displays expanded information on insurance reviews listed on the Insurance Reviews/Contacts screen. This screen is based on the Expanded Insurance Reviews screen of the Claims Tracking Insurance Review Edit option.

#### **Insurance Company Screen**

This screen displays extended information on an Insurance Company. It is based on the Insurance Company Editor screen of the Insurance Company Entry/Edit option. This screen may be entered from the Patient Insurance screen or from any of the bill specific screens. Once a bill is selected, this screen displays only information related to the insurance carriers assigned to that bill.

## **Patient Policy Information Screen**

This screen displays extended information on insurance policies. It is based on the Patient Policy Information screen of the Patient Insurance Info View/Edit option. This screen may be entered from either the Patient Insurance screen or from any of the bill specific screens. Once a bill is selected, this screen will only display information related to the insurance policies assigned to the bill.

#### **Annual Benefits Screen**

This screen displays extended information on the annual benefits of insurance policies. It is based on the Annual Benefits Editor screen of the Patient Insurance Info View/Edit option. This screen may be entered from the Patient Insurance screen or from any of the bill specific screens. Once a bill has been chosen, this screen displays information related to the insurance policies assigned to that bill.

#### **Patient Eligibility Screen**

This screen displays the current information on the patient's eligibility for care and service connection status. It is loosely based on the Eligibility Inquiry for Patient Billing option. This screen is available from the Third Party Active Bills screen and the bill specific screens.

If this screen is accessed from one of the bill specific screens, such as the Claim Information screen, the standard list of bill screen actions will be available from this screen.

If this screen is accessed from the Patient Insurance screen, no other screens are available as actions from this screen; and you must return to a previous screen to access other screens.

Third Pa	rty	Active Bil	ls	May 31,	1995	@10:0	7:11		Pac	ge 1 of 1
IBpatien	t,oi	ne	1111							NSC
Bill #		From	То	Туре	Stat	Rate		Insurer	Orig Amt	Curr Amt
1 L10263	3	04/20/92	04/20/92	OP	BI	REIM	INS	HEALTH	0.00	0.00
2 L10270	)	04/20/92	04/24/92	OP	PC	REIM	INS	HEALTH	698.30	698.30
3 N10072	2 *	11/16/93	11/17/93	OP	Ν	REIM	INS	+ HEALTH	199.00	199.00
4 N10094	ł	02/16/94	02/16/94	OP	PC	REIM	INS	+ HEALTH	196.00	196.00
5 N10123	} *	03/01/94	03/15/94	OP	BI	REIM	INS	+ HEALTH	0.00	0.00
6 N10150	) *	03/14/94	03/15/94	OP	BI	REIM	INS	+ ABC	0.00	0.00
7 N10173	} *	03/02/94	03/03/94	OP	BI	REIM	INS	ABC	0.00	0.00
8 N10174	l *	03/06/94	03/07/94	OP	Ν	REIM	INS	ABC	356.00	356.00
9 N10222	2	05/01/94	05/31/94	IP-F	BI	REIM	INS	HEALTH	0.00	0.00
10 N10230	5	06/01/94	06/05/94	IP-L	BI	REIM	INS	HEALTH	0.00	0.00
11 N10273	} *	03/03/94	03/31/94	IP-F	А	REIM	INS	+ HEALTH	11221.00	856.45
12 N10275	5	08/30/94	09/30/94	IP	BI	REIM	INS	ABC	0.00	0.00
+		* Cat C Ch	arges on Ho	old   + 2	2nd/3r	d Car	rier			
CI Clai	m Iı	nformation	IL Ina	active Bi	lls		ΡI	Patient Ins	urance	
CP Chan	ge 1	Patient	HS Hea	alth Sumr	nary		ΕL	Patient Eli	gibility	
Select A	cti	on: Next Sc	reen//		-					

#### Sample Screens

Ina	ctive	Bi	lls	May	17, 19	96 13:	30:26			Page:	1 of 2
IBp	atient	, 0	ne	1111					** All Ina	active Bil	lls ** (9)
Bil	l #		From	То	Туре	Stat	Rate		Insurer	Orig Amt	Curr Amt
1 1	J10397		06/01/94	06/05/94	IL-L	CC	REIM	INS	+ ABC	935.00	0.00
2 1	J10198		06/01/94	06/05/94	IP-L	CB	REIM	INS	+ HEALTH	0.00	0.00
3 I	J10212		05/07/94	05/12/94	IP-C	CB	REIM	INS	HEALTH	0.00	0.00
4 1	J10148	*	03/02/94	03/03/94	OP	CB	REIM	INS		0.00	0.00
5 1	J10162	*	03/02/94	03/03/94	OP	CB	REIM	INS		0.00	0.00
6 1	110095		02/16/94	02/16/94	OP	CB	REIM	INS		0.00	0.00
7 I	10260		04/14/92	04/20/92	OP-F	CB	REIM	INS	ABC	1026.02	1026.02
8 I	200389		02/08/90	02/08/90	OP	CC	REIM	INS	BC/BS	26.00	0.00
9 (	)0036A		02/07/90	02/07/90	OP	CC	REIM	INS	BC/BS	26.00	0.00
+			* Cat C Ch	arges on Hold	l  + 2n	nd/3rd	Carri	er			
CI	Claim	I	nformation	AL Got	o Acti	ve Lis	t	CD	Change Date	es	
								ΕX	Exit Actio	n	
Sel	ect Ac	ti	on: Next S	creen//							

Claim Informatio	on		May 17,	1996 13:44:		Page:	1 of	2
N10072 IBpatie	ent,one	1	111	DOB: 5	5/22/50	Subsc ID:	00011111	11
Insurance	Demograph:	ics		Sub	scriber	. Demographi	cs	
Carrier Name:			MTTED			: GN 4892322		
Claim Address:		-		-	up Name			
	ALBANY, N				1	: 000111111		
Claim Phone:				Er	nployer	: Snow Move	rs	
						: IBpatient,		
						: PATIENT		
			Claim T	nformation				
Bill Type:	ουτραττεν	ſΨ	Craim r		- Dates	: 11/16/93 -	- 11/17/9	)3
			SCHARGE	CLAIM Date H				
Rate Type:						: 199.00		
AR Status:						: 199.00		
Secondary:	ABC							
Entered:	12/23/93	bv	JOHN					
Authorized:		_						
First Printed:	01/04/94							
Last Printed:			Deb					
	?? for mo:		ctions					
BC Bill Charge	S	AR	Account	Profile	VI	Insurance C	ompany	
DX Bill Diagno:	sis	СМ	Comment History VP			Policy		
PR Bill Proced	ures	IR	Insurance Reviews AB			Annual Bene	fits	
CB Change Bill		HS	Health Summary EL			Patient Eligibility		
		AL	Go to A	ctive List	ΕX	Exit Action		
Select Action: 1	Next Screen	n//						

Patient Insurance	May	31, 1995 @10	0:07:11	Page	1 of 1
Insurance Managem	ent for Patient:	IBpatient, or	ne	1111	
Insurance Co.	Type of Policy	Group	Holder	Effect.	Expires
1 HEALTH INS LTD		GN 48923222	SELF	01/01/87	
2 ABC	MAJOR MEDICAL	AE 76899354	SPOUSE	10/1/90	19/30/95
3 XYZ INS	INDEMNITY	Т109	OTHER	10/1/94	01/01/95
4 BC/BS	MAJOR MEDICAL	GN 392043	SELF	01/01/90	12/31/92
VI Insurance Com	· -	Policy	AB An	nual Benefi	ts
AL Go to Active 1	List		EX Ex	it Action	
Select Action: Qu	it//				

	l Charges	May 31,	1995 @10:07	:11	Pa	ge 1 of 1
	)72 IBpatient,one	1111 DOB:			Subsc ID: 0	00111111
11/1	16/93 - 11/17/93	ADMIT THRU	DISCHARGE		Orig Amt:	199.00
	OUTPATIENT VISIT					
500	OUTPATIENT SVS PRESCRIPTION	178.00	1		178.00	
257	DRGS/NONSCRPT	21.00	1		21.00	
001	TOTAL CHARGE				199.00	
	OP VISIT DATE(S) B	ILLED:	NOV 16, 199	3		
	PRESCRIPTION REFIL: 30948 NOV	LS: 17, 1993	ABBOCATH-T QTY: 20 for			
Bill	l Remark: This is a o		bill created	d for	Joint Billing	Inquiry.
DV	Enter ?? for mo		Ducfile	T 7 T	Transa Ca	
DX PR			Profile History		Insurance Co Policy	шрапу
CI	Go to Claim Screen				Annual Benef	its
<u> </u>	Se co orarii bereen				Patient Elig	
		AL Go to A	ctive List	EX	Exit Action	
Sele	ect Action: Quit//	30 00 11	111111111111			

Bill Charges			May 31, 1	995 @10:07:	11	Page 1 of 1
N10273 IBpatient, one			.11 DOB: 5,	/22/50		Subsc ID: 000111111
03/0	02/94 - 03/31/94	IN	TERIM - FI	RST CLAIM		Orig Amt: 11221.00
30 E	AYS INPATIENT CARE					
00 2	INTERMEDIATE CARE					
101	ALL INCL R&B		246.00	30		7380.00
240	ALL INCL ANCIL		48.00	30		1440.00
960	PRO FEE		49.00	30		1470.00
274	PROSTH/ORTH DEV	0	931.00	1		931.00
001	TOTAL CHARGE					11221.00
	PROSTHETIC ITEMS:					
	Sep 18, 1994 WHEEL	CHAI	R			
	Sep 21, 1994 CANE-					
	_					
	Enter ?? for mo					
	Bill Diagnosis		Account B		VI	Insurance Company
PR	Bill Procedures	CM	Comment H	listory		4
CI	Go to Claim Screen					Annual Benefits
		HS	Health Su	ımmary	ΕL	Patient Eligibility
		AL	Go to Act	ive List	ΕX	Exit Action
Sele	ect Action: Quit//					

Bil	l Diag	nosis			May 17, 1996 14:	07:56	Page:	1 of	1
N10	072	IBpatient	t, one	1	111 DOB: 5	/22/50	Subsc ID:	0001111	11
11	/16/93	- 11/17/	/93	A	DMIT THRU DISCHAR	GE CLAIM	Orig Amt:	199.0	0
	1)	490.	BRONCH	IITIS	NOS				
	2)	030.1	TUBERC	ULOI	D LEPROSY				
	3)	101.	VINCEN	IT'S Z	ANGINA				
	4)	330.1	CEREBF	RAL L	IPIDOSES				
	5)	461.0	AC MAX	ILLA	RY SINUSITIS				
	6)	310.0	FRONTA	L LOI	BE SYNDROME				
	7)	200.01	RETICU	JLOSA	rcoma head				
-		Enter ??	? for mo	ore a	ctions				
BC	Bill (	Charges		AR	Account Profile	VI	Insurance C	ompany	
PR	Bill I	Procedure	es	CM	Comment History	VP	Policy		
CI	Go to	Claim Sc	creen	IR	Insurance Review	s AB	Annual Bene	fits	
				HS	Health Summary	EL	Patient Eli	qibility	,
				AL	Go to Active Lis	t EX	Exit Action		
Sel	ect Ac	tion: Qui	it//						

Bill Procedures	May 17, 1996 14:12:58		Page: 1 of 1
N10072 IBpatient, one	1111 DOB: 5/22/5	0	Subsc ID: 000111111
11/16/93 - 11/17/93	ADMIT THRU DISCHARGE CL	AIM	Orig Amt: 199.00
11000 SURGICAL CLEANSING 11001 ADDITIONAL CLEANSIN 12001 REPAIR SUPERFICIAL	NG OF SKIN 11/16/93		
Enter ?? for more	actions		
BC Bill Charges AI	R Account Profile	VI	Insurance Company
DX Bill Diagnosis CI	M Comment History	VP	Policy
CI Go to Claim Screen II	R Insurance Reviews	AB	Annual Benefits
H	S Health Summary	ΕL	Patient Eligibility
A	L Go to Active List	ΕX	Exit Action
Select Action: Quit//			

IR	V	2.0	User	Manual
D	۷.	2.0	USEI	wianuai

IB	V.	2.0	User	Manual

AR Transaction Pro	<b>file</b> May 3	1, 1995 @10:07	:11	Page 1 of
110273 IBpatient, AR Status: ACTIVE	one 1111 DOE	3: 5/22/50	Subso	c ID: 000111111
AR Status: ACTIVE	Orig	Amt: 11221	.00 Balance	e Due: 856.45
TRANS. NO:	1578 05/07/94	TRANS. TYPE:	PAYMENT (IN	PART)
TRANS. DATE:	05/07/94	DATE POSTED:	05/10/94	(ARH)
TRANS. AMOUNT:	7856.21	RECEIPT #:	D2982398	
		BALANCE (	COLLECTED	
	PRINCIPLE:	3364.79	7856.21	
	INTEREST:			
	ADMINISTRATIVE:	0.00	0.00	
]	MARSHALL FEE:			
	COURT COST:	0.00	0.00	
	TOTAL:	3364.79	7856.21	
FY: 94	PR AMT:	3364.79	FY TR AN	MT: 7856.21
COMMENTS: Date o	f Deposit: MAY 10	, 1994		
Enter ??	for more actions			
CI Go to Claim Scr Select Action: Oui		Go to Active Li	.st E2	K Exit Action

May 31, 1995 @10:07:11 Page: 1 of 1 AR Account Profile DOB: 5/22/50 Subsc ID: 00011111 
 IIII
 DOB: 5/22/50
 Subsc ID: 000111

 q Amt:
 11221.00
 Balance Due: 856.45
 N10273 IBpatient, one Orig Amt: AR Status: ACTIVE 04/01/94 IB Status: Printed (Last) 11221.00 11221.00 04/01/94 05/07/94 07/07/94 07/08/94 3364.79 1 1578 2 1598 3 1601 PAYMENT (IN PART) PAYMENT (IN PART) 7856.21 2508.34 856.45 COMMENT 0.00 856.45 Total Collected: 10364.55 Total Collected:10304.00Percent Collected:92.37%Enter ?? for more actionsBCBill ChargesVT Transaction ProfileVI Insurance CompanyDXBill DiagnosisCM Comment HistoryVP PolicyPRBill ProceduresIR Insurance ReviewsAB Annual BenefitsCIGo to Claim ScreenHS Health SummaryEL Patient EligibilityALGo to Active ListEX Exit Action Select Action: Quit//

AR Comment History	May 17, 1996 14:21:3	37 Page: 1 of 1				
L10260 IBpatient, one	1111 DOB: 5/	/22/50 Subsc ID: AH33334				
AR Status: CANCELLED	Orig Amt: 1026.02	Balance Due: 1026.02				
	vill sent. Hid not receive initial b	FOLLOW-UP DT: 05/12/92 bill.				
Carrier 1	1594 05/20/92 Bill canceled, wrong form type. FOLLOW-UP DT: 06/01/92 Carrier refuses to process this type of bill on a UB-92. They are requiring the HCFA 1500 form.					
Enter ?? for mo	re actions					
BC Bill Charges	AR Account Profile	VI Insurance Company				
DX Bill Diagnosis	AD Add AR Comment	VP Policy				
PR Bill Procedures	IR Insurance Reviews	AB Annual Benefits				
CI Go to Claim Screen	HS Health Summary	EL Patient Eligibility				
	AL Go to Active List	EX Exit Action				
Select Action: Quit//						

Ins	urance Reviews/Contact	s	May 31, 1995 @10:0	7:11	Pac	ge:	1 of	1
Ins	urance Review Entries	for:	N10072 IBpati	ent, or	e	1111		
	Date Ins. Co.		Type Contact	P	ction	Auth.	No.	Days
1 2	OUTPATIENT VISIT of A 11/30/93 HEALTH INS 11/17/93 HEALTH INS	LIM		in A	1/16/93 Approved Denial	AU 39	824	0
	PRESCRIPTION REFILL O	£ 309	948 on 11/17/93					
3	11/17/93 HEALTH INS	LIM	ITED OPT	1	APPROVED	RN 93	84222	
	Service Connecte	d: N	O Previous Spec.	Bills:	TORT			>>>
BC	Bill Charges	AR	Account Profile	VI	Insurar	nce Co	mpany	
DX	Bill Diagnosis	CM	Comment History	VE	Policy			
PR	2		Reviews/Appeals	AE	Annual	Benef	its	
CI	Go to Claim Screen		Health Summary	EI	Patient	: Elig	ibili	ty
		AL	Go to Active List			_		-
Sel	ect Action: Quit//							

nsurance Appeal/Denial for: IBpatient	1995 @10:07:11         Page 1 of           ,one         1111 ROI: NOT REQUIRED
Visit Information	Action Information
Visit Type: OUTPATIENT VISIT	Type Contact: INITIAL APPEAL
Visit Date: 03/09/94 9:00 am	Appeal Type: CLINICAL
Clinic: AMBULATORY SURGER	Y Case Status: OPEN
Appt. Status: CHECKED OUT	No Days Pending:
Appt. Type: REGULAR	Final Outcome:
Special Cond:	
Clinical Information	Appeal Address Information
Provider:	Ins. Co. Name: HEALTH INS LIMITED
Provider:	Alternate Name:
Diagnosis:	Street line 1: HIL - APPEALS OFFICE
Diagnosis:	Street line 2: 1099 THIRD AVE, SUITE
Special Cond:	Street line 3:
	City/State/Zip: TROY, NY 12345
Insurance Policy I Ins. Co. Name: HEALTH INS LIMITED Group Number: GN 48923222 Whose Insurance: VETERAN Pre-Cert Phone: 000-444-444 E	
User Information	Contact Information
Entered By: EMPLOYEE	Contact Date: 04/01/94
1	Person Contacted: SPOUSE
Last Edited By:	Contact Method: PHONE
Last Edited On: C	all Ref. Number: RN 3320944
	Review Date: 06/02/95
Commonts	
Comments	
Policy should cover treatment.	
Policy should cover treatment. Service Connected Conditions:	
Policy should cover treatment. Service Connected Conditions: Service Connected: NO	
Policy should cover treatment. Service Connected Conditions: Service Connected: NO NO SC DISABILITIES LISTED	
Policy should cover treatment. Service Connected Conditions: Service Connected: NO NO SC DISABILITIES LISTED Enter ?? for more actions	>> Active List EX Exit Action

Expanded Insurance Reviews May 31, 1995 @10:07:11	Page 1 of 2
Insurance Review Entries for: IBpatient, one	1111 ROI:
NOT REQUIRED	
Contact Information Action Information	
Contact Date: 11/17/93 Type Contact: OUTPATIEN	
Person Contacted: Steve Opt Treatment: RX REFILI	
Contact Method: PHONE Action: APPROVED	
Call Ref. Number: RN 9384222 Auth. Number: RN 938422	22
Review Date: 06/02/95	
Insurance Policy Information	
Ins. Co. Name: HEALTH INS LIMITED Subscriber Name: IBpat	
Group Number: GN 48923222 Subscriber ID: 00011	
Whose Insurance: VETERAN Effective Date: 01/01	/87
Pre-Cert Phone: 933-3434 Expiration Date:	
Appeal Address Information User Information	
Ins. Co. Name: HEALTH INS LIMITED Entered By:	
	11/17/93 12:54 pm
Street line 1: HIL - APPEALS OFFICE Last Edited By:	
Street line 2: 1099 THIRD AVE, SUITE 301 Last Edited On:	11/20/93 12:55 pm
Street line 3:	
City/State/Zip: TROY, NY 12345	
Comments	
One refill of prescription approved.	
Commiss Commented Conditions.	
Service Connected Conditions:	
Service Connected: NO	
NO SC DISABILITIES LISTED	
Enter ?? for more actions CI Go to Claim Screen AL Go to Active List F	>>> EX Exit Action
	LA EXIT ACTION
Select Action: Quit//	

Insurance Company		May 17,				Page:	1 of	5
Insurance Company			ALTH INS	LIMITED			Prir	nary
Type of Company:	HEALTH	INSURANCE		C	Curre	ntly Acti	Lve	
		Billing Para	neters					
Signature Requir				ing Phys.		AT PH II	VAH500	0000
Reimbur	se?: WI	ILL REIMBURSE		Provider				
Mult. Bedsecti		IS		ry Form T				
Diff. Rev. Co		<b>`</b>		illing Ph cation Ph				
One Opt. Vi Amb. Sur. Rev. C		)	-	t Comp. N		ABC INSI	IRANCE	
Rx Refill Rev. C				recert Ph				
Filing Time Fr								
-								
		Main Mailing A						. –
		345 CENTRAL AV REAR BUILDING	ENUE			ALBANY, 456-1234		15
Stree		CEAR BUILDING				848-4884		
56166					L an .	010 100	-	
1	Inpatien	t Claims Offi	ce Infor					
		345 CENTRAL AV	ENUE			ALBANY,		15
		REAR BUILDING				456-0392		
Stree	et 3:				Fax:	848-4432	2	
0	utpatie	nt Claims Offi	ice Infor	mation				
		39 3RD STREET			ate:	ALBANY,	NY 1234	15
Stree	et 2:			Ph	one:	333-444-	-5676	
Stree	et 3:				Fax:	333-444-	-9245	
<b>D</b> -1								
Company Name:		ion Claims Off		Street 3:				
		ORPORATE DRIVI			RIVF	RSIDE, N	Y 39332	
		WOOD PARK		Phone:				
Fax:								
	_	1 000 -	e					
Street.		eals Office In APPEALS OFFIC			ΨΡΛV	V NV 123	15	
		HIRD AVE, SUI					10	
Street 3:		,		Fax:	436-	5464		
			_					
0+		uiry Office In			<u>אד די ד</u>	NTV NTV 1	001E	
Street: Street 2:		ENTRAL AVENUE	Clt	zy/State: Phone:			2343	
Street 2: Street 3:	PINDAIN	BOILDING			848-			
				•				
Remarks								
Synonyms								
Enter ?	? for m	ore actions						>>>
BC Bill Charges	111		Profile	VI	Ins	urance Co	ompany	
DX Bill Diagnosi		CM Comment		VP	Pol	icy		
PR Bill Procedur		IR Insuran				ual Benef		
CI Go to Claim S	Screen	HS Health	-	EL EV		ient Elio	gibility	/
Select Action: Qu	i + / /	AL Go to A	ctive Lis	st EX	FXI	t Action		
Serect Adrion: Qu	LL//							

 Patient Policy Information
 May 31, 1995 @10:07:11
 Page:
 1 of
 3

 Extended Policy Information for:
 IBpatient, one
 000-11-1111
 Primary

 \*\*
 Plan Currently Active \*\*

 HEALTH INS LIMITED Insurance Company \*\* Plan Currently Active \*\* Plan InformationInsurance CompanyIs Group Plan: YESCompany: HEALTH INS LIMITEDGroup Name:Street: 2345 CENTRAL AVENUEGroup Number: GN 48923222Street 2: FREAR BUILDINGType of Plan:Street 3: Is Group Plan: YES Type of Plan: Street 3: City/State: ALBANY, NY 12345 Utilization Review Info<br/>Require UR:Effective Dates & SourceRequire Pre-Cert:<br/>Exclude Pre-Cond:Effective Date:Benefits Assignable:YES Subscriber InformationSubscriber's Employer InformationWhose Insurance: VETERANClaims to Employer: No, Send to Insurance WHOSE Insurance.Variant offering of the company:Subscriber Name:IBpatient, oneCompany:Relationship:PATIENTStreet:Insurance Number:000111111City/State:CoordBenefits:PRIMARYPhone: Coord. Benefits: PRIMARY User InformationInsurance Contact (last)Entered By: EMPLOYEEPerson Contacted:Entered On: 09/07/93Method of Contact:Last Verified By: EMPLOYEEContact's Phone:Last Verified On: 01/03/95Contact Date:Last Updated By: EMPLOYEEContact Date: Last Updated On: 04/06/94 Comment -- Patient Policy None Comment -- Group Plan Personal Riders Rider #1: EXTEND COVERAGE TO 365 DAYS Rider #2: AMBULANCE COVERAGE Enter ?? for more actions +Enter ?? for more actionsBCBill ChargesARAccount ProfileVIInsurance CompanyDXBill DiagnosisCMComment HistoryVPPolicyPRBill ProceduresIRInsurance ReviewsABAnnual BenefitsCIGo to Claim ScreenHSHealth SummaryELPatient EligibilityALGo to Active ListEXExit Action Select Action: Quit//

Annual	Benefits	May 17.	1996 15:39	• 23	Page:	1 of	3
	Benefits for: GHI In				Laye.		mary
	Policy: GN 489		В	en Yr:	MAR 01, 199		1
	1						
		-	nformation				
			et: \$ 500				
	Ambulance	Coverage (	응): 85	010			
		Tana	tient				
	Annual Deductib		CIGIIC	Drua/	Alcohol Life	t. Max•	ŝ
	Per Admis. Deductik				Alcohol Annu		
	Inpt. Lifetime M			5.	Nursing Ho		
	Inpt. Annual M	lax: \$		Other	Inpt. Charg	es (%):	
	Room & Board (	(응):					
		0					
	Annual Deductib	<b>Outpa</b> ble: \$ 50	tient		Surgo	ry (%):	
	Per Visit Deductik				Emergen		
	Lifetime M				Prescripti		
	Annual M			Adul	t Day Health		
	Visit (	(응):			Dental Cov	. Type:	PERCENTAGE AMOU
	Max Visits Per Ye	ear:			Dental Co	v. (%):	48%
	Mantal Waalth Ta				Mantal Baald	h outure	
	Mental Health In	-		MIT	Mental Healt	_	
	MH Inpt. Max Days/Ye MH Lifetime Inpt. M				Opt. Max Day I Lifetime Op		
	MH Annual Inpt. M				MH Annual Op		
	Mental Health Inpt. (				al Health Op		
	Home Health Care				Hospice		•
	Care Lev Visits Per Ye			Tnn	Annual Dedu Datient Annua		
	Max. Days Per Ye			1116	Lifetim		
	Med. Equipment (				Room and Boa		
	Visit Definiti				Inpt. Charg		
	Rehabilitation				IV Managemen		
	OT Visits/Yr:				usion Opt?: U		
	PT Visits/Yr: ST Visits/Yr:				sion Inpt?: U otics Opt?: U		
	Med Cnslg. Visits/Yr:				tics Inpt?: U		
	),				<u>T</u>		
	User Informati						
	Entered By:						
	Entered On:						
	Last Updated By: Last Updated On:						
	hast opuated OII	. 02/10/94					
	Enter ?? for more	e actions					>>>
	ll Charges A	AR Account	Profile	VI	Insurance C		
		CM Comment			Policy		
		IR Insuran			Annual Bene		
CI Go		IS Health			Patient Eli		У
Select	Action: Quit//	AL Go to A	cuive List	ЕX	Exit Action		
PETECL	MUCCION, MUTC//						

Patient Eligibility	May 20,	1996 07:45	:44	Page:	1 of 1
N10273 IBpatient, one	1111	DOB:	07/07/5	50 Subsc	ID:
Means Test:	CATEGORY A			Insured:	Yes
Date of Test:	08/24/94		A/O	Exposure:	
Co-pay Exemption Test:			Rad.	Exposure:	
Date of Test:				-	
Primary Elig. Code:	NSC				
Other Elig. Code(s):	EMPLOYEE				
	AID & ATTEND	ANCE			
Service Connected:	No				
Rated Disabilities:	BONE DISEASE	(0%-NSC)			
	DEGENERATIVE	ARTHRITIS	(40%-NSC	C)	
Enter ?? for m	ore actions				
BC Bill Charges	AR Account	Profile	VI	Insurance	Company
DX Bill Diagnosis	CM Comment	History	VP	Policy	
PR Bill Procedures	IR Insuran	ce Reviews	AB	Annual Ber	nefits
CI Go to Claim Screen	HS Health	Summary	ΕX	Exit Actio	on
	AL Go to A				
Select Action: Quit//					

Claims Tracking Master Menu

# **Patient Insurance Menu**

# Patient Insurance Info View/Edit

The Patient Insurance Info View/Edit option is used to look at a patient's insurance information and edit that data, if necessary. The system groups information that is specific to the insurance company, specific to the patient, specific to the group plan, specific to the annual benefits available, and the annual benefits already used. Inactive policies will be listed as long as the patient has not been repointed from that inactive policy to an active policy.

## About the Screens...

In the top left corner of each screen is the screen title. On some screens, the following line is a description of the information displayed. A plus sign (+) at the bottom of the screen indicates there are additional screens. Left or right arrows (<<< >>>) may be displayed to indicate there is additional information to the left or right of the screen. Available actions are displayed below the screen. <??> entered at any "Select Action" prompt displays all available actions for that screen.

You may QUIT from any screen which will bring you back one level or screen. EXIT is also available on most screens. When EXIT is entered, you are asked if you wish to "Exit option entirely?". A YES response returns you to the menu. A NO response has the same result as the QUIT action. For more information on the use of the List Manager utility, please refer to the appendix at the end of this manual.

Following is a listing of the screens found in this option and a brief description of the actions they allow. Once an action has been selected, <??> may be entered at most of the prompts that appear for lists of acceptable responses or instruction on how to respond.

## **Patient Insurance Management Screen**

Once a patient is selected, this screen is displayed listing all the patient's insurance policies. Information provided for each policy may include type of policy, group name, holder, effective date, and expiration date.

## Actions

AP Add Policy - Allows you to add an insurance policy for the selected patient.

*VP Policy Edit/View (accesses Patient Policy Information screen)* - Allows you to view and edit extensive insurance policy data.

DP Delete Policy - Allows you to delete an insurance policy for the selected patient. IB INSURANCE SUPERVISOR security key is required.

*AB* Annual Benefits - (accesses Annual Benefits Editor screen) - Used to enter annual benefits data for the selected policy.

EA Fast Edit All - A quick way to enter portions of the patient insurance information.

*BU Benefits Used (accesses the Benefits Used By Date Editor screen)* - Used to enter policy benefits already used.

VC Verify Coverage - Allows the user to enter into the system verification that the insurance coverage exists and the information is correct.

RI Personal Riders - Displays current riders and allows addition of new riders.

CP Change Patient - Allows you to change to another patient without returning to the beginning of the option.

WP Worksheet Print - Used to print the standard worksheet showing the data for the benefit year within the past 12 months. If no benefit year on file, will print the standard form without the data. Must be printed at 132 column margin width.

PC Print Insurance Cov. - Similar to worksheet. Used when bulk of information is already in the computer. Will show two most recent benefit years. If no benefit years on file, will offer WP action (see above).

## **Patient Policy Information Screen**

This screen is displayed listing expanded policy information for the selected company. Categories include utilization review data, subscriber data, subscriber's employer information, effective dates, plan coverage limitations, last contact, and comments on the patient policy or insurance group plan. The sections on user information and insurance company information are not editable.

## Actions

PI Change Plan Info - Allows entry/edit of group plan information.

UI UR Info - Allows entry/edit of utilization review information.

ED Effective Dates - Allows you to edit the effective date and expiration date of the insurance policy.

SU Subscriber Update - Allows you to edit the subscriber (person who holds the insurance coverage) information.

IP Inactive Plan - Allows you to inactivate an insurance plan, or move subscribers from multiple insurance plans into one master plan.

IC Insur. Contact Inf. - Allows you to add/edit the last insurance contact.

EM Employer Info - Allows you to edit the subscriber's employer information.

AC Add Comment - Allows the user to add a comment regarding the patient's policy or the insurance group plan.

EA Fast Edit All - A quick way to enter portions of the patient insurance information.

CP Change Policy Plan - Allows you to change the plan to which a veteran is subscribing.

VC Verify Coverage - Allows the user to enter into the system verification that the insurance coverage exists and the information is correct.

AB Annual Benefits (accesses Annual Benefits Editor screen) - Used to enter annual benefits data for the selected policy.

CV Add/Edit Coverage - Allows you to add or edit coverage limitations for a specific plan.

*BU* Benefits Used - (accesses the Benefits Used By Date *Editor screen*) - Used to enter policy benefits already used.

## **Annual Benefits Editor Screen**

Once the benefit year is selected, this screen is displayed listing all the benefits for the selected insurance policy and benefit year. Benefit categories may include inpatient benefits, outpatient benefits, mental health, home health care, hospice, rehabilitation, and IV management.

# Actions

PI Policy Information - Allows entry/edit of maximum out of pocket and ambulance coverage.

IP Inpatient - Allows entry/edit of inpatient benefits data.

OP Outpatient - Allows entry/edit of outpatient benefits data.

MH Mental Health - Allows entry/edit of mental health inpatient and outpatient benefits data.

HH Home Health - Allows entry/edit of home health care benefits data.

HS Hospice - Allows entry/edit of hospice benefits data.

RH Rehab - Allows entry/edit of rehabilitation benefits data.

IV IV Mgmt. - Allows entry/edit of intravenous management benefits data.

EA Edit All - Lists editable fields line by line for quick data entry.

CY Change Year - Allows you to change to another benefit year.

#### **Benefits Used By Date Editor Screen**

Once the benefit year is selected, this screen is displayed listing all the benefits used for the selected insurance policy and benefit year. Benefit categories may include inpatient and outpatient deductibles.

PI Policy Info - Allows entry/edit of policy information such as deductible met and pre-existing conditions.

OD Opt Deduct - Allows entry/edit of the outpatient deductible insurance information.

ID Inpt Deduct - Allows entry/edit of the inpatient deductible insurance information.

- AC Add Comment Allows the user to add a comment regarding claims filed.
- EA Edit All A quick way to enter portions of the patient insurance information.

CY Change Year - Allows you to change to another benefit year.

Sample Screens

Pat	ient Insurance Ma	nagement	Nov 22,	1993 13:5	1:09	Page:	1 of	1
Ins	Insurance Management for Patient: IBpatient, one 1111							
* * *	Patient has Insu	rance Buf	fer Reco	rds				
	Insurance Co.	Type of	Policy	Group	Holder	r Effect.	Ex	pires
1	RIGHA			1546	UNKNO	NWO		
2	XYZ INS	SURGICAL	EXPENS	123	SELF	04/01/	93	
	Enter ?? f	or more a	ctions					>>>
AP	Add Policy	EA	Fast Ed	it All	CP	Change Pat:	ient	
VP	Policy Edit/View	BU	Benefit	s Used	WP	Worksheet 1	Print	
DP	Delete Policy	VC	Verify	Coverage	PC	Print Insu	rance	Cov.
AB	Annual Benefits	RI	Persona	l Riders	EX	Exit		
Sele	ect Item(s): Quit	// VP=2	Policy	Edit/View	•••••	• • •		

Patient Policy Information					
Expanded Policy Information f					
XYZ INS Insurance Company	** Plan Currently Active **				
Plan Information	Insurance Company				
Is Group Plan: YES	Company: XYZ INS				
Group Name: PACKERS	Street: 123 MAIN STREET				
Group Number: 123	City/State: YORKVILLE, NY 33343				
Type of Plan: SURGICAL E	-				
Plan Filing TF: 1 year	AFENSE INSONANCE				
itan riting ir. i year					
Utilization Review Info	Effective Dates & Source				
Require UR: YES	Effective Date: 04/01/93				
Require Amb Cert: YES	Expiration Date:				
Require Pre-Cert: YES	Source of Info:				
Exclude Pre-Cond: NO	Policy Not Billable:				
Exclude file cond. No	foriey not britable.				
+ Enter ?? for more a	ctions				
PI Change Plan Info IC	Insur. Contact Inf. CP Change Policy Plan				
UI UR Info EM	Employer Info VC Verify Coverage				
ED Effective Dates CV	Add/Edit Coverage AB Annual Benefits				
SU Subscriber Update AC	Add Comment BU Benefits Used				
IP Inactivate Plan EA	Fast Edit All EX Exit				
Select Item(s): Quit// AB=2	Annual Benefits				

Annual Benefits Editor	Nov 22, 1993 14:17:36	Page:	1 of 4
Annual Benefits for: XYZ Policy: 123	INS Ins.Co	Ben Yr: DEC 1,	1992
-	Policy Information . Out of Pocket: \$ 300 ce Coverage (%): 80%		
Annual Deductible: Per Admis. Deductible: Inpt. Lifetime Max: Inpt. Annual Max:	40 Drug/Alcohol 5 9999 Nursi	L Lifet. Max: \$ { L Annual Max: \$ ing Home (%): Charges (%):	
Room & Board (%): + Enter ?? for mo	80% ce actions HH Home Health HS Hospice RH Rehab IV IV Mgmt.	EA Edit All CY Change Year EX Exit	>>>

2
AMOUNT
C
C
0
>>>

## View Patient Insurance

The View Patient Insurance option is used to look at a patient's insurance information. The system groups information that is specific to the insurance company, specific to the patient, specific to the group plan, specific to the annual benefits available, and the annual benefits already used. Editing of the data is not allowed through this option.

#### About the Screens...

In the top left corner of each screen is the screen title. On some screens, the following line is a description of the information displayed. A plus sign (+) at the bottom of the screen indicates there are additional screens. Left or right arrows (<<< >>>) may be displayed to indicate there is additional information to the left or right of the screen. Available actions are displayed below the screen. <??> entered at any "Select Action" prompt displays all available actions for that screen.

You may QUIT from any screen which will bring you back one level or screen. EXIT is also available on most screens. When EXIT is entered, you are asked if you wish to "Exit option entirely?". A YES response returns you to the menu. A NO response has the same result as the QUIT action. For more information on the use of the List Manager utility, please refer to the appendix at the end of this manual.

Following is a listing of the screens found in this option and a brief description of the actions they allow.

## **Patient Insurance Management Screen**

Once a patient is selected, this screen is displayed listing all the patient's insurance policies. Information provided for each policy may include type of policy, group name or individual, holder, effective date, and expiration date.

*VP View Policy Info (accesses Patient Policy Information screen)* - Allows you to view extensive insurance policy data.

#### Actions

AB Annual Benefits - (accesses Annual Benefits Editor screen) - Used to view annual benefits data for the selected policy.

BU Benefits Used - (accesses Benefits Used By Date Editor screen) - Used to view policy benefits already used.

CP Change Patient - Allows you to change to another patient without returning to the beginning of the option.

## **Patient Policy Information Screen**

This screen is displayed listing expanded policy information for the selected company. Categories include utilization review data, subscriber data, subscriber's employer information, policy information, effective dates, plan coverage limitations, last contact, comments on the patient policy or insurance

group plan, and personal riders. The only action allowed from this screen is EXIT.

#### **Annual Benefits Editor Screen**

Once the benefit year is selected, this screen is displayed listing all the benefits for the selected insurance policy and benefit year. Benefit categories may include inpatient benefits, outpatient benefits, mental health, home health care, hospice, rehabilitation, and IV management. The only actions allowed from this screen are CY to change the benefit year and EXIT.

#### **Benefits Used By Date Editor Screen**

Once the benefit year is selected, this screen is displayed listing all the benefits used for the selected insurance policy and benefit year. Benefit categories may include inpatient and outpatient deductibles. The only actions allowed from this screen are CY to change the benefit year and EXIT.

#### **Sample Screens**

	ect PATIENT NAME: VETERAN	IBpatient, one	1	11-28-31	000111111	YES
Pat	ient Insurance Ma	nagement Nov 22,	1993 13:5	51:09	Page: 1	of 1
Ins	urance Management	t for Patient: IBp	patient,one	e 1111		
-	Insurance Co.	Type of Policy	Group	Holder	Effect.	Expires
1 2	RIGHA XYZ INS	MAJOR MEDICAL	1546 123	UNKNOWN SELF	04/01/93	
	Entor 22 f	or more actions				>>>
VP AB	Policy Edit/View Annual Benefits	BU Benefit CP Change C/ <b>VP=2</b> View Pc	Patient	EX Ex	it	

Patient Policy Information Nov 22,	1993 13:51:39 Page: 1 of 3
Expanded Policy Information for: IBpat XYZ INS Insurance Company +	tient,one 000-11-1111 **Plan Currently Active**
Plan Information Is Group Plan: YES Group Name: GE LIGHT PRUD Group Number: PRUD GRP # GE L Type of Plan: MEDICAL EXPENSE (O Plan Filing TF: 1 year	Insurance Company Company: XYZ INS Street: 123MAIN ST City/State: ALBANY, NY 39239 PT/PR Billing Ph: Precert Ph:
Utilization Review Info Require UR: YES Require Amb Cert: YES Require Pre-Cert: YES Exclude Pre-Cond: NO Benefits Assignable: YES	Effective Dates & Source Effective Date: 01/01/97 Expiration Date: Source of Info: INTERVIEW Policy Not Billable: NO
+ Enter ?? for more actions	
EX Exit Select Item(s): Next Screen//	

Patient Policy Information Nov		Page: 2 of 3
Expanded Policy Information for:	IBpatient, one	
XYZ INS Insurance Company		
+		
Subscriber Information	Subscriber's Employe	er Information
Whose Insurance: VETERAN	Emp Sponsored Plan:	Yes
Subscriber Name: IBpatient, one	Employer:	GE LIGHT
Relationship: PATIENT	Employment Status:	RETIRED
Insurance Number: 5948333	Retirement Date:	01/01/96
Coord. Benefits: PRIMARY	Claims to Employer:	Yes, Send to Employer
Primary Provider: IBprovider, one		1865 TEST ST
Prim Prov Phone:	City/State:	SCHENECTADY, NY 29292
	Phone:	555-5233
Insured Person's Information	· 1	e action)
Insured's DOB:	Str 1:	
+ Enter ?? for more actio	ns	
EX Exit		
Select Action:Next Screen//		

Patient Policy Inform	ation Nov 22,	1993 15:30:06	Page: 3 of 3
Expanded Policy Infor	mation for: IBpat.	ient,one	
XYZ INS Insurance	Company		
+			
Insured's Branch:		Str 2:	
Insured's Rank:		City:	
Insured's SSN:		St/Zip:	
		Phone:	
Plan Coverage Limit	ations		
	Effective Date	Covered?	Limit Comments
coverage			
INPATIENT	10/01/91	NO	
OUTPATIENT	10/01/91	CONDITIONAL	Cond cov comment opt
			2nd opt cond cov comm
PHARMACY	10/01/91	YES	1
DENTAL	10/01/91	NO	
MENTAL HEALTH	10/01/91	NO	
Enter ?? fo	or more actions		
EX Exit			
Select Action:Quit//			

# Insurance Company Entry/Edit

The Insurance Company Entry/Edit option is used to enter new insurance companies into the INSURANCE COMPANY file and edit data on existing companies. An insurance company must be in the INSURANCE COMPANY file before it can be entered into a patient's record.

When entering new insurance companies, you will be prompted for the company street address, city, and whether or not the company will reimburse for treatment.

Following is a listing of the actions found on the screen in this option and a brief description of each. Once an action has been selected, <??> may be entered at most of the prompts that appear for lists of acceptable responses or instruction on how to respond.

## **Insurance Company Editor Screen**

Once the insurance company is selected, this screen is displayed listing the following groups of information for that company: billing parameters, main mailing address, inpatient claims office data, outpatient claims office data, prescription claims office data, appeals office data, inquiry office data, remarks, and synonyms.

BP Billing Parameters - Allows you to add/edit the billing parameters for the selected insurance company.

MM Main Mailing Address - Allows you to add/edit the company's main mailing address. The address entered here will automatically be entered for the other office addresses.

IC Inpt Claims Office - Allows you to add/edit the company's inpatient claims office name, address, phone and fax numbers.

OC Opt Claims Office - Allows you to add/edit the company's outpatient claims office name, address, phone and fax numbers.

PC Prescr Claims Of - Allows you to add/edit the company's prescription claims office name, address, phone and fax numbers.

AO Appeals Office - Allows you to add/edit the company's appeals office name, address, phone and fax numbers.

IO Inquiry Office - Allows you to add/edit the company's inquiry office name, address, phone and fax numbers.

RE Remarks - Allows the user to enter comments concerning the selected insurance company.

SY Synonyms - Allows you to add/edit any synonyms for the selected company.

EA Edit All - Lists editable fields line by line for quick data entry.

AI (In)Activate Company - Allows you to activate/inactivate the selected insurance company. This may be used to inactivate duplicate companies in the system. When an insurance company is no longer valid, it is important to inactivate the company rather than delete it from the system. The IB INSURANCE SUPERVISOR security key is required. Once a company has been inactivated, it may not be selected when entering billing information.

You may also obtain a report of patients insured by a given company through this action.

CC Change Insurance Co. - Allows you to change to another company without returning to the beginning of the option.

DC Delete Company - Allows you to delete an entry from the INSURANCE COMPANY (#36) file. If claims have been submitted to the company, another company must be selected in which to point all claims and receivables information.

*PL Plans (accesses Insurance Plan List screen)* - Allows you to display and change plan attributes associated with the insurance company.

## **Insurance Plan List Screen**

This screen lists all plans (active and inactive, group and individual) for the selected insurance company.

## Actions

*VP View/Edit Plan (accessesView/Edit Plan screen)* - Allows you to display /change plan detailed information.

IP Inactive Plan - Allows you to inactivate an insurance plan, or move subscribers from multiple insurance plans into one master plan.

*AB* Annual Benefits - (accesses Annual Benefits Editor screen) - Used to enter annual benefits data for the selected policy.

# **Annual Benefits Editor Screen**

Once the benefit year is selected, this screen is displayed listing all the benefits for the selected insurance policy and benefit year. Benefit categories may include inpatient benefits, outpatient benefits, mental health, home health care, hospice, rehabilitation, and IV management.

## Actions

PI Policy Information - Allows entry/edit of maximum out of pocket and ambulance coverage.

- IP Inpatient Allows entry/edit of inpatient benefits data.
- OP Outpatient Allows entry/edit of outpatient benefits data.
- MH Mental Health Allows entry/edit of mental health inpatient and outpatient benefits data.
- HH Home Health Allows entry/edit of home health care benefits data.
- HS Hospice Allows entry/edit of hospice benefits data.
- RH Rehab Allows entry/edit of rehabilitation benefits data.
- IV IV Mgmt. Allows entry/edit of intravenous management benefits data.
- EA Edit All Lists editable fields line by line for quick data entry.
- CY Change Year Allows you to change to another benefit year.

## **View/Edit Plan Screen**

This screen displays plan information for viewing/editing including utilization review info, plan coverage limitations, annual benefit dates, user information, and plan comments.

## Actions

PI Policy Information - Allows entry/edit of maximum out of pocket and ambulance coverage.

- UI UR Info Allows entry/edit of utilization review information.
- CV Add/Edit Coverage Allows you to add or edit coverage limitations for a specific plan.
- PC Plan Comments Allows editing of comments for the plan.
- IP Inpatient Allows entry/edit of inpatient benefits data.

*AB* Annual Benefits - (accesses Annual Benefits Editor screen) - Used to enter annual benefits data for the selected policy.

CP Change Plan - Allows you to select another plan for this insurance company without having to exit back to the previous screen.

Although this option is not locked, the MCCR System Definition Menu is locked with the IB SUPERVISOR security key.

# Sample Screens

Insurance Company Editor May 30, 1997 10:32:43 Insurance Company Information for: FOUNDATION HEALTH	Page: 1 of 5
Type of Company: CHAMPUS Currently	Active
Billing Parameters	
	g Phys. ID:
Reimburse?: WILL REIMBURSE Hosp. Pro	ovider No.:
Mult. Bedsections: Primary	Form Type:
-	ling Phone:
	tion Phone:
	Comp. Name:
	cert Phone:
	Bin Number:
riiing lime riame.	BIII NUMBEL.
+ Enter ?? for more actions	>>>
BP Billing Parameters AO Appeals Office AI	(In)Activate Company
MM Main Mailing Address IO Inquiry Office CC	Change Insurance Co.
IC Inpt Claims Office RE Remarks DC	Delete Company
OC Opt Claims Office SY Synonyms PL	Plans
	Exit
Select Action: Next Screen// <b>BP</b> Billing Parameters	-

# View Insurance Company

The View Insurance Company option is used to look at data related to a selected insurance company. Editing of the data is not allowed through this option.

## About the Screen...

In the top left corner of each screen is the screen title. The following line is a description of the information displayed. A plus sign (+) at the bottom of the screen indicates there are additional screens. Left or right arrows (<<< >>>) may be displayed to indicate there is additional information to the left or right of the screen. Available actions are displayed below the screen. <??> entered at any "Select Action" prompt displays all available actions for that screen.

You may QUIT from any screen which will bring you back one level or screen. EXIT is also available on most screens. When EXIT is entered, you are asked if you wish to "Exit option entirely?". A YES response returns you to the menu. A NO response has the same result as the QUIT action. For more information on the use of the List Manager utility, please refer to the appendix at the end of this manual.

## **Insurance Company Editor Screen**

Once the insurance company is selected, this screen is displayed listing the following groups of information for that company: billing parameters, main mailing address, inpatient claims office data, outpatient claims office data, prescription claims office data, appeals office data, inquiry office data, remarks, and synonyms.

The two actions available through this option are CC Change Insurance Co. which allows you to change to another company without returning to the beginning of the option, and EXIT.

Insurance Company Editor Nov 23, 1993 07	:35:58 Page: 1 of 5
Insurance Company Information for: XYZ INS	
Type of Company: HEALTH INSURANCE	Currently Inactive
Billing Paramete	ers
Signature Required?: YES	Attending Phys. ID: VAMV001
Reimburse?: DEPENDS ON POLICY, CH	Hosp. Provider No.: 000
Mult. Bedsections: YES	Primary Form Type: UB-92
Diff. Rev. Codes: 444,555	Billing Phone: 555-5343
One Opt. Visit: NO	Verification Phone: 555-3422
Amb. Sur. Rev. Code: 960	Precert Comp. Name:
Rx Refill Rev. Code:	Precert Phone: 555-2698
Filing Time Frame: 18 MONTHS	
+ Enter ?? for more actions	>>>
	///
CC Change Insurance Co. EX Exit	
Select Action: Next Screen// <ret></ret>	

Insurance Company EditorNov 23, 1993 07:38:09Insurance Company Information for: XYZ INSType of Company: HEALTH INSURANCECurr 2 of 5 Page: Type of Company: HEALTH INSURANCE Currently Inactive Main Mailing Address Street: 222 FIRST ST City/State: TROY, NY 12180 Phone: 271-4533 Street 2: Fax: 271-4500 Street 3: Inpatient Claims Office Information Company Name: XYZ INS Street 3: Street: 222 FIRST ST City/State: TROY, NY 12180 Phone: 555-4533 Street 2: Fax: 555-4500 Enter ?? for more actions >>> CC Change Insurance Co. EX Exit Select Action: Next Screen// <RET>

Insurance Company Editor Nov 23, 1993 07:40:34 Page: 3 of 5 Insurance Company Information for: XYZ INS Type of Company: HEALTH INSURANCE Currently Inactive Outpatient Claims Office Information Company Name: ABC INS Street 3: Street: 789 UBIQUITOUS STREET City/State: SALT LAKE CITY, UT Phone: 333 4445676 Street 2: Fax: Prescription Claims Office Information Company Name: ABC INS Street 3: Street: 789 UBIQUITOUS STREET City/State: SALT LAKE CITY, UT Phone: 333 4445676 Street 2: Fax• Enter ?? for more actions >>> CC Change Insurance Co. EX Exit Select Action: Next Screen// <RET>

Insurance Company Editor Nov 23, 1993 07:40:34 Page: 4 of 5 Insurance Company Information for: XYZ INS Type of Company: HEALTH INSURANCE Currently Inactive Appeals Office Information Company Name: XYZ INS Street 3: Street: 123 MAIN STREET City/State: YORKVILLE, NY 33343 Street 2: Phone: 222-7544 Fax: Inquiry Office Information Company Name: XYZ INS Street 3: Street: 123 MAIN STREET City/State: YORKVILLE, NY 33343 Street 2: Phone: 222-7544 Fax: Enter ?? for more actions >>> CC Change Insurance Co. EX Exit Select Action: Next Screen// **<RET>** 

 Insurance Company Editor
 Nov 23, 1993 07:40:34
 Page: 5 of 5

 Insurance Company Information for: XYZ INS
 Type of Company: HEALTH INSURANCE
 Currently Inactive

 +
 Remarks
 Yorkville location is not main address of company.
 Synonyms

 Synonyms
 XYZ INS
 HEALTH
 >>>

 CC Change Insurance Co.
 EX Exit
 >>>

# **Process Insurance Buffer**

The IB INSURANCE SUPERVISOR security key is required to use the Reject Entry and Accept Entry actions. Adding new insurance companies requires the IB INSURANCE COMPANY ADD security key.

This option is used to process and manage the Insurance Buffer through the use of the following screens and actions.

# **Insurance Buffer List Screen**

This screen contains the list of all Insurance Buffer file entries that have not yet been processed by authorized insurance personnel.

# Actions

# Process Entry Action

Opens the Insurance Buffer Process screen for a selected buffer entry. The buffer entry can then be compared against existing insurance records, viewed, edited, rejected or accepted.

# Reject Entry Action

Allows you to reject a selected buffer entry without any changes to the existing permanent insurance records. This also results in the buffer entries insurance and patient data being deleted, leaving a stub record in the Buffer file for tracking and reporting purposes. The permanent Insurance files are not modified by this action. If the patient has no active insurance then any bills on hold will be released.

# Expand Entry Action

Opens the Insurance Buffer Entry screen for a selected buffer entry. This screen displays the complete buffer entry and allows the data to be edited.

# Add Action

Allows you to create then edit a new Insurance Buffer entry.

# Sort List

Re-sorts the list of unprocessed buffer entries on the Insurance Buffer List screen by a selected data element.

# **Insurance Buffer Process Screen**

This screen contains the information and actions needed to process a buffer entry. The screen display includes data to assist in matching the buffer entry with any existing insurance records. There are two versions of this screen, Patient (list is broken into 2 sections) and Insurance Company.

# Accept Entry Action

Allows you to accept the buffer data and transfer the insurance information from the buffer entry into the permanent insurance records. New insurance records can be created, or existing Insurance records can be updated with the buffer data. The new/updated Insurance record is flagged as verified. The insurance and patient data is deleted from the buffer entry leaving only a stub record for tracking and reporting purposes. If a new policy is added for the patient, the on hold date of any patient bills is updated to the current date.

# Reject Entry Action

Allows you to reject the buffer entry without any changes to the existing permanent insurance records. This also results in the buffer entries insurance and patient data being deleted, leaving a stub record in the Buffer file for tracking and reporting purposes. The permanent insurance files are not modified by this action. If the patient has no active insurance, any bills on hold are released.

# Compare Entry Action

Displays the buffer entry and a user selected Insurance Policy side by side so they can be compared to determine if they match. It is also possible to edit the buffer entry data within this action. The display and editing is broken into 3 parts: Insurance Company data, Group/Plan data, and Patient Policy data.

# Expand Entry Action

Opens the Insurance Buffer Entry screen for the buffer entry. It displays the complete buffer entry and allows the data to be edited.

# Insurance Co/Patient Action

Toggles between the two versions of the Insurance Buffer Process screen: Patient or Insurance Company. If an Insurance Company is selected the Insurance Company version of the screen is displayed, if no company is selected the Patient version of the screen is displayed.

# **Insurance Buffer Entry Screen**

This screen displays all data defined for a buffer entry and allows that data to be edited.

# Insurance Co Edit Action

Edits the Insurance Company specific data in the buffer entry.

# Group/Plan Edit Action

Edits the Insurance Group/Plan specific data in the buffer entry.

# Patient Policy Edit Action

Edits the Patient Policy specific data in the buffer entry.

# All Edit Action

Edits all three types of data in the buffer entry: Insurance Company, Group/Plan, and Patient Policy.

# Verify Entry Action

Option to flag the buffer entry as verified before it is accepted. If the buffer entry is later accepted, the person that uses this action is added as the verifier in the permanent insurance policy.

Sample Screens

Insurance Buffer List	Nov 05, 1998 09:44:	09 Page:	1 of 1
Buffer File entries no	t yet processed. (sorted	by Patient Name)	
Patient Name	Insurance Company S	Subscr Id Sourc	Entered iIECH
1 IBpatient, one	2343 GEHA 1	23 INTVW	10/09/98 I
2 *IBpatient,two	6666 HARTFORD (	060666666 INTVW	09/15/98 i C
3 IBpatient, three	0111 BLUE CROSS/BLUE S 1	2345 INTVW	09/29/98 i
4 IBpatient, four	0111 GHI	PreRg	09/30/98 i
5 IBpatient, five	0111 HARTFORD	INTVW	09/30/98 i
Enter ?? for	more actions		
Process Entry	EE Expand Entry	Sort List	
Reject Entry	Add Entry	X Exit	
Select Action: Quit//	-		

Insurance Buffer Process IBpatient,one	Nov 05, 1998 11:01:21 000-11-1111 DOB: J	5
	D (2222 SOUTH STREET, SAN DIEGO 00-CHAMPUS 006066666 PATI	•
	Patient's Existing Insurance	
Insurance CompanyG1HARTFORD02BC/BS OF ALBANY4	roup # Subscriber Id Hold 00 000111111 SPOU	der Effective Expires JSE 01/01/97 IEN
Insurance Company	n that may match Group Name or Gr Group Name 2222 South St CHAMPUS PRIM	coup Number Group Number 000
1 <u>1</u>		nsurance Co/Patient Kit

Insurance Buffer Entry Nov 05, 1998 11:02:01 Page: 1 of 2 IBpatient, one 000-11-1111 DOB: JUN 2,1926 AGE: 72 Buffer entry created on 09/15/98 by ELLEN (INTERVIEW) Buffer entry verified on 09/16/98 by CATHI Insurance Company Information Name: HARTFORD Reimburse?: Phone: 1-800-555-1212 Billing Phone: 1-800-555-1212 Precert Phone: 1-800-555-1212 Address: 2222 SOUTH STREET, SAN DIEGO, CA 92025 Group/Plan Information Group Plan?: Require UR: Group Name: CHAMPUS Require Amb Cert: Group Number: 000-CHAMPUS Type of Plan: CHAMPUS Require Pre-Cert: Exclude Pre-Cond: Benefits Assignable: Policy/Subscriber Information Enter ?? for more actions + Group/Plan Edit Patie Verify Entry X Exit Insurance Co Edit Patient Policy Edit All Edit Select Action: Next Screen//

# List Inactive Ins. Co. Covering Patients

The List Inactive Ins. Co. Covering Patients option is used to provide a listing of inactive insurance companies that are listed in the system as providing patient coverage.

Occasionally, an insurance company may be in the system twice under slightly different names (i.e., Blue Cross and Blue Cross of New York) when in fact they are the same company. Once the correct name is established, it would be necessary to inactivate the incorrect name and "repoint" those patients to the correct name. This option provides the number of patients which should be repointed to another company.

Information provided on the output includes insurance company name and address and the number of patients the system shows as having coverage by that company.

INACTIVE INSURANCE COME	PANIES WITH PATIENTS	NOV 16,1993	08:46	PAGE 1
				NUMBER
INSURANCE COMPANY	STREET	CITY	STATE	PATIENTS
				1
ABC INSURANCE COMPANY	2123 MAIN STREET	NEW YORK	NY	1
ABC INS	235 PENN AVE	COHOES	NY	19
NATIONWIDE	77 parker blvd	ROCHESTER	MN	1
XYZ INS	345 SECOND AVE	ALBANY	NY	2
6				

# List Plans by Insurance Company

This report provides insurance information from both a plan and subscriber perspective. It is designed to generate lists of plans by insurance company, and lists of subscribers (policies) by insurance plan. It can be used to generate plan and subscriber lists to be used for your database clean-up efforts. Once your database integrity has been restored, the report can be used to generate a list of subscribers to particular plans or companies.

This report is formatted to print at 132 columns.

Sample Screen								
Insurance Plan	Lookup	Sep 19,	1995	13:29:50	Page:		1 of	1
All Plans for:	ABC INS				Phon	e: 6	518-567-	987
	123 MAIN Ave.				Precert	s: 9	87-965-	8754
	LOS ANGELES, C	CA 00098						
# + => Indiv.	Plan * => 1	nactive 1	Plan		Pre	- F	re- Be	n
Group Name	Group	Number		Type of Plan	UR?	Ct?	ExC?	As?
1 AE	93932	2		MEDICAL EXPEN	NO	YES	YES	YES
2 NYS	12343	3221		MEDI-CAL	YES	YES	YES	YES
3 KROGER	11222	22		MAJOR MEDICAL	NO	YES	NO	YES
4 RETIRED	4321			MAJOR MEDICAL	YES	YES	NO	YES
Ente	r ?? for more a	actions						
SP Select Pla	n							
Select Action:	Quit// <b>sp=1 4</b>	Select	Plan					
Would you like	to select any	other pla	ans? 1	NO// <b><ret></ret></b>				

LIST OF PLANS BY INSU	RANCE COMPANY			SEP 19, 1	1995013:34	Page: 1
	f The MOONS S, CA 00098	Phone: 618 Precert Ph	-555-987 one: 987-555-8754	SUBSCI	ACTIVE COME PLAN TOTAL= RIBER TOTAL=	- 4
GROUP NUMBER	GROUP NAME	GROUP OR IND	ACTIVE/INACTIVE	SUBSCRIBERS	ANN. BEN?	BEN. USED?
93932	AE	GRP	ACTIVE	5	NO	NO
4321	RETIRED	GRP	ACTIVE	2	YES	NO
			Nu Total Subscriber	mber of Plans s s Under Selecto		
Enter RETURN to conti	nue or '^' to exit	:				

# List New not Verified Policies

The List New not Verified Policies option is used to produce a list by patient of new insurance entries that have not been verified. After running this report, you would use the Verify Coverage action of the Patient Insurance Info View/Edit option to verify coverage for individual patients.

You may specify a date range and patient name range to limit the parameters of the report.

Information provided on the output includes patient name and ID#, insurance company name, subscriber ID, person who made the entry, and date entered. A total count is also provided.

REPORT OF NEW, NOT VEF PATIENT	RIFIED INSURANCE PATIENT ID	ENTRIES FROM: 8/01/93 TO: INSURANCE CO	12/01/93 SUBSCRIBER ID	DEC 16,1993 WHO ENTERED	15:05 PAGE 1 DATE ENTERED
				WIIO ENTERED	DATE ENTERED
IBpatient, one	000111111	XYZ INS	3483920	NANCY	AUG 17,1993
IBpatient,two	000222222	BLUE CROSS BLUE SHIELD	123456	BETH	SEP 17,1993
IBpatient, three	000333333	XYZ INS	2587	ELLEN	OCT 12,1993

# **Billing Supervisor Menu**

\*Documentation for the Unbilled Amounts Menu, which was released to the field as patch IB\*2\*19, has been included in this section of the manual as a matter of convenience. The Unbilled Amounts Menu [IBT UNBILLED MENU] need not be assigned to the Billing Supervisor Menu. It may be assigned to any menu in Integrated Billing, or to a user's secondary menu, as deemed appropriate by IRMS.

# Insurance Buffer Activity

This report provides a summary of the activity within the Insurance Buffer for a specified date range. Counts, percentages, and average processing times are included for both processed and unprocessed entries. The report can be printed with totals only or by month within the selected date range.

		TOT	ALS		
STATUS	COUNT	PERCENT	AVERAGE # DAYS	LONGEST # DAYS	
ENTERED	24	58.5%	39.0	146.0	0.0
VERIFIED	4	9.8%	26.7	105.0	0.0
ACCEPTED (&V)	5	12.2%	22.6	108.9	0.2
REJECTED	7	17.1%	62.6	146.0	3.0
REJECTED (V)	1	2.4%	4.8	4.8	4.8
NOT PROCESSED	28	68.3%	37.3	146.0	0.0
PROCESSED	13	31.7%	42.8	146.0	0.2
TOTAL	41	100.0%	39.0	146.0	0.0

# Management Reports (Billing) Menu

# Statistical Report (IB)

This report lists the total number of Integrated Billing actions by action type along with the total charge by type for a date range. Integrated Billing actions include inpatient copayments by treating specialty, inpatient and NHCU per diems; and NHCU, outpatient, and pharmacy copayments.

Net statistics compute the current status for each new entry in the selected date range to calculate the net totals. Net totals are derived from the last update for a parent (even when the update is not within the date range) using the following formula: new entries (+) updates within the date range (-) cancellations.

The gross statistics count only the entries in the date range. It is possible that the net and gross statistics may not match. For example, if a charge was cancelled after the selected date range of the report but before the report actually ran, the net figures would reflect this but the gross figures would not.

```
INTEGRATED BILLING STATISTICAL REPORT
            ALBANY (500)
          From: JUN 10, 1992
           To: JUN 10, 1992
      Date Printed: JUN 10, 1992
              Page: 1
       -----
       NET TOTALS BY ACTION TYPE
FEE SERVICE (OPT) NEW
        NUMBER ENTRIES: 1
        DOLLAR AMOUNT: $30
INPT COPAY (ALC) NEW
        NUMBER ENTRIES: 0
        DOLLAR AMOUNT: $0
INPT COPAY (PSY) NEW
        NUMBER ENTRIES: 1
        DOLLAR AMOUNT: $162
   INPT PER DIEM NEW
        NUMBER ENTRIES: 1
        DOLLAR AMOUNT: $10
       OPT COPAY NEW
        NUMBER ENTRIES: 13
        DOLLAR AMOUNT: $390
     SC RX COPAY NEW
        NUMBER ENTRIES: 5
        DOLLAR AMOUNT: $24
 NSC RX COPAY UPDATE
        NUMBER ENTRIES: 1
        DOLLAR AMOUNT: $2
      GROSS TOTALS BY ACTION TYPE
FEE SERVICE (OPT) NEW
        NUMBER ENTRIES: 1
        DOLLAR AMOUNT: $30
INPT COPAY (ALC) NEW
        NUMBER ENTRIES: 1
        DOLLAR AMOUNT: $238
```

INTEGRATED BILLING STATISTICAL REPORT ALBANY (500)
From: JUN 10, 1992 To: JUN 10, 1992
Date Printed: JUN 10, 1992 Page: 2
INPT COPAY (PSY) NEW
NUMBER ENTRIES: 1 DOLLAR AMOUNT: \$162
DOLLAR AMOUNI. \$102
INPT PER DIEM NEW
NUMBER ENTRIES: 1
DOLLAR AMOUNT: \$10
OPT COPAY NEW
NUMBER ENTRIES: 16
DOLLAR AMOUNT: \$480
NSC RX COPAY NEW
NUMBER ENTRIES: 1
DOLLAR AMOUNT: \$2
SC RX COPAY NEW NUMBER ENTRIES: 5
DOLLAR AMOUNT: \$28
DOLLAR AMOUNI. 920
INPT COPAY (ALC) CANCEL
NUMBER ENTRIES: 1
DOLLAR AMOUNT: \$238
OPT COPAY CANCEL
NUMBER ENTRIES: 3
DOLLAR AMOUNT: \$90
NSC RX COPAY CANCEL NUMBER ENTRIES: 2
DOLLAR AMOUNT: \$44
DODIN ANOUNI. 244
SC RX COPAY UPDATE
NUMBER ENTRIES: 1
DOLLAR AMOUNT: \$4
•

# Most Commonly used Outpatient CPT Codes

This option will list the most common ambulatory procedures and ambulatory surgeries performed within a date range for selected clinic(s). This list may be used to help select which codes to include when building CPT check-off sheets through the Build CPT Check-off Sheet option under the Ambulatory Surgery Maintenance Menu.

You may sort by clinic or procedure. When sorting by procedure, you may also include full procedure descriptions.

All reports provide the CPT code and procedure, a count of each procedure that has been entered for a clinic visit, number billed, the OPC status, and charge amount. The status and charge amount given are as of the current date. If no charge amount is shown, the procedure is not a billable procedure.

This output requires 132 column margin width.

Depending on the date range chosen, this report could be quite lengthy. You may wish to queue this to print during non-work hours.

	CPT USAGE FOR JAN 1,1991 - JAN 1,1992		APR 16, 1992	1:22 PAGE 1	
	VISIONS AND CLINICS IORY PROCEDURE	COUNT #BILLED	) OPC STATUS	CHARGE	
10121	REMOVE FOREIGN BODY INCISION AND REMOVAL OF FOREIGN BODY, SUBCU COMPLICATED		NATIONALLY ACTIVE	256.50	
11000	SURGICAL CLEANSING OF SKIN DEBRIDEMENT OF EXTENSIVE ECZEMATOUS OR INFE BODY SURFACE				
13152	REPAIR OF WOUND OR LESION REPAIR, COMPLEX, EYELIDS, NOSE, EARS AND/OR			394.20	
24925	AMPUTATION FOLLOW-UP SURGERY AMPUTATION, ARM THROUGH HUMERUS; SECONDARY		REVISION	394.20	
40654	REPAIR LIP REPAIR LIP, FULL THICKNESS; OVER ONE HALF V COMPLEX		NATIONALLY ACTIVE OR	394.20	
65235	REMOVE FOREIGN BODY FROM EYE REMOVAL OF FOREIGN BODY, INTRAOCULAR; FROM			343.80	
66820	INCISION, SECONDARY CATARACT DISCISSION OF SECONDARY MEMBRANEOUS CATARAC LENS CAPSULE AND/OR ANTERIOR HYALOID; STAB (ZIEGLER OR WHEELER KNIFE)	T (OPACIFIED POS	TERIOR		
85102	BONE MARROW BIOPSY BONE MARROW BIOPSY, NEEDLE OR TROCAR;	12	NATIONALLY ACTIVE		

# Insurance Buffer Employee

This report provides a summary of entries and actions in the Insurance Buffer by employee for a specified date range. It can be printed for those employees who create buffer entries (primarily non-insurance personnel) or for those employees who verify and process (accept/reject) buffer entries (primarily insurance personnel). The report can also be printed for one specific employee or all employees. Counts, percentages, and average processing times are included and can be printed with totals only or by month.

INSURANCE	BUFFER	EMPLOYEE	REPORT	Apr 1	17, 1998 - Nov	v 05, 1998 11	1/5/98 11:13 PAG
			上.	LEN	TOTALS		
					AVERAGE	LONGEST	SHORTEST
STATUS		COUN	T PE	RCENT	# DAYS	# DAYS	# DAYS
ACCEPTED	 (&V)		1	12.5%	0.2	0.2	0.2
REJECTED			6	75.0%	72.5	146.0	21.7
REJECTED	(V)		1	12.5%	4.8	4.8	4.8
TOTAL			8 1	0.0%	55.0	146.0	0.2

INSURANCE	BUFFER	EMPLOYEE	REPOR	T Apr 1	7, 1998 - Nov	05, 1998 11	/5/98 11:13 PAGE
				HARPER,A	TOTALS		
STATUS		COUI	NT P	ERCENT	AVERAGE # DAYS	LONGEST # DAYS	SHORTEST # DAYS
VERIFIED			1	20.0%	105.0	105.0	105.0
ACCEPTED	(&V)		3	60.0%	37.3	108.9	1.0
REJECTED			1	20.0%	3.0	3.0	3.0
TOTAL			5	100.0%	44.0	108.9	1.0

INSURANCE BUFFER	EMPLOYEE REP	ORT Apr 17,	1998 - Nov	05, 1998 11	L/5/98 11:13 PAGE
		GRAVES,CATHI	TOTALS		
STATUS	COUNT	PERCENT	AVERAGE # DAYS	LONGEST # DAYS	SHORTEST # DAYS
VERIFIED	3	75.0%	0.6	1.0	0.0
ACCEPTED (&V)	1	25.0%	0.8	0.8	0.8
TOTAL	4	100.0%	0.7	1.0	0.0

		TC	TALS		
STATUS	COUNT	PERCENT	AVERAGE # DAYS	LONGEST # DAYS	SHORTEST # DAYS
VERIFIED	4	23.5%	26.7	105.0	0.0
ACCEPTED (&V)	5	29.4%	22.6	108.9	0.2
REJECTED	7	41.2%	62.6	146.0	3.0
REJECTED (V)	1	5.9%	4.8	4.8	4.8
TOTAL	17	100.0%	39.0	146.0	0.0

# **Clerk Productivity**

The Clerk Productivity option allows you to print a report for bills entered, authorized, or printed within a selected date range. The report is sorted alphabetically by the clerk who first entered, authorized, or printed the bill.

You may print either a full or summary report. If you print a full report, you may select specific clerk(s) and rate type(s) you wish to include.

A summary report will list the clerk, rate type, and the count and dollar amount of bills entered for each rate type for each clerk. A subtotal is provided for each clerk. The total amount for the report is also displayed.

The full report will list the clerk, rate type, date entered, current status, bill number, total charges, patient name, and patient ID for each bill included on the report. The full report should be printed at 132 column margin width.

Depending on the date range and other specifications you choose, this report could be quite lengthy. You may wish to queue the report to print during off hours.

CLERK PRODUCTIVITY H	REPORT FOR JUN 1,1995 -	EPORT FOR JUN 1,1995 - NOV 26,1995				NOV 26,1995	13:02 PAGE 1
ENTERED/EDITED BY	RATE TYPE	DATE ENTERED	CURRENT STATUS	BILL NUMBER	TOTAL AMOUNT	NAME	PATIENT ID
JOHN	REIMBURSABLE INS. REIMBURSABLE INS. REIMBURSABLE INS.	NOV 10,1995 NOV 17,1995 NOV 17,1995	ENTERED/NOT REV ENTERED/NOT REV ENTERED/NOT REV	N10026 N10032 N10033		IBpatient,one IBpatient,two IBpatient,three	000-22-2222
SUBTOTAL SUBCOUNT				3	0.00		
ANDREW	REIMBURSABLE INS. REIMBURSABLE INS.	NOV 23,1995	ENTERED/NOT REV ENTERED/NOT REV ENTERED/NOT REV ENTERED/NOT REV ENTERED/NOT REV ENTERED/NOT REV	L10563 L10564 L10565 L10566 L10567 L10568 L10569 L10570 L10571 N10073		IBpatient, one IBpatient, two IBpatient, three IBpatient, four IBpatient, six IBpatient, seven IBpatient, eight IBpatient, nine IBpatient, the IBpatient, one IBpatient, two	000-22-222 000-33-333 000-44-444 000-55-555 000-66-666 000-77-7777 000-88-8888 000-99-9999 000-00-0000 000-11-1111
SUBTOTAL SUBCOUNT				12	5000.00		
CHARLES	REIMBURSABLE INS.	SEP 28,1995	ENTERED/NOT REV			IBpatient, one	000-11-1111
SUBTOTAL SUBCOUNT				1	0.00		
PAUL	REIMBURSABLE INS.	SEP 10,1995	AUTHORIZED		163.00	IBpatient,two	000-22-2222
SUBTOTAL SUBCOUNT				1	163.00		
LINDA	REIMBURSABLE INS. REIMBURSABLE INS.	JUN 10,1995 JUN 10,1995	ENTERED/NOT REV ENTERED/NOT REV		163.00	IBpatient,three IBpatient,four	000-33-3333 000-44-4444
SUBTOTAL SUBCOUNT				2	163.00		
BETH	REIMBURSABLE INS.	SEP 15,1995	CANCELLED		163.00	IBpatient, five	000-55-5555
SUBTOTAL SUBCOUNT				1	163.00		
TOTAL COUNT				20	5489.00		

# Rank Insurance Carriers By Amount Billed

The Rank Insurance Carriers By Amount Billed option is used to generate a listing of insurance carriers ranked by the total amount billed. You will be prompted for a date range from which bills should be selected and the number of carriers to be ranked.

Please note that insurance carriers which have been inactivated will be flagged as such on this report. If an inactivated company is associated with an active company to which all patients' policies have been recorded, the amount billed to the inactive company is credited to the active company.

This option no longer allows you to transmit the report to the MCCR Program Office. Now, your IRM Service has the capability to transmit the report electronically to the Program Office. A patch will be issued with specific instructions should this report be required to be transmitted.

Rar	nking Of The Top 9 Insurance Carr	iers By Total Amount Billed
Date Range		Run Date: 05/24/95 Page: 1 ** - denotes an inactive company
Rank ===========	Insurance Carrier	Total Amt Billed
1.	HEALTH INSURANCE LTD. 23 3RD ST Suite 450 TROY, NEW YORK 12181	\$215,868.78
2.	ABC INS 123 Ave Of The Moons LOS ANGELES, CALIFORNIA	\$35,843.63 00098
3.	** GHI 675 THIRD AVE TROY, NEW YORK 12345	\$4,902.00
4.	ABC INS 789 UBIQUITOUS STREET SALT LAKE CITY, UTAH	\$4,048.06
5.	ABC INS 567 RAIN AVE. SIOUX CITY, IOWA 3332	\$3,153.24
6.	XYZ INS 123 MAIN STREET YORKVILLE, NEW YORK 3	\$2,862.43
7.	ABC INS 123 MASON STREET NEW YORK, NEW YORK 11	\$1,576.00
8.	STRAIT INSURANCE 98 PARK AVE SAN ANTONIO, TEXAS 43	\$950.00
9.	TRAVELERS-RICHMOND 1234 THOMAS ST. RICHMOND, VIRGINIA 12	\$482.69
Total Amour	nt Billed to all Ranked Carriers:	\$269,686.83

# **Billing Rates List**

The Billing Rates List option will print a list of billing rates for a selected date range. It is an efficient way to verify that all billing rate entries have been entered correctly.

The output generated by this option displays the CHAMPVA, Health Care Finance Administration (HCFA) ambulatory surgery rates, Medicare deductible, and copayments. The effective date, amount (basic rate), and additional amount will be shown for each rate, if applicable. Certain ambulatory surgeries may be billed at the HCFA rate. The amount shown (if any) in the "Additional Amount" column is an extra amount which may be charged for all procedures within that rate group. The amount shown under "Inpatient Per Diem" and "NHCU Per Diem" is the daily charge for Category C patients.

Any billing rate that is effective for any date within the selected range is displayed. If more than one rate was effective within the date range, both rates are displayed.

JUN 11,1997 **	*Billing :	Rates Listing <sup>3</sup>	***			PAGE 1	
	R	ates in effect	from:	JAN 01,	1997		
			to:	JUN 11,	1997		
=======================================	==========	=================				=========	=====
CHAMPVA LIMIT							
		Additional	Amount				
OCT 01, 1991	\$25						
CHAMPVA SUBSISTENCE							
	Amount	Additional	Amount				
OCT 01, 1994		AUUILIONAI	Amount				
HCFA AMB. SURG. RATE							
		م ما ما م الله م م م م	<b>7</b>				
		Additional	Amount				
JAN 01, 1992	\$285						
HCFA AMB. SURG. RATE	2						
Effective Date		Additional	Amount				
JAN 01, 1992	\$382	maarcromar	1 millo all c				
01111 01, 1992	Y J U Z						

JUN 11,1997 ***	-	tes Listing <sup>,</sup> es in effect	from:	1, 199 1, 199	2
HCFA AMB. SURG. RATE Effective Date JAN 01, 1992	Amount	Additional	Amount		
HCFA AMB. SURG. RATE Effective Date JAN 01, 1992		Additional	Amount		
HCFA AMB. SURG. RATE Effective Date JAN 01, 1992	-	Additional	Amount		
HCFA AMB. SURG. RATE Effective Date JAN 01, 1992		Additional \$200	Amount		

JUN 11,1997 ***	2	tes Listing <sup>,</sup> es in effect	from:	JAN 01, JUN 11,	PAGE 3	
HCFA AMB. SURG. RATE Effective Date JAN 01, 1992	Amount	Additional	Amount		 	===
HCFA AMB. SURG. RATE Effective Date JAN 01, 1992	Amount		Amount			
HCFA AMB. SURG. RATE Effective Date JAN 01, 1992	-	Additional	Amount			
INPATIENT PER DIEM Effective Date OCT 01, 1990	Amount \$10	Additional	Amount			

JUN 11,1997 **	-	tes Listing*				PAGE	4
	Rat	es in effect					
			to:	JUN 11,	1997		
MEDICARE DEDUCTIBLE							
Effective Date	Amount	Additional	Amount				
JAN 01, 1996	\$736						
NULCH DED DIEM							
NHCU PER DIEM Effective Date	Amount	Additional	∧moun+				
OCT 01, 1990	\$5	Additional	AIIIOUIIC				
001 01, 1990	+ 0						
NSC PHARMACY COPAY							
Effective Date		Additional	Amount				
OCT 01, 1992	\$2						
JUN 09, 1997	\$5.00	\$2.00					
SC PHARMACY COPAY							
Effective Date	Amount	Additional	Amount.				
OCT 01, 1990	\$2						

# Revenue Code Totals by Rate Type

The Revenue Code Totals by Rate Type option prints the total amount billed by revenue code for a selected rate type and date range.

Circular 10-91-012 requires that revenue code 100 be used for the \$10.00 hospital per diem and revenue code 550 be used for the \$5.00 nursing home per diem. The purpose of this report is to allow sites to calculate the total amount billed for \$5 (revenue code 550) and \$10 (revenue code 100) Means Test per diems for input to AMIS segments 295 and 296.

You may print a list of all revenue codes (for the date range) with the associated patient name, patient ID, bill #, and individual amount or a summary list which provides the total amount and total number of bills for each code. It should be noted that because more than one revenue code may appear on a bill, the total number of bills does not equal the sum of the number of bills containing a specific revenue code.

Revenue Code Totals For Bills First Prin			, -
	Pt. ID.		Rev. Code Amount
IBpatient, one	000-11-1111	L10068	510 \$30.00
IBpatient,two	000-22-2222	L10069	100 \$50.00
IBpatient, three	000-33-3333	L10174	001 \$652.00
IBpatient, four	000-44-4444	L10203	550 \$155.00
IBpatient, five	000-55-5555	L10239	100 \$150.00
IBpatient,six	000-66-6666	L10489	550 \$90.00
REVENUE CODE TOTALS			
Revenue Code: 001 Revenue Code: 100 Revenue Code: 510 Revenue Code: 550		\$652.00 \$200.00 \$30.00 \$245.00	1 Bills 2 Bills 1 Bills 2 Bills
		\$1,127.00	6 Bills

# **Bill Status Report**

The Bill Status Report option is used to print a listing of bills and their status for a specified date range. You may choose to include all statuses or a single status. The report may be sorted by the event date (date beginning the bill's episode of care), bill date (date the bill was initially printed) or entered date (date the bill was first entered).

The following data items will be provided in the first portion of the report for each bill listed: bill number, patient name and patient ID#, event date, initials of the person who entered the bill, rate type, Means Test category, charges, and bill status with date of that status. If you choose to sort by bill date or entered date, the bills are grouped for each date (billed or entered) of the selected range. The second portion of the report provides summary totals. The dollar amount and total number of bills for each bill type and for each status are included. Grand totals are also provided.

For bills which have been disapproved during the authorization process, the report will show \*REVIEWED/DISAPP (will appear only for bills prior to this version of the IB software) or \*AUTHORIZED/DISAPP after the status. The bill status will be followed by the initials of the user responsible for that status and his/her DUZ number. This is a number which uniquely identifies the user to the system. If a bill is pending (i.e., not printed or cancelled), the bill status will be preceded by an asterisk (\*) on the report.

								16, 1993 Page
BILL NO.	PATIENT NAME	PT.ID	EVENT DATE	ENTRD BY	RATE TYPE	MT CATEGORY	CHARGES	BILL STATUS
L10574	IBpatient, one	1111	06/01/93	ARH	REIM INS-OPT	N/A	\$936.40	* AUTHORIZED 09/07/93 (ARH/10869)
L10651	IBpatient, two	2222	06/02/93	ARH	REIM INS-OPT	A	\$442.20	* AUTHORIZED 09/07/93 (ARH/10869)
L10647	IBpatient, three	3333	06/03/93	ARH	MT/CAT C-OPT	N/A	\$30.00	PRINTED 09/07/93 (ARH/10869)
N10046	IBpatient, four	1111	06/03/93	ARH	REIM INS-OPT	R	\$633.10	PRINTED 11/19/93 (ARH/10869)
L10660	IBpatient, five	5555	06/04/93	ARH	REIM INS-OPT	N/A	\$623.60	* AUTHORIZED 09/07/93 (ARH/10869)
L10620	IBpatient, six	6666	06/07/93	ARH	REIM INS-OPT	N/A	\$0.00	* ENTERED 09/07/93 (ARH/10869)
L10648	IBpatient, seven	7777	06/07/93	ARH	CRIME-OPT	N/A	\$0.00	* AUTHORIZED 09/07/93 (ARH/10869)
L10601	IBpatient, eight	8888	06/09/93	ARH	REIM INS-OPT	N	\$150.00	* ENTERED 09/07/93 (ARH/10869)
L10632	IBpatient, nine	9999	06/09/93	ARH	REIM INS-OPT	A	\$128.00	* ENTERED 09/07/93 (ARH/10869)
L10549	IBpatient, ten	0000	06/10/93	LR	REIM INS-OPT	N/A	\$491.80	* ENTERED 06/10/93 (LR/700)

	ed: DEC 16,1993@09:14 ost Recovery Bill Status Rep	ort for period cov	vering J	JN 1, 1993 through JUN 16,	, 1993	Page 2
		REPORT	STATIS	FICS		
CRIME-OPT		\$0.00	1	BILLS		
MT/CAT C-OPT		\$30.00	1	BILLS		
REIM INS-OPT		\$3,405.10	8	BILLS		
		\$3,435.10	10	BILLS		
AUTHORIZED		\$2,002.20	4	BILLS		
ENTERED		\$769.80	4	BILLS		
PRINTED		\$663.10	2	BILLS		
		\$3,435.10	10	BILLS		

# Rate Type Billing Totals Report

The Rate Type Billing Totals Report option is used to obtain a listing of all billing totals for each rate type for a specified date range. The date range is selected by event date (the date beginning the bill's episode of care) or bill date (the date the bill was initially printed).

The report is generated in two sections. The first section divides all the bills for each rate type (Category C, Workman's Compensation, Tort Feasor, etc.) into the following categories: initiated, pending, printed, and cancelled. The exact number of bills and dollar amount for each category is provided. The total amounts (sum of all rate types) are also given for each category.

The second section of the report is a breakdown of all the pending billing records (the "pending" category in the first section). All the pending bills for each rate type are divided into the following categories: no action, reviewed, and authorized. The exact number of bills and the dollar amount for each category is provided. The total amounts (sum of all rate types) are also given for each category.

The margin width of this output is 132.

		INITIATED	PEN	NDING	PRIN	ITED	CANCELLED		
BILL TYPE	Numbe	er Dollars	Number	r Dollars	Number	Dollars	Number	Dollars	
CRIME VICTIM	0	\$0.00	0	\$0.00	0	\$0.00	0	\$0.00	
DENTAL	1	\$127.00	0	\$0.00	0	\$0.00	1	\$127.00	
HUMANITARIAN	1	\$0.00	1	\$0.00	0	\$0.00	0	\$0.00	
INTERAGENCY	1	\$7,200.00	0	\$0.00	1	\$7,200.00	0	\$0.00	
MEANS TEST/CAT. C	13	\$11,964.00	8	\$11,284.00	4	\$160.00	1	\$520.00	
AEDICARE ESRD	1	\$124,900.00		124,900.00	0	\$0.00	0	\$0.00	
NO FAULT INS.	0	\$0.00	0	\$0.00	Ō	\$0.00	0	\$0.00	
REIMBURSABLE INS.	20	\$138,852.00	6	\$12,190.00	8	\$102,985.00	6	\$23,677.00	
SHARING AGREEMENT	0	\$0.00	Õ	\$0.00	Ō	\$0.00	Ō	\$0.00	
TORT FEASOR	Õ	\$0.00	Õ	\$0.00	0	\$0.00	0	\$0.00	
UNKNOWN	Ő	\$0.00	õ	\$0.00	õ	\$0.00	Õ	\$0.00	
WORKERS' COMP.	1	\$2,250.00	Õ	\$0.00	1	\$2,250.00	õ	\$0.00	
		,_,		1				,	
TOTALS	38	\$285,293.00	16 \$	\$148,374.00	14	\$112,595.00	8	\$24,324.00	
						Dat	e/Time Pi	rinted: JUL	
Summary of Pending		L Authorizatior	ns for p	period coverin	g JAN 3,	Dat 1988 through M	e/Time Pr 4AR 1,198	cinted: JUL 8 (by Event	
	TO	Authorizatior	is for p	period coverin	g JAN 3,	Dat 1988 through M /IEWED	e/Time Pr MAR 1,198 AUT	rinted: JUL 8 (by Event HORIZED	
	TO: Numbe	Authorization	ns for p NC Number	Deriod coverin D ACTION   C Dollars	g JAN 3, REV Number	Dat 1988 through M ZIEWED   Dollars	e/Time Pr MAR 1,198 	rinted: JUL 8 (by Event HORIZED Dollars	
	TO: Numbe	Authorization	ns for p NC Number	Deriod coverin D ACTION   C Dollars	g JAN 3, REV Number	Dat 1988 through M ZIEWED   Dollars	e/Time Pr MAR 1,198 	rinted: JUL 8 (by Event HORIZED Dollars	
BILL TYPE	TO: Numbe	Authorization TAL PENDING   er Dollars	ns for p NC Number	Deriod coverin D ACTION   D Dollars	g JAN 3, REV Number	Dat 1988 through M ZIEWED   Dollars	e/Time Pr MAR 1,198 AUT Number	ninted: JUL 8 (by Event HORIZED Dollars	
BILL TYPE CRIME VICTIM DENTAL	TO: Numbe =====	Authorization TAL PENDING   er Dollars  \$0.00	ns for p NO Number 0	Deriod coverin D ACTION   D Dollars  \$0.00	g JAN 3, REV Number 0	Dat 1988 through M /IEWED   Dollars  \$0.00	e/Time Pr MAR 1,198 AUT Number 0	rinted: JUL 8 (by Event HORIZED Dollars \$0.00	
BILL TYPE CRIME VICTIM DENTAL HUMANITARIAN	TO: Numbe 0 0	Authorization PAL PENDING   er Dollars  \$0.00   \$0.00	ns for p Number 0 0	Deriod coverin D ACTION   C Dollars  \$0.00   \$0.00	g JAN 3, REV Number 0 0	Dat 1988 through M /IEWED   	e/Time Pr MAR 1,198 AUT Number 0 0	sinted: JUL 8 (by Event HORIZED Dollars \$0.00 \$0.00	
BILL TYPE CRIME VICTIM DENTAL HUMANITARIAN INTERAGENCY	TO: Numbe 0 0 1 0	Authorization PAL PENDING   er Dollars  \$0.00   \$0.00   \$0.00	ns for p Number 0 0 1	Deriod coverin D ACTION   C Dollars  \$0.00   \$0.00   \$0.00	g JAN 3, REV Number 0 0 0	Dat 1988 through M /IEWED   Dollars  \$0.00   \$0.00   \$0.00	e/Time Pi MAR 1,198 AUT Number 0 0 0	rinted: JUL 8 (by Event HORIZED Dollars \$0.00 \$0.00 \$0.00	
BILL TYPE CRIME VICTIM DENTAL NUMANITARIAN NITERAGENCY MEANS TEST/CAT. C	TO: Numbe 0 0 1 0 8	Authorization TAL PENDING   er Dollars  \$0.00   \$0.00   \$0.00   \$0.00	Number 0 0 1 0 3	Deriod coverin           D ACTION           C           Dollars           \$0.00             \$0.00             \$0.00             \$0.00             \$0.00             \$0.00	g JAN 3, REV Number 0 0 0 0 0	Dat 1988 through M 7IEWED   Dollars  \$0.00   \$0.00   \$0.00   \$0.00	e/Time Pr MAR 1,198 AUT Number 0 0 0 0 0	rinted: JUL 8 (by Event HORIZED Dollars \$0.00 \$0.00 \$0.00 \$0.00	
TILL TYPE TRIME VICTIM DENTAL UMANITARIAN INTERAGENCY DEANS TEST/CAT. C DEDICARE ESRD	TO: Numbe 0 0 1 0 8	Authorization TAL PENDING   er Dollars  \$0.00   \$0.00   \$0.00   \$0.00   \$11,284.00	Number 0 0 1 0 3	Deriod coverin           D ACTION                     c         Dollars            \$0.00                       \$0.00                       \$0.00                       \$0.00                       \$0.00                       \$0.00	g JAN 3, REV Number 0 0 0 0 0 0 0	Dat 1988 through M /IEWED   Dollars  \$0.00   \$0.00   \$0.00   \$0.00   \$0.00   \$0.00	e/Time P: 4AR 1,198 	xinted: JUL 8 (by Event HORIZED Dollars \$0.00 \$0.00 \$0.00 \$0.00 \$11,284.00	
BILL TYPE CRIME VICTIM DENTAL UMANITARIAN INTERAGENCY MEANS TEST/CAT. C MEDICARE ESRD NO FAULT INS.	TO: Numbe 0 0 1 0 8 1	Authorization TAL PENDING   er Dollars  \$0.00   \$0.00   \$0.00   \$0.00   \$11,284.00   \$124,900.00	ns for p Number 0 1 0 3 1	Deriod coverin D ACTION   C Dollars  \$0.00   \$0.00   \$0.00   \$0.00   \$0.00   \$0.00   \$0.00   \$0.00	g JAN 3, REV Number 0 0 0 0 0 0 0 0 0 0 0	Dat 1988 through N TIEWED   Dollars  \$0.00   \$0.00   \$0.00   \$0.00   \$0.00   \$0.00   \$0.00	e/Time Pr MAR 1,198 AUT Number 0 0 0 0 0 5 0	rinted: JUL 8 (by Event HORIZED 0011ars \$0.00 \$0.00 \$0.00 \$0.00 \$0.00 \$11,284.00 \$0.00	
BILL TYPE CRIME VICTIM DENTAL UMANITARIAN INTERAGENCY MEANS TEST/CAT. C MEDICARE ESRD NO FAULT INS. REIMBURSABLE INS.	TO: Numbe 0 0 1 0 8 1 0 8	Authorization PAL PENDING   Per Dollars  \$0.00   \$0.00   \$0.00   \$11,284.00   \$124,900.00   \$0.00	ns for p N( Number 0 1 0 3 1 5 0	Deriod covering         D ACTION         c       Dollars         s0.00         \$0.00         \$0.00         \$0.00         \$0.00         \$0.00         \$0.00         \$0.00         \$0.00         \$0.00         \$0.00         \$0.00         \$0.00         \$0.00	g JAN 3, REV Number 0 0 0 0 0 0 0 0 0 0 0	Dat 1988 through M TIEWED   Dollars  \$0.00   \$0.00   \$0.00   \$0.00   \$0.00   \$0.00   \$0.00   \$0.00	e/Time Pr MAR 1,198 AUT Number 0 0 0 0 0 5 0 0 0 0 0 0 0 0 0 0 0 0 0	rinted: JUL 8 (by Event HORIZED Dollars \$0.00 \$0.00 \$0.00 \$11,284.00 \$0.00 \$0.00	
CRIME VICTIM DENTAL HUMANITARIAN INTERAGENCY MEANS TEST/CAT. C MEDICARE ESRD NO FAULT INS. REIMBURSABLE INS. SHARING AGREEMENT	TO: Numbe 0 0 1 0 8 1 0 6	Authorization CAL PENDING   er Dollars  \$0.00   \$0.00   \$0.00   \$11,284.00   \$11,284.00   \$12,190.00	ns for p Number 0 0 1 0 3 1 5 0 2	Deriod coverin           D ACTION           C Dollars           \$0.00             \$0.00             \$0.00             \$0.00             \$0.00             \$0.00             \$0.00             \$0.00             \$0.00             \$0.00             \$0.00             \$0.00             \$0.00             \$0.00             \$0.00	g JAN 3, REV Number 0 0 0 0 0 0 0 0 3	Dat 1988 through N VIEWED   S0.00   \$0.00   \$0.00	e/Time Pr MAR 1,198 AUT Number 0 0 0 0 0 5 0 0 1	<pre>cinted: JUL 8 (by Event HORIZED</pre>	
Summary of Pending BILL TYPE CRIME VICTIM DENTAL HUMANITARIAN INTERAGENCY MEANS TEST/CAT. C MEDICARE ESRD NO FAULT INS. REIMBURSABLE INS. SHARING AGREEMENT TORT FEASOR UNKNOWN	TO: Numbe 0 0 1 0 8 1 0 6 0	Authorization TAL PENDING   er Dollars  \$0.00   \$0.00   \$0.00   \$0.00   \$11,284.00   \$124,900.00   \$12,190.00   \$0.00	ns for p Number 0 0 1 0 3 1 5 0 2 0	Deriod coverin D ACTION   C Dollars  \$0.00	g JAN 3, REV Number 0 0 0 0 0 0 0 0 0 0 0 0 0	Dat 1988 through N TIEWED   Dollars  \$0.00	e/Time Pr AAR 1,198 Number 0 0 0 0 0 5 0 0 1 0 1 0	<pre>cinted: JUL 8 (by Event HORIZED Dollars \$0.00 \$0.00 \$0.00 \$0.00 \$11,284.00 \$0.00 \$0.00 \$50.00 \$50.00 \$0.00</pre>	
CRIME VICTIM DENTAL HUMANITARIAN INTERAGENCY MEANS TEST/CAT. C MEDICARE ESRD NO FAULT INS. REIMBURSABLE INS. SHARING AGREEMENT TORT FEASOR	TO: Numbe 0 0 1 0 8 1 0 6 0 0 0	Authorization PAL PENDING   pr Dollars  \$0.00   \$0.00   \$0.00   \$11,284.00   \$124,900.00   \$12,190.00   \$0.00   \$0.00   \$0.00	Nomber 0 0 1 0 3 1 5 0 2 0 0 0	Deriod coverin D ACTION   C Dollars  \$0.00   \$0.00	g JAN 3, REV Number 0 0 0 0 0 0 0 0 0 0 0 0 0	Dat 1988 through N VIEWED   Dollars  \$0.00   \$0.00   \$0.00   \$0.00   \$0.00   \$0.00   \$0.00   \$0.00   \$12,140.00   \$0.00   \$0.00	e/Time Pr MAR 1,198 AUT Number 0 0 0 0 0 0 0 0 0 0 0 0 0 1 0 0 0 0 0	rinted: JUL 8 (by Event HORIZED Dollars \$0.00 \$0.00 \$0.00 \$0.00 \$0.00 \$11,284.00 \$0.00 \$0.00 \$50.00 \$0.00 \$0.00	
ILL TYPE RIME VICTIM ENTAL UMANITARIAN NTERAGENCY EANS TEST/CAT. C EDICARE ESRD O FAULT INS. EIMBURSABLE INS. HARING AGREEMENT ORT FEASOR NKNOWN	TO: Numbe 0 0 1 0 8 1 0 6 0 0 0 0 0 0 0 0	Authorization TAL PENDING   pr Dollars  \$0.00   \$0.00   \$0.00   \$11,284.00   \$124,900.00   \$12,190.00   \$0.00   \$0.00   \$0.00   \$0.00   \$0.00   \$0.00   \$0.00	Number 0 1 0 3 1 2 0 0 0 0 0 0 0 0 0 0 0 0 0 0 0 0 0 0	Deriod coverin           0 ACTION           c         Dollars           s0.00           \$0.00           \$0.00           \$0.00           \$0.00           \$0.00           \$0.00           \$0.00           \$0.00           \$0.00           \$0.00           \$0.00           \$0.00           \$0.00           \$0.00           \$0.00           \$0.00           \$0.00           \$0.00	g JAN 3, REV Number 0 0 0 0 0 0 0 0 0 0 0 0 0 0 0 0 0 0 0	Dat 1988 through M TIEWED   Dollars  \$0.00   \$0.00   \$0.00   \$0.00   \$0.00   \$0.00   \$12,140.00   \$0.00   \$0.00   \$0.00   \$0.00	e/Time Pr MAR 1,198 AUT Number 0 0 0 0 0 0 0 0 0 0 1 0 0 0 1 0 0 0 0	cinted: JUL 8 (by Event HORIZED Dollars \$0.00 \$0.00 \$0.00 \$0.00 \$11,284.00 \$0.00	

# Insurance Payment Trend Report

This option allows you to analyze payment trends among insurance companies and track receivables which are due your facility. Many different criteria may be specified to limit the selection of bills such as rate type, inpatient or outpatient bills, open or closed bills, treatment dates, bill printed dates, and insurance companies.

The report may be run for a single insurance company or a range of companies. In addition, the user may analyze any specialized subset of bills by selecting an additional field from the BILL/CLAIMS file (#399) and specifying a range of values for that field.

You have the option to run a detailed report for all claims which meet the report criteria, or to print summary statistics only. The detailed report includes the bill number, patient name and age (as of the bill event date), bill from and to dates, date the bill was printed (authorized), date the bill closed, the number of days the bill has been open (the difference between the DATE PRINTED and the DATE BILL CLOSED fields), the amounts billed, collected, unpaid, remaining open, and percentage collected. The AMOUNT PENDING column has been added to differentiate the number of unpaid dollars and the number of dollars which are still pending collection. If the bill is not closed, the amount pending is the same as the amount unpaid. If the bill is closed (signified by an asterisk next to the bill number), the amount pending is zero.

The report is sorted alphabetically by insurance company name and a subtotal for number of bills, amount billed, amount collected, amount unpaid, amount pending, and percentage collected is given for each company. If you choose only to print summary statistics, only these subtotals are printed. Also included, for either the detailed or summary report, are the grand totals for these categories. A margin width of 132 cols. is required for this output.

The DATE BILL CLOSED field will always have an entry. If the bill is not actually closed, the Accounts Receivable status of the bill will appear on the report in the DATE BILL CLOSED column. If a bill is closed, an asterisk (\*) will appear after the bill number.

# Sample Output for a Range of Insurance Companies

REIMBURSABLE INS. PAYMENT TREND REPORT COMBINED INPATIENT AND OUTPATIENT BY DATE BILL PRINTED: 01/01/92 - 03/04/92 Note: '*' after the Bil DISCHARGE STATUS: ALL VALUES				PAGE: 1	
BILL PATIENT DATE DATE BILL # NUMBER NAME/ (AGE) BILL FROM - TO PRINTED CLOSED DAYS					PERCENT COLLECTED
PRIMARY INSURANCE CARRIER: ABC 123 AVE OF THE MOONS LOS ANGELES, CALIFORNIA 00098	Phone:	618-567-9871			
L10042 IBpatient, one (49) 02/07/92 02/07/92 02/07/92 NEW BILL 658	8 200.0	0 100.00	100.00	100.00	50.00
TOTAL NUMBER OF BILLS: 1	200.00	100.00	100.00	100.00	50.00
PRIMARY INSURANCE CARRIER: ABC 789 UBIQUITOUS STREET SALT LAKE CITY, UTAH 44432					
L10030 IBpatient, two (33) 04/09/91 04/14/91 02/06/92 NEW BILL 659	2770.00	0.00	2770.00	2770.00	0.00
TOTAL NUMBER OF BILLS: 1	2770.00	0.00	2770.00	2770.00	0.00
PRIMARY INSURANCE CARRIER: STRAIT INSURANCE 98 PARK AVE SAN ANTONIO, TEXAS 43222					
L10029 IBpatient,three (45) 02/05/91 02/05/91 02/18/92 11/26/93 647	950.00	702.50	247.50	0.00	75.00
TOTAL NUMBER OF BILLS: 1	950.00	702.50	247.50	0.00	75.00
GRAND TOTAL NUMBER OF BILLS:3GRAND TOTAL AMOUNT BILLED:3920.00GRAND TOTAL AMOUNT COLLECTED:802.50GRAND TOTAL AMOUNT UNPAID:3117.50GRAND TOTAL AMOUNT PENDING:2870.00PERCENTAGE COLLECTED:20.47					

## Sample Output for a Single Insurance Company

	ABLE INS. PAYMENT										EP 27, 199		
		01/01/95	5 <del>-</del> 09/27					e Bi.	ll Number de				
BILL	PATIENT					ATE BIL				MOUNT	AMOUNT	AMOUNT	PERC
NUMBER	NAME/ (AGE)	В11	L FROM -	TO PR	INTED	CLOSED	DAYS		BILLED CC	LLECTED	UNPAID	PENDING	COLL
PRI	MARY INSURANCE CA		ABC		_								
			123 AVE OF LOS ANGELE			0.0	Dh		618-555-987	1			
			LOS ANGELE	S, CALIFOR	UNIA 000	190	PII	one:	010-000-907	1			
L01226	IBpatient, one	(70)	06/22/95	07/10/95	09/20/9	95 NEW	BILL	1	194.00	0	.00 194	.00 194	00 0.0
L01227		(70)	07/17/95	07/31/95	09/20/9	95 NEW	BILL	1	194.00	0	.00 194	.00 194	00 0.0
L00381	IBpatient, three		01/01/92	07/02/92	03/28/9		BILL	177	4460.00		.00 4460		
L00823	IBpatient, four	(68)	10/22/93	10/22/93	03/15/9	95 NEW	BILL	190	178.00	0	.00 178	.00 178	00 0.0
TOTAL NUM	MBER OF BILLS: 4								5026.00	0.00	5026.00	5026.00	0.00
101112 1101									0020.00	0.00	0020.00	0020.00	0.00
	AND TOTAL NUMBER (			-									
	AND TOTAL AMOUNT H AND TOTAL AMOUNT (			6.00 0.00									
	AND TOTAL AMOUNT (			6.00									
	AND TOTAL AMOUNT I			6.00									

# **Unbilled BASC for Insured Patient Appointments**

The Unbilled BASC for Insured Patient Appointments report lists all BASC (billable ambulatory surgical code) procedures for scheduled appointments of insured patients that could not be matched with BASC procedures entered on a bill for the patient for a selected date range. The match is based on the appointment date in Scheduling and the procedure date in Billing. The purpose of this report is to find all CPTs that were entered in Scheduling but never brought into Billing.

The list is printed in alphabetical order by patient name and provides the patient ID, appointment date, CPT code, and procedure.

PATIENT NAME	PATIENT ID	APPOINTMENT DATE	BILLABLE AMBULATORY PROCEDURE
IBpatient, one	000-11-1111	MAR 27,1992	15950 REMOVE THIGH PRESSURE SORE 15951 REMOVE THIGH PRESSURE SORE
IBpatient, two	000-22-2222	MAR 3,1992	85102 BONE MARROW BIOPSY
IBpatient, three IBpatient, four	000-33-3333 000-44-4444	MAR 7,1992 MAR 13,1992	11042 CLEANSING OF SKIN/TISSUE 24925 AMPUTATION FOLLOW-UP SURGERY

# Medication Copayment Income Exemption Menu

# Print Charges Canceled Due to Income Exemption

This option enables you to print a report which lists patients and medication copayment charges that are cancelled due to the income exemption (charges to patients determined to be exempt from the medication copayment requirement).

You are prompted for a date range. The "start date" defaults to the effective date of the medication copayment legislation (Public Law 102-568), October 30, 1992, and the "to date" defaults to the date of the conversion completion.

This report should be reconciled periodically with the Accounts Receivable Medication Co-Pay Exemption Report (Medication Co-Pay Exemption Report option) to insure accuracy of patients' accounts.

Initially, this report will print a list of charges cancelled during the installation/conversion process. Later, this report may be used to list charges automatically cancelled. This occurs when a patient with a status of NON-EXEMPT due to no income data becomes EXEMPT due to income below the threshold level.

This report includes the patient name and ID, prescription date and number, cancel date and IB number, bill number and amount, a patient count, and dollar total. You may also print a Conversion Quick Status Report with the listing which includes data such as the dates the conversion started and completed, total number of patients checked, number of patients exempt and non-exempt, the number of bills checked, dollar amount checked, total bills cancelled, and amount cancelled.

You may wish to queue this report to print during non-work hours as it may be very lengthy. The output for this option requires 132 columns.

Medication Copayment Exemption Conver	sion Status
Conversion was started on: FEB 4, The conversion completed on: FEB 4, Elapse time for Conversion was: 7 Hou	1993@18:19:01
Last Patient DFN Checked	== 91
1. Total Patients Checked	== 7455
Exempt Patients	== 2069
Non-Exempt Patients	
2. Total Number of Bills checked	
Dollar Amount Checked	
No. of Exempt Bills Checked	== 14218
Exempt Dollar amount	
No. of Non-Exempt Bills Checked	
Non-exempt Dollar amount	== \$ 52826
3. Total Bills Actually canceled	== 14113
Amount Actually canceled	== \$ 33158

Rx Copay Income E	xemption Report		Cancol	MAR 4, Cancel	1993 11:18:43	Page 1	
Name	Pt. ID	Rx Date	Rx/Refill		IB Number	Bill No.	Amount
IBpatient, one	000-11-1111	02/01/93 02/01/93			500210		
						Count = Amount =	
IBpatient,two	000-22-2222	01/26/93 01/26/93		01/27/93 01/27/93	500157 500158		\$4 \$2
						Count = Amount =	2 \$ 6
IBpatient, three	000-33-3333		100045 100045/1			500-P30016 500-P30016	\$2 \$2
						Count = Amount =	2 \$ 4
		Tota	al Patient al Rx Count al Dollar a	=	3 6 14		

## Edit Copay Exemption Letter

This option allows you to edit IB form letters. You are first prompted to edit the HEADER field. This text is automatically centered at the top of the letter (it is not necessary for you to center them), and must be edited to your facility's name and address. You are limited to six lines of text.

The second field, the MAIN BODY, contains the text of the letter including the signer's title. Because the person signing this letter may be site specific, it might be necessary to edit the signer's title.

The default for the starting address line (patient address) is 15. This may be edited to any number between 10 and 25. This feature is provided to account for slight differences in printers and automated letter folders at each site.

When editing the IB Income Test Reminder letter you are also prompted for a reprint date, whether or not to exclude domiciliary patients, and to schedule the days on which you want the letters to print. The days you select to print the letters actually represent the mornings you want to pick up the letters from the printer. For example, if you choose Monday the letters actually print Sunday evening and are ready to be picked up on Monday morning. You can also prevent the letters from being printed by answering YES to the "Do you wish to stop this job from running?" prompt.

After editing is completed, you can test print one letter. If you choose to test print, you are prompted to select a patient and device. The letter is queueable to any printer.

**Sample Letter** 

Department of Veterans Affairs Medical Center 113 Holland Avenue Albany, New York 12208 DEC 14, 1995 In Reply Refer To: 000-11-1111 ONE IBPATIENT 54 BROADWAY BOSTON, MA 04443 The VA is required by law to charge veterans who receive medications on an outpatient basis for the treatment of nonservice-connected conditions, a copayment of \$2.00 for each 30-day (or less) supply of medication provided. Based on the income information requested each year, some veterans may be exempt from the copayment. Our records indicate that your medication copayment exemption status will expire on December 31, 1995. To update your income information so we may review your copayment exemption status, please call 555-3311 x9372 to set up an appointment to provide us with current income information. Chief, MAS

## Inquire to Medication Copay Income Exemptions

This option allows you to print a brief or full inquiry of exemptions for a patient. The brief inquiry is used to view past and/or present exemptions, and the full inquiry is used to view the entire audit history of all changes to a patient's exemption status.

Both inquiries provide the patient name and current status. The brief inquiry provides the following information on all active exemptions for the selected patient: effective date, type, status, reason, how the entry was added, and when. The full inquiry provides the following information for each exemption for the patient: effective date, status, whether active or inactive, how the entry was added, by whom and when, type, and reason for exemption.

### NOTE TO PROGRAMMERS

For users whose FileMan Access ="@" (DUZ(0)="@"), the full inquiry feature will display the patient internal entry number and the billing exemption internal entry number to aid in problem resolution.

Billing Exemption IBpatient,one	Inquiry 1111	MAR 5, Currently: NON-E	1993 13:10:46 Page 1 XEMPT-INCOME>PENSION 02/10/93
Effective Date: Status:	FEB 10, 1993	Type: Reason:	COPAY INCOME EXEMPTION NO INCOME DATA
Effective Date: Status: Active: How Added: Charges Canceled:	EXEMPT NO, INACTIVE MANUAL	Reason: User: When Added:	COPAY INCOME EXEMPTION HARDSHIP MICHAEL FEB 11, 1993@09:17:06 FEB 11, 1993
	NON-EXEMPT NO, INACTIVE	Reason: User:	COPAY INCOME EXEMPTION INCOME>PENSION MICHAEL FEB 11, 1993@09:55:38
	EXEMPT NO, INACTIVE MANUAL	Reason: User: When Added:	COPAY INCOME EXEMPTION HARDSHIP PETER FEB 11, 1993@09:56:22 FEB 11, 1993
	NON-EXEMPT NO, INACTIVE	Reason: User:	COPAY INCOME EXEMPTION INCOME>PENSION STEPHEN FEB 11, 1993@10:00:37
Effective Date: Status: Active: How Added: Charges Canceled:	EXEMPT NO, INACTIVE MANUAL	Reason: User: When Added:	COPAY INCOME EXEMPTION HARDSHIP PETER FEB 11, 1993@10:00:49 FEB 11, 1993
	NON-EXEMPT NO, INACTIVE	Reason: User:	COPAY INCOME EXEMPTION INCOME>PENSION PETER FEB 17, 1993@15:28:39

## Manually Change Copay Exemption (Hardships)

This option is designed to grant and/or remove hardship waivers for patients who request the new copay income test. It may also be used to grant exemptions to Means Test patients; however, if MAS grants a hardship waiver to the Means Test by changing a patient's Means Test status from Category C to Category A, a hardship exemption is automatically generated.

A message or alert is generated anytime a hardship exemption is granted or removed. If the USE ALERTS site parameter is set to NO (or the field is left unanswered), a mail bulletin is generated; if set to YES, an alert is generated. A sample mail bulletin is provided in the example.

The system attempts to keep the effective date of the exemption the same as the effective date of the income test by defaulting to the effective date of the last exemption at the "Select Effective Date" prompt. Only the date of previous exemptions or the current date may be entered at this prompt.

Occasionally, the creation of a patient's exemption may be interrupted unexpectedly. In such cases, this option may be used to detect copay exemption discrepancies and correct/ update the patient's exemption status.

Once a waiver is granted, the exemption is good for one year from the date it is granted. An electronic signature code is required to grant a hardship waiver.

```
Subj: Medication Copayment Exemption Status Change [#547] 20 Apr 93 14:53
11 Lines
From: INTEGRATED BILLING PACKAGE in 'IN' basket. Page 1 **NEW**
The following Patient's Medication Copayment Exemption Status has changed:
    Patient: IBpatient,one PT. ID: 000-11-1111
Old Status: NON-EXEMPT - NO INCOME DATA Dated 03/09/93
New Status: EXEMPT - HARDSHIP Dated 03/10/93
Patient has been given a Hardship Exemption.
    by: MARK/(Manual)
    on: MAR 10, 1993 @ 14:53:40
Select MESSAGE Action: DELETE (from IN basket)//
```

## Letters to Exempt Patients

This option is used to print the letters to be sent to patients who have been determined to be exempt from the medication copay. A range of patients and exemption effective dates may be specified. No letters will print for deceased patients, non-veterans, and patients who are SC>50%.

When this option is initially run, you are asked if you would like to store the results of the search in a template. If you answer YES, a search template, IB EXEMPTION LETTER, is created. This data may be accessed through the Print File Entries option in FileMan. For each subsequent search, you are asked if you wish to delete the results of the previous search. If you answer YES, the previous search template is deleted, and you again have the option of storing the results of your search. Only one IB EXEMPTION LETTER search template may exist at a time.

Medication copayment exemptions based on annual income must be re-evaluated yearly on the anniversary of a patient's means or copayment test. If a patient is exempt due to income below the threshold, a renewal date is shown below the "in reply" heading of the letter. The patient must complete a new copay income test by the renewal date or he/she will no longer be considered exempt from the pharmacy copayment requirement.

This letter is designed to be one page and to print to a pin fed printer, on plain paper, in either 10 or 12 pitch. The default is set to start the address on line 15; however, this may be edited through the Edit Copay Exemption Letter option. If address line three contains data, that data prints at the end of address line two. If defined, temporary addresses are used.

## Sample Letter

Department of Veterans Affairs Medical Center 113 Holland Avenue Albany, NY 12208	
MAY 5, 1993 In Reply Refer To: 000-11-1111 Renewal Date: MAY 3,	1994
ONE IBPATIENT 77 MAIN ST CABOT COVE, ME 09876	
Public Law 102-568 enacted on October 29, 1992, provided for an exemption to the prescription copayment for those veterans who had income levels less than the maximum rate of VA pension. Charges established before October 29, 1992, were not exempted by the legislation.	n
We have reviewed your income and eligibility information contained in ou records and determined that you are eligible for the exemption. We are currently reviewing your account and will make the appropriate adjustmen to it in the near future. If you are eligible for a refund for payments made on charges established since October 29, 1992, we will forward you check. While we are reviewing your account we will not be sending out a statement.	ts a
Medication copayment exemptions based upon annual income must be re-evaluated yearly on the anniversary of your means test or copayment test. If a renewal date is shown below the 'in reply' heading you must complete a new copay income test by that date or you will no longer be considered exempt from the pharmacy copayment requirement.	
Please do not send in any more payments until we have completed this rev and forwarded a statement to you.	iew
FINANCE OFFICER	

### List Income Thresholds

This option allows you to print an output which lists the income thresholds used in the medication copayment income exemption process sorted by type of threshold and effective date.

If you accept the default of FIRST at the start date prompt, first to last is assumed.

This output requires 132 columns.

Medi	cation	Copayment	Income Thre	sholds					MAR 15,1993	08:29 PA	.GE 1
EFFE	CTIVE		1	2	3	4	5	6	7	8	ADDITIONAL
DATE		BASE RATE	DEPENDENT	DEPENDENTS	DEPENDENTS	DEPENDENTS	DEPENDENTS	DEPENDENTS	DEPENDENTS	DEPENDENTS	AMOUNT
		PE: PENSION									
DEC	1,1993	2 12187.0	0 14548.0	0 15844.00	17140.00	18436.00	19732.00	21028.00	22324.00	23620.00	1296.00

## Print Patient Exemptions or summary

This option allows you to print a list of copayment exemption statistics. Both exempt and nonexempt patients are included.

You are given the option to print a detailed patient listing or a summary. The detailed report may be sorted by either exemption status or exemption reason. The information given includes the patient name, patient ID, primary eligibility code, status, reason for exemption/non-exemption, and status date. This data is followed by a summary showing subtotals for each exemption reason and totals for exempt and non-exempt patients. If you choose to "Print Summary Only", the detailed portion of the output is omitted. Deceased patients are not included in the summary provided with the detailed listing; however, if you choose to print the summary only, deceased patients are included.

When printing only a summary, sorting by the EXEMPTION STATUS default reduces the time required to produce the report.

The detailed patient listing requires 132 columns. You may wish to queue this output to print during non-work hours as it may be very lengthy.

PATIENT	PAGE 1	PRIMARY ELIGIBILITY	SUTATIS	REASON	STATIS DATE
					51A105 DA1E
IBpatient,one			NON-EXEMPT	INCOME>PENSION	JAN 25,1993
IBpatient,two			NON-EXEMPT	INCOME>PENSION	,
IBpatient,three			NON-EXEMPT	INCOME>PENSION	JAN 21,1993
IBpatient,four	000-44-4444		NON-EXEMPT		FEB 4,1993
IBpatient,five	000-55-5555		NON-EXEMPT		,
IBpatient,six			EXEMPT	DIS. RETIREMENT	FEB 10,1993
IBpatient, seven			EXEMPT		
IBpatient,eight	000-88-8888	NSC	EXEMPT	DIS. RETIREMENT	JAN 25,1993
IBpatient, nine	000-99-9999			HARDSHIP	
		HUMANITARIAN	EXEMPT		,
IBpatient, eleven	000-11-1111	HUMANITARIAN	EXEMPT	NON-VETERAN	JAN 25,1993
Non-Exempt Status:					
Non-Exempt Status: INCOME>PENSIC	N	= 3			
Non-Exempt Status: INCOME>PENSIC NO INCOME DAI	N				
Non-Exempt Status: INCOME>PENSIC NO INCOME DAT Exempt Status:	DN 'A	= 3 = 2			
Non-Exempt Status: INCOME>PENSIC NO INCOME DAT Exempt Status: DIS. RETIREME	DN 'A	= 3 = 2 = 3			
Non-Exempt Status: INCOME>PENSIC NO INCOME DAT Exempt Status: DIS. RETIREME HARDSHIP	N 'A 'NT	= 3 = 2 = 3 = 1			
Non-Exempt Status: INCOME>PENSIC NO INCOME DAT Exempt Status: DIS. RETIREME HARDSHIP IN RECEIPT OF	N 'A 'NT ' A&A	= 3 = 2 = 3 = 1 = 8			
Non-Exempt Status: INCOME>PENSIC NO INCOME DAT Exempt Status: DIS. RETIREME HARDSHIP IN RECEIPT OF IN RECEIPT OF	N A NT A&A HB	$ \begin{array}{rcrr} = & 3 \\ = & 2 \\ = & 3 \\ = & 1 \\ = & 8 \\ = & 0 \\ \end{array} $			
Non-Exempt Status: INCOME>PENSIC NO INCOME DAT Exempt Status: DIS. RETIREME HARDSHIP IN RECEIPT OF IN RECEIPT OF IN RECEIPT OF	NY PA NT PA&A PB PENSION	$ \begin{array}{rcrrrrrrrrrrrrrrrrrrrrrrrrrrrrrrrrrrr$			
Non-Exempt Status: INCOME>PENSIC NO INCOME DAT Exempt Status: DIS. RETIREME HARDSHIP IN RECEIPT OF IN RECEIPT OF IN RECEIPT OF IN RECEIPT OF INCOME <pensic< td=""><td>NY PA NT PA&amp;A PB PENSION</td><td><math display="block"> \begin{array}{rcrrrrrrrrrrrrrrrrrrrrrrrrrrrrrrrrrrr</math></td><td></td><td></td><td></td></pensic<>	NY PA NT PA&A PB PENSION	$ \begin{array}{rcrrrrrrrrrrrrrrrrrrrrrrrrrrrrrrrrrrr$			
Non-Exempt Status: INCOME>PENSIC NO INCOME DAT Exempt Status: DIS. RETIREME HARDSHIP IN RECEIPT OF IN RECEIPT OF IN RECEIPT OF	NY PA NT PA&A PB PENSION	$ \begin{array}{rcrrrrrrrrrrrrrrrrrrrrrrrrrrrrrrrrrrr$			
Non-Exempt Status: INCOME>PENSIC NO INCOME DAT Exempt Status: DIS. RETIREME HARDSHIP IN RECEIPT OF IN RECEIPT OF IN RECEIPT OF IN RECEIPT OF INCOME <pensic< td=""><td>N A NT A&amp;A HB PENSION N</td><td><math display="block"> \begin{array}{rcrrrrrrrrrrrrrrrrrrrrrrrrrrrrrrrrrrr</math></td><td></td><td></td><td></td></pensic<>	N A NT A&A HB PENSION N	$ \begin{array}{rcrrrrrrrrrrrrrrrrrrrrrrrrrrrrrrrrrrr$			

### Reprint Single Income Test Reminder Letter

This option is used to generate an Income Test reminder letter for a patient whose effective copay exemption is based upon income.

If the patient is currently non-exempt due to no income data reported, a letter may be generated if the patient's previous exemption status is based on income.

### Sample Letter

Γ

Department of Veterans Affairs Medical Center 113 Holland Avenue Albany, New York 12208	
DEC 14, 1995	In Reply Refer To: 000-11-1111
ONE IBPATIENT 00 BROADWAY BOSTON, MA 04443	
The VA is required by law to charge veterans who re on an outpatient basis for the treatment of nonserv conditions, a copayment of \$2.00 for each 30-day (o of medication provided. Based on the income inform each year, some veterans may be exempt from the cop	rice-connected or less) supply nation requested
Our records indicate that your medication copayment status will expire on December 31, 1995.	exemption
To update your income information so we may review copayment exemption status, please call 462-3311 x9 to set up an appointment to provide us with current income information.	372
Chief, MAS	

## Add Income Thresholds

This option is used to enter/edit the income thresholds used in the medication copayment income exemption.

The thresholds are determined and released by VBA (Veterans Benefits Administration) December 1 of each year. These are the same thresholds used for A&A pensions.

Once the ADDITIONAL DEPENDENT AMOUNT is entered, the amount for each additional dependent can be automatically calculated when the copayment income exemptions are built. However, if the amount for each additional dependent does not have to be calculated, the exemption can be built much faster; therefore, it is advantageous to enter the amount for each dependent.

In the event that the new income thresholds are released or entered after the normal effective date, this package was designed to note exemptions created with thresholds over one year old and to allow automatic recomputation of just those exemptions.

## **Print/Verify Patient Exemption Status**

This option will search the BILLING EXEMPTIONS file (#354.1) and compare the currently stored active exemption for each patient against what the system calculates to be the correct exemption status for the patient based on current data from the MAS files.

Once you select a date range, you are asked whether or not you wish to update each incorrect exemption status. If you enter NO, a list of discrepancies is printed without updating the incorrect statuses. If you enter YES, the same report will print and the statuses are updated. Initially, the report should be run without updating the exemptions.

The Manually Change Copay Exemptions (Hardship) option may also be used to update exemptions to the correct status one patient at a time.

This output requires 132 columns. You may wish to queue to print during non-work hours as it can be quite lengthy.

Medication Copayment Exemption Problem Report MAR 17, 1993 09:42 Page 1						
Patient	PT. ID	Error	Current Exemption	Computed Exemption	Action	
IBpatient,one IBpatient,two IBpatient,three	000-11-1111 000-22-2222 000-33-3333	Exemption incorrect	02/10/93 NO INCOME DATA 02/17/93 NO INCOME DATA 01/25/93 DIS. RETIREMENT	02/17/93 INCOME <pension< td=""><td>Nothing Updated</td></pension<>	Nothing Updated	
There were 3 discre	epancies found	l in 75 exemptions che	cked.			

# MCCR System Definition Menu

The MCCR System Definition Menu is locked with the IB SUPERVISOR security key.

## Enter/Edit Automated Billing Parameters

The Enter/Edit Automated Billing Parameters option is used to enter or edit the parameters that control automated third party billing. Only entries in the Claims Tracking module will be billed automatically. Currently, only inpatient stays, outpatient encounters, and prescription refills are included in automated billing.

Following is a brief description of the parameters.

### AUTO BILLER FREQUENCY

Number of days between each execution of the automated biller. For example, if the auto biller should run once a week, enter 7; if it should run every night, enter 1. If this field is left blank, the auto biller will never run.

### INPATIENT STATUS (AB)

This is the status that a PTF record must be in before the automated biller will attempt to create an inpatient bill. The PTF record must be closed before an automated bill can be created.

## AUTOMATE BILLING

This parameter controls the automated creation of bills. If this field is set to YES, the bills will be automatically created for possible billable events with no user interaction. If this field is left blank, the EARLIEST AUTO BILL DATE must be added to each event in Claims Tracking before a bill is automatically created by the auto biller.

### **BILLING CYCLE**

This is the maximum number of days allowed to be billed on a single bill. If this field is left blank, the date range will default to the event date through the end of the month in which the event took place or for inpatient interim bills, the next month after the last interim bill.

Claims Tracking events may be added to the list of events for which an auto bill should be created by adding a date to the EARLIEST AUTO BILL DATE in Claims Tracking. Events may be removed from the auto biller list by adding a REASON NOT BILLABLE or deleting the EARLIEST AUTO BILL DATE.

#### DAYS DELAY

This field controls the number of days after the end of the BILLING CYCLE that a bill should be created. This parameter is used at two different points to determine if a bill should be created. The first is when the Claims Tracking entry is first created. At that time, the EARLIEST AUTO BILL DATE will be set to the current date plus the number of DAYS DELAY. The second time this parameter is used is when the auto biller is trying to set up a date range for the events bill. In that case, DAYS DELAY is added to the BILLING CYCLE to determine if the correct amount of time has elapsed for the bill to be created.

For example, if DAYS DELAY is 3 and BILLING CYCLE is 10, a bill will not be created for at least 13 days after the initial entry was created in Claims Tracking. Inpatients are slightly different. If an inpatient is discharged, the auto biller will try to create a bill for that stay DAYS DELAY after the discharge date. The auto biller cannot, however, create a bill until the PTF record is closed. Therefore, the actual delay before bill creation for inpatient bills may be longer than DAYS DELAY.

## Charge Master Menu

## Enter/Edit Charge Master

This option is used for the maintenance of Third Party rates and charges. It contains the List Manager screens, which display all rate elements/fields. It also includes enter and edit actions so each element can be updated. All edit actions within these screens require the IB SUPERVISOR key.

### **Screen Descriptions**

#### Introduction Screen

This screen displays a brief description of the elements of the Charge Master that may be viewed/edited through this option. You can display/edit rate types, billing rates, charge sets, and rate schedules.

#### Rate Type Screen

This is a display/edit screen for Billing Rate Types. All Rate Types currently defined are displayed.

#### **Billing Rates Screen**

This is a display/edit screen for Billing Rates. All Billing Rates currently defined are displayed. Part of the definition of a Billing Rate includes what types of item the rate's charges are associated with (Billable Item) and how the charge should be calculated (Charge Method).

#### Charge Set Screen

This is a display/edit screen for Charge Sets. All Charge Sets currently defined will be displayed. These sets define a sub-set of charges for a Billing Rate. The editing of Charge Sets is restricted to non-critical elements if there are Charge Items defined for the set. Since Revenue Code and Bedsection are required to add charges to a bill, the Default Revenue Code and Default Bedsection are required unless these are defined for each individual Charge Item in the Set.

#### Charge Item Screen

This is a display/edit screen for Charge Items. These are the actual records of the item and its corresponding charge. This screen displays items that have active charges in a specified date range for the selected Charge Set. All active Charge Items are displayed for a Charge Set with a Billable Item of Bedsection. However, this screen has been specifically limited to displaying either one CPT or one AWP item at a time. The Effective Date is required for all entries and controls when the charge is active. Each item entry overrides any previously effective charge for the item. A Revenue Code is only required if the Revenue Code for the item is different from the Default Revenue Code of the Charge Set.

#### **Billing Regions Screen**

This is a display/edit screen for Billing Regions. All Billing Regions currently defined will be displayed. Billing Regions can be set-up which show the set of divisions that are billed the same charges for a particular Billing Rate. A Billing Region need only be defined if the charges for a rate vary by region/locality/division and more than one Region will be billed at the site. Currently only Billing Rates based on CPT charges may vary by region.

#### Rate Schedule Screen

This is a display/edit screen for Rate Schedules. These schedules link the charges and the types of bills they may be added to. All Rate Schedules currently defined are displayed. Rate Schedules must be defined for both inpatient and outpatient charges for a Rate Type and all Charge Sets that may be charged to that type of bill should be added. A Charge Set can set-up to be automatically added to bills or to require user input before the charges are added. The effective dates should only be added if there is a specific date that billing to the payer can start or stop.

#### Sample Screens

Introduction	<b>1</b>	3:09:26 Page: 1 of 1 IB SUPERVISOR key required to edit.
only authorized persons	may euit this data.	ID SOFERVISOR Rey required to edit.
Rate Type:	Type of Payer.	
Billing Rate:	Type of Charge.	
Charge Set:	Charges for a spec type of event to b	ific Billing Rate, broken down by e billed/charged.
	Charge Item:	The individual items for a Set
	Billing Region:	and their charge amounts. The region or divisions the charges apply to.
Rate Schedule:	Definition of char	ges billable to specific payers.
	Link between Charg	e Sets and Rate Types.
		is set for a bill, the
		be used to find all charges to
	add to the bill.	
Enter ?? for m		
RS Rate Schedules	11	
CS Charge Sets	BR Billing Rates	
Select Action: Quit//		

May 29, 1997 13:14:25 Page: Rate Types 1 of 5 This is a Standard file with entries released nationally. Rate Type: CHAMPUS Bill Name: CHAMPUS AR Category: CHAMPUS Abbreviation: CHAMPUS Who's Respns: INSURER Third Party?: YES RI Statement?: YES Inactive: NSC Statement?: YES Rate Type: CHAMIFVA NELLE. Bill Name: REIMBURSABLE INS. AR Category: CHAMIFVA Who's Respns: INSURER Rate Type: CHAMPVA REIMB. INS. AR Category: CHAMPVA THIRD PARTY Abbreviation: REIM INS Third Party?: YES Third Party?: YES RI Statement?: YES Inactive: NSC Statement?: YES Rate Type: CRIME VICTIM Bill Name: THIRD PARTY AR Category: CRIME OF PER.VIO. Abbreviation: CRIME Who's Respns: INSURER Third Party?: YES RI Statement?: Inactive: NSC Statement?: YES Enter ?? for more actions +ED Edit Rate Type MS Main Screen EX Exit Select Action: Next Screen//

May 29, 1997 13:16:47 Billing Rates Page: 1 of 1 Abbrv Distrb Bill Item Chg Mthd Rate IA NATIONAL BEDSECTION COUNT TORT NATIONAL BEDSECTION COUNT VA COST NATIONAL VA COS INTERAGENCY TORTIOUSLY LIABLE VA COST VA COST AMBULATORY SURGERYASCLOCALCPTAVERAGE WHOLESALE PRICEAWPLOCALNDC #CMACCMACLOCALCPT COUNT AMBULATORY SURGERY QUANTITY CMAC COUNT Enter ?? for more actions MS Main Screen ED Edit Rate EX Exit Select Action: Quit//

Charge Sets	May 29, 1997 1	3:19:06	Page	e: 1 of 2
		De	fault	
Charge Set	Bill Event Typ	e Rv Cd	Bedsection	Region
Billing Rate: AMBU	ILATORY SURGERY			
AMB SURG REGION 1	PROC	500	OUTPATIENT	
AMB SURG REGION 2		490	OPT DNTL	
AMB SONG REGION 2	FROC	490	OFI DNIL	
Billing Rate: INTE	CRAGENCY			
IA-INPT	INPT BEDS	001		
IA-OPT DENTAL	OPT VST DT	512		
IA-OPT VST	OPT VST DT	500		
IA-RX FILL	RX FILL	257		
Billing Rate: TOR	TOUSLY LIABLE			
TL-INPT (INCLUSIVE)	INPT BEDS	001		
TL-INPT (NPF)	INPT BEDS INS			
TL-INPT (PF)	INPT BEDS PRO			
TL-CAT C OPT COPAY	OPT VST DT	500		
TL-OPT DENTAL	OPT VST DT	512		
+ Enter ?? for more				
CI Charge Items H		ns	BR Billing	Rates
ED Edit Charge Set M			EX Exit	
Select Action: Next Screen				

Charge Items	May 29, 1997 13:25:	32	Page:	1 of 1
BEDSECTION items billable to	Charge Set TL-INPT	(INCLUS	IVE) on 05/29/	/97
Default Revenue Code: 001				
Charge Item	Unit Charge	Rv Cd	Effective	Inactive
ALCOHOL AND DRUG TREATMENT	300.00		05/27/97	
BLIND REHABILITATION	973.00		10/01/96	
GENERAL MEDICAL CARE	1046.00		10/01/96	
INTERMEDIATE CARE	428.00		10/01/96	
NEUROLOGY	1014.00		10/01/96	
NURSING HOME CARE	288.00		10/01/96	
PSYCHIATRIC CARE	501.00		10/01/96	
REHABILITATION MEDICINE	822.00		10/01/96	
SPINAL CORD INJURY CARE	977.00		10/01/96	
SURGICAL CARE	1923.00		10/01/96	
Enter ?? for more				
CD Change Dates CI	-		Billing Item	Edit
ED Edit Charge Item MS	Main Screen	ΕX	Exit	
Select Action: Quit//				

Billing RegionsMay 29, 1997 13:34:3Sets of divisions covered by the same charges RegionDivision	38	Page:	1 of	1
No Billing Regions defined				
Enter ?? for more actions				
ED Edit Region MS Main Screen Select Action: Quit//	ΕX	Exit		

Rate Schedules May	7 29, 1997 13:37:01	Page:	1 of 4
Link types of payers and charges	3		
Schedule Bill Svs	Charge Set(s)	Effectiv	Inactive Adj
CRIME VICTIM: Inpatient			
CV-INPT INPT	TL-INPT (NPF)		
	TL-INPT (PF)		
CRIME VICTIM: Outpatient			
CV-OPT	TL-OPT VST		
	TL-RX FILL		
DENTAL: Outpatient			
DNTL-OPT DENTAL	TL-OPT DENTAL		
HUMANITARIAN: Inpatient			
HMN-INPT INPT	TL-INPT (INCLUSIVE)		
HUMANITARIAN: Outpatient			
HMN-OPT	TL-OPT VST		
	TL-RX FILL		
+ ~ charges not auto add			>>>
	ain Screen EX	Exit	
Select Action: Next Screen//			

## **Print Charge Master**

This option provides reports for all elements of the Charge Master and maintenance of Third Party rates. The full Charge Item report could be lengthy if many items have been added, such as CMAC (CHAMPUS Maximum Allowable Charges) charges.

Sample	Output
--------	--------

RATE TYPE LIST						MAY 27,199	7 08:4	
								NSC
				THIRD PARTY	ACCOUNTS RECEIVABLE	WHO'S	REIMB	STATEMENT ON UB
NAME	BILL NAME	INACTIVE	ABBREVIATION	BILL?	CATEGORY	RESPONSIBLE	INS?	BILLS
NAME	BILL NAME	INACIIVE	ADDREVIATION	DILL:	CAILGORI	RESPONSIBLE	111.5 :	61119
CHAMPUS	CHAMPUS		CHAMPUS	YES	CHAMPUS	INSURER	YES	YES
CHAMPVA REIMB. INS.	REIMBURSABLE INS.		REIM INS	YES	CHAMPVA THIRD PARTY	INSURER	YES	YES
CRIME VICTIM	THIRD PARTY		CRIME	YES	CRIME OF PER.VIO.	INSURER	NO	YES
DENTAL	DENTAL		DENTAL	NO	EMERGENCY/HUMANITARI	PATIENT	YES	YES
HUMANITARIAN	HUMANITARIAN		HUMAN	NO	EMERGENCY/HUMANITARI	PATIENT	NO	NO
INTERAGENCY	INTERAGENCY		INTER	YES	INTERAGENCY	OTHER (INST		YES
MEANS TEST/CAT. C	MEANS TEST/CAT. C	NO	MT/CAT C	NO	C (MEANS TEST)	PATIENT	NO	YES
MEDICARE ESRD	MEDICARE ESRD		MEDICARE	YES	INTERAGENCY	OTHER (INST	NO	YES
MILITARY	MILITARY	NO	MIL	YES	INTERAGENCY	OTHER (INST		YES
NO FAULT INS.	NO FAULT INS.		NO FAULT	YES	REIMBURS.HEALTH INS.	INSURER	NO	YES
REIMBURSABLE INS.	REIMBURSABLE INS.		REIM INS	YES	REIMBURS.HEALTH INS.	INSURER	YES	YES
SHARING AGREEMENT	SHARING AGREEMENT		SHARING	YES	SHARING AGREEMENTS	OTHER (INST		YES

## Activate Revenue Codes

The Activate Revenue Codes option allows users to activate the revenue codes which their sites have chosen to use for third party billing.

The revenue codes are provided by the National Uniform Billing Committee. The full set of 999 codes is sent to each site. All codes have an INACTIVE status when received. The site chooses which codes they wish to use for billing purposes by activating them through this option. Some of the codes are reserved for national assignment (no definition as yet). These reserve codes cannot be activated. Only activated revenue codes may be selected during the billing process.

Adding codes to or deleting them from the REVENUE CODE file is NOT allowed.

## Enter/Edit Billing Rates

The Enter/Edit Billing Rates option is used to edit billing rates for per diem rates; the Medicare deductible (this is the only place the Medicare deductible is entered); the HCFA ambulatory surgery rates, pharmacy copayment amounts, and CHAMPVA subsistence rates that are used in the automatic calculation of costs when preparing a third party bill.

Although the option allows entry of new rates, it should only be used for editing and for the entry of duplicate rates. Duplicate rates are those where two different rates are used for the same revenue code/bedsection/effective date dependent on payor. All other new billing rates should be entered through the Fast Enter New Billing Rates option.

If YES is answered at the "NON-STANDARD RATE" prompt, that billing rate will only be used with insurance companies where the selected revenue code has been listed in the DIFFERENT REVENUE CODES TO USE field of the INSURANCE COMPANY file.

You may enter an additional amount as well as the basic amount to be charged for all rates. This is a fixed additional dollar amount that will be added to the basic charge after it has been computed. An example would be the additional charge of \$200 added to HCFA Ambulatory Surgery rate groups for inter-ocular lens implants.

Accuracy in entering billing rates is critical. Incorrect entries will result in erroneous bills. After new rates are entered, it is suggested you print the Billing Rates List (Billing Rates List option on the Management Reports Menu) to verify that all entries are correctly recorded.

## Flag Stop Codes/Dispositions/Clinics

Outpatient encounters recorded in the Scheduling package as either registrations or "stand-alone" stop codes will be billed automatically as those events are checked out. The Flag Stop Codes/Dispositions/Clinics option is used to flag/unflag those stop codes and dispositions which should not be billed. The option may also be used to flag clinics where Means Test billing is not appropriate.

If you make more than one selection, you will be given the opportunity to review the selections and deselect any, if necessary. All selections will be assigned the same effective date and billable status.

Note that once a selection has been flagged as non-billable, it may later be flagged as billable if it is subsequently determined it would be appropriate to continue billing.

## Flag Stop Codes/Clinics for Third Party

*Non-billable* stop codes or clinics are those that should not be billed to a Third Party payer. By default, if a stop code or clinic is non-billable, it will not be billed by the auto biller; and therefore, is non-auto billable.

*Non-auto billable* stop codes or clinics are those that may be billable to a Third Party payer, but the auto biller should not be used for billing. These are visits that may need more research than can be performed by the auto biller to determine if they *are* billable.

These parameters are flagged by date and may be inactivated and reactivated.

## Insurance Company Entry/Edit

The Insurance Company Entry/Edit option is used to enter new insurance companies into the INSURANCE COMPANY file and edit data on existing companies. An insurance company must be in the INSURANCE COMPANY file before it can be entered into a patient's record.

When entering new insurance companies, you will be prompted for the company street address, city, and whether or not the company will reimburse for treatment.

Following is a listing of the actions found on the screen in this option and a brief description of each. Once an action has been selected, <??> may be entered at most of the prompts that appear for lists of acceptable responses or instruction on how to respond.

#### **Insurance Company Editor Screen**

Once the insurance company is selected, this screen is displayed listing the following groups of information for that company: billing parameters, main mailing address, inpatient claims office data, outpatient claims office data, prescription claims office data, appeals office data, inquiry office data, remarks, and synonyms.

BP Billing Parameters - Allows you to add/edit the billing parameters for the selected insurance company.

MM Main Mailing Address - Allows you to add/edit the company's main mailing address. The address entered here will automatically be entered for the other office addresses.

IC Inpt Claims Office - Allows you to add/edit the company's inpatient claims office name, address, phone and fax numbers.

OC Opt Claims Office - Allows you to add/edit the company's outpatient claims office name, address, phone and fax numbers.

PC Prescr Claims Of - Allows you to add/edit the company's prescription claims office name, address, phone and fax numbers.

AO Appeals Office - Allows you to add/edit the company's appeals office name, address, phone and fax numbers.

IO Inquiry Office - Allows you to add/edit the company's inquiry office name, address, phone and fax numbers.

RE Remarks - Allows the user to enter comments concerning the selected insurance company.

SY Synonyms - Allows you to add/edit any synonyms for the selected company.

EA Edit All - Lists editable fields line by line for quick data entry.

AI (In)Activate Company - Allows you to activate/inactivate the selected insurance company. This may be used to inactivate duplicate companies in the system. When an insurance company is no longer valid, it is important to inactivate the company rather than delete it from the system. The IB INSURANCE SUPERVISOR security key is required. Once a company has been inactivated, it may not be selected when entering billing information.

You may also obtain a report of patients insured by a given company through this action.

CC Change Insurance Co. - Allows you to change to another company without returning to the beginning of the option.

DC Delete Company - Allows you to delete an entry from the INSURANCE COMPANY (#36) file. If claims have been submitted to the company, another company must be selected in which to point all claims and receivables information.

*PL Plans (accesses Insurance Plan List screen)* - Allows you to display and change plan attributes associated with the insurance company.

### **Insurance Plan List Screen**

This screen lists all plans (active and inactive, group and individual) for the selected insurance company.

### Actions

*VP View/Edit Plan (accesses the View/Edit Plan screen)* - Allows you to display/change plan detailed information.

IP Inactive Plan - Allows you to inactivate an insurance plan, or move subscribers from multiple insurance plans into one master plan.

*AB* Annual Benefits - (accesses Annual Benefits Editor screen) - Used to enter annual benefits data for the selected policy.

#### **Annual Benefits Editor Screen**

Once the benefit year is selected, this screen is displayed listing all the benefits for the selected insurance policy and benefit year. Benefit categories may include inpatient benefits, outpatient benefits, mental health, home health care, hospice, rehabilitation, and IV management.

#### Actions

- PI Policy Information Allows entry/edit of maximum out of pocket and ambulance coverage.
- IP Inpatient Allows entry/edit of inpatient benefits data.
- OP Outpatient Allows entry/edit of outpatient benefits data.
- MH Mental Health Allows entry/edit of mental health inpatient and outpatient benefits data.
- HH Home Health Allows entry/edit of home health care benefits data.
- HS Hospice Allows entry/edit of hospice benefits data.
- RH Rehab Allows entry/edit of rehabilitation benefits data.
- IV IV Mgmt. Allows entry/edit of intravenous management benefits data.
- EA Edit All Lists editable fields line by line for quick data entry.
- CY Change Year Allows you to change to another benefit year.

#### View/Edit Plan Screen

This screen displays plan information for viewing/editing including utilization review info, plan coverage limitations, annual benefit dates, user information, and plan comments.

#### Actions

- PI Policy Information Allows entry/edit of maximum out of pocket and ambulance coverage.
- UI UR Info Allows entry/edit of utilization review information.
- CV Add/Edit Coverage Allows you to add or edit coverage limitations for a specific plan.
- PC Plan Comments Allows editing of comments for the plan.
- IP Inpatient Allows entry/edit of inpatient benefits data.

*AB* Annual Benefits - (accesses Annual Benefits Editor screen) - Used to enter annual benefits data for the selected policy.

CP Change Plan - Allows you to select another plan for this insurance company without having to exit back to the previous screen.

#### Sample Screen

Insurance Company Editor May 30, 1997 10:3 Insurance Company Information for: FOUNDATION	
Type of Company: CHAMPUS	Currently Active
Billing Parameters	3
Signature Required?: NO	Attending Phys. ID:
Reimburse?: WILL REIMBURSE	Hosp. Provider No.:
Mult. Bedsections:	Primary Form Type:
Diff. Rev. Codes:	Billing Phone:
One Opt. Visit: NO	Verification Phone:
Amb. Sur. Rev. Code:	Precert Comp. Name:
Rx Refill Rev. Code:	Precert Phone:
Filing Time Frame:	Bin Number:
+ Enter ?? for more actions	>>>
BP Billing Parameters AO Appeals Office	AI (In)Activate Company
MM Main Mailing Address IO Inquiry Office	CC Change Insurance Co.
IC Inpt Claims Office RE Remarks	DC Delete Company
OC Opt Claims Office SY Synonyms	PL Plans
PC Prescr Claims Of EA Edit All	EX Exit
Select Action: Next Screen//	

## List Flagged Stop Codes/Dispositions/Clinics

The List Flagged Stop Codes/Dispositions/Clinics option is used to generate a list of all stop codes, dispositions, and clinics which have been flagged as not being billable for Means Test billing.

You are prompted for the effective date of the list and a device. The output contains a separate page for non-billable dispositions, stop codes, and clinics.

	=======
LIST OF NON-BILLABLE DISPOSITIONS As Of: 12/16/93	
Page: 1	
Run Date: 1	LZ/16/93
DEAD ON ARRIVAL	
LIST OF NON-BILLABLE CLINIC STOP CODES As Of: 12/16/93	
Page: 2	2
Run Date: 1	
EMPLOYEE HEALTH	
LIST OF NON-BILLABLE CLINICS	
As Of: 12/16/93	
Page: 3	
Run Date: 1	L2/16/93
ALLERGY RESEARCH	

## List Flagged Stop Codes/Clinics for Third Party

This output is used to generate a list of all stop codes and clinics that are flagged through the Flag Stop Codes/Clinics for Third Party option as *non-billable* or *non-auto billable*. These flags can be deactivated and reactivated through the above mentioned option.

*Non-billable* stop codes or clinics are those that should not be billed to a Third Party payer. By default, if a stop code or clinic is non-billable, it will not be billed by the auto biller; and therefore, is non-auto billable.

*Non-auto billable* stop codes or clinics are those that may be billable to a Third Party payer, but the auto biller should not be used for billing. These are visits that may need more research than can be performed by the auto biller to determine if they *are* billable.

	AGGED FOR THIRD PARTY BILLING 10/01/96
	Page: 1 Run Date: 10/01/96
NON-D	ILLABLE
NON-P	TTTYPTF
AMPUTATION CLINIC CARDIOVASCULAR NUCLEAR MED CWT/TR-HCMI EMPLOYEE HEALTH RMS COMPENSATED WORK THERAPY RMS INCENTIVE THERAPY RMS VOCATIONAL ASSISTANCE TELEPHONE TRIAGE TELEPHONE/ANCILLARY TELEPHONE/DIAGNOSTIC TELEPHONE/DRUG DEPENDENCE TELEPHONE/MEDICINE	CARDIAC SURGERY CWT SUBSTANCE ABUSE CWT/TR-SUBSTANCE ABUSE ENT RMS COMPENSATED WORK THERAPY RMS INCENTIVE THERAPY RMS VOCATIONAL ASSISTANCE TELEPHONE/ALCOHOL DEPENDENCE TELEPHONE/DENTAL TELEPHONE/DENTAL TELEPHONE/GENERAL PSYCHIATRY TELEPHONE/PROSTHETICS/ORTHOTIC
Enter RETURN to continue or '^' to exit	: <ret></ret>
	AGGED FOR THIRD PARTY BILLING 10/01/96
	Page: 2 Run Date: 10/01/96
TELEPHONE/PTSD TELEPHONE/SPECIAL PSYCHIATRY TELEPHONE/SURGERY	TELEPHONE/REHAB AND SUPPORT TELEPHONE/SUBSTANCE ABUSE
NOT AUT	O BILLED
GENERAL MEDICINE	

LIST OF CLINICS FLAGGED FOR THIRD PARTY BILLING As Of: 10/01/96 Page: 3 Run Date: 10/01/96 NON-BILLABLE No clinics are flagged as NON-BILLABLE NOT AUTO BILLED GENERAL MEDICAL

## **Billing Rates List**

The Billing Rates List option will print a list of billing rates for a selected date range. It is an efficient way to verify that all billing rate entries have been entered correctly.

The output generated by this option displays the CHAMPVA, Health Care Finance Administration (HCFA) ambulatory surgery rates, Medicare deductible, and copayments. The effective date, amount (basic rate), and additional amount will be shown for each rate, if applicable. Certain ambulatory surgeries may be billed at the HCFA rate. The amount shown (if any) in the "Additional Amount" column is an extra amount which may be charged for all procedures within that rate group. The amount shown under "Inpatient Per Diem" and "NHCU Per Diem" is the daily charge for Category C patients.

Any billing rate that is effective for any date within the selected range is displayed. If more than one rate was effective within the date range, both rates are displayed.

JUN 11,1997 **	-	Rates Listing <sup>3</sup>				PAGE 1	
	R	ates in effect	: from:	JAN 01	, 1997		
			to:	JUN 11	, 1997		
=======================================							==
CHAMPVA LIMIT	7		7				
		Additional	Amount				
OCT 01, 1991	\$25						
CHAMPVA SUBSISTENCE							
Effective Date	Amount	Additional	Amount				
OCT 01, 1994	\$9.50						
HCFA AMB. SURG. RATE							
Effective Date	Amount	Additional	Amount				
JAN 01, 1992	\$285						
HCFA AMB. SURG. RATE	2						
Effective Date		Additional	Amount				
JAN 01, 1992	\$382	maarcromar	1 millo all c				
07111 01, 1992	Y J U Z						

\*\*\*Billing Rates Listing\*\*\* JUN 11,1997 PAGE 2 Rates in effect from: JAN 01, 1997 to: JUN 11, 1997 HCFA AMB. SURG. RATE 3 Effective Date Amount Additional Amount JAN 01, 1992 \$438 HCFA AMB. SURG. RATE 4 Effective Date Amount Additional Amount JAN 01, 1992 \$539 HCFA AMB. SURG. RATE 5 Effective Date Amount Additional Amount JAN 01, 1992 \$615 HCFA AMB. SURG. RATE 6 Additional Amount Effective Date Amount JAN 01, 1992 \$580 \$200

JUN 11,1997 ***	2	tes Listing <sup>,</sup> es in effect	from:	JAN 01, JUN 11,		PAGE 3	
HCFA AMB. SURG. RATE Effective Date JAN 01, 1992	Amount	Additional	Amount		=====		
HCFA AMB. SURG. RATE Effective Date JAN 01, 1992	Amount		Amount				
HCFA AMB. SURG. RATE Effective Date JAN 01, 1992	-	Additional	Amount				
INPATIENT PER DIEM Effective Date OCT 01, 1990	Amount \$10	Additional	Amount				

\*\*\*Billing Rates Listing\*\*\* JUN 11,1997 PAGE 4 Rates in effect from: JAN 01, 1997 to: JUN 11, 1997 MEDICARE DEDUCTIBLE Effective Date Amount Additional Amount JAN 01, 1996 \$736 NHCU PER DIEM Effective Date Amount Additional Amount OCT 01, 1990 \$5 NSC PHARMACY COPAY Amount Effective Date Additional Amount OCT 01, 1992 JUN 09, 1997 \$2 \$5.00 \$2.00 SC PHARMACY COPAY Amount Additional Amount Effective Date OCT 01, 1990 \$2

## MCCR Site Parameter Enter/Edit

The MCCR Site Parameter Enter/Edit option allows the user to define and edit the MCCR site specific billing parameters. The parameters are displayed upon entering the option. They are divided into groups for editing. Each group is labeled with a number to the left of the data items. Some values may be filled in by the system.

**Group 1:** The medical center name is automatically filled in and is not editable. The federal tax number is the tax ID# assigned to the medical center and is a required field. There may be more than one Blue Cross/Blue Shield provider number assigned to a site for different categories of care. The main Blue Cross/Blue Shield provider number should be entered here. This is a required field. The Medicare provider number is furnished to your facility by Medicare. The MAS Service Pointer is Medical Administration Service the way it is entered in your HOSPITAL SERVICE file. The default division will appear as the default to the division question when entering Billable Ambulatory Surgical Codes on a bill.

**Group 2:** The name and title of bill signer will appear on the third party billing form. The billing supervisor name does not appear on the form. This is used in conjunction with the Bill Cancellation and Bill Disapproval Mail Groups. If these groups are not specified, the billing supervisor will be one of the few recipients of both messages.

**Group 3:** The MULTIPLE FORM TYPES parameter should be set to YES if your facility uses more than one health insurance billing form. UB forms and HCFA-1500 are the forms currently available. If this field is left blank or answered NO, only UB forms will be allowed. Beginning with version 1.5 of Integrated Billing, the review step of creating a bill has been eliminated. If the CAN INITIATOR AUTHORIZE parameter is set to YES and the initiator holds the IB AUTHORIZE security key, the initiator of the bill will be allowed to authorize the bill. If this parameter is set to NO, another user who holds the IB AUTHORIZE key will have to authorize the bill.

The CAN CLERK ENTER NON-PTF CODES parameter affects editing of diagnosis and procedure codes on inpatient bills. If this parameter is set to YES, diagnosis and procedure codes not found in the PTF record may be entered into the billing record. The ASK HINQ IN MCCR parameter, if set to YES, will allow the billing clerk to enter a request in the HINQ Suspense file while entering a bill for a patient whose eligibility has not been verified. If set to YES, the USE OP CPT SCREEN parameter will allow the Current Procedural Terminology Codes Screen for outpatient bills to be displayed on Billing Screen 5. The date range of this listing will be determined by the OP VISIT DATE(S) on file in the bill. If there are none, the STATEMENT COVERS FROM and TO dates will be used to determine which CPT codes can be selected for inclusion in the bill.

When billing Billable Ambulatory Surgical Codes (BASC), the entry at the DEFAULT AMB SURG REV CODE parameter will be the default revenue code stored in the bill. If this is not appropriate for any particular insurance company, the AMBULATORY SURG. REV. CODE field in the INSURANCE COMPANY file may be entered and used for that particular insurance company entry.

CPT procedures may be stored as ambulatory procedures in the SCHEDULING VISITS file (using the Add/Edit Stop Code option), and they may be stored in the billing record as procedures to print on a bill. There is now a two way sharing of information between these two files. If the TRANSFER PROCEDURES TO SCHED parameter is answered YES, as CPT procedures that are also ambulatory procedures are entered into a bill, the user will be prompted to indicate whether they should also be transferred to the SCHEDULING VISITS file. Conversely, the USE OP CPT SCREEN parameter allows importing of ambulatory procedures into a bill. Only CPT procedures that are either Billable Ambulatory Surgical Codes or nationally or locally active ambulatory procedures may be transferred.

The per diem start date is the date that your facility informed Category C patients of the new per diem charges and began per diem billing. This field represents the earliest date for which the hospital or nursing home per diem charge may be billed to a Category C patient. This billing is mandated by Public Law 101-508, which was implemented on November 5, 1990. Please note that per diem billing will not occur if this field is blank.

A default revenue code, diagnosis code, and CPT procedure code can be set to be used on every bill that has prescription refills. The revenue code default will be overridden by the PRESCRIPTION REFILL REV. CODE for an insurance company, if one exists. Only activated revenue codes can be entered.

Set the SUPPRESS MT INS BULLETIN parameter to YES to suppress the bulletin sent when any Means Test charge covered by the patient's health insurance is billed.

Group 4: The first parameter in this group, if set to YES, will allow

printing of "001" next to the total charges on the bill. This number is the revenue code for total charges. If the HOLD MT BILLS W/INS parameter is answered YES, automated Category C bills will automatically be placed on hold if the patient has active insurance. The bills may be released to Accounts Receivable after claim disposition from the insurance company. The next parameter allows the user to enter remarks to appear on every printed UB billing form type. The UB-92 Address Col and HCFA 1500 Addr Col parameters determine where the mailing address will begin printing on the billing form. The cancellation remark is the message which will be sent to Fiscal Service every time a bill is cancelled in MAS.

The next two parameters in this group allow mail groups to be set up so that whenever a bill is cancelled or disapproved, members of these groups are notified via electronic mail. If these groups are not specified, only the billing supervisor, user who cancelled/disapproved, and the initiator of the bill (for disapproval message only) will be notified. The Copay Background Error group is the mail group that will receive mail messages from the IBE filer when an unsuccessful attempt to file is detected. The Category C Billing mail group members will receive messages when Means Test/Category C billing processing errors have been encountered, and when movements and Means Tests for Category C patients have been edited or deleted. The mail groups must have been established through MailMan in order to be entered at these prompts.

**Group 5:** The agent cashier's mailing symbol, complete address, and telephone number are specified here. The street address will not appear on the screen. All billing payments made to the site should be received at the agent cashier's office.

The default form type is the form most commonly used at your facility (UB-82 or UB-92). All new bills and all follow-up bills will be printed on this form unless the primary insurer has the other UB form defined as their form type. The DEFAULT FORM TYPE parameter helps to control the transition between the UB-82 and the UB-92.

The MCCR System Definition Menu and this option is locked with the IB SUPERVISOR security key.

If necessary, please refer to the Data Supplement at the end of this option documentation for an explanation of the required response for each parameter.

Sample Screen

	MEDICAL CARE	COST RECOVERY PA	ARAMETER ENTER/EDIT	
[1]		1029765384123	Federal Tax # : Medicare Number : Default Division :	12332143
[2]	Bill Signer Name : Billing Supervisor :		Title: CHIEF, MAS	
[3]	Use OP CPT Screen? : Xfer Proc to Sched?: Default RX Rev. Cd :	UNSPECIFIED UNSPECIFIED YES 257 Supp:	Initiator Authorize: Ask Hinq in MCCR?: Default ASC Rev. Cd: Per Diem Start Date: ress MT Ins Bulletin: Default RX CPT Cd:	UNSPECIFIED 490 NOV 5, 1990 UNSPECIFIED
[4]	Cancellation Remark:	TEST BILL TESTING	Hold MT Bills W/Ins: UB-92 Address Col: HCFA 1500 Addr Col: Disap. Mailgroup: Cat C Mailgroup:	UNSPECIFIED 25
	Agent Cashier : Phone : er 1-5 to EDIT, or '^		Default Form Type :	UB-92

## DATA SUPPLEMENT

AGENT CASHIER MAIL SYMBOL	Mailing symbol of agent cashier at your facility.
AGENT CASHIER STREET ADDRESS	Mailing address of agent cashier at your facility.
AGENT CASHIER CITY AGENT CASHIER STATE	
AGENT CASHIER ZIP CODE	
AGENT CASHIER PHONE NUMBER	Telephone number of agent cashier at your facility.
ASK HINQ IN MCCR	YES or NO: Allow billing clerk to enter a request in the HINQ Suspense file while entering a bill for a patient whose eligibility is not verified.
BILL CANCELLATION MAIL GROUP	Specify the mail group you want notified whenever a third party bill is cancelled.
BILL DISAPPROVED MAIL GROUP	Specify the mail group you want notified whenever a third party bill is disapproved.
BILLING SUPERVISOR NAME	Name of billing supervisor at your facility.
BLUE CROSS/SHIELD PROVIDER #	Main provider number (3 - 13 characters).
CAN CLERK ENTER NON-PTF CODES	YES or NO - Can diagnosis and procedure codes not found in the PTF record be entered into the billing record.
CAN INITIATOR AUTHORIZE	YES or NO - Beginning with Version 1.5 of Integrated Billing, the review step of creating a bill has been eliminated. If this parameter is answered YES and the initiator holds the IB AUTHORIZE key, the initiator of the bill will be allowed to authorize the bill. If this field is answered NO, another user who holds the IB AUTHORIZE key must authorize the bill.

CANCELLATION REMARK FOR FISCAL	Remark (reason for cancellation, 3-75 characters) which will be sent to Fiscal Svc. every time a bill is cancelled in MAS.
CATEGORY C BILLING MAIL GROUP	Members of this mail group will receive messages when Means Test/Category C billing processing errors have been encountered, and when movements and Means Tests for Category C patients have been edited or deleted.
COPAY BACKGROUND ERROR GROUP	This is the mail group that will receive mail messages from the IBE filer when an unsuccessful attempt to file is detected.
DEFAULT AMB SURG REV CODE	When billing BASCs (Billable Ambulatory Surgical Codes), this will be the default revenue code stored in the bill. If this is not appropriate for any particular insurance company, the AMBULATORY SURG. REV. CODE field in the INSURANCE COMPANY file may be used for that particular insurance company entry.
DEFAULT DIVISION	This field will appear as the default answer to the division question when entering Billable Ambulatory Surgeries on a bill.
DEFAULT FORM TYPE	Enter the form type most commonly used at your facility. Choose from UB-82 or UB-92.
DEFAULT RX REFILL CPT	Enter a CPT procedure code that should be printed on every bill that contains RX refills. If entered, this procedure will automatically be added to every bill that has a prescription refill.
DEFAULT RX REFILL DX	Enter a diagnosis code that should be added to every RX refill bill. If entered, this diagnosis will automatically be added to every bill that has a prescription refill.
DEFAULT RX REFILL REV CODE	Enter the revenue code that should be used for RX refills. This default will be over-ridden by the PRESCRIPTION REFILL REV. CODE for an insurance company, if one exists. Only activated revenue codes can be selected.

FEDERAL TAX NUMBER	Enter the federal tax number for your facility in NN- NNNNNN format.
HCFA 1500 ADDRESS COLUMN	This is the column the mailing address should begin printing on row 1 of the HCFA-1500 form.
HOLD MT BILLS W/INS	If this parameter is answered YES, the automated Category C bills will automatically be placed on hold for patients with active insurance. The bills may be released to Accounts Receivable after claim disposition from the insurance company.
MAS SERVICE POINTER	Medical Administration Service as it is entered in your HOSPITAL SERVICE file.
MEDICARE PROVIDER NUMBER	Provided by Medicare to your facility (1-8 characters). This number will print in Form Locator 7 on the UB-82 form.
MULTIPLE FORM TYPES	YES or NO - Set this field to YES if your facility uses more than one type of health insurance form. The UB forms and the HCFA-1500 are the form types currently available. If this parameter is set to NO or left blank, only UB forms will be allowed.
NAME OF CLAIM FORM SIGNER	Name of person responsible for signing
PER DIEM START DATE	This is the date that your facility informed Category C patients of the new per diem charges and began per diem billing. Per diem billing will not occur if this field is left blank.
PRINT '001' FOR TOTAL CHARGES	YES or NO - Print '001' (revenue code for total charges) next to total charges on third party bill.
REMARKS TO APPEAR ON EACH FORM	Facility specific remarks to print on every UB type bill.
SUPPRESS MT INS BULLETIN	YES or NO - Set this parameter to YES to suppress the bulletin sent when any Means Test charge covered by the patient's health insurance is billed.

TITLE OF CLAIM FORM SIGNER	Title of person responsible for signing
TRANSFER PROCEDURES TO SCHED	YES or NO - If this parameter is answered
UB-92 ADDRESS COLUMN	This is the column on which the mailing address should begin printing on the UB-92.
USE OP CPT SCREEN	YES or NO - Allow Current Procedural Terminology Codes Screen to appear when editing procedure codes on Screen 5. The screen will list CPT codes for the dates associated with the bill.

## Purge Insurance Buffer

When a Buffer entry is processed, most of the data is immediately deleted from that entry leaving only a stub entry for tracking and reporting purposes. This option deletes Insurance Buffer entries that were processed (accepted or rejected) before the selected date. A minimum of 1 year of buffer processed records is maintained on line; therefore, the latest selectable date is one year prior to the current date.

#### Sample Screen

#### INSURANCE BUFFER PURGE

This option will purge Buffer file records Processed before a given date. When a Buffer record is Processed a stub entry remains in the Buffer file for tracking and reporting purposes. This option deletes all stub entries of Buffer records processed at least a year ago. Once a record is purged, it can not be retrieved and will no longer be included in Buffer reports. To maintain a record of the Buffer activity, consider printing the Buffer reports for the date range you are going to be purging.

Purge Buffer Records Processed Before: Nov 05, 1997// 6/1/97 (JUN 01, 1997)

Ok to Purge Buffer records Processed before Jun 01, 1997? y YES

Purge of Insurance Buffer queued for this evening at 8:00pm.

## MCCR Site Parameter Display/Edit

Parameter Group IB Site Parameters Claims Tracking Parameters Third Party Auto Billing Parameters Security Key Required IB SUPERVISOR IB CLAIMS SUPERVISOR IB SUPERVISOR

This option consolidates parameters from the Enter/Edit IB Site Parameters, MCCR Site Parameter Enter/Edit, Claims Tracking Parameter Edit, and Enter/Edit Automated Billing Parameters options. The initial screen lists three parameter groups.

Following is a list of the screens, the actions they provide, and a brief description of each action. Actions shown in *italics* access other screens.

#### MCCR Site Parameters Screen

*IB Site Parameters* - accesses the IB Site Parameter screen which displays general Integrated Billing site parameters.

*Claims Tracking Parameters* - accesses the Claims Tracking Parameters screen which displays parameters specific to the set-up and control of Claims Tracking functions.

*Third Party Auto Billing Parameters* - accesses the Automated Billing Parameters screen which displays the control parameters for the Third Party Automated Biller.

#### **IB Site Parameters Screen**

Descriptions for most of the parameters included on this screen can be found in the Enter/Edit IB Site Parameters and MCCR Site Parameter Enter/Edit option documentation. Following is a description of the six parameters (group 12) used to configure the Tricare Pharmacy billing interfaces that are user set. The other seven parameters in this group that appear on the right hand side of the screen are set by the system.

Rx Billing Port - This is the logical port that is opened to establish a TCP/IP connection with the RNA package to submit Pharmacy claims. This is normally a number between 2000 and 10000. The number that is selected is programmed into the RNA package, as this is the port that the RNA package constantly polls for input from VISTA. The Billing port must be entered to start the billing engine.

AWP Update Port - This is the logical port that is opened to establish a TCP/IP connection with the RNA package to receive AWP updates. This is normally a number between 2000 and 10000. This number is also programmed into the RNA package, as it is the port through which the RNA package transmits the AWP updates. This port number must be different from the Billing port number, or the background job to receive AWP updates will not be queued to run.

TCP/IP Address - This is the TCP/IP address used to reach the RNA package. This address is usually determined by the facility systems manager and supplied to RNA on the Plan Installation Worksheet. This address must be entered to start the billing engine.

Task UCI,VOL - This is UCI and Volume set on which the queued background jobs should run. If this field has no value (i.e., for Alpha sites), the jobs will be queued to run on the current UCI and Volume.

AWP Charge Set This is the Charge Set within the Charge Master which was used to load the AWP. The interface must know which Charge Set should be used to extract a unit price for a specific NDC number (drug). A valid Charge Set must be entered to start the billing engine.

Prescriber ID - This is the DEA number assigned to your facility, which you should determine prior to the installation of the RNA package. This number must be submitted with the Pharmacy Billing transaction. The number must be entered to start the billing engine.

Edit Set - This action allows you to view/edit the fields included in the 12 sets displayed.

## **Claims Tracking Parameters Screen**

Descriptions of the parameters included on this screen can be found in the Claims Tracking Parameter Edit option documentation.

Tracking - allows you to edit the data displayed under the Tracking Parameters heading. These parameters control which episodes of care are added to Claims Tracking.

Random Sample - allows you to edit the data displayed under the Random Sample Parameters heading. These parameters control the selection of random samples.

General - allows you to edit the data displayed under the General Parameters heading.

Edit All - allows you to edit all data displayed on the Claims Tracking Parameters screen.

#### **Automated Billing Parameters Screen**

Descriptions of the parameters included on this screen can be found in the Enter/Edit Automated Billing Parameters option documentation.

General - allows you to edit the data displayed under the General Parameters heading.

Inpatient - allows you to edit the data displayed under the Inpatient Admission heading. These parameters control if and when inpatient episodes of care are processed by the Third Party automated biller.

Outpatient - allows you to edit the data displayed under Outpatient Visit the heading. These parameters control if and when outpatient visits are processed by the Third Party automated biller.

Prescription - allows you to edit the data displayed under the Prescription Refill heading. These parameters control if and when prescription refills are processed by the Third Party automated biller.

#### Sample Screens

```
May 13, 1996 10:45:52
MCCR Site Parameters
                                                            Page:
                                                                     1 of
                                                                             1
Display/Edit MCCR Site Parameters.
Only authorized persons may edit this data.
                                          Claims Tracking Parameters
IB Site Parameters
    Facility Definition
                                              General Parameters
   Mail Groups
                                              Tracking Parameters
   Patient Billing
                                             Random Sampling
   Third Party Billing
Third Party Auto Billing Parameters
   General Parameters
    Inpatient Admission
   Outpatient Visit
   Prescription Refill
         Enter ?? for more actions
                                                 AB Automated Billing
EX Exit Action
IB Site Parameter CT Claims Tracking
Select Action: Quit//
```

IB Site Parameters	Mar 10, 1998 11:49:27	Page: 1 of 3						
Only authorized persons may edit this data.								
[1] Copay Background Error M Copay Exemption Mailgrou Use Alerts for Exemption	o: IB ERROR							
<pre>[2] Hold MT Bills w/Ins Suppress MT Ins Bulletin Cat C Mailgroup Per Diem Start Date</pre>	: NO : IB CAT C	Days Charges Held: 90						
[3] Disapproval Mailgroup Cancellation Mailgroup Cancellation Remark								
[4] New Insurance Mailgroup Unbilled Mailgroup Auto Print Unbilled List	: IB UNBILLED AMOUNTS							
+ Enter ?? for more	actions							
EP Edit Set		EX Exit Action						
Select Action: Next Screen//	_MCCR System Definition	Menu						

Claims Tracking Parameters May 13, 1996 10	D:52:27 Page: 1 of 1
Only authorized persons may edit this data.	
Tracking Parameters	Random Sample Parameters
Track Inpatient: ALL PATIENTS	Medicine Sample: 5
Track Outpatient: INSURED ONLY	Medicine Admissions: 5
Track Rx: ALL PATIENTS	Surgery Sample: 5
Track Prosthetics: INSURED ONLY	Surgery Admissions: 5
Reports Can Add CT: YES	Psych Sample: 0
	Psych Admissions: 5
General Parameters	
Initialization Date: 09/01/94	
Use Admission Sheet: YES	
Header Line 1: ALBANY VAMC	
Header Line 2: 113 HOLLAND AVE	
Header Line 3: ALBANY, NY 12305	
Enter ?? for more actions	
TP Tracking RS Random Sample	GP General
EA Edit All	EX Exit Action
Select Action: Quit//	

Automated Billing Parameters May 13, 1996 Only authorized persons may edit this data	
GENERAL PARAMETERS	INPATIENT ADMISSION
Auto Biller Frequency: 1	Automate Billing: YES
Date Last Completed: 04/30/96	Billing Cycle: 20
Inpatient Status: Closed	Days Delay: 1
<b>OUTPATIENT VISIT</b>	<b>PRESCRIPTION REFILL</b>
Automate Billing: YES	Automate Billing: YES
Billing Cycle: 10	Billing Cycle: 3
Days Delay: 1	Days Delay: 1
Enter ?? for more actions GP General IP Inpatient RX Prescription Select Action: Ouit//	OP Outpatient EX Exit Action

## **Re-Generate Average Bill Amounts**

This option is used to rebuild and store the monthly and yearly counts and dollar amounts of inpatient and outpatient bills for a single month. This data will overwrite any previously stored data.

If a past month is selected, the monthly totals for that month are recomputed and the subsequent yearly totals are updated. Previous months' data is also calculated, when required, in order to obtain yearly values. This information is used to compute the average bill amount for the Unbilled Amounts Report.

Once the average bill amounts are calculated, the Unbilled Amounts Report is automatically generated, via electronic mail, for the selected month. This mail message is sent to the mail group specified in the UNBILLED MAIL GROUP field of the IB SITE PARAMETERS file.

## **Re-Generate Unbilled Amounts Report**

This option is used to regenerate the Unbilled Amounts Report for a single month. This recomputes the unbilled care for the month and updates the unbilled amounts. To simply view previously computed data, please use the View Unbilled Amounts option.

#### Sample Output

Unbilled Inpatient	Patient Listi	ng for: 01/95		Page 1 Mar 20,	1995@10:40:09
Patient Name	Pt. ID.	Date of Care	Claims Tracking ID	Eligibility	Insurance Companies
IBpatient,one IBpatient,two IBpatient,three IBpatient,four	000-22-2222 000-33-3333	Nov 27, 1993@11:22 Mar 29, 1994@13:00 Mar 24, 1994@07:34 Sep 01, 1993@17:07	500410 500399	NON-SERVICE CONN SC, LESS THAN 50 HUMANITARIAN EME SC, 50% TO 100%	BLUE CROSS

## Send Test Unbilled Amounts Bulletin

This option allows you to send a test mail message to the mail group receiving the unbilled amounts messages. This option should be used prior to reporting problems to assist sites in determining whether the mail groups are set up correctly. The mail group you wish to receive the message should be specified in the UNBILLED MAIL GROUP (6.25) field in the IB SITE PARAMETERS file (350.9).

#### Sample Message

```
Subj: UNBILLED AMOUNTS Report for Oct. 2099 [#121659] 06 Jul 95 09:38
  20 Lines
From: INTEGRATED BILLING PACKAGE in 'IN' basket. Page 1 **NEW**
        _____
The Unbilled Amounts for Oct. 2099 has successfully completed for
ALBANY (633).
Test Data Only, Test Data Only, Test Data Only
Inpatient Care
  Number of Unbilled Inpt Cases : 1,111
Average Inpt. Bill Amount : $9,999.99
  Total Unbilled Inpt Care : $11,109,988.89
Outpatient Care:
  Number of Unbilled Opt Cases : 33,333
Average Opt. Bill Amount : $222
Total Unbilled Opt. Care : $7,407,259
                                         $222.22
                                : $7,407,259.26
Total Unbilled Amount all care : $18,517,248.15
Enter RETURN to continue or '^' to exit: <RET>
```

Subj: UNBILLED AMOUNTS Report for Oct. 2099 [#121659] Page 2
Note: Average bill Amount is based on Bills Authorized during the 12
months preceding the month of this report.
Note: Number of cases is insured cases in Claims Tracking that are
not billed (or bill not authorized) but appear to be billable.
Select MESSAGE Action: IGNORE (in IN basket)//

## View Unbilled Amounts

This option is used to view previously computed unbilled amounts without having to re-compile the data.

## Sample Output

Unbilled Amounts Report	Page 1 Mar 22, 1995@09:09:28
Inpatient Care: 02/95	
Number of Unbilled Inpt. Cases:	54
Average Inpt. Bill Amount:	\$5,552.22
Total Inpatient Unbilled:	\$299,819.88
Outpatient Care: 02/95	
Number of Unbilled Opt. Cases:	192
	\$179.00
Total Outpatient Unbilled:	\$34,368.00
Inpatient Care: 01/95	
Number of Unbilled Inpt. Cases:	16
Average Inpt. Bill Amount:	\$5,832.75
Total Inpatient Unbilled:	\$93,324.00
Outpatient Care: 01/95	
Number of Unbilled Opt. Cases:	0
Average Opt. Bill Amount:	\$178.93
Total Outpatient Unbilled:	\$0.00

## Third Party Joint Inquiry

This option provides information needed to answer questions from insurance carriers regarding specific bills or episodes of care. This information is presented in List Manager Screens.

Because the same actions are available on most screens, and most screens can be accessed from any other screen; these "Common Actions" are listed first and are not repeated under each screen description. Only actions specific to a screen are included with that screen description.

You may QUIT from any screen which will bring you back one level or screen. EXIT is also available on most screens. EXIT returns you to the menu. For more information on the use of the List Manager utility, please refer to the appendix at the end of this manual.

Actions shown in italics access other screens.

#### **Common Actions**

BC Bill Charges - Accesses the Bill Charges screen.

DX Bill Diagnoses - Accesses the Bill Diagnoses screen.

PR Bill Procedures - Accesses the Bill Procedures screen.

CI Go to Claim Screen - Returns you to the Claim Information screen. Available on all screens that may be opened from the Claim Information screen.

AR Account Profile - Accesses the AR Account Profile screen.

CM Comment History - Accesses the AR Comment History screen.

IR Insurance Reviews - Accesses the Insurance Reviews/ Contacts screen.

HS Health Summary - Displays a Health Summary report. The information displayed on the Health Summary is site specified through the MCCR Site Parameter Display/Edit option.

*AL Go to Active List* - Returns you to the Third Party Active Bills screen if that screen was accessed upon entering this option; otherwise, this action returns you to the menu.

VI Insurance Company - Accesses the Insurance Company screen.

VP Policy - Accesses the Patient Policy Information screen.

AB Annual Benefits - Accesses the Annual Benefits screen.

EL Patient Eligibility - Accesses the Patient Eligibility screen.

EX Exit Action - Exits the option.

## Third Party Active Bills Screen

This is the first screen displayed if you enter a patient name at the first prompt of this option. It lists all active third party bills for the specified patient in order of date created. All bills created in the Integrated Billing Third Party Billing module can be found on this screen or the Inactive Bills screen.

#### Actions

IL Inactive Bills - Accesses the Inactive Bills screen.

PI Patient Insurance - Accesses the Patient Insurance screen.

CP Change Patient - Allows you to choose another patient and re-displays the Third Party Active Bills screen for that patient.

## **Inactive Bills Screen**

This screen lists inactive bills for a specified patient. All bills created in the Integrated Billing Third Party Billing module are found on this screen or the Third Party Active Bills screen. Bills are displayed beginning with most recent "statement from" date.

#### Actions

CD Change Dates - Allows you to change the bills listed by changing the most recent "statement from" date to be displayed.

## **Patient Insurance Screen**

This screen displays the list of insurance policies for a patient. It is based on the Patient Insurance Management screen of the Patient Insurance Info View/Edit option. It is only available from the Third Party Active Bills screen.

#### **Claim Information Screen**

This screen contains bill data and status information to provide an overall status of the bill. This is the primary claim screen for the inquiry, and many actions are provided to expand on the details of the claim.

If a policy has been updated but the bill has not, those changes are not reflected on this screen. Updated or current insurance information may be viewed using the three insurance screens.

#### Actions

CB Change Bill - Allows you to change the bill being displayed. If you entered a patient name at the first prompt of this option, only bills for that patient may be selected. If you entered a bill number at the first prompt, any bill may be selected.

#### **Bill Charges Screen**

cont. This screen displays a bill's charge information as it would print on the bill. For UB-92 bills, this closely corresponds to Form Locators 42-49; therefore, any prosthetic items, Rx refills, or additional diagnoses and procedures are included. For HCFA 1500 bills, this closely corresponds to Block 24.

#### **Bill Diagnosis Screen**

This screen displays all diagnoses assigned to the bill, in the order they are printed on the bill.

#### **Bill Procedures Screen**

This screen lists all procedures assigned to a bill, in the order they are printed on the bill.

#### **AR Account Profile Screen**

This screen provides the financial history of a claim's account. This includes the current status of the bill in both IB and AR, as well as the payment or transaction history of the bill from Accounts Receivable. This screen is loosely based on the Profile of Accounts Receivable option.

#### Actions

VT Transaction Profile - Accesses the AR Transaction Profile screen for a selected transaction.

#### AR Transaction Profile Screen

This screen displays detailed account transaction information for individual claim transactions. It is loosely based on the Accounts Receivable Transaction Profile option.

#### **AR Comment History Screen**

This screen displays AR comments for the claim's account.

#### Actions

AD Add AR Comment - Allows you to add an AR Transaction Comment to the bill being displayed. Comment transactions may not be added to a bill that has not been authorized in IB.

#### **Insurance Reviews/Contacts Screen**

This screen displays all insurance reviews and contacts for the episodes of care on a bill. It is based on the Insurance Reviews/Contacts screen of the Claims Tracking Insurance Review Edit option. The primary difference between the two screens is that this screen consolidates all contacts for each episode being billed on a claim, while the Claims Tracking screen displays the contacts for a single episode of care.

## Actions

*VR Reviews/Appeals* - Displays expanded information on a selected insurance contact. The screen accessed by this action will depend on the type of contact selected. If the contact is an appeal or denial, the Expanded Appeals/Denials screen is opened; otherwise, the Expanded Insurance Reviews screen is opened.

# Expanded Appeals/Denials Screen

This screen displays expanded information on insurance appeals and denials listed on the Insurance Review/Contacts screen. This screen is based on the Expanded Appeals/Denials screen of the Claims Tracking Appeal/Denial Edit option.

# Expanded Insurance Reviews Screen

This screen displays expanded information on insurance reviews listed on the Insurance Reviews/Contacts screen. This screen is based on the Expanded Insurance Reviews screen of the Claims Tracking Insurance Review Edit option.

## **Insurance Company Screen**

This screen displays extended information on an Insurance Company. It is based on the Insurance Company Editor screen of the Insurance Company Entry/Edit option. This screen may be entered from the Patient Insurance screen or from any of the bill specific screens. Once a bill is selected, this screen displays only information related to the insurance carriers assigned to that bill.

## **Patient Policy Information Screen**

This screen displays extended information on insurance policies. It is based on the Patient Policy Information screen of the Patient Insurance Info View/Edit option. This screen may be entered from either the Patient Insurance screen or from any of the bill specific screens. Once a bill is selected, this screen will only display information related to the insurance policies assigned to the bill.

#### **Annual Benefits Screen**

This screen displays extended information on the annual benefits of insurance policies. It is based on the Annual Benefits Editor screen of the Patient Insurance Info View/Edit option. This screen may be entered from the Patient Insurance screen or from any of the bill specific screens. Once a bill has been chosen, this screen displays information related to the insurance policies assigned to that bill.

#### **Patient Eligibility Screen**

This screen displays the current information on the patient's eligibility for care and service connection status. It is loosely based on the Eligibility Inquiry for Patient Billing option. This screen is available from the Third Party Active Bills screen and the bill specific screens.

If this screen is accessed from one of the bill specific screens, such as the Claim Information screen, the standard list of bill screen actions will be available from this screen.

If this screen is accessed from the Patient Insurance screen, no other screens are available as actions from this screen; and you must return to a previous screen to access other screens.

#### Sample Screens

Third Party	Active Bill	ls	May 31,	1995	@10:07	1:11		Pag	qe 1 of 1
IBpatient, o		1111			0_000	·			NSC
Bill #	From	То	Туре	Stat	. Rate		Insurer	Orig Amt	Curr Amt
1 L10263	04/20/92	04/20/92	OP	BI	REIM I	INS	HEALTH	0.00	0.00
2 L10270	04/20/92	04/24/92	OP	PC	REIM :	INS	HEALTH	698.30	698.30
3 N10072 *	11/16/93	11/17/93	OP	Ν	REIM :	INS	+ HEALTH	199.00	199.00
4 N10094	02/16/94	02/16/94	OP	PC	REIM :	INS	+ HEALTH	196.00	196.00
5 N10123 *	03/01/94	03/15/94	OP	BI	REIM :	INS	+ HEALTH	0.00	0.00
6 N10150 *	03/14/94	03/15/94	OP	BI	REIM I	INS	+ ABC	0.00	0.00
7 N10173 *	03/02/94	03/03/94	OP	BI	REIM :	INS	ABC	0.00	0.00
8 N10174 *	03/06/94	03/07/94	OP	Ν	REIM I	INS	ABC	356.00	356.00
9 N10222	05/01/94	05/31/94	IP-F	BI	REIM :	INS	HEALTH	0.00	0.00
10 N10236	06/01/94	06/05/94	IP-L	BI	REIM I	INS	HEALTH	0.00	0.00
11 N10273 *	03/03/94	03/31/94	IP-F	A	REIM I	INS	+ HEALTH	11221.00	856.45
12 N10275	08/30/94	09/30/94	IP	BI	REIM :	INS	ABC	0.00	0.00
+	* Cat C Cha	arges on Ho	old   + 2	2nd/31	rd Carr	ier			
CI Claim I	nformation	IL Ina	active B	lls		ΡI	Patient Insu	irance	
CP Change	Patient	HS Hea	alth Sumr	nary		ΕL	Patient Elig	gibility	
Select Acti	on: Next Sci	reen//		-				-	

Ina	active	Bi	lls	May	17, 19	96 13:	30:26			Page:	1 of	2
IBp	patient	, 01	ne	1111					** All Ina	active Bil	lls **	(9)
Bil	11 #		From	То	Туре	Stat	Rate		Insurer	Orig Amt	Curr	Amt
1	N10397		06/01/94	06/05/94	IL-L	CC	REIM	INS	+ ABC	935.00	0	.00
2	N10198		06/01/94	06/05/94	IP-L	CB	REIM	INS	+ HEALTH	0.00	0	.00
3	N10212		05/07/94	05/12/94	IP-C	CB	REIM	INS	HEALTH	0.00	0	.00
4	N10148	*	03/02/94	03/03/94	OP	CB	REIM	INS		0.00	0	.00
5	N10162	*	03/02/94	03/03/94	OP	CB	REIM	INS		0.00	0	.00
6	N10095		02/16/94	02/16/94	OP	CB	REIM	INS		0.00	0	.00
7	L10260		04/14/92	04/20/92	OP-F	CB	REIM	INS	ABC	1026.02	1026	.02
8	L00389		02/08/90	02/08/90	OP	CC	REIM	INS	BC/BS	26.00	0	.00
9	00036A		02/07/90	02/07/90	OP	CC	REIM	INS	BC/BS	26.00	0	.00
+		1	* Cat C Cha	arges on Hold	l  + 2n	d/3rd	Carri	er				
CI	Claim	II	nformation	AL Got	o Acti	ve Lis	t	CD	Change Dat	es		
								ΕX	Exit Actio	n		
Sel	lect Ac	tio	on: Next So	creen//								

Claim Informatio	on			1996 13:44		Page:	1 of	2
N10072 IBpatie	ent,one	1111		DOB:	5/22/50	Subsc ID:	0001111	11
Insurance	Demographi	cs		Su	bscriber	Demographic	cs	
Carrier Name:	HEALTH INS	5 LIMI7	ED	Group	Number	: GN 4892322	22	
Claim Address:	789 3RD ST	REET		Gro	oup Name	:		
	ALBANY, NY	44438	3	Subsci	riber ID	: 000111111		
Claim Phone:	333-444-56	576		E	Imployer	: Snow Moves	rs.	
				Insured	l's Name	: IBpatient,	one	
				Relat	cionship	: PATIENT		
		Cl	aim I	nformation				
Bill Type:	OUTPATIENT	- -		Servio	ce Dates	: 11/16/93 -	- 11/17/9	93
Time Frame:	ADMIT THRU	J DISCH	IARGE	CLAIM Date	Entered	: 12/23/93		
Rate Type:	REIMBURSAE	BLE INS	3	Ori	.g Claim	: 199.00		
AR Status:	NEW BILL			Bala	ance Due	: 199.00		
Secondary:	ABC							
Entered:	12/23/93	by J	OHN					
Authorized:	01/04/94	by Ji	ANE					
First Printed:	01/04/94	by Ji	ANE					
Last Printed:	04/01/94	by Di	EB					
+ Enter	?? for more							
BC Bill Charges		AR Ac	count	Profile	VI	Insurance Co	ompany	
DX Bill Diagnos				History	VP	Policy		
PR Bill Procedu				ce Reviews		Annual Bene		
CB Change Bill				Summary		Patient Elio	gibility	
	-		to A	ctive List	ΕX	Exit Action		
Select Action: 1	Next Screen	//						

Patient Insurance	May	· 31, 1995 @10	):07:11	Page	1 of 1
Insurance Managem	ent for Patient:	IBpatient, or	ne	1111	
Insurance Co.	Type of Policy	Group	Holder	Effect.	Expires
1 HEALTH INS LTD		GN 48923222	SELF	01/01/87	
2 ABC	MAJOR MEDICAL	AE 76899354	SPOUSE	10/1/90	19/30/95
3 XYZ INS	INDEMNITY	Т109	OTHER	10/1/94	01/01/95
4 BC/BS	MAJOR MEDICAL	GN 392043	SELF	01/01/90	12/31/92
VI Insurance Com	pany VP	Policy	AB An	nual Benefi	ts
AL Go to Active 1			EX Ex	it Action	
Select Action: Qu	it//				

Bill Charges		May 31, 19	95 @1	0:07:11		Page 1 d	of 1	
N10072 IBpatient,one 11/16/93 - 11/17/93		1111 DOB: ADMIT THRU				Subsc ID: 0001113 Orig Amt: 199		
	ENT VISIT ENT SVS PTION	178.00	1	178.00				
	NSCRPT	21.00	1	21.00				
001 TOTAL C	HARGE			199.00				
OP VISI	T DATE(S) BII	LED:	NOV	16, 1993				
PRESCRIPTION REFILLS: 30948 NOV 17, 1993 ABBOCATH-T 18G 1.25 IN QTY: 20 for 10 days supply								
Bill Remark:	This is a de	emonstration	bill	created	for	Joint Billing Inqu:	iry.	
	er ?? for mor							
	edures im Screen	AR Account CM Comment IR Insuran HS Health AL Go to A	: Hist ice Re Summa	ory views	AB EL			
Select Action	: Quit//							

	Charges			995 @10:07:	11	Page 1 of 1
	73 IBpatient,one 2/94 - 03/31/94	1111 DOB: 00/00/00 INTERIM - FIRST CLAIM				Subsc ID: 000111111 Orig Amt: 11221.00
30 D	AYS INPATIENT CARE INTERMEDIATE CARE					
960	ALL INCL R&B ALL INCL ANCIL PRO FEE PROSTH/ORTH DEV	4	6.00 8.00 9.00 1.00	30 30 30 1		7380.00 1440.00 1470.00 931.00
001	TOTAL CHARGE					11221.00
	PROSTHETIC ITEMS: Sep 18, 1994 WHEEL Sep 21, 1994 CANE-		THER			
	Enter ?? for mo	re act	tions			
PR	Bill Diagnosis Bill Procedures Go to Claim Screen	CM ( IR ] HS H	Comment H Insurance Health Su	istory Reviews mmary	AB EL	1 2
Sele	ct Action: Quit//					

Bil	l Diag	nosis			May	17, 1	L996 1	4:07	:56		Page:	1 of	1
N10	072	IBpatien	t,one	1	111		DOB:	00/	00/00	)	Subsc ID:	0001111	111
11	/16/93	- 11/17,	/93	A	DMIT	THRU	DISCH	IARGE	CLAI	Μ	Orig Amt:	199.0	00
	1)	490.	BRONCH	ITIS	NOS								
	2)	030.1	TUBERC	ULOI	D LEE	ROSY							
	3)	101.	VINCEN	IT'S Z	ANGIN	IA							
	4) 330.1 CEREBRAL LIPIDOSES												
	5) 461.0 AC MAXILLARY SINUSITIS												
	6)	310.0	FRONTA	L LOI	BE SY	NDROM	ΙE						
	7)	200.01	RETICU	LOSA	RCOMA	A HEAD	)						
		Enter ?	? for mo	ore a	ctio	ns							
BC	Bill	Charges		AR	Acco	ount H	Profil	e	Į	/I	Insurance C	ompany	
PR	Bill	Procedure	es	CM	Com	nent H	listor	СУ	Į	/P	Policy		
CI	Go to	Claim So	creen	IR	Insu	irance	e Revi	ews	P	AΒ	Annual Bene	fits	
				HS	Heal	lth Sı	ummary	7	E	ΞL	Patient Eli	gibility	7
				AL	Go t	to Act	cive I	ist	E	ΞX	Exit Action		
Sel	ect Ac	tion: Qu	it//										

Bill Procedures	May 17, 1996 14:12:58	Page: 1 of 1
N10072 IBpatient, one	1111 DOB: 00/00/	00 Subsc ID: 000111111
11/16/93 - 11/17/93	ADMIT THRU DISCHARGE CL	AIM Orig Amt: 199.00
11000 SURGICAL CLEANSING	OF SKIN 11/16/93	
11001 ADDITIONAL CLEANSIN	NG OF SKIN 11/16/93	
12001 REPAIR SUPERFICIAL	WOUND(S) 11/16/93	
Enter ?? for more	actions	
BC Bill Charges AH	R Account Profile	VI Insurance Company
DX Bill Diagnosis CN	4 Comment History	VP Policy
CI Go to Claim Screen II	R Insurance Reviews	AB Annual Benefits
H?	S Health Summary	EL Patient Eligibility
AI	L Go to Active List	EX Exit Action
Select Action: Ouit//		

AR	Account	Profile		May 31,	1995 @10	):07:11		Page:	1 of	1
N1(	)273 IH	Bpatient,one		1111	DOB :	: 5/22/5	0 S1	ubsc ID:	0001111	11
AR	Status:	ACTIVE	Ori	g Amt:	11221.0	00	Bala	nce Due:	856.45	
		04/01/94	IB S	Status:	Printed	(Last)		11221.00	11221.0	00
1	1578	05/07/94	PAYI	MENT (IN	PART)			7856.21	3364.7	79
2	1598	07/07/94	PAYI	MENT (IN	PART)			2508.34	856.4	45
3	1601	07/08/94	COM	MENT				0.00	856.4	45
	Total (	Collected: 10	364.5	5						
	Percent	Collected:	92.3	37%						
	Η	Enter ?? for m	ore a	ctions						
BC	Bill Ch	narges	VT	Transac	tion Prof	file V	I In:	surance C	ompany	
DX	Bill D:	iagnosis	CM	Comment	History	V	P Po	licy		
PR	Bill P	rocedures	IR	Insuran	ice Review	vs A	B Ani	nual Bene	fits	
CI	Go to (	Claim Screen	HS	Health	Summary	E	L Pa	tient Eli	.gibility	
			AL	Go to A	ctive Lis	st E	X Ex	it Action	- L	
Se	lect Act:	ion: Quit//								

	ofile May 3			
N10273 IBpatient				sc ID: 000111111
AR Status: ACTIV	E Orio	g Amt: 11221	.00 Baland	ce Due: 856.45
TRANS. DATE:	1578 05/07/94 7856.21	DATE POSTED:	05/10/94	N PART) (ARH)
		BALANCE	COLLECTED	
	PRINCIPLE: INTEREST: ADMINISTRATIVE: MARSHALL FEE: COURT COST:	0.00 0.00 0.00	0.00 0.00 0.00	-
	TOTAL:	3364.79	7856.21	
FY: 94	PR AMT:	3364.79	FY TR 2	AMT: 7856.21
COMMENTS: Date	of Deposit: MAY 1	0, 1994		
Enter ?	? for more action	S		
CI Go to Claim So Select Action: Qu	creen AL it//	Go to Active Li	.st I	EX Exit Action

AR Comment History	May	17, 1996 1	4:21:37	Page:	1 of	1	
L10260 IBpatient, one	11	.1 I	DOB: 5/22/50	) Subsc II	): AH33334	4	
AR Status: CANCELLED	Or	.g Amt: 102	26.02	Balance Due:	1026.02		
	bill sent did not r		FOLI tial bill.	LOW-UP DT: (	)5/12/92		
1594 05/20/92 Bill canceled, wrong form type. FOLLOW-UP DT: 06/01/92 Carrier refuses to process this type of bill on a UB-92. They are requiring the HCFA 1500 form.							
Enter ?? for mo	ore actio	ıs					
BC Bill Charges	AR Acc	ount Profil	.e VI	Insurance C	Company		
DX Bill Diagnosis	AD Add	AR Comment	: VP	Policy			
PR Bill Procedures	IR Ins <sup>.</sup>	irance Revi	ews AB	Annual Bene	efits		
CI Go to Claim Screen	HS Hea	th Summary	7 EL	Patient Eli	gibility		
	AL Go	o Active I	List EX	Exit Actior	 1		
Select Action: Quit//							

Ins	urance Reviews	/Contacts	May 31, 1995 @10:0	7:11	Page:	1 of	1
Ins	urance Review	Entries for:	N10072 IBpati	ent, one	11	.11	
	Date In	s. Co.	Type Contact	Acti	on Aut	h. No.	Days
1 2	OUTPATIENT VIS 11/30/93 HE 11/17/93 HE	ALTH INS LIM	11	- /	ROVED AU	39824	0
3	11/17/93 HE.	ALTH INS LIM				9384222	
			O Previous Spec.				>>>
BC	Bill Charges		Account Profile		nsurance	Company	
DX	Bill Diagnosi	s CM	Comment History	VP F	Policy		
PR	Bill Procedur	es VR	Reviews/Appeals	AB A	nnual Ben	efits	
CI	Go to Claim S	creen HS	Health Summary	EL F	atient El	iqibili	tv
		AL	Go to Active List			-	- 1
Sel	ect Action: Qu						
E	anded Appeals/	Deniala	May 31, 1995 010.0	7.11		Page 1	of 2

Expanded Appeals/DenialsMay 31, 1995 @10:07:11Page 1 of 2Insurance Appeal/Denial for: IBpatient, one1111 ROI: NOT REQUIREDVisit Information

Visit Information	Action Information
Visit Type: OUTPATIENT VISIT	Type Contact: INITIAL APPEAL
Visit Date: 03/09/94 9:00 am	Appeal Type: CLINICAL
Clinic: AMBULATORY SURGER	Y Case Status: OPEN
Appt. Status: CHECKED OUT	No Days Pending:
Appt. Type: REGULAR	Final Outcome:
Special Cond:	
Clinical Information	Appeal Address Information
Provider:	Ins. Co. Name: HEALTH INS LIMITED
Provider:	Alternate Name:
Diagnosis:	Street line 1: HIL - APPEALS OFFICE
Diagnosis:	Street line 2: 1099 THIRD AVE, SUITE
Special Cond:	Street line 3:
	City/State/Zip: TROY, NY 12345
Insurance Policy I	
Ins. Co. Name: HEALTH INS LIMITED	Subscriber Name: IBpatient, one
Group Number: GN 48923222	Subscriber ID: 000111111
WIIOSE IIISUIAIICE. VEIEICAN	DITECTIVE Date. 01/01/07
Pre-Cert Phone: 444-444-444 E	Expiration Date:
User Information	Contact Information
Entered By: EMPLOYEE	Contact Date: 04/01/94
Entered On: 11/16/93 3:30 pm P	
Last Edited By:	Contact Method: PHONE
1	all Ref. Number: RN 3320944
	Review Date: 06/02/95
Comments	, ,
Policy should cover treatment.	
Service Connected Conditions:	
Service Connected: NO	
NO SC DISABILITIES LISTED	
Enter ?? for more actions	>>>
CI Go to Claim Screen AL Go to A	ctive List EX Exit Action
Select Action: Quit//	

Expanded Insuranc	e Reviews May 31	, 1995 @1	0:07:11		Page	1 of	2
Insurance Review	Entries for:	IBp	patient, on	е	1111	ROI	:
NOT REQUIRED							
Contact Inform	-+:	Natio	n Informa				
Contact Inform Contact Date						T	
Person Contacted			ntact: OU		I IREAIME	111	
			tment: RX				
Contact Method			ction: AP umber: RN		r		
Call Ref. Number Review Date		AUCH. NU	JIIDEL: RN	9304222	2		
Review Date	: 08/02/95						
	Insurance Poli	.cv Infor	mation				
Ins. Co. Name:	HEALTH INS LIMITED			IBpati	ent, one		
	GN 48923222		criber ID:				
Whose Insurance:		Effect	tive Date:	01/01/	′87		
Pre-Cert Phone:	933-3434	Expirat	ion Date:				
Appeal Address	Information		Informatio	on			
Ins. Co. Name:	HEALTH INS LIMITED			-	EMPLOYEE		
Alternate Name:					11/17/93	12:54	pm
	HIL - APPEALS OFFI						
Street line 2:	1099 THIRD AVE, SU	ITE 301	Last Edit	ed On: 2	11/20/93	12:55	pm
Street line 3:							
City/State/Zip:	TROY, NY 12345						
<b>a</b> 1							
Comments							
one reliii oi pr	escription approved	•					
Service Connecte	d Conditions:						
Service Connecte							
NO SC DISABILITI							
	? for more actions						>>>
	creen AL Go	to Active	e List	E	X Exit Ac	ction	-
Select Action: Qu	it//						

any: H equire imburs sectio v. Cod t. Vis ev. Co ev. Co me Fra Street Street Street Street Street Street Street Street Street	EALTH d?: 1 e?: 1 ns: 2 es: 1 de: de: me: et: 2 2: 1 3: <b>patie</b> et: 2 2: 1 3: <b>patie</b> et: 2 2: 1 3:	H INSUF Bill YES WILL R YES NO Main 2345 C FREAR 2345 C FREAR FREAR	ing Parar EIMBURSE Mailing 2 ENTRAL AV BUILDING aims Offi	neter Att Ho: P: Ve: Pro Addre VENUE Ce Ir VENUE	s tendin sp. Pr rimary Bil rifica ecert Pre ss	g Phy ovide Form ling tion Comp. cert City/ tion City/	Curre vs. ID: er No.: Type: Phone: Phone: Phone: Phone: Fax: State: Phone: Fax:	ABC INS 444-444 ALBANY, 555-123 555-488 ALBANY, 555-039 555-443 ALBANY,	D VAH5000 URANCE -4444 E NY 12345 4 NY 12345 2 NY 12345	
equire imburs sectio v. Cod t. Vis ev. Co ev. Co me Fra Street Street Street Street Street Street Street Street Street Street	d?: 1 e?: 1 es: 1 de: de: me: et: 2 2: 1 3: <b>patie</b> et: 2 3: <b>tpati</b> et: 2	Bill YES WILL R YES NO Main 2345 C FREAR 2345 C FREAR FREAR	ing Parar EIMBURSE Mailing A ENTRAL AV BUILDING aims Offi ENTRAL AV BUILDING .aims Offi	Ati Ho: P: Ve: Pre Addre VENUE	tendin sp. Pr rimary Bil rifica ecert Pre <b>ss</b> nforma	vide Form ling tion Comp. cert City/ tion City/	ys. ID: a Type: Phone: Phone: Phone: Phone: Ystate: Phone: Fax: Ystate: Phone: Fax: Ystate	AT PH I ABC INS 444-444 ALBANY, 555-123 555-488 ALBANY, 555-039 555-443 ALBANY,	D VAH5000 URANCE -4444 E NY 12345 4 NY 12345 2 NY 12345	
imburs sectio v. Cod t. Vis ev. Co ev. Co me Fra Street Street Street Street Street Street Street Street Street	<pre>e?: T ns: Y es: it: I de: de: me: et: 2 2: I 3: opatie et: 2 3: tpati et: 2:</pre>	YES WILL R YES NO 2345 C FREAR 2 2345 C FREAR 2 FREAR 2 ent Cl	EIMBURSE Mailing A ENTRAL AV BUILDING aims Offi ENTRAL AV BUILDING .aims Offi	Ati Ho: P: Ve: Pre Addre VENUE	tendin sp. Pr rimary Bil rifica ecert Pre <b>ss</b> nforma	vide Form ling tion Comp. cert City/ tion City/	er No.: A Type: Phone: Phone: Phone: Phone: State: Phone: Fax: State: Fax: State:	ABC INS 444-444 ALBANY, 555-123 555-488 ALBANY, 555-039 555-443 ALBANY,	URANCE -4444 E NY 12345 4 NY 12345 2 NY 12345	
imburs sectio v. Cod t. Vis ev. Co ev. Co me Fra Street Street Street Street Street Street Street Street Street	<pre>e?: T ns: Y es: it: I de: de: me: et: 2 2: I 3: opatie et: 2 3: tpati et: 2:</pre>	YES WILL R YES NO 2345 C FREAR 2 2345 C FREAR 2 FREAR 2 ent Cl	EIMBURSE Mailing A ENTRAL AV BUILDING aims Offi ENTRAL AV BUILDING .aims Offi	Ati Ho: P: Ve: Pre Addre VENUE	tendin sp. Pr rimary Bil rifica ecert Pre <b>ss</b> nforma	vide Form ling tion Comp. cert City/ tion City/	er No.: A Type: Phone: Phone: Phone: Phone: State: Phone: Fax: State: Fax: State:	ABC INS 444-444 ALBANY, 555-123 555-488 ALBANY, 555-039 555-443 ALBANY,	URANCE -4444 E NY 12345 4 NY 12345 2 NY 12345	
imburs sectio v. Cod t. Vis ev. Co ev. Co me Fra Street Street Street Street Street Street Street Street Street	<pre>e?: T ns: Y es: it: I de: de: me: et: 2 2: I 3: opatie et: 2 3: tpati et: 2:</pre>	YES WILL R YES NO 2345 C FREAR 2 2345 C FREAR 2 FREAR 2 ent Cl	EIMBURSE Mailing A ENTRAL AV BUILDING aims Offi ENTRAL AV BUILDING .aims Offi	Ati Ho: P: Ve: Pre Addre VENUE	tendin sp. Pr rimary Bil rifica ecert Pre <b>ss</b> nforma	vide Form ling tion Comp. cert City/ tion City/	er No.: A Type: Phone: Phone: Phone: Phone: State: Phone: Fax: State: Fax: State:	ABC INS 444-444 ALBANY, 555-123 555-488 ALBANY, 555-039 555-443 ALBANY,	URANCE -4444 E NY 12345 4 NY 12345 2 NY 12345	
imburs sectio v. Cod t. Vis ev. Co ev. Co me Fra Street Street Street Street Street Street Street Street Street	<pre>e?: T ns: Y es: it: I de: de: me: et: 2 2: I 3: opatie et: 2 3: tpati et: 2:</pre>	WILL R YES NO 2345 C FREAR 2 2345 C FREAR 2 FREAR 2 ent Cl	Mailing A ENTRAL AV BUILDING aims Offi ENTRAL AV BUILDING aims Off:	Ho: P: Ve: Pre Addre VENUE Ce Ir VENUE	sp. Pr rimary Bil rifica ecert Pre ss nforma	vide Form ling tion Comp. cert City/ tion City/	er No.: A Type: Phone: Phone: Phone: Phone: State: Phone: Fax: State: Fax: State:	ABC INS 444-444 ALBANY, 555-123 555-488 ALBANY, 555-039 555-443 ALBANY,	URANCE -4444 E NY 12345 4 NY 12345 2 NY 12345	
sectio v. Cod t. Vis ev. Co ev. Co me Fra Street Street Street Street Street Street Street Street	ns: 2 es: it: 1 de: me: et: 2 2: 1 3: <b>patie</b> et: 2 2: 1 3: <b>tpatie</b> et: 2 2: 1 3:	YES NO 2345 C: FREAR : 2345 C: FREAR : FREAR : ent Cl	Mailing A ENTRAL AV BUILDING aims Offi ENTRAL AV BUILDING aims Off:	P: Ve: Pre Addre VENUE Ce Ir VENUE	rimary Bil rifica ecert Pre ss nforma	Form ling tion Comp. cert City/ tion City/	A Type: Phone: Phone: Phone: Phone: State: Phone: Fax: State: Fax:	444-444 ALBANY, 555-123 555-488 ALBANY, 555-039 555-443	-4444 E NY 12345 4 NY 12345 2 NY 12345	
v. Cod t. Vis ev. Co ev. Co me Fra Street Street Street Street Street Street Street Street	es: it: 1 de: de: me: 2: 1 3: <b>patie</b> et: 2 2: 1 3: <b>patie</b> et: 2 2: 1 3:	Main 2345 C: FREAR : 2345 C: FREAR : FREAR : ent Cl	ENTRAL AV BUILDING aims Offi ENTRAL AV BUILDING .aims Offi	Ve: Pre Addre VENUE Ce Ir VENUE	Bil rifica ecert Pre ss nforma	ling tion Comp. cert City/ tion City/	Phone: Phone: Phone: Phone: Phone: Fax: State: Phone: Fax: State:	444-444 ALBANY, 555-123 555-488 ALBANY, 555-039 555-443	-4444 E NY 12345 4 NY 12345 2 NY 12345	
t. Vis ev. Co ev. Co me Fra Street Street Street Street Street Street Street	<pre>it: 1 de: de: me: et: 2 it: 1 i</pre>	Main 2345 C: FREAR : ent Cla 2345 C: FREAR : ent Cl	ENTRAL AV BUILDING aims Offi ENTRAL AV BUILDING .aims Offi	Pre Addre VENUE Ce Ir VENUE	rifica ecert Pre ss nforma nforma	tion Comp. City/ tion City/	Phone: Name: Phone: Phone: Fax: State: Phone: Fax: State:	444-444 ALBANY, 555-123 555-488 ALBANY, 555-039 555-443	-4444 E NY 12345 4 NY 12345 2 NY 12345	
ev. Co ev. Co me Fra Street Street Street Street Street Street Street	de: de: me: 2: 1 3: patie et: 2 3: tpatie et: 2	Main 2345 C: FREAR : ent Cla 2345 C: FREAR : ent Cl	ENTRAL AV BUILDING aims Offi ENTRAL AV BUILDING .aims Offi	Pre Addre VENUE Ce Ir VENUE	ss nforma	Comp. cert City/ tion City/	State: Phone: Phone: Fax: State: Phone: Fax: State:	444-444 ALBANY, 555-123 555-488 ALBANY, 555-039 555-443	-4444 E NY 12345 4 NY 12345 2 NY 12345	
ev. Co me Fra Street Street In Street Street Street Street Street	de: me: 2: 1 3: patie et: 2 3: tpatie et: 2: 1	2345 C: FREAR : ent Cla 2345 C: FREAR : ent Cl	ENTRAL AV BUILDING aims Offi ENTRAL AV BUILDING .aims Offi	Addre VENUE CCE Ir VENUE	Pre ss nforma nforma	City/ tion City/	Phone: State: Phone: Fax: State: Phone: Fax: State: State:	444-444 ALBANY, 555-123 555-488 ALBANY, 555-039 555-443	-4444 E NY 12345 4 NY 12345 2 NY 12345	
Street Street In Street Street Street Street Street Street	et: 2 3: patie et: 2 3: tpatie et: 2	2345 C: FREAR : ent Cla 2345 C: FREAR : ent Cl	ENTRAL AV BUILDING aims Offi ENTRAL AV BUILDING .aims Offi	ICE Ir VENUE	nforma nforma	tion City/	Phone: Fax: State: Phone: Fax: State:	555-123 555-488 ALBANY, 555-039 555-443 ALBANY,	4 4 NY 12345 2 NY 12345	
Street Street Street Street Street Street Street Street	2: 1 3: patie et: 2 2: 1 3: tpatie et: 2 2:	2345 C: FREAR : ent Cla 2345 C: FREAR : ent Cl	ENTRAL AV BUILDING aims Offi ENTRAL AV BUILDING .aims Offi	Ce Ir VENUE VENUE	nforma nforma	tion City/	Phone: Fax: State: Phone: Fax: State:	555-123 555-488 ALBANY, 555-039 555-443 ALBANY,	4 4 NY 12345 2 NY 12345	
Street Street Street Street Street Street Street Street	2: 1 3: patie et: 2 2: 1 3: tpatie et: 2 2:	2345 C: FREAR : ent Cla 2345 C: FREAR : ent Cl	ENTRAL AV BUILDING aims Offi ENTRAL AV BUILDING .aims Offi	Ce Ir VENUE VENUE	nforma nforma	tion City/	Phone: Fax: State: Phone: Fax: State:	555-123 555-488 ALBANY, 555-039 555-443 ALBANY,	4 4 NY 12345 2 NY 12345	
Street Street Street Street Street Street Street Street	2: 1 3: patie et: 2 2: 1 3: tpatie et: 2 2:	ent Cla ent Cla 2345 C FREAR	BUILDING aims Offi ENTRAL AV BUILDING .aims Offi	.ce Ir VENUE ice I	nforma nforma	tion City/	Phone: Fax: State: Phone: Fax: State:	555-123 555-488 ALBANY, 555-039 555-443 ALBANY,	4 4 NY 12345 2 NY 12345	
Street In Stre Street Street Stre Street Street	3: et: 2 2: 1 3: tpati et: 2	ent Cla 2345 CI FREAR	aims Offi ENTRAL AV BUILDING .aims Offi	VENUE ice I	nforma	City/	Fax: State: Phone: Fax: State:	555-488 ALBANY, 555-039 555-443 ALBANY,	4 NY 12345 2 NY 12345	
In Street Street Street Stre Street Street	<b>patie</b> et: 2 2: 1 3: <b>tpati</b> et: 2:	2345 C FREAR ent Cl	ENTRAL AV BUILDING .aims Off:	VENUE ice I	nforma	City/	State: Phone: Fax: State:	ALBANY, 555-039 555-443 ALBANY,	NY 12345 2 2 NY 12345	
Street Street Our Stre Street Street	et: 2 2: 1 3: tpationet: 2:	2345 C FREAR ent Cl	ENTRAL AV BUILDING .aims Off:	VENUE ice I	nforma	City/	Phone: Fax: State:	555-039 555-443 ALBANY,	2 2 NY 12345	
Street Street Our Stre Street Street	et: 2 2: 1 3: tpationet: 2:	2345 C FREAR ent Cl	ENTRAL AV BUILDING .aims Off:	VENUE ice I	nforma	City/	Phone: Fax: State:	555-039 555-443 ALBANY,	2 2 NY 12345	
Street Street Ou Stre Street Street	2: 1 3: tpati et: 2:	FREAR : ent Cl	BUILDING . <b>aims Off</b> :	ice I	nforma	ation	Phone: Fax: State:	555-039 555-443 ALBANY,	2 2 NY 12345	
<b>Ou</b> Stre Street Street	<b>tpati</b> et: 2:					ation	Fax: State:	555-443 ALBANY,	2 NY 12345	
Stre Street Street	et: 7						State:			
Stre Street Street	et: 7						State:			
Street Street	2:	789 3R:	D STREET			City/				
Street							Phone:	222 667		
	3:									
Pres							Fax:	333-555	-9245	
Pres	-					_				
			laims Off							
vame:	GHI P	CODDOL	SING RATE DRIVI			reet				
reet:	1933 MANCT	CURPUR	PARK	L	CILY	Dhan	e: RIV. e: 555	ERSIDE, N	NI 39332	
Fax:	IANGL	FWOOD	PARK			PHON	e: 555	-0000		
rax.	An	neals	Office Tr	oform	ation					
reet ·						/State	e TRO	Y. NY 123	345	
									, I S	
et 3:	2000				-					
						-				
				nform						
					City/				2345	
	FREAR	R BUILD	DING							
et 3:						Fai	x: 555	-5336		
+ 0 2 2 2	for	more	ationa							
	TOL			Prof	ile		VT The	urance C	>: ompany	
									ompany	
					-				fits	
n: Oui	t//					-				
	ter ?? ter ?? rges gnosis cedure aim Sc	Ap ceet: HIL - et 2: 1099 et 3: In ceet: 2345 et 2: FREAF et 3: ter ?? for	Appeals Teet: HIL - APPEA et 2: 1099 THIRD et 3: Inquiry Teet: 2345 CENTRA et 2: FREAR BUILD et 3: Ter ?? for more a rges AR gnosis CM cedures IR aim Screen HS AL	Appeals Office In         ceet: HIL - APPEALS OFFIC         cet 2: 1099 THIRD AVE, SUI         cet 3:         Inquiry Office In         ceet: 2345 CENTRAL AVENUE         ceet: 3         CM Comment         cedures         R         cedures         R <td>Appeals Office Inform         ceet: HIL - APPEALS OFFICE         et 2: 1099 THIRD AVE, SUITE 30         et 3:         Inquiry Office Inform         ceet: 2345 CENTRAL AVENUE         ter ?? for more actions         ceet: 2345 CENTRAL AVENUE         ter ?? for more actions         rges AR Account Prof         gnosis CM Comment Hist         cedures IR Insurance Re         aim Screen HS Health Summa         AL Go to Active</td> <td>Appeals Office Information         ceet: HIL - APPEALS OFFICE       City,         cet 2: 1099 THIRD AVE, SUITE 301       Suite 301         cet 3:       Inquiry Office Information         ceet: 2345 CENTRAL AVENUE       City,         cet 2: FREAR BUILDING       City,         cet 3:       CM         ter ?? for more actions         rges       AR         Account Profile         gnosis       CM         cedures       IR         aim Screen       HS         Health Summary         AL       Go to Active List</td> <td>Appeals Office Information         ceet: HIL - APPEALS OFFICE       City/Stat         ct 2: 1099 THIRD AVE, SUITE 301       Phon         ct 3:       Fa         Inquiry Office Information         ceet: 2345 CENTRAL AVENUE         City/Stat         ceet: 2345 CENTRAL AVENUE         City/Stat         ter ?? for more actions         rges         AR Account Profile         gnosis       CM Comment History         cedures         IR       Insurance Reviews         aim Screen       HS Health Summary         AL       Go to Active List</td> <td>Appeals Office Information         ceet: HIL - APPEALS OFFICE       City/State: TRO         cet 2: 1099 THIRD AVE, SUITE 301       Phone: 555         cet 3:       Fax: 555         Inquiry Office Information         ceet: 2345 CENTRAL AVENUE         City/State: ALB.         City/State: ALB.         City/State: ALB.         State: State: ALB.         Phone: 555         Term: 555         <td c<="" td=""><td>Appeals Office Informationceet: HIL - APPEALS OFFICECity/State: TROY, NY 123cet 2: 1099 THIRD AVE, SUITE 301Phone: 555-1923cet 3:Fax: 555-5464Inquiry Office Informationceet: 2345 CENTRAL AVENUECity/State: ALBANY, NY 1et 2: FREAR BUILDINGPhone: 555-1923et 3:Fax: 555-5336ter ?? for more actionsrgesAR Account ProfileVI Insurance CgnosisCM Comment HistoryVP PolicyceduresIR Insurance ReviewsAB Annual Beneaim ScreenHS Health SummaryEL Patient EliAL Go to Active ListEX Exit Action</td></td></td>	Appeals Office Inform         ceet: HIL - APPEALS OFFICE         et 2: 1099 THIRD AVE, SUITE 30         et 3:         Inquiry Office Inform         ceet: 2345 CENTRAL AVENUE         ter ?? for more actions         ceet: 2345 CENTRAL AVENUE         ter ?? for more actions         rges AR Account Prof         gnosis CM Comment Hist         cedures IR Insurance Re         aim Screen HS Health Summa         AL Go to Active	Appeals Office Information         ceet: HIL - APPEALS OFFICE       City,         cet 2: 1099 THIRD AVE, SUITE 301       Suite 301         cet 3:       Inquiry Office Information         ceet: 2345 CENTRAL AVENUE       City,         cet 2: FREAR BUILDING       City,         cet 3:       CM         ter ?? for more actions         rges       AR         Account Profile         gnosis       CM         cedures       IR         aim Screen       HS         Health Summary         AL       Go to Active List	Appeals Office Information         ceet: HIL - APPEALS OFFICE       City/Stat         ct 2: 1099 THIRD AVE, SUITE 301       Phon         ct 3:       Fa         Inquiry Office Information         ceet: 2345 CENTRAL AVENUE         City/Stat         ceet: 2345 CENTRAL AVENUE         City/Stat         ter ?? for more actions         rges         AR Account Profile         gnosis       CM Comment History         cedures         IR       Insurance Reviews         aim Screen       HS Health Summary         AL       Go to Active List	Appeals Office Information         ceet: HIL - APPEALS OFFICE       City/State: TRO         cet 2: 1099 THIRD AVE, SUITE 301       Phone: 555         cet 3:       Fax: 555         Inquiry Office Information         ceet: 2345 CENTRAL AVENUE         City/State: ALB.         City/State: ALB.         City/State: ALB.         State: State: ALB.         Phone: 555         Term: 555 <td c<="" td=""><td>Appeals Office Informationceet: HIL - APPEALS OFFICECity/State: TROY, NY 123cet 2: 1099 THIRD AVE, SUITE 301Phone: 555-1923cet 3:Fax: 555-5464Inquiry Office Informationceet: 2345 CENTRAL AVENUECity/State: ALBANY, NY 1et 2: FREAR BUILDINGPhone: 555-1923et 3:Fax: 555-5336ter ?? for more actionsrgesAR Account ProfileVI Insurance CgnosisCM Comment HistoryVP PolicyceduresIR Insurance ReviewsAB Annual Beneaim ScreenHS Health SummaryEL Patient EliAL Go to Active ListEX Exit Action</td></td>	<td>Appeals Office Informationceet: HIL - APPEALS OFFICECity/State: TROY, NY 123cet 2: 1099 THIRD AVE, SUITE 301Phone: 555-1923cet 3:Fax: 555-5464Inquiry Office Informationceet: 2345 CENTRAL AVENUECity/State: ALBANY, NY 1et 2: FREAR BUILDINGPhone: 555-1923et 3:Fax: 555-5336ter ?? for more actionsrgesAR Account ProfileVI Insurance CgnosisCM Comment HistoryVP PolicyceduresIR Insurance ReviewsAB Annual Beneaim ScreenHS Health SummaryEL Patient EliAL Go to Active ListEX Exit Action</td>	Appeals Office Informationceet: HIL - APPEALS OFFICECity/State: TROY, NY 123cet 2: 1099 THIRD AVE, SUITE 301Phone: 555-1923cet 3:Fax: 555-5464Inquiry Office Informationceet: 2345 CENTRAL AVENUECity/State: ALBANY, NY 1et 2: FREAR BUILDINGPhone: 555-1923et 3:Fax: 555-5336ter ?? for more actionsrgesAR Account ProfileVI Insurance CgnosisCM Comment HistoryVP PolicyceduresIR Insurance ReviewsAB Annual Beneaim ScreenHS Health SummaryEL Patient EliAL Go to Active ListEX Exit Action

Patient Policy Information May	31, 1995 @10:07:	11 Page: 1 of 3				
Extended Policy Information for:		000-11-1111 Primary				
HEALTH INS LIMITED Insurance Comp	any	** Plan Currently Active **				
Plan Information		ice Company				
Is Group Plan: YES		HEALTH INS LIMITED				
Group Name:		2345 CENTRAL AVENUE				
Group Number: GN 48923222		FREAR BUILDING				
Type of Plan:	Street 3:					
	City/State:	ALBANY, NY 12345				
Utilization Review Info	Effective Da	tes & Source				
Require UR:	Effective Date:	01/01/87				
- 1	Expiration Date:	-				
Exclude Pre-Cond:	Source of Info:	INTERVIEW				
Benefits Assignable: YES						
Subseniben Trformation	Outeenibert - 7					
Subscriber Information		mployer Information				
Whose Insurance: VETERAN Cla Subscriber Name: IBpatient, on	e Company:	NO, Sena LO INSUFANCE				
Relationship: PATIENT	Street:					
Insurance Number: 000111111	City/State:					
Coord. Benefits: PRIMARY	Phone:					
COOId. Benefits. FRIMARI	rnone.					
User Information	Insurance Co	ntact (last)				
Entered By: EMPLOYEE	Person Contac	ted:				
Entered On: 09/07/93	Method of Cont	act:				
Last Verified By: EMPLOYEE	Contact's Ph					
Last Verified On: 01/03/95	Contact D	ate:				
Last Updated By: EMPLOYEE						
Last Updated On: 04/06/94						
Comment Patient Policy						
None						
Comment Group Plan						
Personal Riders						
Rider #1: EXTEND COVERAGE	TO 365 DAV9					
Rider #1: EXTEND COVERAGE Rider #2: AMBULANCE COVER						
NIGEL #2. AMDULANCE COVER	ц. Ц. Ц.					
+ Enter ?? for more actio	ns					
	ount Profile	VI Insurance Company				
DX Bill Diagnosis CM Com	ment History	VP Policy				
PR Bill Procedures IR Ins	urance Reviews	AB Annual Benefits				
CI Go to Claim Screen HS Hea	lth Summary	EL Patient Eligibility				
	to Active List	EX Exit Action				
Select Action: Quit//						

	Benefits		7, 199	6 15:39:23		Page	:	1 of 3
Annual	Benefits for: ABC Ins.							Primary
	Policy: GN 48923	222		Ben Yr	: MAI	R 01,	1993	
I	Policy Information							
1	Max. Out of Pocket:	\$	500					
I	Ambulance Coverage (%):	85	00					
]	Inpatient							
1	Annual Deductible:	\$	500	Drug/Alcoho	l Life	et. Ma	ax:	\$
Ι	Per Admis. Deductible:	\$	100	Drug/Alcoho	l Annı	ial Ma	ax:	\$
-	Inpt. Lifetime Max:	\$		Nursing Hom	∋ (%) :	:		
-	Inpt. Annual Max: \$		Other	Inpt. Charge	es (%)	:		
I	Room & Board (%):							
	Dutpatient							
	Annual Deductible:	\$	50	Surgery (응)				
Ι	Per Visit Deductible:	\$	50	Emergency (	?):		85%	
	Lifetime Max: \$			ription (%):		80%		
	Annual Max: \$			ealth Care?:				
7	Visit (१):	Denta	l Cov.	Type: PERCE	NTAGE	AMOU		
1	Max Visits Per Year:			Dental Cov.	(%):	48%		
	Mental Health Inpatient	Menta.	l Heal			/		
	MH Inpt. Max Days/Year:	*		MH Opt. Max				
	MH Lifetime Inpt. Max:			MH Lifetime			\$	
	MH Annual Inpt. Max:	\$		MH Annual O			\$	
ľ	Mental Health Inpt. (%)	:		Menta	г неа.	Len op	)し、(う	):
F	Home Health Care Hospi	~~						
	Care Level:		1 Dodu	ctible:	Ċ			
	Visits Per Year:	Amua		ient Annual 1	Υ ∕Ι⊇⊽ •	Ċ		
	Max. Days Per Year:		Inpac.	Lifetime Ma		Ś		
	Med. Equipment (%):			Room and Bo		⊧)•		
	Visit Definition:		Other	Inpt. Charge		•		
				1 5	(-,			
I	Rehabilitation IV Max	nageme						
(	OT Visits/Yr:			fusion Opt?:				
Ι	PT Visits/Yr:			fusion Inpt?		UNK		
	ST Visits/Yr:		IV An	tibiotics Op		UNK		
1	Med Cnslg. Visits/Yr:			IV Antibiot	ics Ir	npt?:	UNK	
-								
	Jser Information							
	Entered By: EMPLOYEE							
	Entered On: 02/02/94							
	Last Updated By: EMPLO							
1	Last Updated On: 02/18	/94						
	Enter ?? for more a	ctions						>>>
BC Bi	ll Charges AR		nt Pro	file V	I Ins	suranc	ce Com	
	ll Diagnosis CM		nt His			Licy		Parry
	ll Procedures IR		ance Re	_			Benefi	ts
PR Ri		тпо ит (				лиат Б	/ し ロ 口 工 工	1
		Heal+1	h Summ	arv E	[, Pat	ient	Eliai	
	to Claim Screen HS		h Summa Active	-		tient It Act	_	bility

Pat	ient Eligibility		May 20	0, 1996	07:45	:44	Page:	1 of	1
N103	273 IBpatient, one	11	11		DOB:	07/07/	50 Subsc	ID:	
Co	Means Test: Date of Test: Date of Test: Date of Test:		-				Insured: Exposure: Exposure:	Yes	
	Primary Elig. Code: Other Elig. Code(s): Service Connected: Rated Disabilities:	EMPLO AID & NO BONE	ATTEN DISEAS	NDANCE SE (0%-) VE ARTH		(40%-NS	C)		
	Enter ?? for mo	ore ac	tions						
BC	Bill Charges			nt Prof	ile	VI	Insurance	Company	7
DX	Bill Diagnosis			nt Hist			Policy		
PR	Bill Procedures	IR	Insura	ance Re <sup>.</sup>	views	AB	Annual Ber	nefits	
CI	Go to Claim Screen			h Summa Active	-	EX	Exit Actio	on	
Sel	ect Action: Quit//								

#### Fast Enter of New Billing Rates

The IB SUPERVISOR security key is required to edit.

This option is designed to allow quick entry of new rates into the Charge Master for Interagency and Tortiously Liable Billing Rates. This option should only be used for the annual updated Interagency and Tortiously Liable Rates. The charges will be asked for by charge type category: inpatient, outpatient, prescription, outpatient dental, Cat C copayment. Enter all charges for a category, then move to the next section for the next category. For example, you are first prompted for Inpatient Charges. When you have entered all inpatient bedsections and their related charges, a <RET> entered at the "Select Inpatient Bedsection" prompt will bring you to the next charge type, Outpatient, and so on until you have entered the charges for all charge types.

Revenue codes may be edited through the Enter/Edit Charge Master option.

## Delete Charges from the Charge Master

The IB SUPERVISOR security key is required to edit.

This option is used to delete charges from a Charge Set that are no longer needed. All charges that are inactive or that have been replaced before the specified date are deleted. A report of charges that *will be* deleted based on the date entered can be printed before the actual deletion to confirm the charges should be deleted.

#### Sample Output

Charges (to be delete Charge Item	d) in TL-OPT DENTAL set Effective	(ALL CHARGES IN SET) May 28, 199 Inactive Charge Rev Cd	2
C	CHARGE SET: TL-OPT DENTAL		-
OUTPATIENT DENTAL	10/01/92	97.00	
OUTPATIENT DENTAL	10/01/93	102.00	
OUTPATIENT DENTAL	10/01/94	119.00	
OUTPATIENT DENTAL	10/01/95	104.00	
OUTPATIENT DENTAL	10/01/96	121.00	
5 Charges to be delet Enter RETURN to conti			

# Inactivate/List Inactive Codes in Charge Master

This option searches the charges in the Charge Master for inactive CPT codes. It then inactivates all charges associated with those inactive CPT codes. To confirm the charges should be inactivated, a report of charges for inactive CPT codes may be printed.

#### Sample Output

-	Inactive CPT's Effective	Inactive	May 29, 1997 Charge Set	13:47 Charge	Page 1 Rev Cd
00806 11701 11701 - 54 25146 - 66 25153 5 Charges fo	02/01/95 02/01/95 05/01/96 02/01/95 05/01/96 or Inactive CPT's		AMB SURG REGION AMB SURG REGION AMB SURG REGION AMB SURG REGION AMB SURG REGION	394.00 343.34 34.20 942.00 234.23	333

# IRM System Manager's Integrated Billing Menu

#### **Purge Functionality**

The first option in the Purge Menu, Purge Update File, is used to delete all CPT entries from the temporary file, UPDATE BILLABLE AMBULATORY SURGICAL CODE (#350.41), after they have been transferred to the permanent file, BILLABLE AMBULATORY SURGICAL CODES (#350.4). This is usually done yearly, after a HCFA update of the CPT codes.

The remainder of the options in this menu are used to archive and purge billing data. The files which may be archived and subsequently purged are the INTEGRATED BILLING ACTION file (#350) (pharmacy copayment transactions only), the CATEGORY C BILLING CLOCK file (#351), and the BILL/CLAIMS file (#399).

Billing data from the current and one previous fiscal year, at a minimum, must be maintained online; however, you may choose to maintain data from additional fiscal years, if desired.

The following criteria must be met to purge billing data.

INTEGRATED BILLING ACTION file	
(pharmacy copayment actions)	The prescription that caused the action to be created must have been purged from the pharmacy database before the action may be archived. In addition, the bill must be closed in Accounts Receivable. The date the bill was closed is the date used to determine whether it will be included.
CATEGORY C	Only clocks with a status of CLOSED or
BILLING CLOCK file	CANCELLED and a clock end date prior
	to the selected time frame are included.
BILL/CLAIMS file	The bill must be closed in Accounts Receivable.
	The date the bill was closed is the date used to
	determine whether it will be included.

There are three steps involved in the archiving and purging of these files.

• A search is conducted to find all entries which may be archived through the Find Billing Data to Archive option. You choose which of the three files you wish to include in the search. The entries found are temporarily stored in a sort (search) template in the SORT TEMPLATE file (#.401). An entry is also made to the IB ARCHIVE/PURGE LOG file (#350.6). This log may be viewed through the Archive/Purge Log Inquiry and List Archive/Purge Log Entries options.

The List Search Template Entries option allows you to view the contents of a search template. You may delete entries from the search template using the Delete Entry from Search Template option.

- The entries are archived using the Archive Billing Data option. It is highly recommended that you archive the entries to paper (print to a non-slave printer) as there is currently no functionality to retrieve or restore data that has been archived.
- The data is purged from the database using the Purge Billing Data option. The search template containing the purged entries is also deleted. An electronic signature code and the XUMGR security key are required to archive and purge data.

# Select Default Device for Forms

This option is used to select the default devices on which third party claim forms will print. The devices entered through this option will appear as the default devices when using options which generate these forms. Separate devices may be entered for each type of form.

You will be prompted for the form type. To avoid making duplicate entries of the same form type, it is suggested you type <??> at this prompt to first view the selections.

You will then be prompted for a default printer (in Billing) and a follow-up printer (in Accounts Receivable). You **must** enter an Accounts Receivable default device for follow-ups for every form except the UB-82.

In order to utilize the Print Authorized Bills option on the Third Party Billing Menu, you must set up billing default printers for each form type through this option. Any form type not set up with a billing default printer will not print when utilizing the Print Authorized Bills option.

The billing default printer must be added for the BILL ADDENDUM form type in order for the addendums to automatically print for every HCFA-1500 bill with prescription refills or prosthetic items.

## **Display Integrated Billing Status**

The Display Integrated Billing Status option allows you to view data from the IB SITE PARAMETER file and pertinent information about the status of the IB background filer. For further explanation of the IB site parameters, please refer to the Enter/Edit IB Site Parameters option documentation.

One or more of the following messages may appear.

"The Integrated Billing filer has more than 10 transactions in the queue."

"The Integrated Billing filer is not running and has transactions to file."

"The Integrated Billing filer is late. It hasn't run since {date/time}."

If the second message appears, use the Start the Integrated Billing Background Filer option to start the filer. If the first or third message appear, recheck the status in a few minutes. If the message(s) persists or the "Number of Transactions in Queue" increases, use the Start the Integrated Billing Background Filer option to start the filer.

## Enter/Edit IB Site Parameters

The Enter/Edit IB Site Parameters option allows you to enter or edit the INTEGRATED BILLING SITE PARAMETER file.

The following is a list of the parameters which may be entered/edited through this option. It should be noted that modification of these parameters may affect the performance of the Integrated Billing background filer.

FACILITY NAME - The name of your facility from your INSTITUTION file (there must be a station number associated with this entry). This value will be used by IFCAP in determining the bill number.

FILE IN BACKGROUND - If set to YES, the background filer will run as a background job. If set to NO or left blank, filing will occur as applications pass data to Integrated Billing.

FILER UCI,VOL - The UCI and volume set where you want the IBE filer to run. It is recommended that the filer run on the volume set that contains either the IB globals or the PRC globals. VAX sites should leave this field blank.

FILER HANG TIME - The number of seconds that the filer will remain idle after finishing all transactions and before checking for more transactions to file. The filer will shut itself down after 200 hangs with no activity detected. If this field is left blank, the default value is two.

COPAY BACKGROUND ERROR GROUP - This is the mail group you wish to receive mail messages from the IBE filer when an unsuccessful attempt to file is detected. "IB ERROR" will be entered during installation and will appear as a default the first time this option is used; however, it may be edited to any mail group you choose.

COPAY EXEMPTION MAIL GROUP - This is the mail group you wish to receive the copay exemption messages. The mail group specified as the Copay Background Error Group will be entered during installation and will appear as the default the first time this option is used. It may be edited to any mail group you choose.

USE ALERTS - If your facility has Version 7 or higher of Kernel installed, you may choose whether or not to use alerts or bulletins for internal messages in Integrated Billing. The same mail group (Copay Background Error Group) will receive both alerts and bulletins. This functionality is only available for the Medication Copayment Exemption software; however, if this is a desirable feature it may be expanded in the future. If this field is left unanswered, it defaults to NO and IB will use bulletins.

CATEGORY C BILLING MAIL GROUP - Members of this mail group will receive messages when Means Test/Category C billing processing errors have been encountered and when movements and Means Tests for Category C patients have been edited or deleted. "IB CAT C" will be entered during installation and will appear as a default the first time this option is used; however, it may be edited to any mail group you choose.

PER DIEM START DATE - The date that your facility informed Category C patients of the new per diem charges and began per diem billing. This field represents the earliest date for which the hospital (\$10.00) or nursing home (\$5.00) per diem charge may be billed to a Category C patient as mandated by Public Law 101-508 (implemented on November 5, 1990). Per diem billing will not occur if this field is left blank.

# Inquire an IB Action

The Inquire an IB Action option provides a display of a captioned inquiry for a specified IB action. The purpose of this inquiry is to provide a quick reference of all the fields for all IB actions for a particular reference number.

# Patient IB Action Inquiry

The Patient IB Action Inquiry option provides a brief display of IB actions for a selected patient and date range. The purpose of this inquiry is to provide a quick reference of all the fields for all IB actions for a particular patient.

# Purge Menu

# Purge Update File

The XUMGR security key is required to access this option.

The Purge Update File option is used to delete all CPT entries in the temporary file, UPDATE BILLABLE AMBULATORY SURGICAL CODE (#350.41) that have been successfully transferred to the permanent file, BILLABLE AMBULATORY SURGICAL CODE (#350.4). Upon completion, a total number of entries deleted is provided.

If the UPDATE BILLABLE AMBULATORY SURGICAL CODE file is not purged, the next time you transfer the file through the Run Amb. Surg. Update option, all of the entries that were previously transferred successfully will show as errors under "Codes already have entries for given effective date" and "Codes unable to transfer".

## Archive Billing Data

The XUMGR security key and an electronic signature code are required to complete the archive process.

This option is used to archive data contained in search templates. Search templates are created from the INTEGRATED BILLING ACTION file (#350) (pharmacy copayment transactions only), the CATEGORY C BILLING CLOCK file (#351), and/or the BILL/CLAIMS file (#399) using the Find Billing Data to Archive option. You may select which of the files you wish to archive.

It is recommended that you archive the entries to paper (print to a device) as there is currently no functionality to retrieve or restore archived data.

The archive process is automatically queued. All data elements in the file for each entry in the search template are archived.

You will be notified of the results via electronic mail. The ARCHIVE/PURGE LOG file (#350.6) is updated when the purge is completed. The log # provided in the mail message may be used for inquiries to this file.

#### Sample Message

Subj: INTEGRATED BILLING A From: INTEGRATED BILLING F				92 15:32	8 Lines
The subject job has yielde		following results: Archive Begin Date/Time	Archive End Date/Time	# Records Archived	
CATEGORY C BILLING CLOCK	120	06/24/92@15:29:26	06/24/92@15:51:07	235	
BILL/CLAIMS	121	06/24/92@15:51:10	06/24/92@16:32:39	9 463	
Select MESSAGE Action: IGN	IORF (j	n TN backet) //			

#### **Sample Outputs**

Archived CATEGORY C BILLING CLOCK	JUN 24, 1992@15:29:28	Page: 1
REFERENCE NUMBER: 50045	PATIENT: IBpatient, one	
CLOCK BEGIN DATE: JAN 11, 1986	STATUS: CLOSED	
1ST 90 DAY INPATIENT AMOUNT: 1738.00	NUMBER INPATIENT DAYS:	2
CLOCK END DATE: JAN 10, 1987		
REFERENCE NUMBER: 50178	PATIENT: IBpatient, two	
CLOCK BEGIN DATE: MAR 16, 1989	STATUS: CANCELLED	
1ST 90 DAY INPATIENT AMOUNT: 754.00	NUMBER INPATIENT DAYS:	1
CLOCK END DATE: MAR 17, 1989	USER ADDING ENTRY: JOH	N
DATE ENTRY ADDED: MAR 19, 1989		

Archived BILL/CLAIMS	JUN 24, 1992@15:30:30 Page: 1
ACCOUNTS RECEIVABLE NUMBER: 500-K20987	
PATIENT NAME: IBpatient, one	
LOCATION OF CARE: HOSPITAL (INCLUDES CLI	NIC) - INPT. OR OPT.
BILL CLASSIFICATION: OUTPATIENT	
TIMEFRAME OF BILL: ADMIT THRU DISCHARGE	
RATE TYPE: MEANS TEST/CAT. C	WHO'S RESPONSIBLE FOR BILL?: PATIENT
	STATUS DATE: JAN 30, 1990
	SC AT TIME OF CARE: YES
FORM TYPE: UB-82	
MAILING ADDRESS NAME: ONE IBPATIENT	
MAILING ADDRESS STREET: 123 MAIN STREET	
MAILING ADDRESS CITY: ALBANY	MAILING ADDRESS STATE: NEW YORK
MAILING ADDRESS ZIP CODE: 12208	
NUMBER: 500	REVENUE CODE: 500
	UNITS OF SERVICE: 1
TOTAL: 127.00	BEDSECTION: OUTPATIENT VISIT
DATE ENTERED: NOV 3, 1988	
ENTERED/EDITED BY: RICHARD	
INITIAL REVIEW: YES	INITIAL REVIEW DATE: NOV 3, 1988
INITIAL REVIEWER: RICHARD	
SECONDARY REVIEW: YES	SECONDARY REVIEW DATE: NOV 3, 1988
SECONDARY REVIEWER: RICHARD	
AUTHORIZE BILL GENERATION ?: YES	AUTHORIZATION DATE: NOV 3, 1988
AUTHORIZER: RICHARD FIRST PRINTED BY: RICHARD	DATE FIRST PRINTED: NOV 3, 1988
DALE LAGI PRINIED: NUV 3, 1900	LAST PRINTED BY: RICHARD STATEMENT COVERS TO: NOV 3, 1988
IS THIS A SENSITIVE RECORD?: NO	BIAIEMENI CUVERS IU: NUV S, 1988 BC/BS DOMUTER #• 000111222
TOTAL CHARGES: 127.00	FISCAL YEAR 1: 89
FY 1 CHARGES: 127.00	FISCAL TEAK I. 09
11 1 CHMICED, 127.00	

## Archive/Purge Log Inquiry

The XUMGR security key is required to access this option.

This option is used to provide a full inquiry of any entry in the IB ARCHIVE/PURGE LOG file (#350.6). Once you enter the log #, all fields in the file for the selected entry will be displayed.

This output may be used to determine the status of a search template, whether archiving or purging has been completed, and who completed the search and/or archive/purge. The number of records, log status, initiator, and begin and end time for each of the three stages of the process (if applicable) are provided. The number of records found, archived, or purged will differ if records are deleted from the search template between processing steps.

#### Sample Output

LOG #: 121 BILL/CLAIMS JUN 24, 1992@17:38:16 Search Template : IB ARCHIVE/PURGE #121 # Records Purged : 33 Log Status : CLOSED Search Begin Date/Time : JUN 24, 1992@14:51:38 Search End Date/Time : JUN 24, 1992@15:24:08 Search Initiator : EMPLOYEE Archive Begin Date/Time : JUN 24, 1992@15:40:10 Archive End Date/Time : JUN 24, 1992@16:15:39 Archive Initiator : EMPLOYEE Purge Begin Date/Time : JUN 24, 1992@16:32:47 Purge Begin Date/Time : JUN 24, 1992@17:10:05 Purge Initiator : EMPLOYEE

## Delete Entry from Search Template

Once an entry meets the search criteria to be archived and subsequently purged and has been included in a search template, this option may be used to remove the entry from the template and prevent it from being purged. This option might be used for entries that meet the search criteria but because of unusual circumstances must be maintained on-line.

If more than one search template exists, they will be displayed for selection. Once selected, all records in that template will be displayed. You will then be allowed to choose which records to delete from the template.

## Find Billing Data to Archive

The Purge Menu and this option are locked with the XUMGR security key.

This option is used to identify records that meet the criteria to be archived and purged from the INTEGRATED BILLING ACTION file (#350), the CATEGORY C BILLING CLOCK file (#351), and the BILL/CLAIMS file (#399). Entries which are selected to be archived and subsequently purged are placed in a search (sort) template in the SORT TEMPLATE file (#.401). These entries may be viewed/printed through the List Search Template Entries option.

You may choose which of the three files to include in the search and specify a different archive/purge time frame for each file; however, a minimum of the current plus one previous fiscal year must be maintained on-line. In cases where interim claims exist, they may only be archived/purged if the final claim can be archived/purged.

The following criteria must be met in order for the prescription, clock, or bill to be included.

#### INTEGRATED BILLING ACTION file (pharmacy copay actions)

The prescription which caused the action to be created must have been purged from the pharmacy database before the action may be archived. In addition, the bill must be closed in Accounts Receivable. The date the bill was closed is the date used to determine whether it will be included.

#### BILLING CLOCK file

Only clocks with a status of CLOSED or CANCELLED and a clock end date prior to the selected time frame are included.

#### BILL/CLAIMS file

The bill must be closed in Accounts Receivable. The date the bill was closed is used to determine whether it will be included.

The search is automatically queued and you are notified of the results via electronic mail. An entry is made in the ARCHIVE/PURGE LOG file (#350.6) each time a search template is created. The log # provided in the mail message may be used for inquiries to this file.

#### Sample Message

Subj: INTEGRATED BILLING SI 8 Lines	EARCH	OF BILLING DATA [#	114481] 16 Dec 93	14:41
From: INTEGRATED BILLING PA	ACKAGE	E in 'IN' basket.	Page 1 **NEW**	
The subject job has yielded	d the	following results:		
		Search	Search	# Records
File	Log#	Begin Date/Time	End Date/Time	Found
CATEGORY C BILLING CLOCK	154	12/16/93@14:40:50	12/16/93@14:40:54	4 82
BILL/CLAIMS	155	12/16/93@14:40:55	12/16/93@14:40:58	8 1
Select MESSAGE Action: IGN	ORE (i	n IN basket)//		

## List Archive/Purge Log Entries

The XUMGR security key is required to access this option.

This option is used to list all log entries in the IB ARCHIVE/PURGE LOG file (#350.6). Entries are listed in the order in which they were added to the file. A new entry is filed each time a new search template is created through the Find Billing Data to Archive option. The log number, archive file, date created, initiator, and status is provided for each entry.

For a more detailed display on specific entries, please use the Archive/Purge Log Inquiry option.

Sample	e Output
Dumpit	Julput

Bampi	i Output			
INTEG	RATED BILLING ARCHIVE/PURGE		S JUN 25,1992 07:57	PAGE 1
		DATE	_	
LOG#	ARCHIVE FILE	CREATED	INITIATOR	STATUS
1	THEORED DITIING ACETON	05/01/92	TDretient ere	
T	INTEGRATED BILLING ACTION	/ - / -	IBpatient,one	CLOSED
2	CATEGORY C BILLING CLOCK	05/01/92	IBpatient,two	CANCELLED
3	CATEGORY C BILLING CLOCK	05/01/92	IBpatient,three	CLOSED
4	BILL/CLAIMS	05/01/92	IBpatient,four	CLOSED
5	INTEGRATED BILLING ACTION	06/01/92	IBpatient,five	CLOSED
6	CATEGORY C BILLING CLOCK	06/01/92	IBpatient,six	CLOSED
7	BILL/CLAIMS	06/01/92	IBpatient, seven	CLOSED
8	INTEGRATED BILLING ACTION	07/02/92	IBpatient,eight	CLOSED
9	CATEGORY C BILLING CLOCK	07/02/92	IBpatient, nine	CANCELLED
10	BILL/CLAIMS	07/02/92	IBpatient, ten	CLOSED
5 6 7 8 9	INTEGRATED BILLING ACTION CATEGORY C BILLING CLOCK BILL/CLAIMS INTEGRATED BILLING ACTION CATEGORY C BILLING CLOCK	06/01/92 06/01/92 06/01/92 07/02/92 07/02/92	IBpatient, five IBpatient, six IBpatient, seven IBpatient, eight IBpatient, nine	CLOSED CLOSED CLOSED CLOSED CANCELLE

## List Search Template Entries

A search template is created in the SORT TEMPLATE file (#.401) each time the Find Billing Data to Archive option is used. The List Search Template Entries option is used to list all entries in a search template that are scheduled to be archived and subsequently purged. This list may be used to review the entries and ensure that they should be included in the archive/purge of the file. If you have an entry that meets the purge criteria, but due to unusual circumstances must be maintained on-line, it may be deleted from the search template through the Delete Entry from Search Template option.

If more than one template exists, they will be listed for selection. The output may be sorted by patient as well as an additional specified field. <??> may be entered for a list of appropriate fields for selection and additional commands which may be used to customize your list. The selectable fields differ depending on the file. You will be prompted to enter a range for patient name(s) and the additional field (if selected). If you accept the default of FIRST, the system will assume you wish to include all entries.

The fields included in the display will depend on which of the three files the template is created from. The patient name and status is displayed for all three files. The INTEGRATED BILLING ACTION file (#350) also displays a brief description of the pharmacy prescription and the date it was added to the field. The CATEGORY C BILLING CLOCK file (#351) displays the clock begin and end dates. The BILL/CLAIMS file (#399) displays the rate type and status date.

Bampie Output				
CATEGORY C BILLING CLOCK SEARCH	TEMPLATE	JUN 23,1	992 16 <b>:</b> 35	PAGE 1
	CLOCK BEGIN		CLOCK END	
PATIENT	DATE	STATUS	DATE	
IBpatient, one	JUN 28,1988	CLOSED	JUN 27,1989	
IBpatient, two	MAY 30,1989	CANCELLED	MAY 29,1990	
IBpatient, three	MAR 15,1989	CLOSED	MAR 14,1990	
IBpatient, four	SEP 1,1988	CLOSED	AUG 31,1989	
IBpatient, five	JAN 2,1989		JAN 1,1990	
	01111 2,1909	СПООПО	UIII I, 1990	

#### Sample Output

## Purge Billing Data

This option is used to purge data from the INTEGRATED BILLING ACTION file (#350) (pharmacy copayment transactions only), the CATEGORY C BILLING CLOCK file (#351), and/or the BILL/CLAIMS file (#399). In order for entries to be purged, they must first be stored in a search template created by the Find Billing Data to Archive option, and archived through the Archive Billing Data option. If there is more than one search template created and archived, you may select which file(s) you wish to purge.

The XUMGR security key and an electronic signature code are required to complete the purge process. The purge is automatically queued, all data elements in the file for each entry in the search template are purged, and the search template is deleted.

You will be notified of the results via electronic mail. The ARCHIVE/PURGE LOG file (#350.6) is updated when the archive is completed. The log # provided in the mail message may be used for inquiries to this file.

#### Sample Message

Subj: INTEGRATED BILLING PU 8 Lines	JRGING	OF BILLING DATA	[#109349] 24 Jun 92	15:41
From: INTEGRATED BILLING PA	ACKAGE	in 'IN' basket.	Page 1 **NEW**	
The subject job has yielded	d the	following results: Purge		Records
File	Log#	Begin Date/Time		Purged
CATEGORY C BILLING CLOCK	120	06/24/92015:35:56	06/24/92@15:50:29	235
BILL/CLAIMS	121	06/24/92@15:50:47	06/24/92@16:41:05	463
Select MESSAGE Action: IGNO	DRE (i	n IN basket)//		

## **Repost IB** Action to Filer

The Repost IB Action to Filer option allows Integrated Billing action entries that did not successfully pass to Accounts Receivable to be reposted to the IB filer.

Though this option will seldom, if ever, be used, it allows transactions with a status of COMPLETE (which do not have an Accounts Receivable transaction number assigned to them) to be reposted.

If there is not enough data to repost the action or if the number selected already has an Accounts Receivable transaction number assigned to it, an appropriate message will be displayed and the first prompt will be repeated. If the reposting is successful, you will simply return to the first prompt.

## Start the Integrated Billing Background Filer

When a filer job has terminated unexpectedly, this option may be used to force a filer to start running.

If a filer is currently running, the following message will be displayed.

"<<<<WARNING!!! Filer appears to have been started on (date/time)>>>>".

You will then be given the option of starting a second filer.

#### Stop the Integrated Billing Background Filer

This option may be used to shutdown the IB background filer. The filer will cease when it has finished processing all its known transactions. Processing with Accounts Receivable will then be accomplished in the foreground.

When you shutdown the filer through this option, the FILE IN BACKGROUND site parameter is automatically edited to NO. The IB engine will file in the foreground until that parameter is edited to YES through the Enter/Edit IB Site Parameters option.

## Verify RX Co-Pay Links

The Verify RX Co-Pay Links option compares the softlink stored in Integrated Billing with the pointer in the PRESCRIPTION file pointing back to Integrated Billing to provide a display/printout of all integrated billing actions which do not verify for a selected range of reference numbers.

Means Test charges may appear on this report if they are listed in the B cross-reference when there is no actual entry for the reference (this should rarely happen) or if the Means Test charge has no softlink.

This option should be used as a tool for resolving problems. False errors may be reported for a number of legitimate occurrences, such as the RX was deleted or the copay cancelled.

#### Sample Output

Verify Integrated Billing links to Verify IB Reference Number 5001 to		APR	10, 1991 Page:1
REF. NO. PATIENT CHARGE ID TRANS ERROR MESSAGE	SSN RX#	REFILL	IB LINK
5001 IBpatient, one		0	52:125
500-M10003 5 RX ENTRY MISSING		F 1	
5002 IBpatient, two		51	52:111125;1:1
500-M10003 5 RX ENTRY MISSING			
5003 IBpatient, three	3333 RX#111128	1	52:111128;1:1
500-M10004 6 RX ENTRY MISSING			
5004 IBpatient, four		99991	52:111199;1:1
500-M10004 6 RX ENTRY MISSING	IB NODE		
5007 IBpatient, five		0	52 <b>:</b> 125
500-M10006 11 RX ENTRY MISSING			
5008 IBpatient, six		51	52:111125;1:1
500-M10006 11 RX ENTRY MISSING	IB NODE		
5009 IBpatient, seven	7777 RX#111128	1	52:111128;1:1
500-M10007 12 RX ENTRY MISSING	IB NODE		
5009 IBpatient, eight	8888 RX#111128	1	52:111128;1:1
500-M10007 12 IB CROSS-REFEREN			
50010 IBpatient, nine	9999 RX#111199	99991	52:111199;1:1
500-M10007 12 RX ENTRY MISSING			

## Forms Output Utility

This option displays a list of local forms defined for your site and the associated actions allow you to add local forms and data elements and to override specific fields on a local form associated with the national one. It also allows you to define a local SCREEN 9 for bill data entry.

### List of Local Forms Screen

#### Add Local Form

This action allows you to define local output billing forms and local input data screens that are not supported nationally but are needed for specific insurance companies or bill types. It provides the ability to create new forms/screens from scratch, as well as provides for two ways to easily create a new form "copy" based on an existing nationally released form.

The WANT TO ASSOCIATE THIS FORM WITH A NATIONAL FORM? field allows you to associate a new local form with a nationally released form without actually copying any data. This association allows each site to create a local form, but only require modifications to the fields of the form that are different from the nationally released definitions. Any form field definition that is not changed on the local form will continue to use the standard national definition. Any changes from the national definition however, will be stored as local entries that, when a bill is generated using this local form definition, will override the nationally released definition for these changed fields only. This way, data changes can be made without the site having to take responsibility for maintaining the entire form. Only forms that have the same BASE FILE NUMBER and FORM TYPE can be copied. Any local changes made must be tracked carefully as the site will be responsible for maintaining any locally modified fields should future changes become necessary. Since unmodified fields still rely on the national form for their definition, any changes made via a nationally released update to unmodified fields on the form will be automatically incorporated into a local form definition associated with a national form definition.

The WANT TO COPY ALL FIELDS FROM AN EXISTING FORM? field allows a straight copy, where the field definitions for a selected form are all copied into new entries referencing the new local form. Any local form created via an "unassociated" copy will have NO link back to the national form once the copy is completed.

Since no changes to nationally released software will be made to these local entries, you are free to modify the new form definition in whatever way you need to and are responsible for any and all changes that are made or will need to be made in the future.

#### Form View/Edit

Allows you to view and edit a selected form. This action brings you to the Detailed View of Local Form Screen. See below.

#### Add/Edit Local Data Elements

Allows you to define local data elements that are not supported nationally but are needed to be included on one or more local billing form(s). Nationally released data element definitions CANNOT be modified via this action.

#### View Data Element

Allows you to view the description, extract code, and other attributes of any data element defined at the site, both national and local.

<u>Test Form</u> Allows you to test the output of a selected form.

#### **Detailed View of Local Form Screen**

#### Edit Local Form Demographics

Allows you to edit the name, description, pre and post processing logic and the extract and output logic for local forms.

#### Delete A Local Form

Allows you to delete a locally defined form. When the form is deleted, all form fields and form field definitions (not data element definitions) associated with that form are also deleted.

#### Edit Form Fields

Allows you to edit the field content defined for a local form associated with a national form that has local "override" field content definitions; or to edit any local, unassociated form field's form position data and field content definitions. This action brings you to the Bill Form Fields Screen. See below.

#### Switch Form

Allows you to switch between forms without exiting the option.

#### **Bill Form Fields Screen**

#### Add Local/Override Field

Allows you to add fields to a local unassociated form and allows the addition of 'override' fields for local modifications to any form.

#### **Delete Local Form Field**

Allows you to delete the 'override' form field content definitions for a local form associated with a national form or to delete any fields defined for an unassociated local form that do not have override fields defined for them (You must delete any override fields first).

#### Edit Local Form Field

Allows you to edit the field content for a local form such as page or sequence, first line number, starting column or piece, maximum number of lines, short description, etc.

#### Local Field Content Definition

Allows you to edit the "override" form field content definitions for a local form associated with a national form, or to edit the form field content of any field on an unassociated local form.

#### Add/Edit Local Data Elements

Allows you to define local data elements that are not supported nationally but are needed to be included on one or more local billing form(s). Nationally released data element definitions CANNOT be modified via this action.

#### View Data Element

Allows you to view the description, extract code, and other attributes of any data element defined at the site, both national and local.

#### View Form Fields

Allows you to view the composition of a local 'override' or national form field for a local form. This includes both the form field's form position data as well as the associated form field content definition.

## **Example 1 - CUSTOM BILL PRINT**

Your site needs to print the total charge, not unit charge, in Block 24F on the HCFA 1500.

- 1. If there is not currently a local form defined for the HCFA 1500, use the ADD A LOCAL FORM option to add a form that will become the local HCFA 1500. Base file will be 399, print form type will be P (printed). Respond Yes to associate with national form question and choose the HCFA 1500 as the parent form. Give it a form length of 66 and enter a short description like Local 1500. Since this form is now "associated" with the national HCFA 1500 form, all of the fields will default to the definition provided by the national HCFA 1500 form when the bills are printed. The only time you'll want to change the pre and post processing, edit or output routines is if you do not want the national defaults, but want to write your own. Be very careful if you change any of these executable fields.
- 2. Select View Form and, if prompted for selection, enter the local HCFA 1500 form sequence # from the list displayed. This will display the general characteristics of this form.
- 3. Choose the Edit Form Fields action (FF). This will display a list of the form fields that make up this form.
- 4. Press return for NEXT SCREEN until the field CHARGES (BX-24F) appears in the field list.
- 5. The charge field is a data element that is not able to be extracted on its own. Its value depends on the "line" within box 24 that it will print on because it depends on revenue, code, date, etc. This kind of data element is considered part of a "group" element and that group element must be extracted before any of its group member data element can be output. The group data element for charges is N-HCFA 1500 SERVICES (PRINT). If you use the View Data Element option and enter this group element name, you'll see it sets up the array, IBXSAVE("BOX24",line #) for later use by its group member elements. You will also see that the 9th "^" piece of this array is the # of units. This is a calculate only field (no output from it when it is processed).
- 6. Select the Add Local/Override Field option and enter the sequence number of the CHARGES field.
- 7. Respond Yes to OK? prompt and to the copy over from the original field question. This is almost always a good idea so you can see what the original format of the field was.
- 8. Leave the data element field the same and do not enter an insurance company or bill type unless you want to restrict this change to a specific insurance company and/or bill type.

9. Now change the format field to multiply the value of charges (in variable IBXDATA(line #)) by the value of the units on the corresponding line # (in the 9th "^" piece of IBXSAVE("BOX24",line #)).

Replace \$J(IBXDATA(Z) With \$J(IBXDATA(Z)\*\$P(\$G(IBXSAVE("BOX24",Z)),"^",9)

- 10. Now modify the format description to reflect the change you just made, and the override of the field is complete.
- 11. To make the formatter print the local copy of the HCFA 1500, use the IRM menu option, Select Default Device For Forms, and enter the name of your local form as the value of the PRINT FORM field. The next time a HCFA 1500 bill prints, it will print the charges as total charges, not a unit charge.

## Example 2 - LOCAL SCREEN 9

Your site needs to print the provider's phone number in Form Locator 11 on the UB-92 for inpatient bills for insurance company Blue Cross of East Wherever and this data is not currently captured in VISTA.

There are several steps involved in this task. First, you must set up a local field for this data in the bill/claims file and define a local data element in the forms data element file, then create or modify a local Screen 9 to enable the clerks to input this data for this insurance company's bills. You then need to edit your local UB-92 print form to include this data in Form Locator 11 for this insurance company and attach this local Screen 9 to the national UB-92 bill form. Only the steps for the creation of local Screen 9 are included here.

- 1. Use FileMan to add a local form field, numbered at least 10000 and stored on a numeric node of at least 10000 for this new data element. These are the only kind of fields that can be INPUT on a local Screen 9 (any field can be displayed).
- 2. Using the output formatter, select the Add/Edit Local Data Elements action. Enter a name for this new data element. Only national fields can start with N-, so any other name is valid. Set the base file to 399 and the type of element to "F" (FileMan). Type the name that you gave the local field in step 1 as the FileMan field reference. Make sure you type it correctly as no edit checks are made on the field at this point. For FileMan return format, use "I" if you want the "raw" data returned or "E" if you want FileMan to return it in display format. Then enter a description of the field so you can identify it the next time you need to see the list of local data elements.

- 3. Again using the output formatter, if there is not currently a local form defined for local Screen 9 for the national UB-92 form, use the ADD A LOCAL FORM option to add this form. Base file will be 399, print form type will be S (screen). Respond No to associate with national form question and to the copy fields form another form question. Enter a short description. For now, do not put any code in the form pre and post processing fields. Code can be written to do edits for the data on the screen that will prevent it from being authorized unless the edits are passed (post-processing). The pre-processing is used to set up any variables that may be needed to process this screen. The pre-processing is executed before the screen is displayed, the post-processing takes place after the standard authorize edits are executed upon leaving the bill.
- 4. Select View Form (VF) and, if prompted for selection, enter the local UB-92 screen form sequence #. This will display the general characteristics of this form.
- 5. Choose the Edit Form Fields action (FF). This will display a list of the form fields that make up this form or, if a new form, will display "No fields currently defined for this form".
- 6. Choose Add Local/Override Field action (AF). If there are any fields already defined for this screen, there will be a prompt to allow you to override an existing field. Respond No if this question is asked. Respond 1 for page/seq then enter the number of the line on the screen where you want to prompt for this field to appear and the column the prompt should start in. Skip max # of lines since this data element can have only one value per bill. Enter a length for the field and it should be long enough to hold the data and its prompt, if one is desired. Leave pad as none, and edit status as editable. Give it an edit group number that is different from any other group that may already be on the screen. For this data element, assume the field will be output exactly as it is stored, so no format code is needed.
- 7. Now follow steps 1-3 in the first example, but use the UB-92 national form wherever it says to use the HCFA 1500.
- 8. Press return for NEXT SCREEN until the field FORM LOCATOR 11 (FL-11/1) appears in the field display area.
- 9. Select the Add Local/Override Field action and enter the sequence number of the FORM LOCATOR 11 (FL-11/1) field.
- 10. Respond Yes to OK? prompt and No to the copy over from the original field question. This is OK in this case because the new data element is a single-valued field that has absolutely nothing to do with the field it is overriding.

- 11. Enter the name of your local data element for the provider phone number in the data element field. Enter the BLUE CROSS of EAST WHEREVER insurance company name at the insurance company prompt. Enter bill type as inpatient to restrict this change to a specific bill type for this one insurance company. There is no need to enter Format code or description as we're assuming the data is displayed the same way it is stored in the database. If you want it displayed with dashes, but store just the numerics, you can reformat it using M code here. Make sure there is a FileMan input transform on the data field to strip out the dashes before it stores it. This will now be the override field output for inpatient bills for the BL CR of EAST WHEREVER insurance company's form locator 11.
- 12. To make the formatter print the local copy of the UB-92 and to associate this local Screen 9 with the UB-92 form type, use the IRM menu option, Select Default Device For Forms, and enter the name of your local form as the value of the PRINT FORM field and the name of your local UB-92 Screen 9 as the local form you just created/edited.
- 13. The next time a UB-92 bill is entered/edited whose insurance company is BL CROSS of EAST WHEREVER, there will be a Screen 9 available to allow entry of the provider phone #. This field will also print on the UB-92 as the first line in Form Locator 11 when the bill is printed.

## Charge Master IRM Menu

## Load Host File Into Charge Master

This option allows new rates and charges to be added to the Charge Master form host files. This is only available for specific rates and charges. The Host file must be in a predefined format to be read correctly. Following are the available choices.

Load CMAC into XTMP - Upload the CMAC from a host file.

Load AWP into XTMP - Upload Average Wholesale Price list from a host file.

Assign Charge Set - Assign charges loaded into XTMP to Charge Sets.

Check Data Validity - Check files waiting to be loaded into the Charge Master for data validity.

*Load into Charge Master* - Check files waiting to be loaded into the Charge Master for data validity, and upload them.

Delete XTMP files - Delete files in XTMP.

## Rate Schedule Adjustment Enter/Edit

This option allows the enter/edit of the Rate Schedule Adjustment field (#363.10). This field causes all charges for a particular schedule to be adjusted by a site defined amount. It requires M-code that is executed to provide the adjusted amounts and; therefore, requires programmer access (DUZ(0)="@").

This Adjustment will have an immediate effect on the charges of the Rate Schedule. The user can confirm the adjustment with a Yes response, deny the adjustment with a No response, or enter '^' to exit the option and not change the adjustment.

## Start the CHAMPUS Rx Billing Engine

This option is used by IRM personnel to queue the background filer. Several parameters must be set before this job can be queued to run; if they are not set, the job will not be queued. This job actually will cause four jobs to be queued. The first job is the background filer itself. After this job has been queued and has successfully opened a TCP/IP channel with the RNA system, this job will queue off a secondary filer job. If the first job aborts in any way, the secondary filer will assume the responsibilities of the primary filer and spawn another secondary filer. The option also directly queues a second job to open a separate TCP/IP channel with the RNA system to receive updates of the Average Wholesale Pricelist (AWP). This update is normally received weekly. The AWP Update job will also spawn a secondary job, in a manner similar to the background filer, which will take over for the primary AWP update job if that job aborts. Note that after the AWP Update is received, members of the IB CHAMP RX START mail group will receive an alert notifying the user that the update has completed.

## Stop the CHAMPUS Rx Billing Engine

This option may be used to gracefully shut down the billing engine if a planned system shutdown is scheduled to occur, or if the RNA system is scheduled to be shutdown. The option sets a flag which calls for both the background filer and AWP update engine to stop running. The secondary jobs for both of these jobs will shutdown as well.

## Edit the CIDC Insurance Switch

The IB SUPERVISOR security key is required to access this option.

This option is used to edit the CIDC (Clinical Indicators Data Capture) insurance switch. The CIDC switch controls how CIDC will function in related VistA applications. Depending on how the parameter is set, users who hold a PROVIDER KEY will, or will not be prompted with CIDC questions.

Following are the parameters for the CIDC switch. The default is set to '0'. Changing this default parameter will affect how other CIDC related applications interact with both Providers and Back Door users.

- 0 = Do not prompt any patients (CIDC prompts do not appear).
- 1 = Prompt patients only with active billable insurance (CIDC prompts appear; conditional).
- 2 = Prompt for all patients (CIDC prompts appear).

IRM System Manager's Integrated Billing Menu

# Glossary

Admission Sheet	Worksheet commonly used in front of inpatient charts with a workspace available for concurrent reviews.
ALOS	Average Length of Stay
AMIS	Automated Management Information System
Automated Biller	Utility which establishes third party bills with no user intervention.
Background Filer	A background job that accumulates charges and causes adjustment transactions to a bill.
BASC	Billable Ambulatory Surgical Code
Billing Clock	A 365 day period, usually beginning when a patient is Means Tested and is placed in Category C, through which a patient's Means Test charges are tracked. An inpatient's Medicare deductible copayment entitles the patient to 90 days of hospital/nursing home care. These 90 days must fall within the 365 day billing clock.
Category C Patient	Those patients responsible for making copayments as a result of Means Test legislation.
Check-off Sheet	A site-configurable printed form containing CPT codes, descriptions, and dollar amounts (optional). Each check-off sheet may be assigned to an individual clinic or multiple clinics.
Claims Tracking	Module which allows for the tracking of an episode of care, from scheduling through final disposition of the bill.
Collateral Visit	A visit by a non-veteran patient whose appointment is related to or associated with a patient's treatment.
Continuous Patient	Patients continuously hospitalized at the same level of care since July 1, 1986.
Converted Charges	During the conversion, the BILLS/CLAIMS file (#399) is checked to insure that each outpatient visit has been billed. For each visit without an established bill, one is established and given a status of CONVERTED.

Glossary

Copayment	The charges, required by legislation, that a patient is billed for services or supplies.
СРТ	Current Procedural Terminology A coding method developed by the American Hospital Association to assign code numbers to procedures which are used for research, statistical, and reimbursement purposes.
Diagnosis Code	A numeric or alpha-numeric classification of the terms describing medical conditions, causes, or diseases.
Encounter Form	A paper form used to display data pertaining to an out-patient visit and used to collect additional data pertaining to that visit.
Form Locator	A block on the UB-82 or UB-92 bill form.
HCFA	Health Care Finance Administration
HCFA-1500	AMA approved health insurance claim form used for outpatient third party billings.
HINQ	Hospital Inquiry
ICD-9	International Classification of Diseases, Ninth Modification A coding system designed by the World Health Organization to assign code numbers to diagnoses and procedures for statistical, research, and reimbursement purposes.
Integrated Billing Action	The billing record of an event or an increase/decrease in the charges related to an event. An event is any billable goods or services provided by the VA.
Interqual Criteria	A method of evaluating appropriateness of care.
Locality Rate Modifier	The Geographic Wage Index that is used to account for wage differences in different localities when calculating the ambulatory surgery charge. It is multiplied by the wage component to get the final geographic wage component of the charge.
MCCR	Medical Care Cost Recovery - The collection of monies by the Department of Veterans Affairs (VA).
Means Test	A financial report used to determine if a patient may be required to make copayments for care.

Principal Diagnosis	Condition, established after study, to be chiefly responsible for the patient's admission.
Provider	A person, facility, organization, or supplier which furnishes health care services.
Reimbursable Insurance	Health insurance that will reimburse VA for the cost of medical care provided to its subscribers.
Revenue Code	A code on a third party bill identifying a specific accommodation, ancillary service, or billing calculation.
Stop Code	A three-digit number corresponding to an additional stop/ service a patient received in conjunction with a clinic visit. Stop code entries are used so that medical facilities may receive credit for the services rendered during a patient visit.
Third Party Billings	Instances where a party other than the patient is charged.
UB-82	AMA approved health insurance claim form previously used for third party billings.
UB-92	AMA approved health insurance claim form used for third party billings.
Utilization Review	Review carried out by allied health personnel at predetermined times during the hospital stay to assess the appropriateness of care.
Wage Percentage	The percentage of the rate group unit charge that is the wage component to be used in calculating the HCFA charge for ambulatory surgical procedures.

## Military Time Conversion Table

12:00 MIDNIGHT       2400 HOURS         11:00 PM       2300 HOURS
11:00 PM 2300 HOURS
10:00 PM 2200 HOURS
9:00 PM 2100 HOURS
8:00 PM 2000 HOURS
7:00 PM 1900 HOURS
6:00 PM 1800 HOURS
5:00 PM 1700 HOURS
4:00 PM 1600 HOURS
3:00 PM 1500 HOURS
2:00 PM 1400 HOURS
1:00 PM 1300 HOURS
12:00 NOON 1200 HOURS
11:00 AM 1100 HOURS
10:00 AM 1000 HOURS
9:00 AM 0900 HOURS
8:00 AM 0800 HOURS
7:00 AM 0700 HOURS
6:00 AM 0600 HOURS
5:00 AM 0500 HOURS
4:00 AM 0400 HOURS
3:00 AM 0300 HOURS
2:00 AM 0200 HOURS
1:00 AM 0100 HOURS

# List Manager Appendix

The List Manager is a tool that displays a list of items in a screen format and provides the following functionality.

- browse through the list
- select items that need action
- take action against those items
- select other List Manager actions without leaving the option

Actions(s) are entered by typing the name(s) or mnemonics(s) at the "Select Action" prompt. Where applicable, multiple actions may be selected with one entry by separating them with a semicolon (;). For example, the single entry "AL;CI" would cause the software to advance through two separate actions (Appointment Lists and Check In).

You can also select an action and entry number by using an equals sign (=).

CI=1	will process entry 1 for check in
CI=3 4 5	will process entries 3, 4, 5 for check in
CI=1-3	will process entries 1, 2, 3 for check in

In addition to the various actions that may be available specific to the option you are working in, List Manager provides generic actions applicable to any List Manager screen. You may enter double question marks (??) at the "Select Action" prompt for a list of all actions available. On the following page is a list of generic List Manager actions with a brief description. The mnemonic for each action is shown in brackets [] following the action name. Entering the mnemonic is the quickest way to select an action. List Manager Appendix

Action	Description
Next Screen [+]	move to the next screen
Previous Screen [-]	move to the previous screen
Up a Line [UP]	move up one line
Down a Line [DN]	move down one line
Shift View to Right [>]	move the screen to the right if the screen width is more than 80 characters
Shift View to Left [<]	move the screen to the left if the screen width is more than 80 characters
First Screen [FS]	move to the first screen
Last Screen [LS]	move to the last screen
Go to Page [GO]	move to any selected page in the list
Re Display Screen (RD)	redisplay the current screen
Print Screen [PS]	prints the header and the portion of the list currently displayed
Print List [PL]	prints the list of entries currently displayed
Search List [SL]	finds selected text in list of entries
Auto Display(On/Off) [ADPL]	toggles the menu of actions to be displayed/not displayed automatically
Quit [QU]	exits the screen