

# Group Notes/ Encounter Collection User Manual



## July 2004

Department of Veterans Affairs Health Systems Design & Development Computerized Patient Record System Product

#### **Revision History**

	0 1 10 0001
First Draft	October 18, 2004
Name Sanitation	November 4, 2004

## **Table of Contents**

Introduction	2
Purpose of Group Notes	2
Scope of the Manual	2
Audience	2
User Section	
Group Notes Operation	
Visit Information	
Patient Selection	
Common Encounter Data Entry	
Common Note Title	
Common Encounter Entry	
Common Encounter Entry	
Individual Note Text Entry	
Individual Encounter Entry	
Group Signing	14
Repeat	
Glossary	
Index	

## Introduction

## **Purpose of Group Notes**

This program was designed to assist providers in documenting group therapy sessions and events such as immunization clinics. It allows the easy assembly of patient groups based on Clinics, Specialties, Wards, Teams, or Provider lists. It then allows the note author to specify parts of a note that apply to the entire group and parts that apply to individuals. It does the same with encounter data. After the note and encounter information is complete, it provides for a single signature for the entire group.

### Scope of the Manual

Tasks associated with Group Notes are: System setup, workstation setup, creation of notes for a group, and collection of encounter data. This manual provides information deemed necessary to carry out these functions.

From time to time improvements are made to the TIU package, including improvements to Group Notes. The latest information about TIU, as well as the latest version of this manual, is posted on the Text Integration Utilities (TIU) Web Page at:

This document is intended for use during development and testing of the Group Notes executable. When Group Notes is released this document will cease to exist as a living document and the information in it will be inserted into the appropriate VistA manuals. (However, the document will continue to be available on the above page—it will not be updated with post-release changes.)

Also on release, information about Group Notes will be available on the TIU page of the VDL (VistA Document Library) at <u>www.va.gov/vdl/Clinical.asp?appID=65</u>.

### Audience

Information in this manual is intended for end users. This usually means providers conducting group sessions and limited scope clinics such as for training or vacination.

## **User Section**

### **Group Notes Operation**

Group Notes is a companion to the CPRS (Computerized Patient Record System) Notes tab. If you are familiar with creating clinical notes in CPRS you will have little trouble with Group Notes.

Creating notes for a group of patients who have just participated in a group therapy session, education, or an immunization clinic follows these steps:

- 1. Set the visit location and the date/time for the encounter.
- 2. Select the patients involved, compiling them into a list.
- 3. Select a note title common for the group.
- 4. Enter note information common for the group.
- 5. Enter encounter data that is common for the group.
- 6. Select individual patients and enter encounter and note information unique to each individual.
- 7. Sign the notes.
- 8. Go back to the patient selection screen and repeat for additional groups.

If you are interrupted and exit the session before signing the notes, Group Notes will file notes individually unsigned and generate notifications that there are notes awaiting signature. Any work subsequent to exiting Group Notes must be accomplished in CPRS.

### **Visit Information**

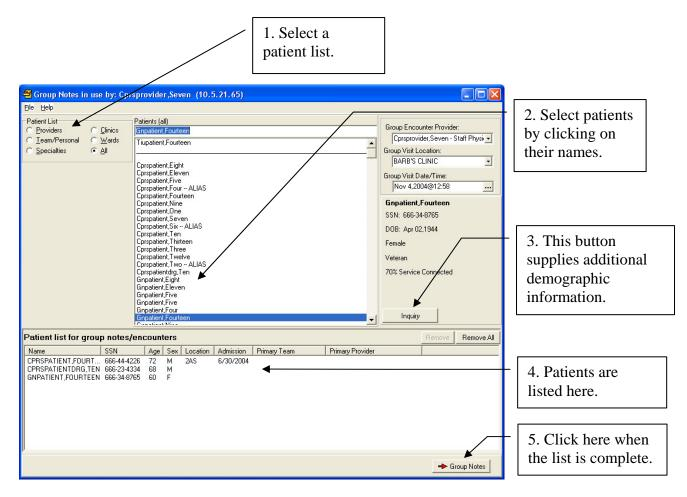
Information filled in or provided in the Group fields (upper right corner) is carried forward by the program into the encounter fields.

	- 1. Check that the provider is correct.
eroup Notes in use by: Cprsprovider,Seven (10.5.21.65)	
Patient List Patients (all) Group Encourier Provider: C Providers C Linics C Team/Personal C Wards Transfer Forvider: C Team/Personal	here.
C Ieam/Personal C Wards C Specialties C All	
Cprspatient.Eight Cprspatient.Five Cprspatient.Five Cprspatient.Four ~ ALIAS Cprspatient.Four ~	3. Check that the visit time is correct.
Corspatient.Seven     SSN: 566-343765       Corspatient.Seven     DOB: Apr 02,1944       Corspatient.Seven     DOB: Apr 02,1944       Corspatient.Ten     DOB: Apr 02,1944       Corspatient.Ten     Female       Corspatient.Twee     Veteran       Corspatient.Twee     Veteran       Corspatient.Twee     Veteran       Corspatient.Ten     70% Service Connected       Corspatient.Tive     Gonpatient.Eleven       Gonpatient.Five     Gonpatient.Five       Gonpatient.Five     Gonpatient.Five	
Gripatient Fourteen	
Patient list for group notes/encounters Remove A	
Name         SSN         Age         Sex         Location         Admission         Primary Team         Primary Provider           CPRSPATIENT.FDURT         666-44-4226         72         M         2AS         6/30/2004           CPRSPATIENTORG.TEN         666-34-8765         60         F         F	
-> Group Notes	

٦

### **Patient Selection**

As with CPRS, Group Notes opens with the patient selection screen. This screen is very similar to the CPRS patient selection screen with a number of fields and buttons added to facilitate group notes.



(P)

Note:

If the patients are being selected from a clinic appointment list, the date and time of the visit MUST match exactly the date and time of the appointment. If there is a mismatch, you will create a duplicate encounter.

An extra button is added below patient demographics that, when pressed, displays detailed patient demographic information. Finally there is a list box provided showing the patient list as you build it.

With the patient list there are two additional buttons: Remove and Remove All. These have the obvious function allowing you full edit control over the list. Once you are satisfied press the Group Notes button.

### **Common Encounter Data Entry**

(P

**Note:** Information common to the entire group must be entered before data for an individual patient.

Pressing the Group Notes button moves to the note-building dialog screen. To return to patient selection (to add or subtract patients) use the Patient Selection button.

Until you change it by selecting an individual patient, all actions will apply to the entire group.

Use this button to	7		Use this button to modify visit and provider information		
select a note title.	Croup Notes in use by: Cpr le <u>Action</u> Help				
	For All Patients New Note	Change Note Ne	ation: BARB'S CLINIC Date: 11/04/2 w Encounter Edit Encounter Sign Not nt shared by all patients		g Additional Signer
	CPRSPATIENTORG.TEN GNPATIENT.FOURTEEN				Use this button to enter group encounter information.
		Progress note: conte	nt for individual patient		
		<u>]</u>	🔶 Patient Selection	E Start New Grou	up Notes

### **Common Note Title**

Pressing the New Note button will allow you to select a note title. This will be the note title used for each member of the group:

Progress Note Properties			
Progress Note Title:	PTSD PTSD REACTION <adverse allergy="" reaction=""> REACTION/ALLERGY <adverse allergy="" reaction=""> REHAB <chaplain -="" drug="" rehab=""> REHAB <tom's blind="" note="" rehab=""> REHAB <tom's blind="" note="" rehab=""> REAL <nutrition -="" renal=""> REPORT <advanced consult="" directive="" report=""></advanced></nutrition></tom's></tom's></chaplain></adverse></adverse>	OK Cancel	
	Nov 4,2004@15:50 Cprsprovider,Seven - Staff Physician		

**Note:** If the provider requires a co-signer, the co-signer must be designated at the time of note title selection. The field for designating a cosigner appears only if the author of the note requires a cosigner. The requirement for cosigner is a product of the author's User Class and the set up of the document in TIU.

This is the "point of no return." Once you select a title, a note will be created for each member of the group. If you exit the program without signing, unsigned notes are created for each member of the group and notifications will appear in CPRS that a note awaiting signature is available for each of these patients.

**Warning:** Objects in boilerplate are problematic for group notes. The first patient on the list gets filled in and then the note text is given to each patient. So, do not use objects in the boilerplate of these notes titles that would be different for each patient.

F

#### **Common Note Text Entry**

If the note title selected contains boilerplate text, it will appear in the Common note content pane. You may edit the contents of this boilerplate and/or add additional text.

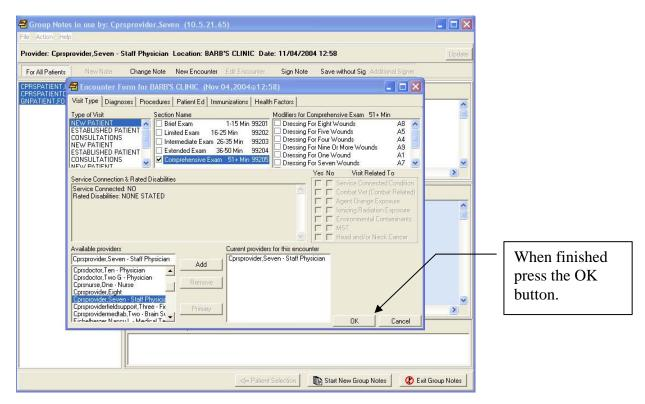
😤 Group Notes in use by: Cprsprovider, Seven (10.5.21.65)	
Elle Action Help	
Provider: Cprsprovider,Seven - Staff Physician Location: BARB'S CLINIC Date: 11/04/2004 12:58       Update         For All Patients       New Note       Change Note       New Encounter       Sign Note       Save without Sig       Additional Signer         CPRSPATIENT FOURTEEN GNPATIENT FOURTEEN       Common note content for group patients. The PTSD       Common note content for group patients. The PTSD         Pt shows symptoms of acute PTSD due to war r       Pater experiences. A group discussion was held       Image: Common Water PTSD	Add or modify common note text.
Additional note text for selected patient. Title: PTSD	When ready, press this button to continue on to common encounter data.
Encounter data for all patients	

Note:

For CACs and ADPACs: When setting up boiler plate that will be used in Group Notes be aware that inserted objects that import specific patient data will not work properly. Generally speaking, *do not put TIU objects in this boiler plate*. Exceptions to this rule are objects that are general in nature such as the current date.

### **Common Encounter Entry**

The Group Notes encounter form is customized for group entry. At this point in the program only tabs that would be common to all patients are displayed:



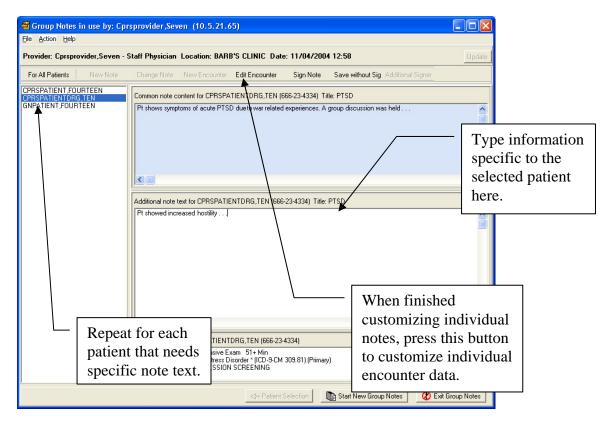
Fill out the encounter form the way you would normally perform this operation, then press the OK button.

Select an individual patient by clicking on the patient's name:

😤 Group Notes in use by: S	now,Charles R (10.5.21.65)	
<u>File Action H</u> elp		
General Information for All Pat	ients: Provider= Snow Charles R - Staff Physician Location= BARB'S CLINIC Date= 07	
For All Patients New Note	Change Note New Encounter Edit Encounter Sign Note Save without Sig Additional Signer	
AUSTIN,STEVE EICHELBERGER,OREO	Common note content for group patients. Title:PTSD	
OAK,GIANT	Pt shows symptoms of acute PTSD due to war related experiences. A group discussion was heald           Additional note text for selected patient. Title: PTSD	
	Encounter Data for all patients NEW PATIENT Comprehensive Exam 51+ Min Diagnoses: PTSD * (ICD-9-CM 309.81) (Primary) Patient E ducations: DEPRESSION SCREENING	Group encounter data appears in this pane.
	Patient Selection Start New Group Notes Start Group Notes	
	When finished with common data, select a single patient that you need to enter individual data for.	

### Individual Note Text Entry

When an individual patient is selected, the Additional note text pane becomes active.



### **Individual Encounter Entry**

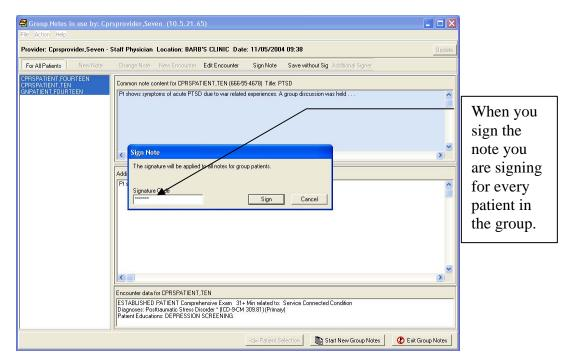
When and individual patient is selected the encounter form now shows all tabs.

😤 Group Notes in	se by: Cprsprovider,Seven (10.5.21.65)		
File Action Help			Encounter data
Provider: Cprsprovid	er,Seven - Staff Physician Location: BARB'S CLINIC Date: 11/05/2004 09:38	Updat	that applies
For All Patients	New Note Change Note New Encounter Edit Encounter Sign Note Save without Sig Admonal Signer		only to this
CPRSPATIENT, FOURT	😤 Encounter Form for BARB'S CLINIC (Nov 05,2004@09:38)		•
GNPATIENT,FOURTEE	Visit Type Diagnoses Procedures Vitals Immunizations Skin Tests Patient Ed Health Factors Exams GAF	^	single patient
	Type of Visit         Section Name         Modifiers for Comprehensive Exam         31+ Min           NEW PATIENT         Image: Section Name         Image: Section Name         A8         A8		may now be
	ESTABLISHED PATIENT  Limited Exam 6-10 Min 99212 Dressing For Five Wounds A5 CONSULTATIONS Intermediate Exam 11-19 Min 99213 Dressing For Four Wounds A4		entered.
	ESTABLISHED PATIENT Extended Exam 20-30 Min 99214 Dressing For Nine Ur More Wounds A9		
	INFW PATIENT Yes No Visit Related To	>	
	Service Connected 35%		
	ARTHRITIS, STREPTOCOCCIC (35% SC) PSYCHOSIS (30% SC)	~	
	🗖 🗖 Environmental Contaminants		If the patient is
	MST		in any of these
	Available providers Current providers for this encounter Current provider, Seven - Staff Physician (F		catigories, you
	Cprsproviderfieldsupport, Three - Fit A		must indicate if
	Cprsprovidermedtab,Two - Brain St Eichelberger,Nancy L - Medical Te		
	Frommeter,Randy	~	the group
	GongRuth Handru Mike R	>	session was
	ESTABLISHED PATIENT Comprehensive Exam 31+ Min		related.
	Diagnose: Posttraumatic Stress Disorder * (ICD-9CM 309.81) (Primary) Patient Educations: DEPRESSION SCREENING	Ļ	
	Patient Selection	t Group Notes	
😤 Group Notes in	use by: Cprsprovider,Seven (10.5.21.65)		
Eile Action Help			
Provider: Cprsprovi	ler, Seven - Staff Physician Location: BARB'S CLINIC Date: 11/05/2004 09:38	Update	
For All Patients	New Note Change Note New Encounter Edit Encounter Sign Note Save without Sig Additional Signer		
CPRSPATIENT, FOUR CPRSPATIENT, TEN	Common note content for CPRSPATIENT, LEN (666-55-4678) Title: PTSD		
GNPATIENT,FOURTE	N Pt shows symptoms of acute PTSD due to war related experiences. A group discussion was held	^	
		~	
e individua		>	
ounter data	A HEY WAS AN A CODECDATION TICK TO A CODECDATION TO A CODE A CODE TO A CODE A C		
	Pt showed increased hostility		When all
y appears			data has been
en that pati	ent		
elected.			entered press
			the sign note
			button.
		>	
	Encounter data for CPRSPATIENT, TEN		
	ESTABLISHED PATIENT Comprehensive Exam 31+ Min related to: Service Connected Condition Diagnoses: Posttraumatic Stress Disorder * (ICD-9-CM 309.81) (Primary)		
	Patient Educations: DEPRESSION SCREENING		
,	⊲⇒ Patient Selection   🌇 Start New Group Notes   🔮 Exit Gr	oup Notes	

### **Group Signing**

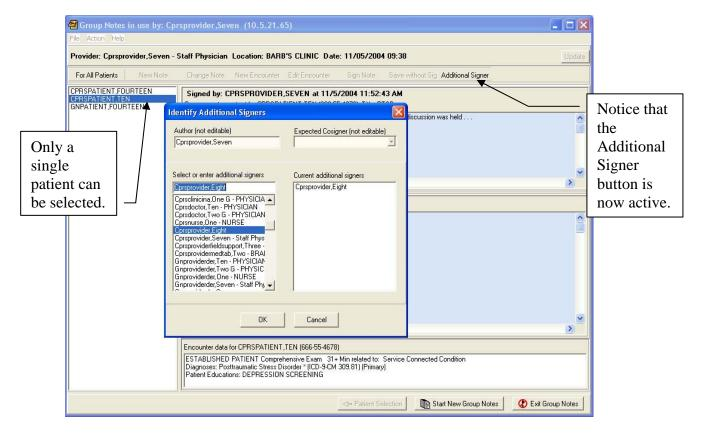
When the sign note button is pressed the program automatically selects For All Patients. If any encounter data is missing such as service connected status, the program will prompt you for it at this time.

When you sign the note, you are signing for every patient in the group:



If business rules specify that you need a cosigner, then notifications will appear in CPRS to the effect that the expected cosigner has notes ready to sign.

After the signature has been accepted, the Additional Signer button becomes active. If this button is pressed the following dialog appears:



### Repeat

To return to the patient selection dialog with a clean slate to enter another group, press the Start New Group Notes button. Otherwise press the Exit Group Notes button

🚭 Group Notes in use by: Cp	rsprovider,Seven (10.5.21.65)	
	Staff Physician Location: BARB'S CLINIC Date: 11/05/2004 09:38	When signed, this notice
For All Patients New Note CPRSPATIENT, FOURTEEN CPRSPATIENT, TEN GNPATIENT, FOURTEEN	Change Note         New Encounter         Edit Encounter         Sign Note         Seve within the Additional Signer           Signed by:         CPRSPROVIDER,SEVEN at 11/5/2004 11:52:43 AM         Common note content for CPRSPATIENT,TEN (666-55-4678) Title: PTSD         Pt shows symptoms of acute PTSD due to ware related experiences. A group discussion was held           It shows symptoms of acute PTSD due to ware related experiences. A group discussion was held         Common note text for CPRSPATIENT,TEN (666-55-4678) Title: PTSD           Additional note text for CPRSPATIENT,TEN (666-55-4678) Title: PTSD         Pts shows increased hostility	appears and you may not make any further changes.
	Encounter data for CPRSPATIENT, TEN (666-55-4678) ESTABLISHED PATIENT Comprehensive Exam 31 + Min related to: Service Connected Condition Diagnose: Posttaurantic Stress Disoder (10:0-9-CM 309.81) (Primary) Patient Educations: DEPRESSION SCREENING ->- Patient Selection Start New Group Notes 2 Exit G	Press this button to start over on a new group.

## Glossary

ADPAC	Automated Data Processing Application Coordinator. A VistA software expert who usually works for IRMS.
Boilerplate	A pre-defined TIU template that can be filled in for Titles, speeding up the text entry process. TIU exports several Titles with boilerplate text which can be modified to meet specific needs; sites can also create their own.
	For Group Notes a title with information that would be common for each member of the group works well. Any TIU objects used in boilerplate are filled in as if for the first patient, so avoid objects in Group Notes boilerplate.
CAC	Clinical Application Coordinator. A software specialist who usually works for one of the medical center services.
CPRS	Computerized Patient Record System. A front-end program that attempts to provide all VistA functionality in a Windows interface. Currently CPRS is being re-written to work in any windowing system that supports a web browser. This will allow users to access VistA from UNIX and Macintosh based systems. The target date for release of this advanced system is third quarter 2005.
IRMS	Information Resource Management Service.
TIU	Text Integration Utilities. An umbrella package with the purpose of combining all clinical note processing into a single entity. In CPRS, TIU is represented by the Notes tab.
VDL	VistA Document Library. A service of the Department of Veterans Affairs to provide documentation to all users. Anyone can access the VDL at web address: <u>www.va.gov/vdl/</u>

## Index

#### A

Additional Signer, 14 ADPAC, 8, 16 Audience, 2

#### B

boilerplate, 8 Boilerplate, 7, 16

#### С

CAC, 8, 16 Common Encounter Data, 6 Common Encounter Entry, 9 Common Note Text Entry, 8 Common Note Title, 7 **co-signer**, 7 CPRS, 16

#### E

encounter data, 2, 3, 6 Encounter Entry, 9, 12 encounter fields, 4 encounter form, 9 Exit Group Notes, 15

#### G

Group Signing, 13

#### Ι

Individual Encounter Entry, 12 Individual Note Text, 11 Individual Note Text Entry, 11 Introduction, 2 IRMS, 16 New Note, 7 Note Text, 8, 11 Note Title, 7

#### 0

Ν

objects, 8, 16 Operation, 3

#### P

patient list, 3 Patient Selection, 5 Purpose, 2

#### R

Repeat, 15 Revision History, ii

#### S

Scope of the Manual, 2 sign note, 13 Start New Group Notes, 15

#### Т

V

Text Entry, 8 Title, 7 TIU, 2, 16

VDL, 2, 16 Visit, 4

#### W

Web Page, 2