

# **INPATIENT MEDICATIONS**

# PHARMACIST'S USER MANUAL

Version 5.0 December 1997

(Revised January 2013)

Department of Veterans Affairs – Product Development

# **Revision History**

Each time this manual is updated, the Title Page lists the new revised date and this page describes the changes. If the Revised Pages column lists "All," replace the existing manual with the reissued manual. If the Revised Pages column lists individual entries (e.g., 25, 32), either update the existing manual with the Change Pages Document or print the entire new manual.

Date	Revised Pages	Patch Number	Description
01/2013	i	PSJ*5*260	Updated Revision History
	vii	PSJ*5*268	Updated Table of Contents
	<u>xi, xii</u>		Update Menu Trees
	<u>9</u>		Added DA & CK menu option to table
	<u>10, 21</u>		Corrected label for OCI
	<u>11, 63</u>		Added Check Drug Interaction to the Unit Dose & IV menus.
	<u>15, 15a, 16,</u> <u>17b, 27-28b</u> ,		Updated screens for Creatinine Clearance (CrCl) and Body Surface Area (BSA), when available, to the header area of Patient and
	<u>35, 36b, 37-38,</u>		Medication Profile displays
	<u>40, 45, 53, 59,</u> <u>62, 62b, 65,</u>		
	<u>73, 81-84, 96</u> ,		
	<u>98</u> , <u>103</u> , <u>113</u> ,		
	<u>120, 120b</u> ,		
	<u>122, 124a</u> ,		
	124d, 124i,		
	<u>136, 137, 149,</u> <u>153, 158-161,</u>		
	<u>175, 180, 187</u> ,		
	<u>190, 195,</u>		
	<u>196b</u> , <u>203</u> ,		
	<u>206</u> , <u>210</u>		
	<u>124f-124f2</u>		Added information regarding clinic orders
	<u>124f2,</u> <u>124k-124q</u>		Drug Allergy updates
	<u>124z-124bb</u>		Added new section for Check Drug Interaction
	224		Added Hidden Action DA & CK, and updated OCI
	225-238		Updated Glossary
	239-246		Updated Index
	<u> </u>		(G. Tucker, PM; S. Heiress, Tech Writer)
09/2012	i-vii, 12, 12a-	PSJ*5*267	Added No Allergy Assessment logic
	12b, 14, 14a-		
	14b,		
	17, 17a-17b,		
	25b-25d, 27, 28, 28a-28b,		
	29, 55, 64,		Updated Special Instructions/Other Print Info
	64a-64b, 66,		spence special modulations, other i fint mit
	66a-66b, 71,		(R. Singer, PM; B. Thomas, Tech Writer)
	71a-71b, 119,		
	119a-119b,		
	231		

Revised Pages	Patch Number	Description
		Updated Table of Contents         Added Order Checks/Interventions (OCI) to "Hidden         Actions" section         Defined OCI Indicator         Updated Schedule Type text         Updated text under Interventions Menu         Updated Pharmacy Interventions for Edit, Renew, and Finish         orders for Unit dose and IV         Added note to Drug-Drug Interactions         Added note to Drug-Allergy Interactions         Updated Allergy/ADR Example Order Checks         Added "Display Pharmacist Intervention" section         Defined Historical Overrides/Interventions         Updated Glossary
		Updated Index (R. Singer PM, C Bernier Tech Writer)
58	PSJ*5*235	Updated 'Note' section regarding Expected First Dose Scott PM, G. Werner Tech Writer)
i, 16	PSJ*5*243	Update Revision History
246		Update Index Revised the existing display in the <i>Non-Verified/Pending</i> <i>Orders</i> [PSJU VBW] option from a pure alphabetic listing of patient names, to a categorized listing by priority. Added "priority" to Index. (N. Goyal, PM; E. Phelps/John Owczarzak, Tech Writers)
i v-vii 9 15-15b 17 19 20 21 27-28 30 31 32 33 34 35-36b 37 40	PSJ*5*181	Updated Revision History Updated Table of Contents New: Intervention Menu New: Example: Ward Group Sort option ^OTHER for Patient and Example: Ward Group Sort option ^OTHER for Order Updated: Example: Patient Information Screen Update: "Select DRUG" Note was updated Updated: Example: Dispense Drug with Possible Dosages and Example: Dispense Drug with Local Possible Dosages Updated: Example: New Order Entry Updated: Example: New Order Entry Updated: Example: New Intervention Updated: Example: Delete an Intervention Updated: Example: Delete an Intervention Updated: Example: View an Intervention Updated: Example: Print an Intervention New: Discontinued Codes and Example of Inpatient Order Entry New: Example: Patient Information Updated: 4.1.5.1 Discontinue
	Pagesi, v-vii,10,21252942a, 49, 56,56a, 75, 89,99, 106-106b124c124f-124g124k-124l124x124y-124z224, 228,232, 233, 234239-24458i, 16246iv-vii915-15b1719202127-28303132333435-36b37	Pages         Number           i, v-vii, 10,         PSJ*5*254           10,         PSJ*5*254           10,         PSJ*5*254           21 25 29         +           42a, 49, 56, 56a, 75, 89, 99, 106-106b         +           124c         +           124r.124g         +           124k-124g         +           124y-124z         +           224, 228,         232, 233, 234           239-244         -           58         PSJ*5*235           i, 16         PSJ*5*243           246         -           i         PSJ           15-15b         -           17         -           9         -           15-15b         -           17         -           9         -           15-15b         -           17         -           9         -           15-15b         -           17         -           20         -           21         -           27-28         -           30         -           31         - <tr tr="">     &lt;</tr>

Date	Revised Pages	Patch Number	Description
	41		Updated: Example: Discontinue an Order (continued)
	46		Updated: Example: Verify an Order (continued)
	61-62b		Updated: 4.1.8 Inpatient Profile, Discontinued Codes, &
			example
	65		Updated: Example: Patient Information
	66		Updated: Example: Patient Record
	67		Updated: Example: Patient Information
	73-74		Updated: Example: New Order Entry
	76		Updated: Example: New Intervention
	77		Updated: Example: Edit an Intervention
	78		Updated: Example: Delete an Intervention
	79		Updated: Example: View an Intervention
	80		Updated: Example: Print an Intervention
	81		Updated: 4.2.3.5 View Profile
	83		Updated: Example: Patient Information
	98		Updated: 4.1.5.4 Hold
	118		Updated text
	120-120b		Updated: 4.2.7. Inpatient Profile, Discontinued Codes, &
			example
	122		Updated: Example: Inpatient Profile
	123-124v		Updated: 4.3. Order Checks
	125		Added Note
	136		Updated: Example: Extra Units Dispensed Report
	137		Updated: Example: Reporting Medication Returns
	153		Updated: Example: Patient Profile
	190		Updated: Example: Extended Patient Profile Report
	192a-192b		Updated: 8.1.5. Patients on Specific Drug(s)
	194-195		Updated: Example: IV Individual Labels
	196-196d		New: Example: IV Individual Labels (Print New Labels)
	219-220		New: 10. CPRS Order Checks – How They Work
	221-222		New: 11. Error Messages
	223-238		Updated: Glossary page numbering
	239-246		Updated: Index & page numbering
			(C. Flegel, developer; S. Heiress, Tech Writer)
9/2010	i-ii, 174	PSJ*5*232	Deleted paragraph referring to Start/Stop date prompts of
			Action Profile #1 option as this is not how the option works.
			(A. Scott, PM; G. Werner, Tech Writer)
06/2010	i-v,	PSJ*5*113	Added new Order Validation Requirements.
	33-34,		Removed Duplicate Order Check Enhancement functionality,
	25a-25d,		(removed in a prior patch).
	124a-124b,		
	124e-124f,		(R. Singer, DM, B. Thomas, Tech Writer)
	239-241		

Date	Revised Pages	Patch Number	Description	
02/2010	i-ii, iv-v, 192a-b, 214a- b, 239-241	PSJ*5*214	<ul> <li>Updated Table of Contents to include new sections. Added new sections 8.1.5 and 8.2.4 to reference <i>Patients on Specific Drug(s)</i> option that is now commonly used by pharmacists who may have been assigned this option directly and not as part of the Supervisor's Menu. Added <i>Patients on Specific Drug(s)</i> option to the Index.</li> <li>(C. Willette, DM; R. Silverman/D. Dertien, Tech Writer)</li> </ul>	
12/2009	56, 56a, 56b iii	PSJ*5*222	Added description of warning displayed when finishing a Complex Unit Dose Order with overlapping admin times. Corrected page numbers in Table of Contents. (E. Wright, PM; R. Sutton, Tech Writer)	
07/2009	43	PSJ*5*215	<ul><li>When Dispense Drug is edited for an active Unit Dose, an entry is added to the activity log.</li><li>(G. Tucker, PM; S. B. Scudder, Tech Writer)</li></ul>	
02/2009	226	PSJ*5*196	Update to IV Duration (A. Scott, PM; G. Werner, Tech Writer)	
0829 /2008	iii, 20-27, 54, 68-76, 94-95, 104-106, 236, 240-241	PSJ*5*134	Inpatient Medication Route changes added, plus details on IV type changes for infusion orders from CPRS, pending renewal functions, and expected first dose changes. (S. Templeton, PM; G. O'Connor, Tech Writer)	
10/2007	iii, 124 a-d 5, 17-18, 27- 28, 30-34, 37-38, 65-68, 76-80, 83-84, 119- 120, 123- 124, 149- 150, 195- 196, 209-210	PSJ*5*175 PSJ*5*160	<ul> <li>Modified outpatient header text for display of duplicate orders.</li> <li>Added new functionality to Duplicate Drug and Duplicate</li> <li>Class Order Check definitions.</li> <li>Modifications for remote allergies, to ensure all allergies are included when doing order checks using VA Drug Class;</li> <li>Analgesic order checks match against specific class only;</li> <li>check for remote data interoperability performed when entering patient's chart; and list of remote allergies added to Patient Information screen.</li> <li>(R. Singer, PM; E. Phelps/C. Varney, Tech Writer)</li> </ul>	
07/2007	155a-155b, 162a-162b, 168a-168b	PSJ*5*145	On 24-Hour, 7-Day, and 14-Day MAR Reports, added prompt to include Clinic Orders when printing by Ward or Ward Group. Also added prompt to include Ward Orders when printing by Clinic or Clinic Group. (R. Singer, PM; E. Phelps, Tech. Writer)	
05/2007	25	PSJ*5*120	Modified Inpatient Medications V. 5.0 to consider the duration the same way as all other stop date parameters, rather than as an override. (R. Singer, PM, E. Phelps, Tech. Writer)	

Date	Revised Pages	Patch Number	Description
12/2005	1, 124-124b	PSJ*5*146	<ul> <li>Remote Data Interoperability (RDI) Project:</li> <li>Removed document revision dates in Section 1. Introduction.</li> <li>Updated Section 4.3. Order Checks to include new</li> <li>functionality for checking allergies, drug reactions, and</li> <li>interactions.</li> <li>(E. Williamson, PM; M. Newman, Tech. Writer)</li> </ul>
03/2005	iv-vii, 114-116, 223,	PSJ*5*112	Updated TOC to correct Index page number. (p. iv) In Unit Dose Menu Tree, changed Clinic Stop Dates to Clinic Definition. (p. v)
	236-241		In Section 1., Introduction, updated revision dates and added reference to Release Notes. (p. 1) In Sections 4.2.5.1., 4.2.5.3., and 4.2.5.3., added a sentence that refers to the IMO parameter NUMBER OF DAYS UNTIL STOP from the CLINIC DEFINITION file. (p.114- 116) Updated Glossary; added definition for CLINIC DEFINITION File. (p. 223) Updated Index; added CLINIC DEFINITION file and Inpatient Medication Orders for Outpatients page number references; reflowed all following Index pages. (p. 236-241) (S. Templeton, PM, R. Singer, PM, M. Newman, Tech. Writer)
01/2005	All	PSJ*5*111	Reissued entire document to include updates for Inpatient Medication Orders for Outpatients and Non-Standard Schedules. (S. Templeton, PM, R. Singer, PM, M. Newman, Tech. Writer)

(This page included for two-sided copying.)

# **Table of Contents**

1.	Introduction		1
2.	Orientation		
3.	List Manager		5
	3.1. Using List Manager		7
4.	Order Options		
	4.1. Unit Dose Medications Op	tion	
	4.1.2. Non-Verified/Pending	Orders	
	4.1.3. Inpatient Order Entry.		
	4.1.4. Patient Actions		
	4.1.5. Order Actions		
	4.1.6. Discontinue All of a Pa	atient's Orders	
	4.1.7. Hold All of a Patient's	Orders	
	4.1.8. Inpatient Profile		61
	4.2. IV Menu Option		
	4.2.1. Order Entry (IV)		
	4.2.2. Inpatient Order Entry.		
	4.2.3. Patient Actions		66b
	4.2.4. Order Actions		
	4.2.5. IV Types		
	4.2.6. Profile (IV)		
	4.2.7. Inpatient Profile		120a
	4.3. Order Checks		
	4.3.1. Clinic Orders		124f
	4.3.2. Inpatient Duplicate The	erapy	124h
	4.3.3. Discontinuing Duplica	te Inpatient Orders	124i
	4.3.4. Allergy/ADR Example	Order Checks	124k
	4.3.5. Sample Drug/Drug Inte	eractions	124q
	4.3.6. Sample Therapeutic On	rder Check Displays	124u
	4.3.7. Display of Provider Ov	verrides and Pharmacist Interventions.	124x
	4.4. Check Drug Interactions		124z

5.	Maintenance Options	
	5.1. Unit Dose	
	5.1.1. Edit Inpatient User Parameters	
	5.1.2. Edit Patient's Default Stop Date	
	5.2. IV	
	5.2.1. Change Report/Label Devices (IV)	
	5.2.2. Change to Another IV Room (IV)	
6.	PIck List Menu	129
	6.1. PIck List	
	6.2. ENter Units Dispensed	
	6.3. EXtra Units Dispensed	
	6.4. Report Returns	
	6.5. Reprint Pick List	
	6.6. Send Pick List To ATC	
	6.7. Update Pick List	
7.	Production Options	
	7.1. Ward List (IV)	
	7.2. Update Daily Ward List (IV)	
	7.3. Manufacturing List (IV)	146
	7.4. RETurns and Destroyed Entry (IV)	
	7.5. Barcode ID – Return and Destroy (IV)	
8.	Output Options	
	8.1. Unit Dose	
	8.1.1. PAtient Profile (Unit Dose)	
	8.1.2. Reports Menu	
	8.1.3. Align Labels (Unit Dose)	
	8.1.4. Label Print/Reprint	
	8.1.5. Patients on Specific Drug(s)	192a
	8.2. IV	
	8.2.1. Label Menu (IV)	193
	8.2.2. REPorts (IV)	
	8.2.3. SUSpense Functions (IV)	

9.	Inquiries Option	. 215
	9.1. Unit Dose	. 215
	9.1.1. INQuiries Menu	. 215
	9.1.2. Dispense Drug Look-Up	. 215
	9.2. IV	. 217
	9.2.1. Drug Inquiry (IV)	. 217
10.	CPRS Order Checks – How They Work	. 219
	10.1. Order Check Data Caching	. 219
11.	Error Messages	. 221
	11.1. Error Information	. 222
12.	Glossary	. 223
13.	Index	. 239

(This page included for two-sided copying.)

Since the documentation is arranged in a topic oriented format and the screen options are not, a menu tree is provided below for the newer users who may need help finding the explanations to the options.

#### **Unit Dose Menu Tree Topic-Oriented Section**

	Align Labels (Unit Dose)
	Clinic Definition
	Discontinue All of a Patient's Orders
EUP	Edit Inpatient User Parameters
ESD	Edit Patient's Default Stop Date
	Hold All of a Patient's Orders
IOE	Inpatient Order Entry
IPF	Inpatient Profile
	Check Drug Interaction
	INQuiries Menu
	Dispense Drug Look-Up
	Standard Schedules
	Label Print/Reprint
	Non-Verified/Pending Orders
	Order Entry
	PAtient Profile (Unit Dose)
	PIck List Menu
	ENter Units Dispensed
	EXtra Units Dispensed
	PIck List
	Report Returns
	Reprint Pick List
	Send Pick List to ATC
	Update Pick List
	Reports Menu
	7 Day MAR
	14 Day MAR
	24 Hour MAR
	Action Profile #1
	Action Profile #2
	AUthorized Absence/Discharge Summary
	Extra Units Dispensed Report
	Free Text Dosage Report
	INpatient Stop Order Notices
	Medications Due Worksheet
	Patient Profile (Extended)

**Output Options** Maintenance Options **Order Options** Maintenance Options Maintenance Options **Order Options Order Options Order Options Order Options Inquiries Options Inquiries Options Output Options Order Options Order Options Output Options** Pick List Menu **Output Options Output Options** 

Output Options Output Options Output Options Output Options

#### IV Menu Tree Topic Oriented Section

CRL Change Report/Label Devices (IV) CIR Change to Another IV Room (IV) Drug Inquiry (IV) IOE Inpatient Order Entry IPF **Inpatient Profile Check Drug Interaction** Barcode ID – Return and Destroy (IV) Label Menu (IV) ... Align Labels (IV) Individual Labels (IV) Scheduled Labels (IV) Reprint Scheduled Labels (IV) Test Control Codes (IV) Manufacturing List (IV) Order Entry (IV) Profile (IV) REPorts (IV) ... Active Order List (IV) Inpatient Stop Order Notices IV Drug Formulary Report (IV) Patient Profile Report (IV) Renewal List (IV) **RETurns and Destroyed Entry (IV)** SUSpense Functions (IV)... Delete Labels From Suspense (IV) Individual Order Suspension (IV) Labels from Suspense (IV) Manufacturing Record for Suspense (IV) Reprint Labels from Suspense (IV) Suspense List (IV) Update Daily Ward List (IV) Ward List (IV)

Maintenance Options Maintenance Options **Inquiries** Options **Order Options Order Options Order Options Production Options Output Options Output Options Output Options Output Options Output Options Output Options Production Options Order Options Order Options Output Options Output Options Output Options Output Options Output Options Output Options Production Options Output Options Production Options Production Options** 

## 1. Introduction

The Inpatient Medications package provides a method of management, dispensing, and administration of inpatient drugs within the hospital. Inpatient Medications combines clinical and patient information that allows each medical center to enter orders for patients, dispense medications by means of Pick Lists, print labels, create Medication Administration Records (MARs), and create Management Reports. Inpatient Medications also interacts with the Computerized Patient Record System (CPRS) and the Bar Code Medication Administration (BCMA) packages to provide more comprehensive patient care.

This user manual is written for the Pharmacy Staff, the Automated Data Processing Application Coordinator (ADPAC), and other healthcare staff for managing, dispensing, and administering medications to the patients within the hospital. The main text of the manual outlines patients' ordering options for new and existing orders, editing options, output options, and inquiry options. It also outlines options available under the Pick List actions.

The Inpatient Medications documentation is comprised of several manuals. These manuals are written as modular components and can be distributed independently and are listed below.

Nurse's User Manual V. 5.0 Pharmacist's User Manual V. 5.0 Supervisor's User Manual V. 5.0 Technical Manual/Security Guide V. 5.0 Pharmacy Ordering Enhancements (POE) Phase 2 Release Notes V. 1.0 Pharmacy Ordering Enhancements (POE) Phase 2 Installation Guide V. 1.0 (This page included for two-sided copying.)

# 2. Orientation

Within this documentation, several notations need to be outlined.

- Menu options will be italicized. Example: *Inpatient Order Entry* indicates a menu option.
- Screen prompts will be denoted with quotation marks around them. **Example:** "Select DRUG:" indicates a screen prompt.
- Responses in bold face indicate what the user is to type in. Example: Printing a MAR report by group (G), by ward (W), clinic (C), or patient (P).
- Text centered between epresents a keyboard key that needs to be pressed in order for the system to capture a user response or move the cursor to another field. **<Enter>** indicates that the Enter key (or Return key on some keyboards) must be pressed. **<Tab>** indicates that the Tab key must be pressed.

**Example:** Press **<Tab>** to move the cursor to the next field. Press **<Enter>** to select the default.

• Text depicted with a black background, displayed in a screen capture, designates reverse video or blinking text on the screen.

#### **Example:**

(9) Admin Times: 01-09-15-20
\*(10) Provider: PSJPROVIDER, ONE

- Note: Indicates especially important or helpful information.
- United with a particular security key. The user must hold the particular security key to be able to perform the menu option.

**Example:** All options under the *PIck List Menu* option are locked with the PSJU PL key.

• Some of the menu options have several letters that are capitalized. By entering in the letters and pressing **<Enter>**, the user can go directly to that menu option (the letters do not have to be entered as capital letters).

**Example:** From the *Unit Dose Medications* option: the user can enter **INQ** and proceed directly into the *INQuiries Menu* option.

- ?, ??, ??? One, two, or three question marks can be entered at any of the prompts for on-line help. One question mark elicits a brief statement of what information is appropriate for the prompt. Two question marks provide more help, plus the hidden actions and three question marks will provide more detailed help, including a list of possible answers, if appropriate.
- ^ Caret (arrow or a circumflex) and pressing **<Enter>** can be used to exit the current option.

## 3. List Manager

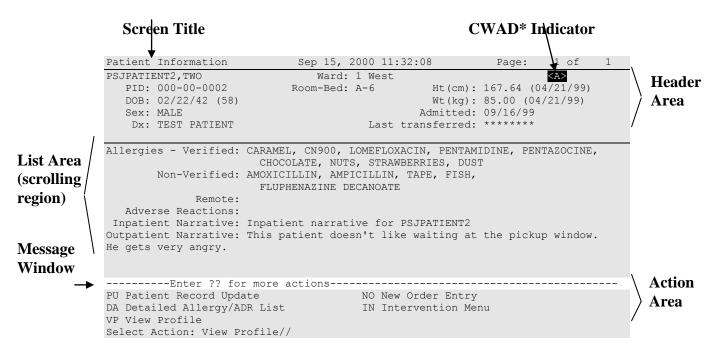
The new screen, which was designed using List Manager, has dramatically changed from the previous release.

This new screen will give the user:

- More pertinent information
- Easier accessibility to vital reports and areas of a patient's chart the user may wish to see.

Please take the time to read over the explanation of the screen and the actions that can now be executed at the touch of a button. This type of preparation before using List Manager is effective in saving time and effort.

## **Inpatient List Manager**



\* Crises, Warnings, Allergies, and Directives (CWAD)

**Screen Title:** The screen title changes according to what type of information List Manager is displaying (e.g., Patient Information, Non-Verified Order, Inpatient Order Entry, etc).

**CWAD Indicator:** This indicator will display when the crises, warnings, allergies, and directives information has been entered for the patient. (This information is entered via the Text Integration Utilities (TIU) package.) When the patient has Allergy/Adverse Drug Reaction (ADR) data defined, an "<A>" is displayed to the right of the ward location to alert the user of the existence of this information.

**Note:** This data may be displayed using the Detailed Allergy/ADR List action). Crises, warnings, and directives are displayed respectively, "<C>","<W>","<D>". This data may be displayed using the CWAD hidden action). Any combination of the four indicators can display.

**Header Area:** The header area is a "fixed" (non-scrollable) area that displays the patient's demographic information. This also includes information about the patient's current admission. The status and type of order are displayed in the top left corner of the heading, and will include the priority (if defined) for pending orders.

**List Area:** (scrolling region): This is the section that will scroll (like the previous version) and display the information that an action can be taken on. The Allergies/Reactions line includes non-verified and verified Allergy/ADR information as defined in the Allergy package. The allergy data is sorted by type (DRUG, OTHER, FOOD). If no data is found for a category, the heading for that category is not displayed. The Inpatient and Outpatient Narrative lines may be used by the inpatient pharmacy staff to display information specific to the current admission for the patient.

**Message Window:** This section displays a plus sign (+), if the list is longer than one screen, and informational text (e.g., Enter ?? for more actions). If the plus sign is entered at the action prompt, List Manager will "jump" forward to the next screen. The plus sign is only a valid action if it is displayed in the message window.

Action Area: The list of valid actions available to the user display in this area of the screen. If a double question mark (??) is entered at the "Select Action:" prompt, a "hidden" list of additional actions that are available will be displayed.

### 3.1. Using List Manager

List Manager is a tool designed so that a list of items can be presented to the user for an action.

For Inpatient Pharmacy, the List Manager gives the user the following:

- Capability to browse through a list of orders
- Capability to take action(s) against those items
- Capability to print MARs, labels, and profiles from within the *Inpatient Order Entry* option.
- Capability to select a different option than the one being displayed.

### 3.2. Hidden Actions

A double question mark (??) can be entered at the "Select Action:" prompt for a list of all actions available. Typing the name(s) or synonym(s) at the "Select Action:" prompt enters the actions.

The following is a list of generic List Manager actions with a brief description. The synonym for each action is shown, followed by the action name and description.

<u>Synonym</u>	Action	<b>Description</b>
+	Next Screen	Move to the next screen
-	Previous Screen	Move to the previous screen
UP	Up a Line	Move up one line
DN	Down a line	Move down one line
FS	First Screen	Move to the first screen
LS	Last Screen	Move to the last screen
GO	Go to Page	Move to any selected page in the list
RD	Re Display Screen	Redisplay the current screen
PS	Print Screen	Prints the header and the portion of the list currently displayed
РТ	Print List	Prints the list of entries currently displayed
SL	Search List	Finds selected text in list of entries
Q	Quit	Exits the screen
ADPL	Auto Display (On/Off)	Toggles the menu of actions to be displayed/not displayed automatically

<u>Synonym</u>	<u>Action</u>	<b>Description</b>

<u>Synonym</u>	<u>Action</u>	<b>Description</b>
>	Shift View to Right	Shifts the view on the screen to the right
<	Shift View to Left	Shifts the view on the screen to the left

The following is a list of Inpatient Medications specific hidden actions with a brief description. The synonym for each action is shown followed by the action name and description.

<u>Synonym</u>	Action	<b>Description</b>
MAR	MAR Menu	Displays the MAR Menu
24	24 Hour MAR	Shows the 24 Hour MAR
7	7 Day MAR	Shows the 7 Day MAR
14	14 Day MAR	Shows the 14 Day MAR
MD	Medications Due Worksheet	Shows the Worksheet
LBL	Label Print/Reprint	Displays the Label Print/Reprint Menu
ALUD	Align Labels (Unit Dose)	Aligns the MAR label stock on a printer
LPUD	Label Print/Reprint	Allows print or reprint of a MAR label
ALIV	Align Labels (IV)	Aligns the IV bag label stock on a printer
ILIV	Individual Labels (IV)	Allows print or reprint of an IV bag label
SLIV	Scheduled Labels (IV)	Allows print of the scheduled IV bag label
RSIV	Reprint Scheduled Labels (IV)	Allows reprint of scheduled IV bag labels
OTH	Other Pharmacy Options	Displays more pharmacy options
PIC	Pick List Menu	Displays the Pick List Menu
EN	Enter Units Dispensed	Allows entry of the units actually dispensed
		for a Unit Dose order
EX	Extra Units Dispensed	Allows entry of extra units dispensed for a Unit Dose order
PL	Pick List	Creates the Pick List report
RRS	Report Returns	Allows the entry of units returned for a Unit
KK5	Report Returns	Dose order
RPL	Reprint Pick List	Allows reprint of a pick list
SND	Send Pick list to ATC	Allows a pick list to be sent to the ATC
SIL		(Automated Tablet Counter)
UP	Update Pick List	Allows an update to a pick list
RET	Returns/Destroyed Menu	Displays the Returns/Destroyed options
RR	Report Returns (UD)	Allows entry of units returned for a Unit
RD	Returns/Destroyed Entry (IV)	Dose order Allows entry of units returned or destroyed
		for an order

<u>Synonym</u> IN	Action Intervention Menu	Description Displays, allows actions to be taken on orders where interventions are required or
		suggested.
PRO	Patient Profiles	Displays the Patient Profile Menu
IP	Inpatient Medications Profile	Generates an Inpatient Profile for a patient
IV	<b>IV Medications Profile</b>	Generates an IV Profile for a patient
UD	Unit Dose Medications Profile	Generates a Unit Dose Profile for a patient
OP	<b>Outpatient Prescriptions</b>	Generates an Outpatient Profile for a patient
AP1	Action Profile #1	Generates an Action Profile #1
AP2	Action Profile #2	Generates an Action Profile #2
EX	Patient Profile (Extended)	Generates an Extended Patient Profile
CWAD	CWAD Information	Displays the crises, warnings, allergies, and directives information on a patient
DA	Display Drug Allergies	displays signs/symptoms of an allergy associated to a med order
СК	Check Interaction	Allows a user to perform order checks against the patient's active medication profile with or without a prospective drug.

The Intervention menu hidden action is available to the Medication Profile and Detailed Order List Manager screens when utilizing the following options:

- Inpatient Order Entry [PSJ OE]
- Non-Verified/Pending Orders [PSJU VBW]
- Order Entry [PSJU NE]
- Order Entry (IV) [PSJI ORDER]

The following actions are available while in the Unit Dose Order Entry Profile.

<u>Synonym</u>	Action	<b>Description</b>
DC	Speed Discontinue	Speed discontinue one or more orders
		(This is also available in the Inpatient
		Order Entry and Order Entry (IV) options.)
RN	Speed Renew	Speed renewal of one or more orders
SF	Speed Finish	Speed finish one or more orders
SV	Speed Verify	Speed verify one or more orders

The following actions are available while viewing an order.

<u>Synonym</u>	Action	<b>Description</b>
CO	Copy an order	Allows the user to copy an active,
		discontinued, or expired Unit Dose order
DIN	Drug Restriction/Guideline	Displays the Drug Restriction/Guideline
	Information	Information for both the Orderable Item and
		Dispense Drug
Ι	Mark Incomplete	Allows the user to mark a Non-Verified
		Pending order incomplete

<u>Synonym</u>	Action	<b>Description</b>
JP	Jump to a Patient	Allows the user to begin processing another patient
Ν	Mark Not to be Given	Allows the user to mark a discontinued or expired order as not to be given
OCI	Overrides/Interventions	Indicates there are associated CPRS Overrides and/or Pharmacist Interventions. When the OCI indicator displays on the Order Detail screen, the user can type "OCI" to display associated CPRS Provider Overrides and/or Pharmacist Interventions.

### 4. Order Options

### 4.1. Unit Dose Medications Option

The *Unit Dose Medications* option is used to access the order entry, patient profiles, and various reports, and is the main starting point for the Unit Dose system.

#### **Example: Unit Dose Menu**

```
Select Unit Dose Medications Option: ?
         Align Labels (Unit Dose)
         Discontinue All of a Patient's Orders
  EIIP
         Edit Inpatient User Parameters
  ESD Edit Patient's Default Stop Date
         Hold All of a Patient's Orders
  IOE
         Inpatient Order Entry
  IPF Inpatient Profile
         Check Drug Interaction
         INQuiries Menu ...
          Label Print/Reprint
         Non-Verified/Pending Orders
         Order Entry
         PAtient Profile (Unit Dose)
         PIck List Menu ...
         Reports Menu ...
         Supervisor's Menu ...
```

Within the Inpatient Medications package there are three different paths the pharmacist can take to enter a new Unit Dose order or take action on an existing order. They are (1) *Order Entry*, (2) *Non-Verified/Pending Orders*, and (3) *Inpatient Order Entry*. Each of these paths differs by the prompts that are presented. Once the pharmacist has reached the point of entering a new order or selecting an existing order, the process becomes the same for each path.

When the selected order type (non-verified or pending) does not exist (for that patient) while the user is in the *Non-Verified/Pending Orders* option, the user can not enter a new order or take action on an existing order for that patient.

Patient locks and order locks are incorporated within the Inpatient Medications package. When a user (User 1) selects a patient through any of the three paths, *Order Entry*, *Non-Verified/Pending Orders*, or *Inpatient Order Entry*, and this patient has already been selected by another user (User 2), the user (User 1) will see a message that another user (User 2) is processing orders for this patient. This will be a lock at the patient level within the Pharmacy packages. When the other user (User 2) is entering a new order for the patient, the user (User 1) will not be able to access the patient due to a patient lock within the VistA packages. A lock at the order level is issued when an order is selected through Inpatient Medications for any action other than new order entry. Any users attempting to access this patient's order will receive a message that another user is working on this order. This order level lock is within the VistA packages.

The three different paths for entering a new order or taking an action on an existing order are summarized in the following sections.

### 4.1.1. Order Entry [PSJU NE]

The *Order Entry* option allows the pharmacist to create, edit, renew, hold, and discontinue Unit Dose orders while remaining in the Unit Dose Medications module.

This option functions almost identically to the *Inpatient Order Entry* option, but does not include IV orders on the profile and only Unit Dose orders may be entered or processed.

After selecting the *Order Entry* option from the *Unit Dose Medications* option, the pharmacist will be prompted to select the patient. At the "Select PATIENT:" prompt, the user can enter the patient's name or enter the first letter of the patient's last name and the last four digits of the patient's social security number (e.g., P0001).

Before the Patient Information screen displays, if the patient selected has no allergy assessment on file, the following prompt displays to the pharmacist/user:

"NO ALLERGY ASSESSMENT exists for this patient! Would you like to enter one now?"

- If the pharmacist/user enters 'YES,' he/she is prompted to enter the allergy information.
- If the pharmacist/user enters 'NO,' a pharmacist intervention is created, with a type of 'NO ALLERGY ASSESSMENT.' The pharmacist/user is then prompted for Provider and Recommendation information.

**Note:** If the selected patient is Sensitive, Discharged, both Sensitive and Discharged, or Deceased, there are minor variations in the Order Entry process and in the prompts that display to the pharmacist/user.

#### Example: Pharmacist Answers 'Yes' and Enters Allergy Information

Select PATIENT: PSJPATIENT1, ONE
NO ALLERGY ASSESSMENT exists for this patient!
Would you like to enter one now? No// YES (Yes)
Does this patient have any known allergies or adverse reactions? : Yes
 This patient has no allergy/adverse reaction data.
Enter Causative Agent: LATEX
Checking existing PATIENT ALLERGIES (#120.8) file for matches...
Now checking GMR ALLERGIES (#120.82) file for matches...
Now checking the National Drug File - Generic Names (#50.6)
Now checking the National Drug File - Trade Names (#50.67)

```
Now checking the INGREDIENTS (#50.416) file for matches...
...OK? Yes// Y (Yes)
LATEX OK? Yes// (Yes)
```

#### Example: Pharmacist Answers 'No' and Intervention is Created

```
Select PATIENT: PSJPATIENT1, ONE

NO ALLERGY ASSESSMENT exists for this patient!

Would you like to enter one now? No// N (No)

Now creating Pharmacy Intervention

PROVIDER:

Select one of the following:

1 UNABLE TO ASSESS

2 OTHER

RECOMMENDATION: ^

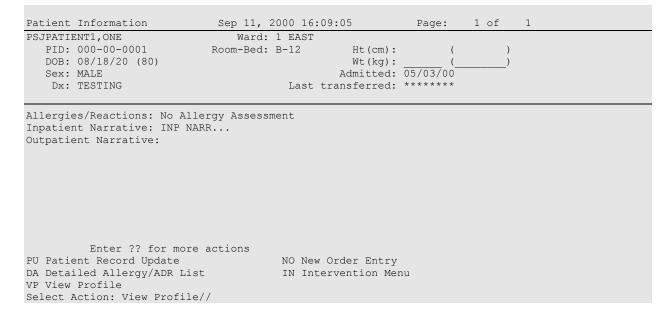
See 'Pharmacy Intervention Menu' if you want to delete this

intervention or for more options.

Press Return to continue...
```

#### The Patient Information Screen is displayed:

#### **Example: Patient Information Screen**



The pharmacist can now enter a Patient Action at the "Select Action: View Profile//" prompt in the Action Area of the screen.

(This page included for two-sided copying.)

### 4.1.2. Non-Verified/Pending Orders [PSJU VBW]

The *Non-Verified/Pending Orders* option allows easy identification and processing of non-verified and/or pending orders. This option will also show pending and pending renewal orders, which are orders from CPRS that have not been finished by Pharmacy Service. Unit Dose and IV orders are displayed using this option.

The first prompt is "Display an Order Summary? NO//." A **YES** answer will allow the pharmacist to view an Order Summary of Pending/Non-Verified Order Totals by Ward Group, Clinic Group, and Clinic. The Pending IV, Pending Unit Dose, Non-Verified IV, and Non-Verified Unit Dose totals are then listed by Ward Group, Clinic Group, and Clinic. The pharmacist can then specify whether to display Non-Verified Orders, Pending Orders, or both.

A ward group indicates inpatient nursing units (wards) that have been defined as a group within Inpatient Medications to facilitate processing of orders. A clinic group is a combination of outpatient clinics that have been defined as a group within Inpatient Medications to facilitate processing of orders.

#### **Example: Non-Verified/Pending Orders**

Select Unit Dose Medications Display an Order Summary? NC		: NON-Verifie	ed/Pending Order:	5		
Searching for Pending and No	n-Verif	ied orders				
Pending/Non	-Verifi	ed Order Tota	als by Ward Group	p/Clinic Lo	ocation	
	Pe	nding	Non-Ver:	ified		
Ward Group/Clinic Location	IV	UD	IV	UD		
Ward Groups						
SOUTH WING	0	25	6	25		
NORTH WING	5	9	18	11		
GENERAL MEDICINE	2	4	0	0		
ICU	1	26	0	3		
PSYCH / DEPENDENCY	0	3	0	2		
^OTHER	29	16	125	52		
Clinic Groups						
SHOT CLINIC GROUP	10	25	16	15		
CHEMO CLINIC GROUP	13	5	11	3		
ALLERGY CLINIC GROUP	6	10	28	9		
Clinics						
ORTHO CLINIC	0	30	4	28		
DENTAL CLINIC	0	6	0	2		
1) Non-Verified Orders						

2) Pending Orders



**Note**: The Ward Group of ^OTHER includes all orders from wards that do not belong to a ward group. Use the *Ward Group Sort* option to select ^OTHER.

The next prompt allows the pharmacist to select non-verified and/or pending orders for a group (G), ward (W), clinic (C), patient (P), or priority (PR). When group is selected, a prompt to select by ward group (W) or clinic group (C) displays.

If ward or ward groups is selected, patients will be listed by wards, then by priority, then by teams, and then by patient name. Patients that have one or more STAT pending orders will be listed first, followed by patients with one or more ASAP pending orders, and then all other patients that have only ROUTINE pending orders. Within each priority, the patient listing is sorted alphabetically by team and then by patient name.

When priority is selected, only patients with the selected priority will display, listed by team and then by patient name.

After the list of matching patients has been displayed, the pharmacist will then select a patient from the list.

Before the Patient Information screen displays, if the patient selected has no allergy assessment on file, the following prompt displays to the pharmacist/user:

"NO ALLERGY ASSESSMENT exists for this patient! Would you like to enter one now?"

- If the pharmacist/user enters 'YES,' he/she is prompted to enter the allergy information.
- If the pharmacist/user enters 'NO,' a pharmacist intervention is created, with a type of 'NO ALLERGY ASSESSMENT.' The pharmacist/user is then prompted for Provider and Recommendation information.

**Note:** If the selected patient is Sensitive, Discharged, both Sensitive and Discharged, or Deceased, there are variations in the process and in the prompts that display to the pharmacist/user.

#### Example: Pharmacist Answers 'Yes' and Enters Allergy Information

```
Select PATIENT: PSJPATIENT1, ONE
NO ALLERGY ASSESSMENT exists for this patient!
Would you like to enter one now? No// YES (Yes)
Does this patient have any known allergies or adverse reactions? : Yes
    This patient has no allergy/adverse reaction data.
Enter Causative Agent: LATEX
Checking existing PATIENT ALLERGIES (#120.8) file for matches...
Now checking GMR ALLERGIES (#120.82) file for matches...
```

Now checking the National Drug File - Generic Names (#50.6) Now checking the National Drug File - Trade Names (#50.67) Now checking the INGREDIENTS (#50.416) file for matches... ...OK? Yes// Y (Yes) LATEX OK? Yes// (Yes)

Example: Pharmacist Answers 'No' and Intervention is Created

Select PATIENT: PSJPATIENT1, ONE NO ALLERGY ASSESSMENT exists for this patient! Would you like to enter one now? No// N (No) Now creating Pharmacy Intervention **PROVIDER:** Select one of the following: 1 UNABLE TO ASSESS 2 OTHER RECOMMENDATION: ^ See 'Pharmacy Intervention Menu' if you want to delete this intervention or for more options. Press Return to continue... 1) Unit Dose Orders 2) IV Orders Select Package(s) (1-2): 1-2 Select by GROUP (G), WARD (W), CLINIC (C), or PATIENT (P): GROUP <Enter> Select by WARD GROUP (W) or CLINIC GROUP (C): WARD <Enter> Select WARD GROUP: SOUTH WING <Enter> PHARMACY HOME ...a few moments, please..... ORDERS NOT VERIFIED BY A PHARMACIST - 1 EAST No. TEAM PATIENT -----\_\_\_\_\_ \_\_\_\_\_ PSJPATIENT3, THREE (0003) PSJPATIENT4, FOUR (0004) 4 TEAM B Select 1 - 4: ORDERS NOT VERIFIED BY A PHARMACIST - 2 EAST No. TEAM PATIENT \_\_\_\_\_ 1Not FoundPSJPATIENT7, SEVEN (0007)2Not FoundPSJPATIENT8, EIGHT (0008) PSJPATIENT9,NINE (0009) 3 Not Found

Select 1 - 3: 1
Do you want to print a profile for the patient? NO// YES <Enter>
SHORT, LONG, or NO Profile? SHORT// <Enter> SHORT

The next example shows the *Ward Group Sort* option ^OTHER that lists patients for whom orders are available for processing.

#### **Example: Ward Group Sort option ^OTHER**

```
1) Unit Dose Orders

2) IV Orders

Select Package(s) (1-2): 1-2

Select by GROUP (G), WARD (W), CLINIC (C), or PATIENT (P): GROUP <Enter>

Select by WARD GROUP (W) or CLINIC GROUP (C): WARD <Enter>

Select WARD GROUP: ^OTHER <Enter>

ORDERS NOT VERIFIED BY A PHARMACIST - ^OTHER

No. TEAM PATIENT

1 Not Found PSJPATIENT10, TEN (0010)

2 Not Found PSJPATIENT12, TWELVE (0012)

3 Not Found PSJPATIENT15, FIFTEEN (0015)

4 Not Found PSJPATIENT20, TWENTY (0020)
```

Select 1 - 4: 1

Do you want to print a profile for the patient? NO// YES <Enter>

SHORT, LONG, or NO Profile? SHORT// <Enter> SHORT

#### **Example:** After selecting a patient:

INPATIENT MEDICATIONS 03/05/10 13:56 VAMC: CAMP MASTER (500) EIGHT, INPATIENT Ward: 7A GEN MED PID: 666-00-0808 Room-Bed: 726-B DOB: 03/09/45 (64) Ht(cm): \_\_\_\_ (\_\_\_\_ Wt(kg): Admitted: 01/05/09 Sex: MALE Dx: stress CrCL: <Not Found> BSA (m2): Allergies: No Allergy Assessment ADR: - - - - - - - - - - - - - A C T I V E - -- - - - - - -MODIFIVITAMINS 2 ML C 02/25 03/27 H in 0.9% SODIUM CHLORIDE 100 ML QID 1 Give: 1GM/1VIAL IVPB 3ID

View ORDERS (1-2):

#### **Example:** After selection, an order (if selected):

Patient: EIGHT, INPATIENT Status: HOLD \*(1) Additives: Order number: 1 Type: PIGGYBACK MULTIVITAMINS 2 ML (2) Solutions: 0.9% SODIUM CHLORIDE 100 ML Duration: \*(4) Start: 02/25/10 18:51 (3) Infusion Rate: INFUSE OVER 125 MINUTES

<pre>*(5) Med Route: IV *(7) Schedule: QID (8) Admin Times: 09-13-17-21 *(9) Provider: PROVIDER,ONE [w] *(10)Orderable Item: MULTIVITAMINS INJ Instructions: MULTIVITAMIN INJ (11) Other Print:</pre>	*(6) Stop: 03/27/10 23:59 Last Fill: 02/25/10 19:03 Quantity: 1 Cum. Doses: 1
<pre>(12) Remarks :</pre>	Entry Date: 02/25/10 18:51
Select profile type for order processing.	
SHORT, LONG, or NO Profile? SHORT// SHORT	

After selecting a patient or an order, a profile prompt is displayed asking the pharmacist to choose a profile for the patient. The pharmacist can choose a short, long, or no profile. If **NO** profile is chosen, the orders for the patient selected will be displayed, for finishing or verification, by login date with the earliest date showing first. When a Unit Dose order has a STAT priority, this order will always be displayed first in the order view and will be displayed in blinking reverse video. If a profile is chosen, the orders will be selected from this list for processing (any order may be selected). The following example displays a short profile.

#### **Example: Short Profile**

Non-Verified/Pending Orders Feb 28, 2	002@13:41:21 Page: 1 of 3
	1 EAST
PID: 000-00-1001 Room-Bed:	B-12 Ht(cm):()
DOB: 08/18/20 (81)	Wt(kg): ()
Sex: MALE	Admitted: 05/03/00
Dx: TESTING	Last transferred: *******
CrCL: <not found=""></not>	BSA (m2):
A C T	
1 HEPARIN 10000 UNITS	C 02/27 02/27 E
in 5% DEXTROSE 1000 ML 125 ml/h	
2 HEPARIN INJ, SOLN	O 02/27 02/27 E
Give: 1000UNT/1ML IV NOW	
3 MORPHINE SULFATE 250 MG	O 02/27 02/27 E
in DEXTROSE 5% 250 ML STAT	
4 MULTIVITAMIN INJ 10 ML	0 02/27 02/27 E
in 5% DEXTROSE 1000 ML 125 ml/h	r
+ Enter ?? for more actions	
	SO Select Order
PU Patient Record Update	NO New Order Entry
Select Action: Next Screen// <enter></enter>	NEXT SCREEN
	report continues

(This page included for two-sided copying.)

#### **Example: Short Profile (continued)**

Non-Ver	ified/Pending Orders	Feb 28, 20	02@13:42:5	6	Page:	2 of	3
PSJPATT	ENT1.ONE	Ward:	1 EAST				
PID:	000-00-1001 08/18/20 (81)	Room-Bed: B	-12	Ht(cm):	(	)	
DOB:	08/18/20 (81)			Wt(kq):	(	)	
	MALE		A	dmitted:	05/03/00	,	
	TESTING		Last tran				
	<not found=""></not>		2000 0101				
+	and a round,				•		
	PE	NDTNC		7 T C			
		NDINGI					
5	THEOPHYLLINE TAB, SA	-	0	02/2/	02/27 E		
C	Give: 500MG PO STA	1	0	00/07	00/07 7		
6	WARFARIN TAB		0	02/2/	02/27 E		
-	Give: 2 MG PO NOW		0	00/07	00/07 7		
/	WARFARIN TAB		0	02/2/	02/27 E		
	Give: 2 MG PO NOW						
8	WARFARIN TAB		0	02/28	02/28 E		
	Give: 4 MG PO NOW						
	Enter ?? for more						
PI Pat	ient Information ient Record Update	:	SO Select	Order			
PU Pat	ient Record Update	]	NO New Or	der Entr	У		
Select	Action: Next Screen//	<enter></enter>	NEXT SCRE	EN			
Man Trans	ified/Dending Oudeus	Tab 20 20	00010.40.1	1	Deme	2 . 5	2
Non-Ver	ified/Pending Orders	Feb 28, 20	02013:43:1	1	Page:	3 of	3
PSTPATT	ENT1.ONE	Ward	1 EAST				3
PSTPATT	ENT1.ONE	Ward	1 EAST				3
PSJPATI PID: DOB:	ENT1,ONE 000-00-1001 08/18/20 (81)	Ward	1 EAST -12	Ht(cm): Wt(kg):	(	)	3
PSJPATI PID: DOB:	ENT1.ONE	Ward: 3 Room-Bed: B	1 EAST -12 A	Ht(cm): Wt(kg): dmitted:	( ( (	)	3
PSJPATI PID: DOB: Sex: Dx:	ENT1,ONE 000-00-1001 08/18/20 (81) MALE TESTING	Ward: 3 Room-Bed: B	1 EAST -12	Ht(cm): Wt(kg): dmitted:	( ( (	)	3
PSJPATI PID: DOB: Sex: Dx:	ENT1,ONE 000-00-1001 08/18/20 (81) MALE	Ward: 3 Room-Bed: B	1 EAST -12 A Last tran	Ht(cm): Wt(kg): dmitted: sferred:	( ( (	)	3
PSJPATI PID: DOB: Sex: Dx:	ENT1,ONE 000-00-1001 08/18/20 (81) MALE TESTING	Ward: 3 Room-Bed: B	1 EAST -12 A Last tran	Ht(cm): Wt(kg): dmitted: sferred:	( ( 05/03/00 *****	)	3
PSJPATI PID: DOB: Sex: Dx: CrCL: +	ENT1,ONE 000-00-1001 08/18/20 (81) MALE TESTING <not found=""></not>	Ward: B	1 EAST -12 Last tran B	Ht(cm): Wt(kg): dmitted: sferred: SA (m2):	( (	)	
PSJPATI PID: DOB: Sex: Dx: CrCL: +	ENT1,ONE 000-00-1001 08/18/20 (81) MALE TESTING <not found=""></not>	Ward: B	1 EAST -12 Last tran B	Ht(cm): Wt(kg): dmitted: sferred: SA (m2):	( (	)	
PSJPATI PID: DOB: Sex: Dx: CrCL: +	ENT1,ONE 000-00-1001 08/18/20 (81) MALE TESTING <not found=""></not>	Ward: B	1 EAST -12 Last tran B	Ht(cm): Wt(kg): dmitted: sferred: SA (m2):	( (	)	
PSJPATI PID: DOB: Sex: Dx: CrCL: + 9	ENT1,ONE 000-00-1001 08/18/20 (81) MALE TESTING <not found=""> CEFTAZIDIME 1000 MG in 5% DEXTROSE 100 M</not>	Ward: B	1 EAST -12 Last tran B R I F I E	Ht(cm): Wt(kg): dmitted: sferred: SA (m2): D *****	( 05/03/00 ******** 	)	
PSJPATI PID: DOB: Sex: Dx: CrCL: + 9	ENT1,ONE 000-00-1001 08/18/20 (81) MALE TESTING <not found=""> CEFTAZIDIME 1000 MG in 5% DEXTROSE 100 M HALOPERIDOL TAB</not>	Ward: 3 Room-Bed: B N O N - V E 1 L Q12H	1 EAST -12 Last tran B R I F I E	Ht(cm): Wt(kg): dmitted: sferred: SA (m2): D *****	( (	)	
PSJPATI PID: DOB: Sex: Dx: CrCL: + 9 10	ENT1,ONE 000-00-1001 08/18/20 (81) MALE TESTING <not found=""> CEFTAZIDIME 1000 MG in 5% DEXTROSE 100 M HALOPERIDOL TAB Give: 10MG PO QID</not>	Ward: 3 Room-Bed: B N O N - V E 1 L Q12H	1 EAST -12 Last tran B R I F I E ? C	Ht(cm): Wt(kg): dmitted: sferred: SA (m2): D ***** 10/31	( ( 05/03/00 ******** 	)	
PSJPATI PID: DOB: Sex: Dx: CrCL: + 9 10	ENT1,ONE 000-00-1001 08/18/20 (81) MALE TESTING <not found=""> CEFTAZIDIME 1000 MG in 5% DEXTROSE 100 M HALOPERIDOL TAB Give: 10MG PO QID WARFARIN TAB</not>	Ward: 3 Room-Bed: B N O N - V E 1 L Q12H	1 EAST -12 Last tran B R I F I E ? C	Ht(cm): Wt(kg): dmitted: sferred: SA (m2): D ***** 10/31	( 05/03/00 ******** 	)	
PSJPATI PID: DOB: Sex: Dx: CrCL: + 9 10 11	ENT1, ONE 000-00-1001 08/18/20 (81) MALE TESTING <not found=""> CEFTAZIDIME 1000 MG in 5% DEXTROSE 100 M HALOPERIDOL TAB Give: 10MG FO QID WARFARIN TAB Give: 5MG FO QDAIL</not>	Ward: : Room-Bed: B N O N - V E 1 L Q12H Y-WARF	1 EAST -12 Last tran R I F I E C C	Ht(cm): Wt(kg): dmitted: sferred: SA (m2): D ***** 10/31 11/01	( ( 05/03/00 ******* 	)	
PSJPATI PID: DOB: Sex: Dx: CrCL: + 9 10 11	ENT1,ONE 000-00-1001 08/18/20 (81) MALE TESTING <not found=""> CEFTAZIDIME 1000 MG in 5% DEXTROSE 100 M HALOPERIDOL TAB Give: 10MG PO QID WARFARIN TAB Give: 5MG PO QDAIL</not>	Ward: Room-Bed: B N O N - V E N L Q12H Y-WARF - P E N D	1 EAST -12 A Last tran B R I F I E ? C C L N G -	Ht(cm): Wt(kg): dmitted: sferred: SA (m2): D	( ( 05/03/00 ******* 	)	
PSJPATI PID: DOB: Sex: Dx: CrCL: + 9 10 11	ENT1, ONE 000-00-1001 08/18/20 (81) MALE TESTING <not found=""> CEFTAZIDIME 1000 MG in 5% DEXTROSE 100 M HALOPERIDOL TAB Give: 10MG PO QID WARFARIN TAB Give: 5MG PO QDAIL POTASSIUM CHLORIDE 4</not>	Ward: Room-Bed: B N O N - V E N L Q12H Y-WARF - P E N D 0 MEQ	1 EAST -12 Last tran R I F I E C C I N G - ?	Ht(cm): Wt(kg): dmitted: sferred: SA (m2): D	( ( 05/03/00 ******* 	)	
PSJPATI PID: DOB: Sex: Dx: CrCL: + 9 10 11	ENT1, ONE 000-00-1001 08/18/20 (81) MALE TESTING <not found=""> CEFTAZIDIME 1000 MG in 5% DEXTROSE 100 M HALOPERIDOL TAB Give: 10MG PO QID WARFARIN TAB Give: 5MG PO QDAIL </not>	Ward: Room-Bed: B N O N - V E N L Q12H Y-WARF - P E N D 0 MEQ	1 EAST -12 Last tran R I F I E C C I N G - ?	Ht(cm): Wt(kg): dmitted: sferred: SA (m2): D	( ( 05/03/00 ******* 	)	
PSJPATI PID: DOB: Sex: Dx: CrCL: + 9 10 11	ENT1, ONE 000-00-1001 08/18/20 (81) MALE TESTING <not found=""> CEFTAZIDIME 1000 MG in 5% DEXTROSE 100 M HALOPERIDOL TAB Give: 10MG PO QID WARFARIN TAB Give: 5MG PO QDAIL POTASSIUM CHLORIDE 4</not>	Ward: Room-Bed: B N O N - V E N L Q12H Y-WARF - P E N D 0 MEQ	1 EAST -12 Last tran R I F I E C C I N G - ?	Ht(cm): Wt(kg): dmitted: sferred: SA (m2): D	( ( 05/03/00 ******* 	)	
PSJPATI PID: DOB: Sex: Dx: CrCL: + 9 10 11	ENT1, ONE 000-00-1001 08/18/20 (81) MALE TESTING <not found=""> CEFTAZIDIME 1000 MG in 5% DEXTROSE 100 M HALOPERIDOL TAB Give: 10MG PO QID WARFARIN TAB Give: 5MG PO QDAIL </not>	Ward: 3 Room-Bed: B N O N - V E 1 L Q12H Y-WARF P E N D 0 MEQ SALINE 1000	1 EAST -12 Last tran R I F I E C C I N G - ?	Ht(cm): Wt(kg): dmitted: sferred: SA (m2): D	( ( 05/03/00 ******* 	)	
PSJPATI PID: DOB: Sex: Dx: CrCL: + 9 10 11  12	ENT1, ONE 000-00-1001 08/18/20 (81) MALE TESTING <not found=""> CEFTAZIDIME 1000 MG in 5% DEXTROSE 100 M HALOPERIDOL TAB Give: 10MG PO QID WARFARIN TAB Give: 5MG PO QDAIL POTASSIUM CHLORIDE 4 in DEXTROSE 5% IN N. ml/hr Enter ?? for more</not>	Ward: Room-Bed: B N O N - V E I L Q12H Y-WARF - P E N D 0 MEQ SALINE 1000 actions	I EAST -12 Last tran B R I F I E C C I N G - ? ML 125	Ht (cm): Wt (kg): dmitted: sferred: SA (m2): D ***** 10/31 11/01  *****	( ( 05/03/00 ******* 	)	
PSJPATI PID: DOB: Sex: DX: CrCL: + 9 10 11  12	ENT1, ONE 000-00-1001 08/18/20 (81) MALE TESTING <not found=""> CEFTAZIDIME 1000 MG in 5% DEXTROSE 100 M HALOPERIDOL TAB Give: 10MG PO QID WARFARIN TAB Give: 5MG PO QDAIL </not>	Ward: Room-Bed: B N O N - V E N L Q12H Y-WARF - P E N D 0 MEQ SALINE 1000 actions	I EAST -12 Last tran B R I F I E C C I N G - ? ML 125 SO Select	Ht (cm): Wt (kg): dmitted: sferred: SA (m2): D ***** 10/31 11/01  *****	( 05/03/00 ***********************************	)	
PSJPATI PID: DOB: Sex: Dx: CrCL: +  9 10 11  12 PI Pat PU Pat	ENT1, ONE 000-00-1001 08/18/20 (81) MALE TESTING <not found=""> CEFTAZIDIME 1000 MG in 5% DEXTROSE 100 M HALOPERIDOL TAB Give: 10MG PO QID WARFARIN TAB Give: 5MG PO QDAIL POTASSIUM CHLORIDE 4 in DEXTROSE 5% IN N. ml/hr Enter ?? for more ient Information ient Record Update</not>	Ward: Room-Bed: B N O N - V E N L Q12H Y-WARF - P E N D 0 MEQ SALINE 1000 actions	I EAST -12 Last tran B R I F I E C C I N G - ? ML 125	Ht (cm): Wt (kg): dmitted: sferred: SA (m2): D ***** 10/31 11/01  *****	( 05/03/00 ***********************************	)	
PSJPATI PID: DOB: Sex: Dx: CrCL: +  9 10 11  12 PI Pat PU Pat	ENT1, ONE 000-00-1001 08/18/20 (81) MALE TESTING <not found=""> CEFTAZIDIME 1000 MG in 5% DEXTROSE 100 M HALOPERIDOL TAB Give: 10MG PO QID WARFARIN TAB Give: 5MG PO QDAIL POTASSIUM CHLORIDE 4 in DEXTROSE 5% IN N. ml/hr Enter ?? for more</not>	Ward: Room-Bed: B N O N - V E N L Q12H Y-WARF - P E N D 0 MEQ SALINE 1000 actions	I EAST -12 Last tran B R I F I E C C I N G - ? ML 125 SO Select	Ht (cm): Wt (kg): dmitted: sferred: SA (m2): D ***** 10/31 11/01  *****	( 05/03/00 ***********************************	)	

The pharmacist can enter a Patient Action at the "Select Action: Quit//" prompt in the Action Area of the screen or choose a specific order or orders.

When the pharmacist holds the PSJ RPHARM key, it will be possible to take any available actions on selected Unit Dose or IV orders.

# 4.1.3. Inpatient Order Entry [PSJ OE]

The *Inpatient Order Entry* option allows the pharmacist to create, edit, renew, hold, and discontinue Unit Dose and IV orders, as well as put existing IV orders on call for any patient, while remaining in the Unit Dose Medications module.

When the user accesses the *Inpatient Order Entry* option from the Unit Dose Medications module for the first time within a session, a prompt is displayed to select the IV room in which to enter orders. When only one active IV room exists, the system will automatically select that IV room. The user is then given the label and report devices defined for the IV room chosen. If no devices have been defined, the user will be given the opportunity to choose them. If this option is exited and then re-entered within the same session, the current label and report devices are shown. The following example shows the option re-entered during the same session.

#### **Example: Inpatient Order Entry**

Select Unit Dose Medications Option: **IOE** Inpatient Order Entry You are signed on under the BIRMINGHAM ISC IV ROOM Current IV LABEL device is: NT TELNET TERMINAL Current IV REPORT device is: NT TELNET TERMINAL Select PATIENT: **PSJPATIENT1** 

At the "Select PATIENT:" prompt, the user can enter the patient's name or enter the first letter of the patient's last name and the last four digits of the patient's social security number (e.g., P0001).

Before the Patient Information screen displays, if the patient selected has no allergy assessment on file, the following prompt displays to the pharmacist/user:

"NO ALLERGY ASSESSMENT exists for this patient! Would you like to enter one now?"

- If the pharmacist/user enters 'YES,' he/she is prompted to enter the allergy information.
- If the pharmacist/user enters 'NO,' a pharmacist intervention is created, with a type of 'NO ALLERGY ASSESSMENT.' The pharmacist/user is then prompted for Provider and Recommendation information.

**Note:** If the selected patient is Sensitive, Discharged, both Sensitive and Discharged, or Deceased, there are variations in the Order Entry process and in the prompts that display to the pharmacist/user.

#### **Example: Pharmacist Answers 'Yes' and Enters Allergy Information**

Select PATIENT: PSJPATIENT1, ONE NO ALLERGY ASSESSMENT exists for this patient! Would you like to enter one now? No// YES (Yes) Does this patient have any known allergies or adverse reactions? : Yes This patient has no allergy/adverse reaction data. Enter Causative Agent: LATEX Checking existing PATIENT ALLERGIES (#120.8) file for matches... Now checking GMR ALLERGIES (#120.82) file for matches... Now checking the National Drug File - Generic Names (#50.6) Now checking the National Drug File - Trade Names (#50.67) Now checking the INGREDIENTS (#50.416) file for matches... ...OK? Yes// Y (Yes) LATEX OK? Yes// (Yes)

#### Example: Pharmacist Answers 'No' and Intervention is Created

Select PATIENT: PSJPATIENT1, ONE NO ALLERGY ASSESSMENT exists for this patient! Would you like to enter one now? No// N (No) Now creating Pharmacy Intervention PROVIDER: Select one of the following: 1 UNABLE TO ASSESS 2 OTHER RECOMMENDATION: ^ See 'Pharmacy Intervention Menu' if you want to delete this intervention or for more options.

Press Return to continue...

#### The Patient Information Screen is displayed:

<b>Example: Patient Informa</b>	tion Screen				
Patient Information PSOPATIENT, TWO	Oct 20, 201 Ward: W	L0@11:46:54 N5BT	Page:	1 of A	1
PID: 666-66-0968 DOB: 01/06/47 (63) Sex: FEMALE Dx: CHEST PAIN CrCL: <not found=""></not>	Room-Bed:	Ht( Wt(		A (	
Allergies - Verified: A Non-Verified: Remote:	SPIRIN				
Adverse Reactions: Inpatient Narrative: Outpatient Narrative:					
Enter ?? for n PU Patient Record Updat DA Detailed Allergy/ADR VP View Profile Select Action: Quit//	e 1	NO New Order Entr IN Intervention M	-		

The pharmacist can now enter a Patient Action at the "Select Action: View Profile//" prompt in the Action Area of the screen.

# 4.1.4. Patient Actions

The Patient Actions are the actions available in the Action Area of the List Manager Screen. These actions pertain to the patient information and include editing, viewing, and new order entry.

# 4.1.4.1. Patient Record Update

The Patient Record Update action allows editing of the Inpatient Narrative and the Patient's Default Stop Date and Time for Unit Dose Order entry.

#### **Example: Patient Record Update**

Example. I attent Record Opt	lute			
Patient Information	Sep 12, 2000 14:39:07	Page:	1 of	1
PSJPATIENT1, ONE	Ward: 1 EAST			
PID: 000-00-0001	Room-Bed: B-12 Ht(cm	): (_	)	
DOB: 08/18/20 (80)	Wt(kg	): (	)	
Sex: MALE		d: 05/03/00		
Dx: TESTING	Last transferre	d: *******		
Allergies/Reactions: No Al	lergy Assessment			
Remote:				
Adverse Reactions:				
Inpatient Narrative: INP NA	ARR			
Outpatient Narrative:				
Enter ?? for more	e actions			
PU Patient Record Update	NO New Order Ent	ry		
DA Detailed Allergy/ADR Lis	st IN Intervention 1	Menu		
VP View Profile				
Select Action: View Profile	e// PU			
INPATIENT NARRATIVE: INP NA	ARR// Narrative for Patient	PSJPATIENT1		
UD DEFAULT STOP DATE/TIME:	SEP 21,2000@24:00//			

The "INPATIENT NARRATIVE: INP NARR...//" prompt allows the pharmacist to enter information in a free text format, up to 250 characters.

The "UD DEFAULT STOP DATE/TIME:" prompt is the date and time entry to be used as the default value for the STOP DATE/TIME of the Unit Dose orders during order entry and renewal processes. This value is used only if the corresponding ward parameter is enabled. The order entry and renewal processes will sometimes change this date and time.

**Note**: If the Unit Dose order, being finished by the pharmacist, is received from CPRS and has a duration assigned, the UD DEFAULT STOP DATE/TIME is displayed as the Calc Stop Date/Time.

When the SAME STOP DATE ON ALL ORDERS parameter is set to Yes, the module will assign the same default stop date for each patient. This date is initially set when the first order is entered for the patient, and can change when an order for the patient is renewed. This date is shown as the default value for the stop date of each of the orders entered for the patient.



Note: If this parameter is not enabled, the user can still edit a patient's default stop date. Unless the parameter is enabled, the default stop date will not be seen or used by the module.

Examples of Valid Dates and Times:

- JAN 20 1957 or 20 JAN 57 or 1/20/57 or 012057
- T (for TODAY), T+1 (for TOMORROW), T+2, T+7, etc.
- T-1 (for YESTERDAY), T-3W (for 3 WEEKS AGO), etc.
- If the year is omitted, the computer uses CURRENT YEAR. Two-digit year assumes no more than 20 years in the future, or 80 years in the past.
- If only the time is entered, the current date is assumed.
- Follow the date with a time, such as JAN 20@10, T@10AM, 10:30, etc.
- The pharmacist may enter a time, such as NOON, MIDNIGHT, or NOW.
- The pharmacist may enter NOW+3' (for current date and time Plus 3 minutes \*Note--the Apostrophe following the number of minutes)
- <u>Time is REQUIRED in this response.</u>

# 4.1.4.2. New Order Entry

The New Order Entry action allows the pharmacist to enter new Unit Dose or IV orders for the patient, depending upon the order option selected (*Order Entry, Non-Verified/Pending Orders,* or *Inpatient Order Entry*). Only one user is able to enter new orders on a selected patient due to the patient lock within the VistA applications. This minimizes the chance of duplicate orders.

For Unit Dose order entry, a response must be entered at the "Select DRUG:" prompt. The pharmacist can select a particular drug or enter a pre-defined order set.

Depending on the entry in the "Order Entry Process:" prompt in the *Inpatient User Parameters Edit* option, the pharmacist will enter a regular or abbreviated order entry process. The abbreviated order entry process requires entry into fewer fields than regular order entry. Beside each of the prompts listed below, in parentheses, will be the word regular, for regular order entry and/or abbreviated, for abbreviated order entry.

## • "Select DRUG:" (Regular and Abbreviated)

Pharmacists select Unit Dose medications directly from the DRUG file. The Orderable Item for the selected drug will automatically be added to the order, and all Dispense Drugs entered for the order must be linked to that Orderable Item. If the Orderable Item is edited, data in the DOSAGE ORDERED field and the DISPENSE DRUG field will be deleted. If multiple Dispense Drugs are needed in an order, they may be entered by selecting the DISPENSE DRUG field from the edit list before accepting the new order. After Dispense Drugs are selected and the order is accepted, they will be checked against the patient's current medications for duplicate therapy, drug-drug/drug-allergy interactions, and the three CPRS order checks that are new. (See Section 4.3 Order Checks for more information.)



**Note**: No special order checks are performed for specific drugs (e.g., Clozapine). Orders for Clozapine or similar special medications entered through Inpatient Medications will not yield the same results that currently occur when the same order is entered through Outpatient Pharmacy (including eligibility checks and national rollup to National Clozapine Coordinating Center (NCCC) package). Any patients requiring special monitoring should also have an order entered through Outpatient Pharmacy at this time

The pharmacist can enter an order set at this prompt. An order set is a group of pre-written orders. The maximum number of orders is unlimited. Order sets are created and edited using the *Order Set Enter/Edit* option found under the *Supervisor's Menu*.

Order sets are used to expedite order entry for drugs that are dispensed to all patients in certain medical practices or for certain procedures. Order sets are designed to be used when a recognized pattern for the administration of drugs can be identified. For example:

- A pre-operative series of drugs administered to all patients undergoing a certain surgical procedure.
- A certain series of drugs to be dispensed to all patients prior to undergoing a particular radiographic procedure.
- A certain group of drugs, prescribed by a physician for all patients, that is used for treatment on a certain medical ailment or emergency.

Order sets allow rapid entering of this repetitive information, expediting the whole order entry process. Experienced users might want to set up most of their common orders as order sets.

Order set entry begins like other types of order entry. At the "Select DRUG:" prompt, **S.NAME** should be entered. The **NAME** represents the name of a predefined order set. The characters **S.** tell the software that this will not be a single new order entry for a single drug, but a set of orders for multiple drugs. The **S.** is a required prefix to the name of the order set. When the user types the characters **S.**?, a list of the names of the order sets that are currently available will be displayed. If **S.** (**<Spacebar**> and **<Enter>**) is typed, the previous order set is entered.

After the entry of the order set, the software will prompt for the Provider's name and Nature of Order. After entry of this information, the first order of the set will be entered automatically. The options available are different depending on the type of order entry process that is enabled–regular, abbreviated, or ward. If regular or abbreviated order entry is enabled, the user will be shown one order at a time, all fields for each order of the order set and then the "Select Item(s): Next Screen//" prompt. The user can then choose to take an action on the order. Once an action is taken or bypassed, the next order of the order set will automatically be entered. After entry of all the orders in the order set, the software will prompt for more orders for the patient. At this point, the user can proceed exactly as in new order entry, and respond accordingly. When a drug is chosen, if an active drug text entry for the Dispense Drug and/or Orderable Item linked to this drug exists, then the prompt, "Restriction/Guideline(s) exist. Display?:" will be displayed along with the corresponding defaults. The drug text indicator will be <**DIN**> and will be displayed on the right hand corner on the same line as the Orderable Item. This indicator will be highlighted.

If the Dispense Drug or Orderable Item has a non-formulary status, this status will be displayed on the screen as "\*N/F\*" beside the Dispense Drug or Orderable Item.

#### **Overrides/Interventions (OCI):**

When the OCI indicator displays on the Order Detail screen, it indicates there are associated CPRS Provider Overrides and/or Pharmacist Interventions for this order. The Overrides/Interventions **<OCI>** will display on the same line as the Orderable Item field, to the left of the drug text indicator **<DIN>** (if it exists).

*(1)Orderable Item:	METRONITON TO TE TAR				<001	S <dtn></dtn>
Instructions:						
*(2)Dosage Ordered:	250MG					
Duration:				(3)Start:		
*(4) Med Route:	ORAL		REQUE	STED START:	07/11/11	16:00
				(5) Stop:	07/25/11	15:33
(6) Schedule Type:	CONTINUOUS			-		
*(8) Schedule:	036н					
(9) Admin Times:	~					
*(10) Provider:	PS.TPROVIDER ONE LAS	1				
(11) Special Instru	,	1				
(II) Special Instit	actions.					
(10) -1 -				(		
(12) Dispense Drug				U/D	Inactive	Date
METRONIDAZOLE	250MG TAB			1		
+ Enter ?? :	for more actions					
+ Enter ?? :	for more actions					
ED Edit		AC	ACCEPT			
Select Item(s): Next	t Screen// AC ACCI	EPT				
. (						

If the OCI indicator displays on the Order Detail screen, the user can type "OCI" to display the current CPRS Provider Overrides and/or Pharmacist Interventions associated with the order, as well as any historical overrides and interventions, if applicable.

#### • "DOSAGE ORDERED:" (Regular and Abbreviated)

To allow pharmacy greater control over the order display shown for Unit Dose orders on profiles, labels, MARs, etc., the DOSAGE ORDERED field is not required if only one Dispense Drug exists in the order. If more than one Dispense Drug exists for the order, then this field is required.

When a Dispense Drug is selected, the selection list/default will be displayed based on the Possible Dosages and Local Possible Dosages.

#### **Example: Dispense Drug with Possible Dosages**

Select DRUG: BACLOFEN 10MG TABS MS200 ...OK? Yes// <Enter> (Yes) Now Processing Enhanced Order Checks! Please wait... Press Return to continue... Available Dosage(s) 1. 10MG 2. 20MG Select from list of Available Dosages or Enter Free Text Dose: 1 10MG You entered 10MG is this correct? Yes// <Enter>

# All Local Possible Dosages will be displayed within the selection list/default.

#### **Example: Dispense Drug with Local Possible Dosages**

```
Select DRUG: GENTAMICIN CREAM 15GM DE101 DERM CLINIC ONLY
...OK? Yes// <Enter> (Yes)
Now Processing Enhanced Order Checks! Please wait...
Press Return to continue...
Available Dosage(s)
1. SMALL AMOUNT
2. THIN FILM
Select from list of Available Dosages or Enter Free Text Dose: 2 THIN FILM
You entered THIN FILM is this correct? Yes// <Enter>
```



**Note:** If an order contains multiple Dispense Drugs, Dosage Ordered should contain the total dosage of the medication to be administered.

(This page included for two-sided copying.)

The user has the flexibility of how to display the order view on the screen. When the user has chosen the drug and when no Dosage Ordered is defined for an order, the order will be displayed as:

#### Example: Order View Information when Dosage Ordered is not Defined

DISPENSE DRUG NAME Give: UNITS PER DOSE MEDICATION ROUTE SCHEDULE

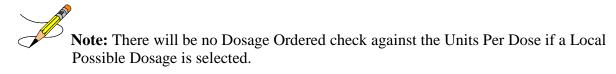
When the user has chosen the drug and Dosage Ordered <u>is</u> defined for the order, it will be displayed as:

#### Example: Order View Information when Dosage Ordered is Defined

ORDERABLE ITEM NAME DOSE FORM Give: DOSAGE ORDERED MEDICATION ROUTE SCHEDULE

The DOSAGE ORDERED and the UNITS PER DOSE fields are modified to perform the following functionality:

- Entering a new backdoor order:
  - If the Dosage Ordered entered is selected from the Possible Dosages or the Local Possible Dosages, the user will not be prompted for the Units Per Dose. Either the BCMA Units Per Dose or the Dispense Units Per Dose, defined under the Dispense Drug, will be used as the default for the Units Per Dose.
  - 2. If a free text dose is entered for the Dosage Order, the user will be prompted for the Units Per Dose. A warning message will display when the entered Units Per Dose does not seem to be compatible with the Dosage Ordered. The user will continue with the next prompt.
- Finishing a pending order:
  - 1. If the Dosage Ordered was selected from the Possible Dosages or the Local Possible Dosages, either the BCMA Units Per Dose or the Dispense Units Per Dose, defined under the Dispense Drug, will be used as the default for the Units Per Dose.
  - 2. If a free text dose was entered for the pending order, the UNITS PER DOSE field will default to 1. A warning message will display when the Units Per Dose does not seem to be compatible with the Dosage Ordered when the user is finishing/verifying the order.
- Editing an order:
  - 1. Any time the DOSAGE ORDERED or the UNITS PER DOSE field is edited, a check will be performed and a warning message will display when the Units Per Dose does not seem to be compatible with the Dosage Ordered. Neither field will be automatically updated.



# • "UNITS PER DOSE:" (Regular)

This is the number of units (tablets, capsules, etc.) of the Dispense Drug selected to be given when the order is administered.

When a selection is made from the dosage list provided at the "DOSAGE ORDERED:" prompt, then this "UNITS PER DOSE:" prompt will not be displayed unless the selection list/default contains Local Possible Dosages. If a numeric dosage is entered at the "DOSAGE ORDERED:" prompt, but not from the selection list, then the default for "UNITS PER DOSE:" will be calculated as follows: DOSAGE ORDERED/STRENGTH = UNITS PER DOSE and will not be displayed.

If free text or no value is entered at the "DOSAGE ORDERED:" prompt, the "UNITS PER DOSE:" prompt will be displayed. When the user presses **<Enter>** past the "UNITS PER DOSE:" prompt, without entering a value, a "1" will be stored. A warning message will be generated when free text is entered at the "DOSAGE ORDERED:" prompt and no value or an incorrect value is entered at the "UNITS PER DOSE:" prompt.

# • "MED ROUTE:" (Regular and Abbreviated)

Inpatient Medications uses the medication route provided by CPRS as the default when finishing an IV order, and transmits any updates to an order's medication route to CPRS.

Inpatient Medications determines the default medication route for a new order entered through Inpatient Medications, and sends the full Medication Route name for display on the BCMA VDL.

This is the administration route to be used for the order. If a Medication Route is identified for the selected Orderable Item, it will be used as the default for the order. Inpatient Medications applies the Medication Route provided by CPRS as the default when finishing an IV order.

- If no medication route is specified, Inpatient Medications will use the Medication Route provided by CPRS as the default when finishing an IV order.
- If updates are made to the medication route, Inpatient Medications will transmit any updates to an order's Medication Route to CPRS.
- Inpatient Medications determines the default Medication Route for a new order.
- Inpatient Medications sends the full Medication Route name for display on the BCMA VDL

# • Sequence of Schedule Type and Schedule Prompts

Prior to PSJ\*5\*113, the order of the prompts in Inpatient Medications order entry was Schedule Type followed by Schedule. The sequence of the prompts was changed so that the Schedule prompt falls before the Schedule Type prompt.

• Schedule Validation Requirement One

When a schedule is selected at the Schedule Field, the system shall default the Schedule Type for the schedule entered from the Administration Schedule File into the order.

• Schedule Validation Requirement Two

If the user changes the schedule, a warning message will be generated stating that the administration times and the schedule type for the order will be changed to reflect the defaults for the new schedule selected. The warning message: "This change in schedule also changes the ADMIN TIMES and SCHEDULE TYPE of this order" shall appear.

• Schedule Validation Check Three

If the schedule type is changed from Continuous to PRN during an edit, the system shall automatically remove any administration times that were associated with the schedule so that the order will not include administration times.

## • "SCHEDULE:" (Regular and Abbreviated)

This defines the frequency the order is to be administered. Schedules must be selected from the ADMINISTRATION SCHEDULE file, with the following exceptions:

- Schedule containing PRN: (Ex. TID PC PRN). If the schedule contains PRN, the base schedule must be in the ADMINISTRATION SCHEDULE file.
- Day of week schedules (Ex. MO-FR or MO-FR@0900)
- Admin time only schedules (Ex. 09-13)

While entering a new order, if a Schedule is defined for the selected Orderable Item, that Schedule is displayed as the default for the order.



**Note**: Order entry will permit the entry of a Day-of-Week schedule in the following format: days@schedule name (e.g. MO-WE-FR@BID, TU@Q6H).



**Note:** Inpatient Medications will translate a Day of Week schedule into appropriate administration times. For example: "MO-WE-FR@BID" is translated to "MO-WE-FR@10-22". The schedule after the "@" will be a valid schedule from the ADMINISTRATION SCHEDULE file (#51.1).

# • "SCHEDULE TYPE:" (Regular)

This defines the type of schedule to be used when administering the order. If the Schedule Type entered is One-time, the ward parameter, DAYS UNTIL STOP FOR ONE-TIME, is accessed to determine the stop date. When the ward parameter is not available, the system parameter, DAYS UNTIL STOP FOR ONE-TIME, will be used to determine the stop date. When neither parameter has been set, one-time orders will use the ward parameter, DAYS UNTIL STOP DATE/TIME, to determine the stop date instead of the start and stop date being equal. When a new order is entered or an order entered through CPRS is finished by pharmacy, the default Schedule Type is determined as described below:

- If no Schedule Type has been found and a Schedule Type is defined for the selected Orderable Item, that Schedule Type is used for the order.
- If no Schedule Type has been found and the schedule contains PRN, the Schedule Type is PRN.
- Schedules meant to cause orders to display as ON CALL in BCMA must be defined in the ADMINISTRATION SCHEDULE (#51.1) file with a schedule type equal to "ON CALL."
- For all others, the Schedule Type is CONTINUOUS.



**Note:** During backdoor order entry, the Schedule Type entered is used unless the schedule is considered a ONE-TIME schedule. If so, the Schedule Type is changed to ONE TIME.

# • "ADMINISTRATION TIME:" (Regular)

This defines the time(s) of day the order is to be given. Administration times must be entered in a two or four digit format . If multiple administration times are needed, they must be separated by a dash (e.g., 09-13 or 0900-1300). This field must be left blank for odd schedules, e.g., Q16H. If the schedule for the order contains "PRN", all Administration Times for the order will be ignored. In new order entry, the default Administration Times are determined as described below:

- If Administration Times are defined for the selected Orderable Item, they will be shown as the default for the order.
- If Administration Times are defined in the INPATIENT WARD PARAMETERS file for the patient's ward and the order's schedule, they will be shown as the default for the order.
- If Administration Times are defined for the Schedule, they will be shown as the default for the order.

# • Order Validation Checks:

The following order validation checks will apply to Unit Dose orders and to intermittent IV orders.

**Note:** IV orders do not have Schedule Type.

# • Order Validation Check One

For intermittent IV orders, references to an order's Schedule Type will refer to either the TYPE OF SCHEDULE from the Administration Schedule file (#51.1), or PRN for schedule names in PRN format, or CONTINUOUS for schedule names in Day of Week format.

# • Order Validation Check Two

The system shall use the schedule type of the schedule from the Administration Schedule file independent of the schedule name when processing an order to determine if administration times are required for a particular order.

# • Order Validation Check Three

If an order has the Schedule Type of Continuous, the Schedule entered is NOT in Day of Week (Ex. MO-FR) or PRN (Ex. TID PC PRN) format, and the frequency associated with the schedule is one day (1440 minutes) or less, the system will not allow the number of administration times associated with the order to be greater than the number of administration times calculated for that frequency. The system will allow for the number of administration times to be LESS than the calculated administration times for that frequency but not less than one administration time. (For example, an order with a schedule of BID is associated with a frequency of 720 minutes. The frequency is divided into 1440 minutes (24 hours) and the resulting calculated administration time is two. For this order, the number of administration times allowed may be no greater than two, but no less than one. Similarly, a schedule frequency of 360 minutes must have at least one administration times.)

If an order has the Schedule Type of Continuous, the Schedule entered is NOT in Day of Week (Ex. MO-FR) or PRN (Ex. TID PC PRN) format, and the frequency associated with the schedule is **greater than one day** (1440 minutes) and evenly divisible by 1440, only one administration time is permitted. (For example, an order with a schedule frequency of 2880 minutes must have ONLY one administration time. If the frequency is greater than 1440 minutes and not evenly divisible by 1440, no administration times will be permitted.)

The system shall present warning/error messages to the user if the number of administration times is less than or greater than the maximum admin times calculated for the schedule or if no administration times are entered. If the number of administration times entered is less than the maximum admin times calculated for the schedule, the warning message: "The number of administration times entered is fewer than indicated by the schedule." shall appear. In this case, the user will be allowed to continue after the warning. If the number of administration times entered is greater than the maximum admin times calculated for the schedule, the error message: "The number of administration times entered is greater than the maximum admin times calculated for the schedule, the error message: "The number of administration times entered is greater than the maximum admin times calculated for the schedule, the error message: "The number of administration times entered is greater than indicated by the schedule." shall appear. In this case, the user will not be allowed to continue after the warning. If no administration times are entered, the error message: "This order requires at least one administration time." shall appear. The user will not be allowed to accept the order until at least one administration time is entered.

# • Order Validation Check Four

If an order has a Schedule Type of Continuous and is an Odd Schedule {a schedule whose frequency is not evenly divisible by or into 1440 minutes (1 day)}, the system shall prevent the entry of administration times. For example, Q5H, Q17H – these are not evenly divisible by 1440. In these cases, the system shall prevent access to the administration times field. No warning message is presented.

# • Order Validation Check Five

If an order has a Schedule Type of Continuous with a non-odd frequency of greater than one day, (1440 minutes) the system shall prevent more than one administration time, for example, schedules of Q72H, Q3Day, and Q5Day.

If the number of administration times entered exceeds one, the error message: "This order requires one admin time" shall appear. If no administration times are entered, the error message: "This order requires at least one administration time." shall appear. The user will not be allowed to accept the order until at least one admin time is entered.

# • Order Validation Check Six

If an order has a Schedule Type of One Time, or if an order is entered with a schedule that is defined in the schedule file as One Time, the system shall prevent the user from entering more than one administration time.

If more than one administration time is entered, the error message: "This is a One Time Order - only one administration time is permitted." shall appear. No administration times are required.

# • Order Validation Check Seven

For an order with a Schedule Type of Continuous where no doses/administration times are scheduled between the order's Start Date/Time and the Stop Date/Time, the system shall present a warning message to the user and not allow the order to be accepted or verified until the Start/Stop Date Times, schedule, and/or administration times are adjusted so that at least one dose is scheduled to be given.

If the stop time will result in no administration time between the start time and stop time, the error message: "There must be an admin time that falls between the Start Date/Time and Stop Date/Time." shall appear.

# • "SPECIAL INSTRUCTIONS:" (Regular and Abbreviated)

These are the Special Instructions (using abbreviations whenever possible) needed for the administration of this order. This field allows unlimited characters. For new order entry, when Special Instructions are added, the user is prompted whether to flag this field for display in a BCMA message box. Should the pharmacist choose to copy and flag these comments for display in a BCMA message box on the Virtual Due List (VDL), an exclamation mark "!" will appear in the order next to this field.

The following menu choices regarding copying of provider comments are available:

- Y Yes (copy) This will copy Provider Comments into the Special Instructions field.
- N No (don't copy) This will bypass copying Provider Comments
- ! Copy and flag for display in a BCMA Message Box This will copy Provider Comments into the Special Instructions field and flag for display in a BCMA Message Box
- E Copy and Edit This will copy Provider Comments into the Special Instructions field and open in a word processing window for editing.

#### Example: Special Instructions

```
PROVIDER COMMENTS:
This text is Provider Comments.
    Select one of the following:
        Y
                Yes (copy)
                No (don't copy)
        N
                 Copy and flag for display in a BCMA Message Box
        1
        E
                 Copy and Edit
Copy the Provider Comments into Special Instructions (Yes/No/!/E): e Copy and Edit
SPECIAL INSTRUCTIONS:
This text is Provider Comments.
 EDIT? NO// y YES
==[ WRAP ]==[ INSERT ]======< SPECIAL INSTRUCTIONS >======[ <PF1>H=Help ]====
For Low Magnesium***Magnesium <2.4 give 11gm; Mag <2.2 give 2 gm: mag < 2
give 3 gm; Mag < 1.8 give 2 x 2gm** Then Recheck Magnesium
Would you like to flag the Special Instructions field for display in a BCMA
Message box?
    Select one of the following:
        Y
                 Yes
        N
                No
```

Flag the Special Instructions (Yes/No):



**Note:** For "DONE" Orders (CPRS Med Order) <u>only</u>, the Provider Comments are automatically placed in the Special Instructions. If the Provider Comments are greater than 180 characters, Special Instructions will display "REFERENCE PROVIDER COMMENTS IN CPRS FOR INSTRUCTIONS."

**Note:** The up arrow character "^" is not allowed in Special Instructions. If detected, the following prompts appear:

Example: Prompts when "^" is detected in Special Instructions

# "START DATE/TIME:" (Regular and Abbreviated)

This is the date and time the order is to begin. For Inpatient Medications orders, the Start Date/Time is initially assigned to the CLOSEST ADMINISTRATION TIME, NEXT ADMINISTRATION TIME or NOW (which is the login date/time of the order), depending on the value of the DEFAULT START DATE CALCULATION field in the INPATIENT WARD PARAMETERS file. Start Date/Time may not be entered prior to 7 days from the order's Login Date.

## • "STOP DATE/TIME:" (Regular)

This is the date and time the order will automatically expire. The system calculates the default Stop Date/Time for order administration based on the STOP TIME FOR ORDER site parameter.

The default date shown is the least of (1) the <IV TYPE> GOOD FOR HOW MANY DAYS site parameter (where <IV TYPE> is LVPs, PBs, etc.), (2) the NUMBER OF DAYS FOR IV ORDER field (found in the IV ADDITIVES file) for all additives in this order, (3) the DAY (nD) or DOSE (nL) LIMIT field (found in the PHARMACY ORDERABLE ITEM file) for the orderable item associated with this order or (4) the duration received from CPRS (if applicable). The Site Manager or Application Coordinator can change any field except duration.

For a one-time order, the ward parameter, DAYS UNTIL STOP FOR ONE-TIME, is accessed. When this parameter is not available, the system parameter, DAYS UNTIL STOP FOR ONE-TIME, will be used to determine the stop date. When neither parameter has been set, the ward parameter, DAYS UNTIL STOP DATE/TIME, will be used instead of the start and stop date being equal.

# • "**PROVIDER:**" (Regular and Abbreviated)

This identifies the provider who authorized the order. Only users identified as active Providers, who are authorized to write medication orders, may be selected.

# • "SELF MED:" (Regular and Abbreviated)

Identifies the order as one whose medication is to be given for administration by the patient. This prompt is only shown if the 'SELF MED' IN ORDER ENTRY field of the INPATIENT WARD PARAMETERS file is set to On.

# • "NATURE OF ORDER:"

This is the method the provider used to communicate the order to the user who entered or took action on the order. Nature of Orders is defined in CPRS. Written will be the default for new orders entered. When a new order is created due to an edit, the default will be Service Correction. The following table shows some Nature of Order examples.

Nature of Order	Description	Prompted for Signature in CPRS?	Chart Copy Printed?
Written	The source of the order is a written doctor's order	No	No
Verbal	A doctor verbally requested the order	Yes	Yes
Telephoned	A doctor telephoned the service to request the order	Yes	Yes
Service Correction	The service is discontinuing or adding new orders to carry out the intent of an order already received	No	No
Duplicate	This applies to orders that are discontinued because they are a duplicate of another order	No	Yes

Nature of	Description	Prompted for	Chart Copy
Order		Signature in CPRS?	Printed?
Policy	These are orders that are created as a matter of hospital policy	No	Yes

The Nature of Order abbreviation will display on the order next to the Provider's Name. The abbreviations will be in lowercase and enclosed in brackets. Written will display as [w], telephoned as [p], verbal as [v], policy as [i], electronically entered as [e], and service correction as [s]. If the order is electronically signed through the CPRS package <u>AND</u> the CPRS patch OR\*3\*141 is installed on the user's system, then [es] will appear next to the Provider's Name instead of the Nature of Order abbreviation.

#### **Example: New Order Entry**

Patient Information Dec 11, 2012@15:30:31 Page: 1 of 1 
 IPDCHLDTESTA, ANGUS
 Ward: ICU-M

 PID: 666-11-0022
 Room-Bed: 2114-1

 DOB: 03/05/78 (34)
 Combined and a Ward: ICU-M Ht(cm): 182.88 (10/10/12) Wt(kg): 86.36 (10/10/12) Admitted: 10/28/09 Sex: MALE Dx: UNKNOWN OBJECT IN ARM Last transferred: \*\*\*\*\*\*\* Allergies/Reactions: NKA Inpatient Narrative: Outpatient Narrative: Enter ?? for more actions Enter ?? for more actions PU Patient Record UpdateNO New Order EntryDA Detailed Allergy/ADR ListIN Intervention Menu VP View Profile Select Action: View Profile// View Profile Inpatient Order Entry Dec 11, 2012@15:31:18 Page: 1 of 2 
 IPDCHLDTESTA, ANGUS
 Ward:
 ICU-M

 PID:
 666-11-0022
 Room-Bed:
 2114-1

 DOB:
 03/05/78
 (34)
 2000
 Ht(cm): 182.88 (10/10/12) Wt(kg): 86.36 (10/10/12) Wt(kg). 664 Admitted: 10/28/09 Sex: MALE Dx: UNKNOWN OBJECT IN ARM Last transferred: \*\*\*\*\* CrCL: 114.2(est.) (CREAT:1.0mg/dL 10/10/12) BSA (m2): 2.09 - - - - - - - - - - A C T I V E - - - - -1 THEOPHYLLINE (INWOOD) TAB, SA C 11/26 12/26 A Give: 100mg PO TID - - - - - - - - N O N - V E R I F I E D - - -\_ \_ \_ \_ \_ \_ \_ \_ \_ C 12/11 01/10 N 2 DUODERM GEL Give: SMALL AMOUNT TOP BID C 12/10 01/09 N NF 3 MASTISOL LIQUID, TOP Give: ONE VIAL TOP QD-(EVERY DAY) ACETAMINOPHEN TAB P 10/24 11/23 N Δ Give: 325MG PO Q4H PRN Enter ?? for more actions -----report continues-----

#### **Example: New Order Entry (continued)**

---- PENDING-----------Enter ?? for more actions + PI Patient Information SO Select Order PU Patient Record Update NO New Order Entry Select Action: Next Screen// no New Order Entry Select DRUG: insulin Lookup: VA DRUG CLASS CLASSIFICATION INSULIN HS501 INSULIN Lookup: DRUG NATIONAL DRUG CLASS 2HS501HNS0LINHOMOLIN50/50 (NPH/REG)INJLILYHS5012HS501INSULINLISPROHUMAN100UNIT/MLHUMALOGHS5013HS501INSULINREGHUMAN100UNIT/MLNOVOLINHS5014HS501INSULINLISPROHUMAN100UNIT/MLNOVOLINHS501 N/F HS501 INSULIN REG HUMAN 100 UNIT/ML NOVOLIN R
HS501 INSULIN, ASPART, HUMAN 100 UNIT/ML INJ
HS501 INSULIN, GLARGINE, HUMAN 100 UNIT/ML INJ Ν HS501 VI HS501 N/F VISN Press <RETURN> to see more, '^' to exit this list, '^' to exit all lists, OR CHOOSE 1-5: 4 INSULIN, ASPART, HUMAN 100 UNIT/ML INJ HS501 VISN Restriction/Guideline(s) exist. Display? : (N/D): No// NO Enter RETURN to continue or '^' to exit: Now Processing Enhanced Order Checks! Please wait... Enhanced Order Checks cannot be performed for Local Drug: THEOPHYLLINE (INWOOD) 100MG SA TAB Reason: Drug not matched to NDF Press Return to continue... DOSAGE ORDERED: sliding scale You entered sliding scale is this correct? Yes// YES UNITS PER DOSE: 1// MED ROUTE: SUBCUTANEOUS// SQ SQ SCHEDULE: tid (TID) TID 09-13-17 1 2 TID II 3 TID-AC TID PRN 07-11-16 4 TID-PC 09-13-18 5 TID-SS 07-11-16 Press <RETURN> to see more,  $\ensuremath{\,^{\prime}}\xspace^{\prime}$  to exit this list, OR CHOOSE 1-5: 1 09-13-17 SCHEDULE TYPE: CONTINUOUS// CONTINUOUS ADMIN TIMES: 09-13-17// SPECIAL INSTRUCTIONS: 1> START DATE/TIME: DEC 11,2012@15:34// DEC 11,2012@15:34 STOP DATE/TIME: JAN 10,2013@18:00// JAN 10,2013@18:00 Expected First Dose: DEC 11,2012@17:00 PROVIDER: YARBER, KIM// 3232323 NON-VERIFIED UNIT DOSE Dec 11, 2 Dec 11, 2012015:34:21 Page: 1 of 2 IPDCHLDTESTA, ANGUS Ward: ICU-M PID: 666-11-0022 Room-Bed: 2114-1 Ht(cm): 182.88 (10/10/12) DOB: 03/05/78 (34) Wt(kg): 86.36 (10/10/12) (1) Orderable Item: INSULIN ASPART (NOVOLOG) INJ <DIN> Instructions: (2) Dosage Ordered: sliding scale (3)Start: 12/11/12 15:34 Duration:

#### **Example: New Order Entry (continued)**

(4) Med Route: SUBCUTANEOUS (5) Stop: 01/10/13 18:00 (6) Schedule Type: CONTINUOUS Schedule: TID (8) (9) Admin Times: 09-13-17
(10) Provider: YARBER,KIM (11) Special Instructions: U/D (12) Dispense Drug Inactive Date INSULIN, ASPART, HUMAN 100 UNIT/ML INJ 1 Enter ?? for more actions + Enter ?? for more actions ED Edit AC ACCEPT Select Item(s): Next Screen// ac ACCEPT W NATURE OF ORDER: WRITTEN// 
 NON-VERIFIED UNIT DOSE
 Dec 11, 2012@15:34:27
 Page: 1 of 2

 IPDCHLDTESTA, ANGUS
 Ward: ICU-M
 Ward: ICU-M

 PID: 666-11-0022
 Room-Bed: 2114-1
 Ht (cm): 182.88 (10/10/12)

 DOB: 03/05/78 (34)
 Wt (kg): 86.36 (10/10/12)
 \*(1)Orderable Item: INSULIN ASPART (NOVOLOG) INJ <DIN> Instructions: \*(2)Dosage Ordered: sliding scale (3)Start: 12/11/12 15:34 Duration: \*(4) Med Route: SUBCUTANEOUS (5) Stop: 01/10/13 18:00 (6) Schedule Type: CONTINUOUS \*(8) Schedule: TID (9) Admin Times: 09-13-17 Provider: YARBER,KIM [w] \*(10) (11) Special Instructions: U/D (12) Dispense Drug Inactive Date INSULIN, ASPART, HUMAN 100 UNIT/ML INJ 1 Enter ?? for more actions INSULIN, ASPART, HUMAN 100 UNIT/ML INJ 1 Enter ?? for more actions + DC Discontinue ED Edit HD (Hold) RN (Renew) FL Flag VF Verify AL Activity Logs Select Item(s): Next Screen// vf Verify ...a few moments, please..... Pre-Exchange DOSES: ORDER VERIFIED. Enter RETURN to continue or '^' to exit:

(This page included for two-sided copying.)

# 4.1.4.3. Detailed Allergy/ADR List

The Detailed Allergy/ADR List action displays a detailed listing of the selected item from the patient's Allergy/ADR List. Entry to the *Edit Allergy/ADR Data* option is provided with this list also.

# • Enter/Edit Allergy/ADR Data

Provides access to the Adverse Reaction Tracking (ART) package to allow entry and/or edit of allergy adverse reaction data for the patient. See the Allergy package documentation for more information on Allergy/ADR processing.

# • Select Allergy

Allows the user to view a specific allergy.

# 4.1.4.4. Intervention Menu

This option is only available to those users who hold the PSJ RPHARM key.

The Intervention Menu action allows entry of new interventions and existing interventions to be edited, deleted, viewed, or printed. Each kind of intervention will be discussed and an example will follow.

**Note**: Interventions can also be dynamically created in response to Order Checks for critical drug-drug interactions and allergy/ADRs. Refer to <u>Section 4.3 Order Checks</u>.

If a change is made to an intervention associated to an inpatient order made in response to critical drug-drug and/or allergy/ADR, the changes are reflected and displayed whenever interventions display.

New interventions entered via the Intervention Menu are at the patient level and are not associated with a particular order. Consequently, new entries made through this menu are not reflected in the OCI listing, the BCMA Display Order detail report, and do not cause highlighting in BCMA.

#### New: This option is used to add an entry into the APSP INTERVENTION file.

#### **Example: New Intervention**

Patient Information Sep 22, 2000 08:03:07 Page: 1 of 1 PSJPATIENT2,TWO Ward: 1 West <A> Ht(cm): 167.64 (04/21/99) PID: 000-00-0002 Room-Bed: A-6 DOB: 02/22/42 (58) Wt(kg): 85.00 (04/21/99) Sex: MALE Admitted: 09/16/99 Dx: TEST PATIENT Last transferred: \*\*\*\*\*\*\* Allergies - Verified: CARAMEL, CN900, LOMEFLOXACIN, PENTAMIDINE, PENTAZOCINE, CHOCOLATE, NUTS, STRAWBERRIES, DUST Non-Verified: AMOXICILLIN, AMPICILLIN, TAPE, FISH, FLUPHENAZINE DECANOATE Remote: Adverse Reactions: Inpatient Narrative: Inpatient narrative Outpatient Narrative: This is the Outpatient Narrative. This patient doesn't like waiting at the pickup window. He gets very angry. Enter ?? for more actions PU Patient Record Update NO New Order Entry DA Detailed Allergy/ADR List IN Intervention Menu VP View Profile Select Action: View Profile// IN Intervention Menu --- Intervention Menu ---PO Print Pharmacy Intervention DI Delete Pharmacy Intervention VP View Pharmacy Intervention Edit Pharmacy Intervention ED NE Enter Pharmacy Intervention Select Item(s): NE Enter Pharmacy Intervention Select APSP INTERVENTION INTERVENTION DATE: T SEP 22, 2000 Are you adding 'SEP 22, 2000' as a new APSP INTERVENTION (the 155TH)? No//  ${\bf Y}$ (Yes) APSP INTERVENTION PATIENT: **PSJPATIENT2,TWO** 02 - 22 - 42000000002 Ν SC VETERAN APSP INTERVENTION DRUG: WAR WARFARIN 10MG BL100 TAB 1 BL100 BL100 2 WARFARIN 10MG U/D TAB \*\*AUTO STOP 2D\*\* WARFARIN 2.5MG 3 TAB 4 WARFARIN 2.5MG U/D BL100 TAB \*\*AUTO STOP 2D\*\* WARFARIN 2MG BL100 TAB 5 Press <RETURN> to see more, '^' to exit this list, OR CHOOSE 1-5: 1 WARFARIN 10MG F PROVIDER: **PSJPROVIDER,ONE** PROV BL100 TAB INSTITUTED BY: PHARMACY// <Enter> PHARMACY INTERVENTION: ALLERGY RECOMMENDATION: NO CHANGE WAS PROVIDER CONTACTED: N NO RECOMMENDATION ACCEPTED: Y YES FINANCIAL COST: REASON FOR INTERVENTION: 1> ACTION TAKEN: 1> CLINICAL IMPACT: 1> FINANCIAL IMPACT: 1> Select Item(s):

• Edit: This option is used to edit an existing entry in the APSP INTERVENTION file.

#### **Example: Edit an Intervention**

Page: 1 of 1 Patient Information Sep 22, 2000 08:03:07 PSJPATIENT2, TWO Ward: 1 West <A> Ht(cm): 167.64 (04/21/99) PID: 000-00-0002 Room-Bed: A-6 DOB: 02/22/42 (58) Wt(kg): 85.00 (04/21/99) Sex: MALE Admitted: 09/16/99 Dx: TEST PATIENT Last transferred: \*\*\*\* Allergies - Verified: CARAMEL, CN900, LOMEFLOXACIN, PENTAMIDINE, PENTAZOCINE, CHOCOLATE, NUTS, STRAWBERRIES, DUST Non-Verified: AMOXICILLIN, AMPICILLIN, TAPE, FISH, FLUPHENAZINE DECANOATE Remote: Adverse Reactions: Inpatient Narrative: Inpatient narrative Outpatient Narrative: This is the Outpatient Narrative. This patient doesn't like waiting at the pickup window. He gets very angry. Enter ?? for more actions PU Patient Record Update DA Detailed Allergy/ADR List NO New Order Entry IN Intervention Menu VP View Profile Select Action: View Profile// IN Intervention Menu --- Intervention Menu ---DI PO Delete Pharmacy Intervention Print Pharmacy Intervention ED Edit Pharmacy Intervention VP View Pharmacy Intervention NE Enter Pharmacy Intervention Select Item(s): ED Edit Pharmacy Intervention Select INTERVENTION:T SEP 22, 2000 PSJPATIENT2, TWO WARFARIN 10MG INTERVENTION DATE: SEP 22,2000// <Enter> PATIENT: PSJPATIENT2, TWO// <Enter> PROVIDER: PSJPROVIDER, ONE // <Enter> PHARMACIST: PSJPHARMACIST, ONE // <Enter> DRUG: WARFARIN 10MG// <Enter> INSTITUTED BY: PHARMACY// <Enter> INTERVENTION: ALLERGY// <Enter> OTHER FOR INTERVENTION: 1> RECOMMENDATION: NO CHANGE// <Enter> OTHER FOR RECOMMENDATION: 1> WAS PROVIDER CONTACTED: NO// <Enter> PROVIDER CONTACTED: RECOMMENDATION ACCEPTED: YES// <Enter> AGREE WITH PROVIDER: <Enter> FINANCIAL COST: REASON FOR INTERVENTION: 1> ACTION TAKEN: 1> CLINICAL IMPACT: 1> FINANCIAL IMPACT: 1>

• **Delete:** This option is used to delete an entry from the APSP INTERVENTION file. The pharmacist may only delete an entry that was entered on the same day.

# **Example: Delete an Intervention**

Patient Information Sep 22, 2000	08:03:07 Page: 1 of 1
PSJPATIENT2,TWO Ward: 1 We	st <a></a>
PID: 000-00-0002 Room-Bed: A-6	Ht(cm): 167.64 (04/21/99)
DOB: 02/22/42 (58)	Wt(kg): 85.00 (04/21/99)
Sex: MALE	Admitted: 09/16/99
Dx: TEST PATIENT La	st transferred: *******
Allergies - Verified: CARAMEL, CN900, LOMEF	
CHOCOLATE, NUTS, ST	
Non-Verified: AMOXICILLIN, AMPICILL	
FLUPHENAZINE DECANO	ATE
Remote:	
Adverse Reactions:	
Inpatient Narrative: Inpatient narrative	
Outpatient Narrative: This is the Outpatien	
like waiting at the pickup window. He gets	/ery angry.
Enter ?? for more actions	
	Jew Order Entry
DA Detailed Allergy/ADR List IN	
VP View Profile	
Select Action: View Profile// IN Interven	zion Menu
Intervention	Menu
DI Delete Pharmacy Intervention PO	Drint Dharmany Interviention
-	View Pharmacy Intervention
NE Enter Pharmacy Intervention VP	view Pharmacy incervencion
Select Item(s): DI Delete Pharmacy Interve	tion
You may only delete entries entered on the	
Tou may only detece entities entered on the	ullent day.
Select APSP INTERVENTION INTERVENTION DATE:	<b>T</b> SEP 22, 2000 PSJPATIENT2.TWO
WARFARIN 10MG	- 011 12, 2000 1001/111/12/11/0
SURE YOU WANT TO DELETE THE ENTIRE ENTRY? Y	S

• View: This option is used to display Pharmacy Interventions in a captioned format.

#### **Example: View an Intervention**

Patient Information Sep 22, 2000 08:03:07 1 of Page: 1 PSJPATIENT2, TWO Ward: 1 West <A> PID: 000-00-0002 Room-Bed: A-6 Ht(cm): 167.64 (04/21/99) Wt(kg): 85.00 (04/21/99) DOB: 02/22/42 (58) Sex: MALE Admitted: 09/16/99 Dx: TEST PATIENT Last transferred: \*\*\*\* Allergies - Verified: CARAMEL, CN900, LOMEFLOXACIN, PENTAMIDINE, PENTAZOCINE, CHOCOLATE, NUTS, STRAWBERRIES, DUST Non-Verified: AMOXICILLIN, AMPICILLIN, TAPE, FISH, FLUPHENAZINE DECANOATE Remote: Adverse Reactions: Inpatient Narrative: Inpatient narrative Outpatient Narrative: This is the Outpatient Narrative. This patient doesn't like waiting at the pickup window. He gets very angry. Enter ?? for more actions PU Patient Record Update NO New Order Entry DA Detailed Allergy/ADR List IN Intervention Menu VP View Profile Select Action: View Profile// IN Intervention Menu --- Intervention Menu ---Delete Pharmacy Intervention PO DI Print Pharmacy Intervention VP View Pharmacy Intervention Edit Pharmacy Intervention ED NE Enter Pharmacy Intervention Select Item(s):VP View Pharmacy Intervention Select APSP INTERVENTION INTERVENTION DATE: T SEP 22, 2000 PSJPATIENT2, TWO WARFARIN 10MG ANOTHER ONE: <Enter> INTERVENTION DATE: SEP 22, 2000 PATIENT: PSJPATIENT2, TWO PROVIDER: PSJPROVIDER, ONE PHARMACIST: PSJPHARMACIST, ONE DRUG: WARFARIN 10MG INSTITUTED BY: PHARMACY RECOMMENDATION: NO CHANGE INTERVENTION: ALLERGY WAS PROVIDER CONTACTED: NO RECOMMENDATION ACCEPTED: YES

• **Print:** This option is used to obtain a captioned printout of Pharmacy Interventions for a certain date range. It will print out on normal width paper and can be queued to print at a later time.

#### **Example: Print an Intervention**

Patient Information Sep 22, 2000 08:03:07 Page: 1 of 1 
 PID: 000-00-0002
 Ward: 1 West

 PID: 000-00-0002
 Room-Bed: A-6

 Ht(cm): 167.64 (04/21/99)

 DOB: 02/22/42 (58)

 Wt(kg): 85 00 (04/21/00)
 PSJPATIENT2, TWO Admitted: 09/16/99 Sex: MALE Dx: TEST PATIENT Last transferred: \*\*\*\*\*\* Allergies - Verified: CARAMEL, CN900, LOMEFLOXACIN, PENTAMIDINE, PENTAZOCINE, CHOCOLATE, NUTS, STRAWBERRIES, DUST Non-Verified: AMOXICILLIN, AMPICILLIN, TAPE, FISH, FLUPHENAZINE DECANOATE Remote: Adverse Reactions: Inpatient Narrative: Inpatient narrative Outpatient Narrative: This is the Outpatient Narrative. This patient doesn't like waiting at the pickup window. He gets very angry. Enter ?? for more actions PU Patient Record UpdateNO New Order EntryDA Detailed Allergy/ADR ListIN Intervention Meri IN Intervention Menu VP View Profile Select Action: View Profile// IN Intervention Menu --- Intervention Menu ---PO Print Pharmacy Intervention VP View Pharmacy Intervention DI Delete Pharmacy Intervention ED Edit Pharmacy Intervention NE Enter Pharmacy Intervention Select Item(s): PO Print Pharmacy Intervention \* Previous selection: INTERVENTION DATE equals 7/2/96 START WITH INTERVENTION DATE: FIRST// T (SEP 22, 2000) GO TO INTERVENTION DATE: LAST// T (SEP 22, 2000) DEVICE: **<Enter>** NT/Cache virtual TELNET terminal Right Margin: 80// PHARMACY INTERVENTION LISTING SEP 22,2000 09:20 PAGE 1 -----INTERVENTION: ALLERGY INTERVENTION DATE: SEP 22,2000 PATIENT: PSJPATIENT2,TWO PROVIDER: PSJPROVIDER,ONE PHARMACIST: PSJPHARMACIST,ONE INSTITUTED BY: PHARMACY RECOMMENDATION: NO CHANGE WAS PROVIDER CONTACTED: NO RECOMMENDATION ACCEPTED: YES PROVIDER CONTACTED: \_\_\_\_\_ SUBTOTAL 1 1 SUBCOUNT \_\_\_\_\_ TOTAL 1 COUNT 1

# 4.1.4.5. View Profile

The View Profile action allows selection of a Long, Short, or NO profile for the patient. The profile displayed in the *Inpatient Order Entry* and *Non-Verified/Pending Orders* options will include IV and Unit Dose orders. The long profile shows all orders, including discontinued and expired orders. The short profile displays recently discontinued/expired orders based on HOURS OF RECENTLY DC/EXPIRED parameter values found in the system and ward parameter files.

#### **Example: Profile View**

Inpatient Order Entry	Jun 12, 2006@23:1	2:54		Page	: 1 0:	f 1
PSJPATIENT11, ONE PID: 000-55-3421	Ward: 2ASM					
	Room-Bed: 102-1					)
DOB: 12/02/23 (82)			Wt(ko	g):	(	)
Sex: MALE		Adr	nitted:	12/11/	01	
Dx: HE IS A PAIN.	Last t	ranst	ferred:	12/11/	01	
CrCL: <not found=""></not>		BSA	A (m2):		_	
	A C T I V E					
1 CEFAZOLIN 1 GM		С	06/12	06/22	Н	
in 5% DEXTROSE 50 ML (	28H					
2 CIMETIDINE TAB		С	06/12	07/12	A	
Give: 300MG PO BID						
3 FUROSEMIDE TAB		С	06/01	06/15	HP	
Give: 40MG PO QAM						
N	ON-VERIFI	ΕD				
4 CAPTOPRIL TAB		С	06/14	06/28	Ν	
Give: 25MG PO BID						
	- PENDING					
5 HEPARIN/DEXTROSE INJ, S	SOLN	?	* * * * *	****	P	
Give: IV						
6 LACTULOSE SYRUP		?	* * * * *	* * * * *	P NF	
Give: 10GM/15ML PO H						
7 LACTULOSE SYRUP		?	* * * * *	* * * * *	P NF	
Give: 10GM/15ML PO H	BID PRN					
RECENTLY	DISCONTINUED/EXP		•			
8 FOLIC ACID TAB		С	06/14	06/16	D	
Give: 1MG PO QAM						
9 GENTAMICIN 80 MG		С	06/12	06/12	DE	
in 5% DEXTROSE 100 ML	Q8H					
10 ISONIAZID TAB		С	04/03	04/17	DF	
Give: 300MG PO QD						
11 POTASSIUM CHLORIDE 10N		С	06/12	06/12	DA	
in 5% DEXTROSE 1000 MI						
12 POTASSIUM CHLORIDE 40		С	06/12	06/12	DD	
in 5% DEXTROSE 250 ML	120 ml/hr					
13 PROPRANOLOL TAB		С	06/15	06/20	DP	
Give: 40MG PO Q6H						
14 THIAMINE TAB		С	04/03	04/17	Е	
Give: 100MG PO BID						
Enter ?? for more actio						
PI Patient Information PU Patient Record Update	SO Sel	ect (	Order			
PU Patient Record Update	NO New	Orde	er Entr	Y		

The HOURS OF RECENTLY DC/EXPIRED field (#7) has been created in the INPATIENT WARD PARAMETERS file (#59.6). The Inpatient Medications profiles will display the recently discontinued/expired orders that fall within the number of hours specified in this field. The value defined in this field will take precedence over the Inpatient System parameter. The inpatient ward parameter allows for a minimum value of one (1) hour and a maximum value of one hundred twenty (120) hours. The Inpatient Ward Parameters Edit [PSJ IWP EDIT] option allows the user to edit this new ward parameter. If this parameter is not set the software will use the value in the HOURS OF RECENTLY DC/EXPIRED field (#26.8) in the PHARMACY SYSTEM file (#59.7). If neither parameter is set the software will default to twenty-four (24) hours.

The HOURS OF RECENTLY DC/EXPIRED field (#26.8) has been created in the PHARMACY SYSTEM file (#59.7). The Inpatient Medications profiles will display the recently discontinued/expired orders that fall within the number of hours specified in this field. This parameter allows for a minimum value of one (1) hour and a maximum value of one hundred twenty (120) hours. The Systems Parameters Edit [PSJ SYS EDIT] option includes the ability for a user to edit this inpatient site parameter. If neither parameter is set the software will default to twenty-four (24) hours.

On the medication profile in the status column, the codes and the action they represent are as follows:

Order Status: The current status of the order. These statuses include:

- A Active
- N Non-Verified
- O On Call (IV orders only)
- I Incomplete
- HP Placed on hold by provider through CPRS
- H Placed on hold via backdoor Pharmacy
- E Expired
- DP Discontinued by provider through CPRS
- DE Discontinued due to edit via backdoor Pharmacy (Unit Dose orders only)
- D Discontinued via backdoor Pharmacy (IV & UD); discontinued due to edit via backdoor Pharmacy (IV)

The Status column will also display some additional discontinue type actions performed on the order. The codes and the action they represent are as follows:

- DF Discontinued due to edit by a provider through CPRS
- DD Auto discontinued due to death
- DA Auto discontinued due to patient movements

Sets of Complex Orders with a status of "Pending" or "Non-Verified" will be grouped together in the Profile View. They appear as one numbered list item, as shown in the following examples. Once these orders are made active, they will appear individually in the Profile View, with a status of "Active". If a Unit Dose order has been verified by nursing but has not been verified by pharmacy, it will be listed under the ACTIVE heading with an arrow (->) to the right of its number. A CPRS Med Order will have a "DONE" priority and will display a "d" to the right of the number on all profiles. These orders will display with active orders under the Active header until the pharmacist verifies them.

Orders may be selected by choosing the Select Order action, or directly from the profile using the number displayed to the left of the order. Multiple orders may be chosen by entering the numbers for each order to be included, separated by commas (e.g., 1,2,3), or a range of numbers using the dash (e.g., 1-3).



# **Note:** The START DATE and DRUG sort may be reversed using the INPATIENT PROFILE ORDER SORT field in the INPATIENT USER PARAMETERS file.

# Example: Pending Complex Order in Profile View

Inpatient Order Entry	Mar 07, 2004@13:03:55	Page: 1 of 1
PSJPATIENT1,ONE PID: 000-00-0001 DOB: 08/18/20 (81)	Ward: 1 EAST Room-Bed: B-12 Ht(cm): Wt(kg):	
Sex: MALE		: 03/03/04
Dx: TESTING	Last transferred:	
CrCL: <not found=""></not>	BSA (m2):	
1 CAPTOPRIL TAB Give: 25MG PO QDAI CAPTOPRIL TAB Give: 50MG PO BID CAPTOPRIL TAB Give: 100MG PO TID	LY ? ***** ? *****	***** P ***** P ***** P
Enter ?? for more	actions	
PI Patient Information PU Patient Record Update Select Action: Next Screen//		ry

#### Example: Non-Verified Complex Order in Profile View

Inpatient Order Entry	Mar 07, 2004@13:03:55	Page: 1 of 1
PSJPATIENT1, ONE	Ward: 1 EAST	
	Room-Bed: B-12 Ht(cm)	.): ( )
DOB: 08/18/20 (81)	Wt(kg)	
Sex: MALE		d: 03/03/04
Dx: TESTING	Last transferred	
CrCL: <not found=""></not>	BSA (m2)	):
	N-VERIFIED COMP	
1 CAPTOPRIL TAB		6 03/27 N
Give: 25MG PO QDAII		
CAPTOPRIL TAB	C 03/28	8 03/29 N
Give: 50MG PO BID		0 00/01
CAPTOPRIL TAB	C 03/30	0 03/31 N
Give: 100MG PO TID		
Enter ?? for more a	actions	
PI Patient Information	SO Select Order	
PU Patient Record Update	NO New Order Ent	
Select Action: Next Screen//	NO NEW OLDEL LIN	

#### Example: Active Complex Order in Profile View

Inpatie	nt Order Entry	Mar 07, 2004@	215:00:05	5	Page	:	1 of	1	
PSJPATI	ENT1,ONE	Ward: 1 EA	AST						
		Room-Bed: B-12	2	Ht(cm):		(	)		
	08/18/20 (81)			Wt(kg):			)		
Sex:	MALE			dmitted:					
	TESTING	Lá	ast trans			* *			
CrCL:	<not found=""></not>		BS	SA (m2):		_			
		A C T ]	U U E						
1	CAPTOPRIL TAB		С	03/26	03/27	А			
	Give: 25MG PO QDAI	LY							
2	CAPTOPRIL TAB		С	03/28	03/29	A			
	Give: 50MG PO BID								
3	CAPTOPRIL TAB		С	03/30	03/31	A			
	Give: 100MG PO TID								
	Estern 22 fam.mar								
DT D.L	Enter ?? for more		0 - 1 +	0					
	ient Information		Select						
	ient Record Update	NO	New Ord	ier Entr	У				
Serect 1	Action: Next Screen//								

## 4.1.4.5. Patient Information

The Patient Information screen is displayed for the selected patient. This header contains the patient's demographic data, while the list area contains the Allergy/Adverse Reaction data, and Pharmacy Narratives. If an outpatient is selected, all future appointments in clinics that allow Inpatient Medications unit dose orders will display in the list area, too.

#### **Example: Patient Information**

```
        Patient Information
        Feb 28, 2011@09:15:52
        Page:
        1 of
        1

        BCMA,EIGHTYNINE-PATIENT
        Ward:
        BCMA
        A
        A

        PID:
        666-33-0089
        Room-Bed:
        13-A
        Ht(cm):
        ( )

        DOB:
        04/07/35
        (75)
        Wt(kg):
        ( )

                                                                Wt(kg).
Admitted: 02/08/02
     Sex: FEMALE
      Dx: BROKEN LEG
                                                                 Last transferred: *******
Allergies - Verified: STRAWBERRIES
            Non-Verified:
                      Remote: No remote data available
    Adverse Reactions:
 Inpatient Narrative:
Outpatient Narrative:
                Enter ?? for more actions
PU Patient Record Update NO New Order Entry
DA Detailed Allergy/ADR List IN Intervention Me
DA Detailed Allergy/ADR List
                                                                 IN Intervention Menu
VP View Profile
Select Action: View Profile//
```

## 4.1.4.6. Select Order

The Select Order action is used to take action on a previously entered order by selecting it from the profile, after the patient is selected and length of profile is chosen.

# Example: Selecting and Displaying an Order

Inpatient (	Order Entry	Mar 07, 200	2@13:10	0:28		Page	:	1 of	1	
PSJPATIENT1	1,ONE	Ward: 1								
PID: 000	0-00-0001	Room-Bed: B-	12	H	:(cm):		(	)		
DOB: 08/	/18/20 (81)			M	t(kg):		(			
Sex: MAI						05/03/				
Dx: TES			Last ti							
CrCL: <no< td=""><td>ot Found&gt;</td><td></td><td></td><td>BSA</td><td>(m2):</td><td></td><td>_</td><td></td><td></td><td></td></no<>	ot Found>			BSA	(m2):		_			
		A C T								
	5% DEXTROSE 50 ML	125 ml/hr								
	PIRIN CAP,ORAL Give: 325MG PO QID			С	03/07	03/08	A			
3 CEI	PHAPIRIN 1 GM			C	03/04	03/09	А			
	DEXTROSE 5% IN N.									
4 in	DEXTROSE 10% 1000	ML 125 ml/hr		?	* * * * *	****	Ρ			
л	Enter ?? for more a	ctions								
		S	0 5010	act O	rder					
	t Record Update		O New			7				
	ion: Quit// 2	14	0 110 W	oruc.	L DIICT	ź				
			report	cont	inues					

#### Example: Selecting and Displaying an Order (continued)

ACTIVE UNIT DOSE	Mar 07, 2002@13:10:4	6 Pac	ge: 1 of 2	
PSJPATIENT1,ONE PID: 000-00-0001 DOB: 08/18/20 (81)	Ward: 1 EAST Room-Bed: B-12	Ht(cm): Wt(kg):	()	
<pre>*(1)Orderable Item: ASPIRIN</pre>	CAP,ORAL		<din></din>	
Duration: *(4) Med Route: ORAL		*(3)Start:	03/07/02 13:10	
BCMA ORDER LAST ACTION: 03/0 (6) Schedule Type: CONTINUO *(8) Schedule: QID (9) Admin Times: 09-13-17 *(10) Provider: PSJPROVI (11) Special Instructions:	US -21	*(5) Stop:	03/08/02 24:00	
(12) Dispense Drug		U/D	Inactive Date	
ASPIRIN BUFFERED 325MG		1		
+ Enter ?? for more				
HD Hold RN	Edit Renew (Verify) /	AL Activit	/ Logs	

#### **Example: Order View For An Outpatient With Inpatient Orders**

ACTIVE UNIT DOSE Nov 28, 2003@10:55:4	7 Page: 1 of 2
PSJPATIENT3,THREE Clinic: CLINIC (PAT) PID: 000-00-0003 Clinic Date: 10/31/03 08: DOB: 02/01/55 (48)	
*(1)Orderable Item: CAPTOPRIL TAB Instructions:	<din></din>
*(2)Dosage Ordered: 25MG	*(3)Start: 10/31/03 08:00
*(4) Med Route: ORAL (BY MOUTH)	*(5) Stop: 11/29/03 12:56
<pre>(6) Schedule Type: CONTINUOUS *(8) Schedule: BID (9) Admin Times: 08-20 *(10) Provider: PSJPROVIDER,ONE [s] (11) Constant Instrumentations</pre>	DURATION:
(11) Special Instructions:	
(12) Dispense Drug	U/D Inactive Date
CAPTOPRIL 25MG TABS	1
+ Enter ?? for more actions	
DC Discontinue ED Edit HD Hold RN Renew FL Flag VF (Verify) Select Item(s): Next Screen//	AL Activity Logs

The list area displays detailed order information and allows actions to be taken on the selected Unit Dose order. A number displayed to the left of the field name identifies fields that may be edited. If a field, marked with an asterisk (\*) next to its number, is edited, it will cause this order to be discontinued and a new one created. If a pending order is selected, the system will determine any default values for fields not entered through CPRS and display them along with the data entered by the provider.

The BCMA ORDER LAST ACTION field will only display when an action has been performed through BCMA on this order. This information includes the date and time of the action and the BCMA action status. If an asterisk (\*) appears after the BCMA status, this indicates an action was taken on the prior order that is linked to this order. Actions, displayed in the Action Area, enclosed in parenthesis are not available to the user. In the example above, the action Verify is not available to the user since it was previously verified. If an order was placed for an Outpatient for a clinic appointment date/time for an appropriate clinic, the Order View screen will display the Clinic and the Clinic Date and Time.

Only users with the appropriate keys will be allowed to take any available actions on the Unit Dose or IV order. (See p. 69 under IV.)

# 4.1.5. Order Actions

The Order Actions are the actions available in the Action Area of the List Manager Screen. These actions pertain to the patient's orders and include editing, discontinuing, verifying, etc.

# 4.1.5.1. Discontinue

When an order is discontinued, the order's Stop Date/Time is changed to the date/time the action is taken. An entry is placed in the order's Activity Log recording who discontinued the order and when the action was taken. Pending and Non-verified orders are deleted when discontinued and will no longer appear on the patient's profile. Please see the Patient Profile section of this document for more discussion about the discontinued statuses available and screen captures of how they appear.



**Note:** Any orders placed through the Med Order Button cannot be discontinued.

## Example: Discontinue an Order

Inpatient Order Entry PSJPATIENT1,ONE	Sep 28, 2000 13:32 Ward: 1 EAST	2:18	Page:	1 of	1
PID: 000-00-0001	Room-Bed: B-12	Ht(cm):	(	)	
DOB: 08/18/20 (80)			(	)	
Sex: MALE		Admitted:			
Dx: TESTING	Last ti	cansferred:			
CrCL: <not found=""></not>		BSA (m2):			
1 MULTIVITAMINS 1 ML	A C T I V E -	с 09/27			
in 0.9% NACL 500 M		C 09/27	10/02 A		
	PENDING				
2 AMPICILITN CAP		? *****	**** P		
Give: 500MG PO Q	ID				
3 AMPICILLIN INJ		? *****	**** P		
Give: 1MG IVPB Q	ID				
4 PROPRANOLOL TAB		? *****	**** P		
Give: 10MG PO TI	)				
Enter ?? for more					
PU Patient Record Update	NO New	Order Entr	У		
Select Action: Quit// 2					
	report	continues-			

#### Example: Discontinue an Order (continued)

PENDING UNIT DOSE (ROUTINE) Sep 28, 2000 13:33:17 Page: 1 of 2
PSJPATIENT1, ONE Ward: 1 EAST
PID: 000-00-0001 Room-Bed: B-12 Ht(cm): ( )
DOB: 08/18/20 (80) Wt(kg): ( )
Sex: MALE Admitted: 05/03/00
Dx: TESTING Last transferred: *******
*(1)Orderable Item: AMPICILLIN CAP
Instructions:
*(2)Dosage Ordered: 500MG
Duration: (3)Start: 09/27/00 15:00
*(4) Med Route: ORAL REQUESTED START: 09/27/00 09:00
(5) Stop: 10/11/00 24:00
(6) Schedule Type: CONTINUOUS
*(8) Schedule: QID
(9) Admin Times: 01-09-15-20
*(10) Provider: PSJPROVIDER,ONE [w]
(11) Special Instructions:
(12) Dispense Drug U/D Inactive Date
AMPICILLIN 500MG CAP 1
+ Enter ?? for more actions
DC Discontinue ED Edit AL Activity Logs
HD (Hold) RN (Renew)
FL Flag VF Verify
Select Item(s): Next Screen// DC Discontinue
Do you want to discontinue this order? Yes// <b><enter></enter></b> (Yes)
NATURE OF ORDER: WRITTEN// <b>Enter&gt;</b>
Requesting PROVIDER: PSJPROVIDER, ONE // <b><enter></enter></b> PROVORDER DISCONTINUED!
Select DRUG:

When an action of DC (Discontinue) is taken on one child order that is part of a Complex Order, a message will display informing the user that the order is part of a Complex Order, and the user is prompted to confirm that the action will be taken on all of the associated child orders.

#### **Example: Discontinue a Complex Order**

ACTIVE UNIT DOSE	Feb 25, 2004@21:25:50	0 Pa	ge: 1 o:	£ 2
PSJPATIENT1,ONE PID: 000-00-0001 DOB: 08/18/20 (80)	Ward: 1 EAST Room-Bed: B-12	Ht(cm): Wt(kg):	(	)
*(1)Orderable Item: ASPIRIN T Instructions:	AB			<din></din>
*(2)Dosage Ordered: 650MG Duration: *(4) Med Route: ORAL		*(3)Start:	03/26/01	14:40
<ul> <li>(6) Schedule Type: CONTINUC</li> <li>*(8) Schedule: QDAILY</li> <li>(9) Admin Times: 1440</li> <li>*(10) Provider: PSJPROVI</li> <li>(11) Special Instructions:</li> </ul>		*(5) Stop:	03/28/01	24:00
(12) Dispense Drug		U/D	Inactive 1	Date
ASPIRIN BUFFERED 325MG		2		
+ Enter ?? for more a DC Discontinue ED HD Hold RN FL Flag VF Select Item(s): Next Screen// Select Item(s): Next Screen//	(Edit) Renew (Verify)	AL Activ	ity Logs	
	report con	ntinues		

#### **Example:** Discontinue a Complex Order (continued)

```
This order is part of a complex order. If you discontinue this order the
following orders will be discontinued too (unless the stop date has already
been reached).

Press Return to continue... <Enter>

CAPTOPRIL TAB C 03/26 03/27 N

Give: 25MG PO QDAILY

CAPTOPRIL TAB C 03/26 03/29 N

Give: 100MG PO TID

Press Return to continue... <Enter>
```

Do you want to discontinue this series of complex orders? Yes//

# 4.1.5.2. Edit

This action allows modification of any field shown on the order view that is preceded by a number in parenthesis (#).

#### **Example: Edit an Order**

ACTIVE UNIT DOSE	Sep 13, 2000 15:20:4	12 Pa	age: 1 of 2
PSJPATIENT1, ONE	Ward: 1 EAST		
	Room-Bed: B-12		
DOB: 08/18/20 (80)		Wt(kg):	()
*(1)Orderable Item: AMPICILI	IN CAP		
Instructions:			
*(2)Dosage Ordered: 500MG			
Duration:		*(3)Start:	: 09/07/00 15:00
*(4) Med Route: ORAL			
		*(5) Stop:	: 09/21/00 24:00
(6) Schedule Type: CONTINU	OUS		
*(8) Schedule: QID			
(9) Admin Times: 01-09-1			
*(10) Provider: PSJPROV	IDER,ONE [es]		
(11) Special Instructions:			
(12) Dispense Drug		U/D	Inactive Date
AMPICILLIN 500MG CAP		1	
+ Enter ?? for more	actions		
DC Discontinue ED	Edit	AL Activit	ty Logs
HD Hold RN	Renew		
FL Flag VF	Verify		
Select Item(s): Next Screen/	/		

If a field marked with an asterisk (\*) to the left of the number is changed, the original order will be discontinued, and a new order containing the edited data will be created. The Stop Date/Time of the original order will be changed to the date/time the new edit order is accepted. The old and new orders are linked and may be viewed using the History Log function. When the screen is refreshed, the field(s) that was changed will now be shown in **blinking reverse video** and "This change will cause a new order to be created" will be displayed in the message window.

**Note:** The first time a field marked with an asterisk (\*) is selected for editing, if CPRS Provider Overrides and/or Pharmacist Interventions exist for the order, entering Y (Yes) at the prompt: "Order Check Overrides/Interventions exist for this order. Display? (Y/N)? Y//" displays the following

Heading information first, followed by a summary of the Current CPRS Order Checks overridden by the Provider, as well as the Overriding Provider, plus title, Override Entered By, plus title, Date/Time Entered, and the Override Reason.

Example: Edit an Order with Provider Overrides/Interventions

\_\_\_\_\_ \*\* Current Provider Overrides for this order \*\* \_\_\_\_\_ Overriding Provider: PSJPROVIDER, ONE (PROVIDER) Override Entered By: PSJPROVIDER, ONE (PROVIDER) Date/Time Entered: 07/11/11 09:45 Override Reason: testing functionality of PO & PI CRITICAL drug-drug interaction: TAMOXIFEN CITRATE 10MG TAB and WARFARIN NA (GOLDEN STATE) 1MG TAB [ACTIVE] - The concurrent use of tamoxifen or toremifene may increase the effects of anticoagulants. - Monograph Available SIGNIFICANT drug-drug interaction: TAMOXIFEN CITRATE 10MG TAB and THIORIDAZINE HCL 10MG TAB [UNRELEASED] - Concurrent use of inhibitors of CYP P-450-2D6 may decrease the effectiveness of tamoxifen in preventing breast cancer recurrence. Concurrent use of amiodarone or thioridazine may increase the risk of potentially life-threatening cardiac arrhythmias, including torsades de pointes. - Monograph Available Press RETURN to Continue or '^' to Exit : \*\* Current Pharmacist Interventions for this order \*\* \_\_\_\_\_ Intervention Date/Time: 07/11/11 09:50 Pharmacist: PSJPHARMACIST, ONE Drug: TAMOXIFEN CITRATE 10MG TAB Instituted By: PHARMACY Intervention: CRITICAL DRUG INTERACTION Originating Package: INPATIENT

(This page included for two-sided copying.)

Once a Complex Order is made active, the following fields may <u>not</u> be edited:

- ADMINISTRATION TIME
- Any field where an edit would cause a new order to be created. These fields are denoted with an asterisk in the Detailed View of a Complex Order.

If a change to one of these fields is necessary, the Complex Order must be discontinued and a new Complex Order must be created.

#### Example: Edit an Order

NON-VERIFIED UNIT DOSE Sep 13,	2000 15:26:46 Page: 1 of 2
PSJPATIENT1, ONE Ward	: 1 EAST
PID: 000-00-0001 Room-Bed	: B-12 Ht(cm): ()
DOB: 08/18/20 (80)	Wt(kg):()
*(1)Orderable Item: AMPICILLIN CAP	
Instructions:	
*(2)Dosage Ordered: 500MG	
Duration:	*(3)Start: 09/13/00 20:00
*(4) Med Route: ORAL	
	*(5) Stop: 09/27/00 24:00
(6) Schedule Type: CONTINUOUS	
*(8) Schedule: QID	
(9) Admin Times: 01-09-15-20	
* (10) Provider: PSJPROVIDER, ONE	
(11) Special Instructions:	
(12) Dispense Drug	U/D Inactive Date
AMPICILLIN 500MG CAP	1
+ This change will cause a new	w order to be created.
ED Edit	AC ACCEPT
Select Item(s): Next Screen//	

If the ORDERABLE ITEM or DOSAGE ORDERED fields are edited, the Dispense Drug data will not be transferred to the new order. If the Orderable Item is changed, data in the DOSAGE ORDERED field will not be transferred. New Start Date/Time, Stop Date/Time, Login Date/Time, and Entry Code will be determined for the new order. Changes to other fields (those without the asterisk) will be recorded in the order's activity log.

If the Dispense Drug or Orderable Item has a non-formulary status, this status will be displayed on the screen as "\*N/F\*" beside the Dispense Drug or Orderable Item.

If the DISPENSE DRUG is edited, an entry in the order's activity log is made to record the change.

# 4.1.5.3. Verify

Orders must be accepted and verified before they can become active and are included on the pick list, BCMA VDL, etc. If AUTO-VERIFY is enabled for the pharmacist, new orders immediately become active after entry or finish (pending orders entered through CPRS). Orders verified by nursing prior to pharmacy verification are displayed on the profile under the active header marked with an arrow (->) to the right of the order number.

When an action of VF (Verify) is taken on one child order that is part of a Complex Order, a message will display informing the user that the order is part of a Complex Order, and the user is prompted to confirm that the action will be taken on all of the associated child orders.

**Note:** Orders that have been accepted by the pharmacist will appear on the BCMA VDL if verified by a nurse.

**Note:** AUTO-VERIFY is controlled by the ALLOW AUTO-VERIFY FOR USER field in the INPATIENT USER PARAMETERS file. For more information on the Auto-Verify function, see the Edit User Parameters section of the Pharmacy Supervisor Manual.

**Note:** The user will not be allowed to finish an order that contains a schedule that is considered to be non-standard. Schedules must be selected from the ADMINISTRATION SCHEDULE file, with the following exceptions:

- a. Schedule containing PRN: (Ex. TID PC PRN). If the schedule contains PRN, the base schedule must be in the ADMINISTRATION SCHEDULE file.
- b. Day of week schedules (Ex. MO-FR or MO-FR@0900)
- c. Admin time only schedules (Ex. 09-13)

If the Dispense Drug or Orderable Item has a non-formulary status, this status will be displayed on the screen as "\*N/F\*" beside the Dispense Drug or Orderable Item.

# Example: Verify an Order

Inpatient Order Entry	Mar 07, 2002@13:03	:55	Page:	1 of	1
PSJPATIENT1, ONE	Ward: 1 EAST				
PID: 000-00-0001 DOB: 08/18/20 (81)	Room-Bed: B-12	Ht(cm):	(	)	
				)	
Sex: MALE		Admitted:			
Dx: TESTING	Last tr	ansferred:			
CrCL: <not found=""></not>		BSA (m2):			
1 d->in 5% DEXTROSE 50 ML	A C T I V E -				
2 CEPHAPTRIN 1 GM	125 111/111	C 03/08			
in DEXTROSE 5% IN N.	SALTHE 1000 MI OTD	05/04	03/09 A		
3 d->ASPIRIN CAP,ORAL	SALINE 1000 ML QID	0 03/07	03/07 F		
Give: 650MG PO NOW		0 03/07	03/07 E		
	PENDING				
4 in DEXTROSE 10% 1000			**** P		
1 111 221111002 1000 1000	112 120 112, 112	•	-		
Enter ?? for more					
PI Patient Information	SO Sele	ct Order			
PU Patient Record Update	NO New	Order Entr	Y		
Select Action: Quit// 3					
	-report continues				
	-report continues				

#### **Example: Verify an Order (continued)**

EXPIRED UNIT DOSE (DONE) Mar 07, 2002@13:05	:07 Pa	age: 1 of 2
PSJPATIENT1,ONE Ward: 1 EAST		-
PID: 000-00-0001 Room-Bed: B-12	Ht(cm):	( )
DOB: 08/18/20 (81)	Wt (kg) :	()
*(1)Orderable Item: ASPIRIN CAP,ORAL		<din></din>
Instructions: 650MG		
*(2)Dosage Ordered: 650MG		
Duration:	*(3)Start:	: 03/07/02 12:57
*(4) Med Route: ORAL (BY MOUTH)		
BCMA ORDER LAST ACTION: 03/07/02 12:59 Given	*(5) Stop:	: 03/07/02 12:57
(6) Schedule Type: ONE TIME		
*(8) Schedule: NOW		
(9) Admin Times:		
*(10) Provider: PSJPROVIDER,ONE [es]		
(11) Special Instructions:		
	(	
(12) Dispense Drug	U/D	Inactive Date
ASPIRIN BUFFERED 325MG TAB	1	
+ Enter ?? for more actions	-	
+ Enter ?? for more actions DC (Discontinue) ED (Edit)	1 AL Activit	
+ Enter ?? for more actions DC (Discontinue) ED (Edit) HD (Hold) RN (Renew)	-	
+ Enter ?? for more actions DC (Discontinue) ED (Edit) HD (Hold) RN (Renew) FL Flag VF Verify	-	
+ Enter ?? for more actions DC (Discontinue) ED (Edit) HD (Hold) RN (Renew)	-	
+ Enter ?? for more actions DC (Discontinue) ED (Edit) HD (Hold) RN (Renew) FL Flag VF Verify Select Item(s): Next Screen// VF Verify	AL Activit	
+ Enter ?? for more actions DC (Discontinue) ED (Edit) HD (Hold) RN (Renew) FL Flag VF Verify Select Item(s): Next Screen// VF Verify WARNING: Dosage Ordered and Dispense Units do not	AL Activit	
+ Enter ?? for more actions DC (Discontinue) ED (Edit) HD (Hold) RN (Renew) FL Flag VF Verify Select Item(s): Next Screen// <b>VF</b> Verify	AL Activit	
<pre>+ Enter ?? for more actions DC (Discontinue) ED (Edit) HD (Hold) RN (Renew) FL Flag VF Verify Select Item(s): Next Screen// VF Verify WARNING: Dosage Ordered and Dispense Units do not</pre>	AL Activit	ty Logs
<pre>+ Enter ?? for more actions DC (Discontinue) ED (Edit) HD (Hold) RN (Renew) FL Flag VF Verify Select Item(s): Next Screen// VF Verify WARNING: Dosage Ordered and Dispense Units do not</pre>	AL Activit	ty Logs
<pre>+ Enter ?? for more actions DC (Discontinue) ED (Edit) HD (Hold) RN (Renew) FL Flag VF Verify Select Item(s): Next Screen// VF Verify WARNING: Dosage Ordered and Dispense Units do not</pre>	AL Activit	ty Logs
<pre>+ Enter ?? for more actions DC (Discontinue) ED (Edit) HD (Hold) RN (Renew) FL Flag VF Verify Select Item(s): Next Screen// VF Verify WARNING: Dosage Ordered and Dispense Units do not</pre>	AL Activit	ty Logs
<pre>+ Enter ?? for more actions DC (Discontinue) ED (Edit) HD (Hold) RN (Renew) FL Flag VF Verify Select Item(s): Next Screen// VF Verify WARNING: Dosage Ordered and Dispense Units do not</pre>	AL Activit	ty Logs
<pre>+ Enter ?? for more actions DC (Discontinue) ED (Edit) HD (Hold) RN (Renew) FL Flag VF Verify Select Item(s): Next Screen// VF Verify WARNING: Dosage Ordered and Dispense Units do not</pre>	AL Activit	ty Logs
<pre>+ Enter ?? for more actions DC (Discontinue) ED (Edit) HD (Hold) RN (Renew) FL Flag VF Verify Select Item(s): Next Screen// VF Verify WARNING: Dosage Ordered and Dispense Units do not         Please verify Dosage. Would you like to continue verifying the order? Ya few moments, please Pre-Exchange DOSES: 0// <enter> ORDER VERIFIED.</enter></pre>	AL Activit	ty Logs
<pre>+ Enter ?? for more actions DC (Discontinue) ED (Edit) HD (Hold) RN (Renew) FL Flag VF Verify Select Item(s): Next Screen// VF Verify WARNING: Dosage Ordered and Dispense Units do not Please verify Dosage. Would you like to continue verifying the order? Ya few moments, please Pre-Exchange DOSES: 0// <enter></enter></pre>	AL Activit	ty Logs

When orders have been verified, the pharmacist must provide information for the Pre-Exchange Units Report. After verifying an order, the user is prompted to identify the number of units required before the next cart exchange (pre-exchange units). Information will be requested for each order that has been verified. When the user finishes entering new orders, a Pre-Exchange Report will be printed. The report lists the patients' name, ward location, room and bed, Orderable Item, Dispense Drug, and pre-exchange needs for each order. This report can be printed to the screen or queued to print on a printer. It is advisable that the user prints a copy on the printer. The default device for the Pre-Exchange Units Report is the PRE-EXCHANGE REPORT DEVICE field in the INPATIENT WARD PARAMETER file. If the pharmacist enters an output device that is different from the device in this file, an option to override the field and define a temporary device for the remainder of this session is displayed. Once the user exits this option, the report cannot be reprinted.



**Note**: The user will have the ability to enter a Progress Note for a "DONE" priority order.

# 4.1.5.4. Hold

Only active orders may be placed on hold. Orders placed on hold will continue to show under the ACTIVE heading on the profiles until removed from hold. Any orders placed on hold through the pharmacy options cannot be released from hold using any of the CPRS options. An entry is placed in the order's Activity Log recording the user who placed/removed the order from hold and when the action was taken.

If the Dispense Drug or Orderable Item has a non-formulary status, this status will be displayed on the screen as "\*N/F\*" beside the Dispense Drug or Orderable Item.

#### Example: Place an Order on Hold

ACTIVE UNIT DOSE Feb 25, 2001@21:2	5:50 Page: 1 of 2
PSJPATIENT1,ONE Ward: 1 EAST	
PID: 000-00-0001 Room-Bed: B-12	Ht(cm): ()
DOB: 08/18/20 (80)	Wt(kg):()
*(1)Orderable Item: ASPIRIN TAB	<din></din>
Instructions:	
*(2)Dosage Ordered: 650MG	
Duration:	*(3)Start: 02/26/01 14:40
*(4) Med Route: ORAL	
	*(5) Stop: 02/28/01 24:00
(6) Schedule Type: CONTINUOUS	
*(8) Schedule: QDAILY	
<pre>(9) Admin Times: 1440 *(10) Provider: PSJPROVIDER,ONE [es]</pre>	
(11) Special Instructions:	
(II) Special Instructions.	
(12) Dispense Drug	U/D Inactive Date
ASPIRIN BUFFERED 325MG TAB	2
+ Enter ?? for more actions	
DC Discontinue ED Edit	AL Activity Logs
HD Hold RN Renew	
FL Flag VF (Verify)	
Select Item(s): Next Screen// HD Hold	
Do you wish to place this order 'ON HOLD'? Yes/	/ <b><enter></enter></b> (Yes)
NATURE OF ORDER: WRITTEN// <b><enter></enter></b> W	
COMMENTS:	
1>TESTING	
2>	
EDIT Option: . <b><enter></enter></b> Enter RETURN to continue or '^' to exit: <b><enter< b=""></enter<></b>	、 、
Enter ABIORN to continue of the to exit: <b>CENCE</b>	
report	continues

Notice that the order shows a status of "H" for hold in the right side of the Aspirin Tablet order below.

# Example: Place an Order on Hold (continued)

HOLD UNIT DOSE	Feb 25, 2001@21:27:5	57 Page:	1 of 2
PSJPATIENT1, ONE	Ward: 1 EAST		
PID: 000-00-0001	Room-Bed: B-12	Ht(cm): (	)
DOB: 08/18/20 (80)		Wt(kg): (	)
*(1)Orderable Item: ASPIRIN Instructions:	TAB		<din></din>
*(2)Dosage Ordered: 650MG			
Duration:		*(3)Start: 02/20	5/01 14:40
*(4) Med Route: ORAL			
		*(5) Stop: 02/28	3/01 24:00
(6) Schedule Type: CONTINU	SUS		
*(8) Schedule: QDAILY (9) Admin Times: 1440			
*(10) Provider: PSJPROV	IDER.ONE [es]		
(11) Special Instructions:			
· / <u>-</u>			
(12) Dispense Drug		U/D Inact	tive Date
ASPIRIN BUFFERED 325MG		2	
+ Enter ?? for more			
	(Edit)	AL Activity Logs	3
	(Renew) (Verify)		
Select Item(s): Next Screen/			
HOLD UNIT DOSE	Feb 25, 2001@21:28:2	20 Page:	2 of 2
PSJPATIENT1, ONE	Ward: 1 EAST		
PID: 000-00-0001	Room-Bed: B-12	Ht(cm): (	)
DOB: 08/18/20 (80)		Wt(kg): (	)
+ (7)Self Med: NO			
(/)Sell Med: NO			
Entry By: PSJPROVIDER, ONE	Ent	try Date: 02/25/01	21:25
(13) Comments:			
TESTING			
Enter ?? for more	actions		
	(Edit)	AL Activity Logs	3
	(Renew)		
	(Verify)		
Select Item(s): Quit// <ent< td=""><td>er&gt;</td><td></td><td></td></ent<>	er>		
Unit Dose Order Entry	Feb 25, 2001@21:30:1	L5 Page:	1 of 1
PSJPATIENT1, ONE	Ward: 1 EAST	io iuge.	1 01 1
PID: 000-00-0001	Room-Bed: B-12	Ht(cm): (	)
DOB: 08/18/20 (80)		Wt(kg): (	)
Sex: MALE		Admitted: 05/03/00	
Dx: TESTING	Last trar	nsferred: *******	
1 ASPIRIN TAB Give: 650MG ORAL Q		С 02/26 02/28 Н	
cive. coolic civili g			
Enter ?? for more			
PI Patient Information	SO Select		
PU Patient Record Update Select Action: Ouit//	NO New Or	Luer Entry	

# 4.1.5.5. Renew

Medication orders (referred to in this section as orders) that may be renewed include the following:

- All non-complex active Unit Dose and IV orders.
- Orders that have been discontinued due to ward transfer or treating specialty change.
- Expired orders containing an administration schedule (Unit Dose and scheduled IV orders) that have not had a scheduled administration time since the last BCMA action was taken.
- Expired orders not containing an administration schedule (continuous IV orders) that have had an expired status less than the time limit defined in the EXPIRED IV TIME LIMIT field in the PHARMACY SYSTEM file.

**Note**: Complex Orders may only be renewed if all associated child orders are renewable.

#### **Renewing Orders with CPRS Overrides/Pharmacist Interventions**

When renewing an order, if CPRS Provider Overrides and/or Pharmacy Interventions exist for the order, entering Y (Yes) at the prompt: "Order Check Overrides/Interventions exist for this order. Display? (Y/N)? Y//" displays the heading information first, followed by a summary of the Current CPRS Order Checks overridden by the Provider.

If current Pharmacist Interventions exist, they will display with the following fields (if populated), Heading, Intervention Date/Time, Provider, Pharmacist, Drug, Instituted By, Intervention, Recommendation, and Originating Package.

#### Example: Renew an Order with Provider Overrides/Interventions

\*\* Current Provider Overrides for this order \*\*
Overriding Provider: PSJPROVIDER,ONE (PROVIDER)
Override Entered By: PSJPROVIDER,ONE (PROVIDER)
Date/Time Entered: 07/11/11 09:45
 Override Reason: testing functionality of PO & PI
CRITICAL drug-drug interaction: TAMOXIFEN CITRATE 10MG TAB and WARFARIN NA
(GOLDEN STATE) 1MG TAB [ACTIVE] - The concurrent use of tamoxifen or
toremifene may increase the effects of anticoagulants. - Monograph Available
SIGNIFICANT drug-drug interaction: TAMOXIFEN CITRATE 10MG TAB and
THIORIDAZINE HCL 10MG TAB [UNRELEASED] - Concurrent use of inhibitors of CYP
P-450-2D6 may decrease the effectiveness of tamoxifen in preventing breast
cancer recurrence. Concurrent use of amiodarone or thioridazine may increase
the risk of potentially life-threatening cardiac arrhythmias, including

```
torsades de pointes. - Monograph Available

Press RETURN to Continue or '^' to Exit :

** Current Pharmacist Interventions for this order **

Intervention Date/Time: 07/11/11 09:50

Pharmacist: PSJPHARMACIST,ONE Drug: TAMOXIFEN CITRATE 10MG TAB

Instituted By: PHARMACY

Intervention: CRITICAL DRUG INTERACTION

Originating Package: INPATIENT
```

**Note:** When Renewing an Order in Inpatient Medications, if Current CPRS Provider Overrides do not exist and Pharmacist Interventions do exist for the order, the following displays:

```
** Current Provider Overrides for this order **
```

No Provider Overrides to display

```
** Current Pharmacist Interventions for this order **
```

```
Intervention Date: 07/11/11 14:55

Provider: PSJPROVIDER,ONE Pharmacist: PSJPHARMACIST,ONE

Drug: WARFARIN NA (GOLDEN STATE) 1MG TAB

Instituted By: PHARMACY

Intervention: CRITICAL DRUG INTERACTION

Recommendation: OTHER Originating Package: INPATIENT

Other For Recommendation:

TEST INTERVENTION FOR CRITICAL DRUG-DRUG
```

# **Renewing Active Orders**

The following applies when the RN (Renew) action is taken on any order with a status of "Active":

- A new Default Stop Date/Time is calculated for the order using the same calculation applied to new orders. The starting point of the Default Stop Date/Time calculation is the date and time that the order was signed in CPRS or the date and time that the RN (Renew) action was taken in Inpatient Medications.
- The RN (Renew) action does not create a new order.
- The Start Date/Time is not available for editing when an order is renewed.

Note: Orders having a schedule type of One-Time or On Call must have a status of "Active" in order to be renewed.

(This page included for two-sided copying.)

# **Renewing Discontinued Orders**

IV and Unit Dose orders that have been discontinued, either through the (DC) Discontinue action or discontinued due to edit, cannot be renewed.

IV and Unit Dose medication orders that have been discontinued due to ward transfer or treating specialty change will allow the (RN) Renew action.

# **Renewing Expired Unit Dose Orders**

The following applies to expired Unit Dose orders having a schedule type of Continuous or PRN.

- 1. The RN (Renew) action will not be available on an order with a status of "Expired" if either of the following two conditions exist:
  - a. If the difference between the current system date and time and the last scheduled administration time is greater than the frequency of the schedule. This logic will be used for schedules with standard intervals (for example, Q7H).
  - b. If the current system date and time is greater than the time that the next dose is due. This logic is used for schedules with non-standard intervals (for example, Q6H 0600-1200-1800-2400).
- 2. A new Default Stop Date/Time is calculated for the order using the same calculation applied to new orders. The starting point of the Default Stop Date/Time calculation is the date and time that the order was signed in CPRS or the date and time that the RN (Renew) action was taken in Inpatient Medications.
- 3. The (RN) Renew action does not create a new order.
- 4. The Start Date/Time is not available for editing when an order is renewed.
- 5. The renewed order has a status of "Active."

# **Renewing Expired Scheduled IV Orders**

The following applies to only IV orders that have a scheduled administration time.

- 1. The RN (Renew) action is not available on a scheduled IV order with a status of "Expired" if either of the following two conditions exist:
  - a. If the difference between the current system date and time and the last scheduled administration time is greater than the frequency of the schedule. This logic is used for schedules with standard intervals (for example, Q7H).
  - b. If the current system date and time is greater than the time that the next dose is due. This logic is used for schedules with non-standard intervals (for example, Q6H 0600-1200-1800).
- 2. A new Default Stop Date/Time is calculated for the order using the same calculation applied to new orders. The starting point of the Default Stop Date/Time calculation is the date and time that the order was signed in CPRS or the date and time that the RN (Renew) action was taken in Inpatient Medications.
- 3. The RN (Renew) action does not create a new order.
- 4. The Start Date/Time is not available for editing when an order is renewed.
- 5. The renewed order has a status of "Active."

# **Renewing Expired Continuous IV Orders**

The following applies to IV orders that do not have a scheduled administration time.

- 1. For Continuous IV orders having a status of "Expired," the "Expired IV Time Limit" system parameter controls whether or not the RN (Renew) action is available. If the number of hours between the expiration date/time and the current system date and time is less than this parameter, the RN (Renew) action is allowed. This parameter has a range of 0 to 24 hours, and may be changed using the *PARameters Edit Menu* option.
- 2. If the RN (Renew) action is taken on a continuous IV order, a new Default Stop Date/Time is calculated using existing Default Stop Date/Time calculations. The starting point of the Default Stop Date/Time calculation is the date and time that the order was signed in CPRS or the date and time that the RN (Renew) action was taken in Inpatient Medications.
- 3. The RN (Renew) action does not create a new order.
- 4. The Start Date/Time is not available for editing when an order is renewed.
- 5. The renewed order has a status of "Active."

## **Renewing Complex Orders**

When an action of RN (Renew) is taken on one child order that is part of a Complex Order, a message will display informing the user that the order is part of a Complex Order, and the user is prompted to confirm that the action will be taken on all of the associated child orders.



- 1. Only Complex Orders created with the conjunction AND will be available for renewal.
- 2. Orders created by checking the "Give additional dose now" box in CPRS, when ordered in conjunction with a Complex Order, will not be available for renewal.

#### **Example: Renew a Complex Order**

ACTIVE UNIT DOSE Feb 25, 20	04@21:25:50 Page: 1 of 2
PSJPATIENT1, ONE Ward: 1	EAST
PID: 000-00-0001 Room-Bed: B	
DOB: 08/18/20 (80)	Wt(kg):()
*(1)Orderable Item: ASPIRIN TAB	<din></din>
Instructions:	
*(2)Dosage Ordered: 650MG	+(2) Chamber 02/20/01 14.40
Duration: *(4) Med Route: ORAL	*(3)Start: 03/26/01 14:40
(4) Med Route. ORAL	*(5) Stop: 03/28/01 24:00
(6) Schedule Type: CONTINUOUS	(3) 5000. 03/20/01 24.00
*(8) Schedule: ODAILY	
(9) Admin Times: 1440	
*(10) Provider: PSJPROVIDER, ONE [es	]
(11) Special Instructions:	
(12) Dispense Drug	U/D Inactive Date
ASPIRIN BUFFERED 325MG TAB	2
+ Enter ?? for more actions	
DC Discontinue ED (Edit)	AL Activity Logs
HD Hold RN Renew	
FL Flag VF (Verify)	
Select Item(s): Next Screen// RN Renew	
This order is part of a complex order. I	f you DENEW this order the
following orders will be RENEWED too.	I YOU KENEW CHIS OIDEL CHE
for the state of the second state of the sta	
Press Return to continue <enter></enter>	
DIGOXIN TAB	C 03/26 03/29 A
Give: 200MG PO BID	
DIGOXIN TAB	C 03/26 03/28 A
Give: 100MG PO TID	
Press Return to continue <b><enter></enter></b>	
riess Keturn to continue (Enter)	
RENEW THIS COMPLEX ORDER SERIES? YES//	

# **Viewing Renewed Orders**

The following outlines what the user may expect following the renewal process:

- 1. The patient profile will contain the most recent renewal date in the Renewed field.
- 2. The patient detail will contain the most recent renewal date and time in the Renewed field.
- 3. The Activity Log will display the following:
  - ORDER EDITED activity, including the previous Stop Date/Time and the previous Provider (if a new Provider is entered at the time the order is renewed).
  - ORDER RENEWED BY PHARMACIST activity, including the pharmacist that renewed the order and the date and time that the RN (Renew) action was taken.

#### Example: Renewed Order in Profile View

Inpatient Order Entry	Feb 25, 2004@21:25:50	Page:	1 of	1
PSJPATIENT1, ONE	Ward: 1 EAST			
PID: 000-00-0001	Room-Bed: B-12 Ht(cm):	(	)	
DOB: 08/18/20 (83)	Wt(kg):		)	
Sex: MALE	Admitted:			
Dx: TESTING	Last transferred:	* * * * * * * *		
CrCL: <not found=""></not>	BSA (m2):			
	A C T I V E			
1 ASPIRIN TAB 650 Give: 650MG PO QD2		03/28 A	03/27	
Enter ?? for more	actions			
PI Patient Information PU Patient Record Update Select Action: Quit// <b>1</b>	SO Select Order NO New Order Entr	7		

<b>Example:</b>	Renewed	Order in	Detailed	Order	View
-----------------	---------	----------	----------	-------	------

ACETTE INTE DOOD		004001 05 50	D	1 .	c 0
ACTIVE UNIT DOSE			) Pa	ge: IC	
PSJPATIENT1, ONE PID: 000-00-0001		1 EAST		,	<b>`</b>
	Room-Bea:	B-12	Ht(cm): Wt(kg):	(	)
DOB: 08/18/20 (80)			wc(kg):	(	)
*(1)Orderable Item: ASPIRIN 5	סגיז				<din></din>
Instructions:	IAD				<din <="" td=""></din>
*(2)Dosage Ordered: 650MG					
Duration:			*(3)Start:	03/26/04	14:40
*(4) Med Route: ORAL				03/27/04	
(-)			*(5) Stop:		
(6) Schedule Type: CONTINU	OUS		(,, , , , , , , , , , , , , , , , , , ,		
*(8) Schedule: QDAILY					
(9) Admin Times: 1440					
*(10) Provider: PSJPROV	IDER,ONE [e	es]			
(11) Special Instructions:					
(12) Dispense Drug			U/D	Inactive	Date
ASPIRIN BUFFERED 325MG			2		
+ Enter ?? for more a					
DC Discontinue ED			AL Activ	ity Logs	
	Renew				
ET Eloc TE					
FL Flag VF	· · ·				
Select Item(s): Next Screen/,	· · ·				
2	· · ·				
2	· · ·				
Select Item(s): Next Screen/,	/	2004@21:28	:20	Page: 2	2 of 2
Select Item(s): Next Screen/, ACTIVE UNIT DOSE	/		:20	Page: 2	2 of 2
Select Item(s): Next Screen/, ACTIVE UNIT DOSE PSJPATIENT1,ONE	Feb 25,	1 EAST			c of 2
Select Item(s): Next Screen/, ACTIVE UNIT DOSE PSJPATIENT1,ONE PID: 000-00-0001	Feb 25, Ward:	1 EAST			e of 2
Select Item(s): Next Screen/, ACTIVE UNIT DOSE PSJPATIENT1,ONE	Feb 25, Ward:	1 EAST	:20 Ht(cm): Wt(kg):		2 of 2
Select Item(s): Next Screen/, ACTIVE UNIT DOSE PSJPATIENT1,ONE PID: 000-00-0001 DOB: 08/18/20 (80) +	Feb 25, Ward:	1 EAST			2 of 2 ) )
Select Item(s): Next Screen/, ACTIVE UNIT DOSE PSJPATIENT1,ONE PID: 000-00-0001 DOB: 08/18/20 (80)	Feb 25, Ward:	1 EAST			2 of 2 ) )
Select Item(s): Next Screen/, ACTIVE UNIT DOSE PSJPATIENT1,ONE PID: 000-00-0001 DOB: 08/18/20 (80) +	Feb 25, Ward:	1 EAST B-12		(	) )
Select Item(s): Next Screen/, ACTIVE UNIT DOSE PSJPATIENT1,ONE PID: 000-00-0001 DOB: 08/18/20 (80) + (7)Self Med: NO	Feb 25, Ward:	1 EAST B-12	Ht(cm): Wt(kg):	(	) )
ACTIVE UNIT DOSE PSJPATIENT1,ONE PID: 000-00-0001 DOB: 08/18/20 (80) + (7)Self Med: NO Entry By: PSJPROVIDER,ONE	Feb 25, Ward:	1 EAST B-12	Ht(cm): Wt(kg):	(	) )
ACTIVE UNIT DOSE PSJPATIENT1,ONE PID: 000-00-0001 DOB: 08/18/20 (80) + (7)Self Med: NO Entry By: PSJPROVIDER,ONE Renewed By: PSJPROVIDER,ONE	Feb 25, Ward:	1 EAST B-12	Ht(cm): Wt(kg):	(	) )
ACTIVE UNIT DOSE PSJPATIENT1,ONE PID: 000-00-0001 DOB: 08/18/20 (80) + (7)Self Med: NO Entry By: PSJPROVIDER,ONE Renewed By: PSJPROVIDER,ONE (13) Comments:	Feb 25, Ward:	1 EAST B-12	Ht(cm): Wt(kg):	(	) )
ACTIVE UNIT DOSE PSJPATIENT1,ONE PID: 000-00-0001 DOB: 08/18/20 (80) + (7)Self Med: NO Entry By: PSJPROVIDER,ONE Renewed By: PSJPROVIDER,ONE (13) Comments:	Feb 25, Ward:	1 EAST B-12	Ht(cm): Wt(kg):	(	) )
<pre>Select Item(s): Next Screen/, ACTIVE UNIT DOSE PSJPATIENT1,ONE PID: 000-00-0001 DOB: 08/18/20 (80) + (7)Self Med: NO Entry By: PSJPROVIDER,ONE Renewed By: PSJPROVIDER,ONE (13) Comments: TESTING</pre>	Feb 25, Ward: Room-Bed:	1 EAST B-12	Ht(cm): Wt(kg):	(	) )
ACTIVE UNIT DOSE PSJPATIENT1,ONE PID: 000-00-0001 DOB: 08/18/20 (80) + (7) Self Med: NO Entry By: PSJPROVIDER,ONE Renewed By: PSJPROVIDER,ONE (13) Comments: TESTING Enter ?? for more a	Feb 25, Ward: Room-Bed:	1 EAST B-12	Ht(cm): Wt(kg): Entry Date: 0	3/25/04 2	) )
ACTIVE UNIT DOSE PSJPATIENT1,ONE PID: 000-00-0001 DOB: 08/18/20 (80) + (7) Self Med: NO Entry By: PSJPROVIDER,ONE Renewed By: PSJPROVIDER,ONE (13) Comments: TESTING Enter ?? for more a DC Discontinue ED	Feb 25, Ward: Room-Bed:	1 EAST B-12	Ht(cm): Wt(kg):	3/25/04 2	) )
ACTIVE UNIT DOSE PSJPATIENT1,ONE PID: 000-00-0001 DOB: 08/18/20 (80) + (7) Self Med: NO Entry By: PSJPROVIDER,ONE Renewed By: PSJPROVIDER,ONE (13) Comments: TESTING Enter ?? for more a DC Discontinue ED	Feb 25, Ward: Room-Bed:	1 EAST B-12	Ht(cm): Wt(kg): Entry Date: 0	3/25/04 2	) )
ACTIVE UNIT DOSE PSJPATIENT1,ONE PID: 000-00-0001 DOB: 08/18/20 (80) + (7) Self Med: NO Entry By: PSJPROVIDER,ONE Renewed By: PSJPROVIDER,ONE (13) Comments: TESTING Enter ?? for more a	Feb 25, Ward: Room-Bed: (Edit) (Renew) (Verify)	1 EAST B-12	Ht(cm): Wt(kg): Entry Date: 0	3/25/04 2	) )

#### **Discontinuing a Pending Renewal**

When a pharmacist attempts to discontinue a pending renewal, the following message displays.

This order has a pending status. If this pending order is discontinued, the original order will still be active.

If this occurs, a pharmacist may discontinue a pending order, both orders, or exit the discontinue function. When a pending renewal is discontinued, the order will return to its previous status.

#### **Orders That Change Status During Process of Renew**

Orders that are active during the renewal process but become expired during the pharmacy finishing process follow the logic described in Renewing Expired Unit Dose Orders, Renewing Expired Scheduled IV Orders, and Renewing Expired Continuous IV Orders.

# 4.1.5.6. Activity Log

This action allows viewing of a long or short activity log, dispense log, history log, or instructions history of the order. A short activity log only shows actions taken on orders and does not include field changes. The long activity log shows actions taken on orders and does include the requested Start and Stop Date/Time values. If a history log is selected, it will find the first order, linked to the order where the history log was invoked from, then show an order view of each order associated with it, in the order that they were created. If an instructions history log is selected, it will find the first order linked to the order where the history log was invoked from, then show as invoked from, then show each incremental change to the instructions in the order they were created. When a dispense log is selected, it shows the dispensing information for the order.

#### **Example: Activity Log**

ACTIVE UNIT DOSE Sep 21, 2000 12:44:	:25 Page: 1 of 2
PSJPATIENT1,ONE Ward: 1 EAST	
PID: 000-00-0001 Room-Bed: B-12	Ht(cm): ()
DOB: 08/18/20 (80)	Wt(kg): ()
*(1)Orderable Item: AMPICILLIN CAP Instructions:	
* (2) Dosage Ordered: 500MG	
Duration:	*(3)Start: 09/07/00 15:00
*(4) Med Route: ORAL	(3) 5 care. 03/07/00 13.00
(-,	*(5) Stop: 09/21/00 24:00
(6) Schedule Type: CONTINUOUS	
*(8) Schedule: QID	
(9) Admin Times: 01-09-15-20	
*(10) Provider: PSJPROVIDER,ONE [es]	
(11) Special Instructions:	
(12) Dispense Drug	U/D Inactive Date
AMPICILLIN 500MG CAP	1
+ Enter ?? for more actions	1
DC Discontinue ED Edit	AL Activity Logs
HD Hold RN Renew	III neervicy bogo
FL Flag VF Verify	
Select Item(s): Next Screen// AL Activity Logs	
1 - Short Activity Log	
2 - Long Activity Log	
3 - Dispense Log	
4 - History Log 5 - Instructions History	
5 - Instructions history	
Select LOG to display: 2 Long Activity Log	
Date: 09/07/00 14:07 User: PSJPHARMACIST	T, ONE
Activity: ORDER VERIFIED BY PHARMACIST	
Date: 09/07/00 14:07 User: PSJPHARMACIST	T,ONE
Activity: ORDER VERIFIED	
Field: Requested Start Date	
Old Data: 09/07/00 09:00	
Date: 09/07/00 14:07 User: PSJPHARMACIST	T. ONE
Activity: ORDER VERIFIED	1,0112
Field: Requested Stop Date	
Old Data: 09/07/00 24:00	
Enter RETURN to continue or '^' to exit:	

# 4.1.5.7. Finish

When an order is placed or renewed by a provider through CPRS, the nurse or pharmacist needs to accept, finish, and/or verify this order. The same procedures are followed to finish the renewed order as to finish a new order with the following exceptions:

The PENDING RENEWAL orders may be speed finished. The user may enter an  $\mathbf{F}$ , for finish, at the "Select ACTION or ORDERS:" prompt and then select the pending renewals to be finished. A prompt is issued for the Stop Date/Time. This value is used as the Stop Date/Time for the pending renewals selected. All other fields will retain the values from the renewed order.

**Note:** Order Checks happen during the finish process – refer to the <u>Notes and Screen</u> <u>Example</u> below.

When an action of FN (Finish) is taken on one child order that is part of a Complex Order, a message will display informing the user that the order is part of a Complex Order, and the user is prompted to confirm that the action will be taken on all of the associated child orders.



**Note:** Complex orders cannot be speed finished because it may not be appropriate to assign the same stop date to all components of a complex order.

#### Example: Complex Unit Dose Orders with Overlapping Administration Times

When finishing (FN) a complex unit dose drug order with overlapping admin times, after you select the order, a warning message is displayed with the warning and the overlapping admin times.

```
**WARNING**
The highlighted admin times for these portions of this complex order overlap.
Part 1 has a schedule of BID and admin time(s) of 10-22.
AND
Part 2 has a schedule of QDAY and admin time(s) of 10.
Please ensure the schedules and administration times are appropriate.
Press Return to continue...
Enter ?? for more actions
PI Patient Information SO Select Order
PU Patient Record Update NO New Order Entry
Select Action: Next Screen//
```

To finish the order, you must correct the order so that there are no overlapping admin times.

#### **Example: Finish an Order**

PENDING UNIT DOSE (ROUTINE) Feb 25, 2	001@21:37:08 Page: 1 of 2
PSJPATIENT1, ONE Ward:	
PID: 000-00-0001 Room-Bed:	B-12 Ht(cm):()
DOB: 08/18/20 (80)	Wt(kg): ()
*(1)Orderable Item: MULTIVITAMINS TAB	
Instructions: 1 TABLET	
*(2)Dosage Ordered: 1 TABLET	
Duration:	(3)Start: 02/26/01 14:40
*(4) Med Route: PO	REQUESTED START: 02/26/01 14:40
	(5) Stop: 02/28/01 24:00
(6) Schedule Type: FILL on REQUEST	
*(8) Schedule: QDAILY	
(9) Admin Times: 1440	
*(10) Provider: PSJPROVIDER, ONE [e	s
(11) Special Instructions:	
(12) Dispense Drug	U/D Inactive Date
MULTIVITAMIN TABLETS	1
+ Enter ?? for more actions	
BY Bypass FL Flag	
DC Discontinue FN Finish	
Select Item(s): Next Screen// FN Fini	sh
COMPLETE THIS ORDER AS IV OR UNIT DOSE?	UNIT DOSE// <enter></enter>
	report continues

**Note:** When finishing an order, if CPRS Order Checks/Provider Overrides and Pharmacist Interventions exist, they will display during the finish process. Heading information displays first, followed by a summary of the Current CPRS Order Checks overridden by the Provider, as well as the Overriding Provider, plus title, Override Entered By, plus title, Date/Time Entered, and the Override Reason.

Example: Finish an Order with Provider Overrides/Interventions

```
** Current Provider Overrides for this order **
Overriding Provider: PSJPROVIDER,ONE (PROVIDER)
Override Entered By: PSJPROVIDER,ONE (PROVIDER)
Date/Time Entered: 07/11/11 17:40
    Override Reason: Provider gave permission to administer
CRITICAL drug-drug interaction: METRONIDAZOLE 250MG TAB and WARFARIN NA
(GOLDEN STATE) 1MG TAB [ACTIVE] - Concurrent use of anticoagulants with
metronidazole or tinidazole may result in reduced prothrombin activity and/or
increased risk of bleeding. - Monograph Available
```

**Note:** If no Current CPRS Provider Overrides were entered at the time the order was created in CPRS, they will NOT display during finishing, and no heading or messages will display when finishing the Pending order in Inpatient Medications.

(This page included for two-sided copying.)

#### Example: Finish an Order (continued)

-	
NON-VERIFIED UNIT DOSE Feb 25, 2001@2	=
PSJPATIENT1, ONE Ward: 1 EAS	
PID: 000-00-0001 Room-Bed: B-12	Ht (cm): ()
DOB: 08/18/20 (80)	Wt(kg): ()
*(1)Orderable Item: MULTIVITAMINS TAB	
Instructions: 1 TABLET	
*(2)Dosage Ordered: 1 TABLET	
Duration:	(3)Start: 02/26/01 14:40
*(4) Med Route: PO	REQUESTED START: 02/26/01 14:40
	(5) Stop: 02/28/01 24:00
(6) Schedule Type: FILL on REQUEST	
*(8) Schedule: QDAILY (9) Admin Times: 1440	
*(10) Provider: PSJPROVIDER,ONE [es]	
(11) Special Instructions:	
(12) Dispense Drug	U/D Inactive Date
MULTIVITAMIN TABLETS	1
+ Enter ?? for more actions	
	ACCEPT
Select Item(s): Next Screen// AC ACCEPT	
accepting order	
	1:38:45 Page: 1 of 2
PSJPATIENT1, ONE Ward: 1 EAS	T
PSJPATIENT1,ONE Ward: 1 EAS PID: 000-00-0001 Room-Bed: B-12	T
PSJPATIENT1, ONE Ward: 1 EAS	T
PSJPATIENT1,ONE Ward: 1 EAS PID: 000-00-0001 Room-Bed: B-12 DOB: 08/18/20 (80)	T
PSJPATIENT1,ONE Ward: 1 EAS PID: 000-00-0001 Room-Bed: B-12	T
PSJPATIENT1,ONE         Ward: 1 EAS           PID: 000-00-0001         Room-Bed: B-12           DOB: 08/18/20 (80)         *(1)Orderable Item: MULTIVITAMINS TAB	T
PSJPATIENT1,ONE Ward: 1 EAS PID: 000-00-0001 Room-Bed: B-12 DOB: 08/18/20 (80) *(1)Orderable Item: MULTIVITAMINS TAB Instructions: 1 TABLET *(2)Dosage Ordered: 1 TABLET Duration:	T Ht(cm): () Wt(kg): () (3)Start: 02/26/01 14:40
PSJPATIENT1,ONE Ward: 1 EAS PID: 000-00-0001 Room-Bed: B-12 DOB: 08/18/20 (80) *(1)Orderable Item: MULTIVITAMINS TAB Instructions: 1 TABLET *(2)Dosage Ordered: 1 TABLET	T
PSJPATIENT1,ONE Ward: 1 EAS PID: 000-00-0001 Room-Bed: B-12 DOB: 08/18/20 (80) *(1)Orderable Item: MULTIVITAMINS TAB Instructions: 1 TABLET *(2)Dosage Ordered: 1 TABLET Duration: *(4) Med Route: PO	T Ht(cm): () Wt(kg): () (3)Start: 02/26/01 14:40
PSJPATIENT1,ONE Ward: 1 EAS PID: 000-00-0001 Room-Bed: B-12 DOB: 08/18/20 (80) *(1)Orderable Item: MULTIVITAMINS TAB Instructions: 1 TABLET *(2)Dosage Ordered: 1 TABLET Duration: *(4) Med Route: PO (6) Schedule Type: FILL on REQUEST	T
PSJPATIENT1,ONE Ward: 1 EAS PID: 000-00-0001 Room-Bed: B-12 DOB: 08/18/20 (80) *(1)Orderable Item: MULTIVITAMINS TAB Instructions: 1 TABLET *(2)Dosage Ordered: 1 TABLET Duration: *(4) Med Route: PO (6) Schedule Type: FILL on REQUEST *(8) Schedule: QDAILY	T
PSJPATIENT1,ONE Ward: 1 EAS PID: 000-00-0001 Room-Bed: B-12 DOB: 08/18/20 (80) *(1)Orderable Item: MULTIVITAMINS TAB Instructions: 1 TABLET *(2)Dosage Ordered: 1 TABLET Duration: *(4) Med Route: PO (6) Schedule Type: FILL on REQUEST *(8) Schedule: QDAILY (9) Admin Times: 1440	T
PSJPATIENT1,ONE Ward: 1 EAS PID: 000-00-0001 Room-Bed: B-12 DOB: 08/18/20 (80) *(1)Orderable Item: MULTIVITAMINS TAB Instructions: 1 TABLET *(2)Dosage Ordered: 1 TABLET Duration: *(4) Med Route: PO (6) Schedule Type: FILL on REQUEST *(8) Schedule: QDAILY	T
<pre>PSJPATIENT1,ONE Ward: 1 EAS PID: 000-00-0001 Room-Bed: B-12 DOB: 08/18/20 (80) *(1)Orderable Item: MULTIVITAMINS TAE Instructions: 1 TABLET *(2)Dosage Ordered: 1 TABLET Duration: *(4) Med Route: PO (6) Schedule Type: FILL on REQUEST *(8) Schedule: QDAILY (9) Admin Times: 1440 *(10) Provider: PSJPROVIDER,ONE [es] (11) Special Instructions:</pre>	T Ht(cm): () Wt(kg): () (3)Start: 02/26/01 14:40 REQUESTED START: 02/26/01 14:40 (5) Stop: 02/28/01 24:00
<pre>PSJPATIENT1,ONE Ward: 1 EAS PID: 000-00-0001 Room-Bed: B-12 DOB: 08/18/20 (80) *(1)Orderable Item: MULTIVITAMINS TAE Instructions: 1 TABLET *(2)Dosage Ordered: 1 TABLET Duration: *(4) Med Route: PO (6) Schedule Type: FILL on REQUEST *(8) Schedule: QDAILY (9) Admin Times: 1440 *(10) Provider: PSJPROVIDER,ONE [es] (11) Special Instructions: (12) Dispense Drug</pre>	T Ht (cm): () Wt (kg): () (3)Start: 02/26/01 14:40 REQUESTED START: 02/26/01 14:40 (5) Stop: 02/28/01 24:00 U/D Inactive Date
PSJPATIENT1,ONEWard: 1 EASPID: 000-00-0001Room-Bed: B-12DOB: 08/18/20 (80)*(1)Orderable Item: MULTIVITAMINS TABInstructions: 1 TABLET*(2)Dosage Ordered: 1 TABLET*(2)Dosage Ordered: 1 TABLET(4)Med Route: PO(6) Schedule Type: FILL on REQUEST*(8)Schedule: QDAILY(9)Admin Times: 1440*(10)Provider: PSJPROVIDER,ONE [es](11)Special Instructions:(12)Dispense DrugMULTIVITAMIN TABLETS	T Ht(cm): () Wt(kg): () (3)Start: 02/26/01 14:40 REQUESTED START: 02/26/01 14:40 (5) Stop: 02/28/01 24:00
PSJPATIENT1,ONEWard: 1 EASPID: 000-00-0001Room-Bed: B-12DOB: 08/18/20 (80)*(1)Orderable Item: MULTIVITAMINS TABInstructions: 1 TABLET*(2)Dosage Ordered: 1 TABLET*(2)Dosage Ordered: 1 TABLET*(4)Med Route: PO(6) Schedule Type: FILL on REQUEST*(8)Schedule: QDAILY(9)Admin Times: 1440*(10)Provider: PSJPROVIDER,ONE [es](11)Special Instructions:(12)Dispense DrugMULTIVITAMIN TABLETS+Enter ?? for more actions	T Ht (cm): () Wt (kg): () (3) Start: 02/26/01 14:40 REQUESTED START: 02/26/01 14:40 (5) Stop: 02/28/01 24:00 U/D Inactive Date 1
PSJPATIENT1,ONE       Ward: 1 EAS         PID: 000-00-0001       Room-Bed: B-12         DOB: 08/18/20 (80)         *(1)Orderable Item: MULTIVITAMINS TAB         Instructions: 1 TABLET         *(2)Dosage Ordered: 1 TABLET         Duration:         *(4)       Med Route: PO         (6)       Schedule: QDAILY         (9)       Admin Times: 1440         *(10)       Provider: PSJPROVIDER,ONE [es]         (11)       Special Instructions:         (12)       Dispense Drug         MULTIVITAMIN TABLETS         +       Enter ?? for more actions         DC       Discontinue       ED	T Ht (cm): () Wt (kg): () (3)Start: 02/26/01 14:40 REQUESTED START: 02/26/01 14:40 (5) Stop: 02/28/01 24:00 U/D Inactive Date
PSJPATIENT1,ONE       Ward: 1 EAS         PID: 000-00-0001       Room-Bed: B-12         DOB: 08/18/20 (80)         *(1)Orderable Item: MULTIVITAMINS TAB         Instructions: 1 TABLET         *(2)Dosage Ordered: 1 TABLET         Duration:         *(4)       Med Route: PO         (6) Schedule Type: FILL on REQUEST         *(8)       Schedule: QDAILY         (9)       Admin Times: 1440         *(10)       Provider: PSJPROVIDER, ONE [es]         (11)       Special Instructions:         (12)       Dispense Drug         MULTIVITAMIN TABLETS         +       Enter ?? for more actions         DC       Discontinue         HD<(Hold)	T Ht (cm): () Wt (kg): () (3) Start: 02/26/01 14:40 REQUESTED START: 02/26/01 14:40 (5) Stop: 02/28/01 24:00 U/D Inactive Date 1
PSJPATIENT1,ONE       Ward: 1 EAS         PID: 000-00-0001       Room-Bed: B-12         DOB: 08/18/20 (80)         *(1)Orderable Item: MULTIVITAMINS TAB         Instructions: 1 TABLET         *(2)Dosage Ordered: 1 TABLET         Duration:         *(4)       Med Route: PO         (6)       Schedule: QDAILY         (9)       Admin Times: 1440         *(10)       Provider: PSJPROVIDER,ONE [es]         (11)       Special Instructions:         (12)       Dispense Drug         MULTIVITAMIN TABLETS         +       Enter ?? for more actions         DC       Discontinue       ED	T Ht (cm): () Wt (kg): () (3) Start: 02/26/01 14:40 REQUESTED START: 02/26/01 14:40 (5) Stop: 02/28/01 24:00 U/D Inactive Date 1
PSJPATIENT1,ONE       Ward: 1 EAS         PID: 000-00-0001       Room-Bed: B-12         DOB: 08/18/20 (80)         *(1)Orderable Item: MULTIVITAMINS TAB         Instructions: 1 TABLET         *(2)Dosage Ordered: 1 TABLET         *(2)Dosage Ordered: 1 TABLET         *(4)       Med Route: PO         (6) Schedule Type: FILL on REQUEST         *(8)       Schedule: QDAILY         (9)       Admin Times: 1440         *(10)       Provider: PSJFROVIDER,ONE [es]         (11)       Special Instructions:         (12)       Dispense Drug         MULTIVITAMIN TABLETS         +       Enter ?? for more actions         DC       Discontinue       ED         PL       Flag       VF	T Ht (cm): () Wt (kg): () (3) Start: 02/26/01 14:40 REQUESTED START: 02/26/01 14:40 (5) Stop: 02/28/01 24:00 U/D Inactive Date 1
PSJPATIENT1,ONE       Ward: 1 EAS         PID: 000-00-0001       Room-Bed: B-12         DOB: 08/18/20 (80)         *(1) Orderable Item: MULTIVITAMINS TAB         Instructions: 1 TABLET         *(2) Dosage Ordered: 1 TABLET         Duration:         *(4)       Med Route: PO         (6)       Schedule: QDAILY         (9)       Admin Times: 1440         *(10)       Provider: PSJPROVIDER,ONE [es]         (11)       Special Instructions:         (12)       Dispense Drug         MULTIVITAMIN TABLETS         +       Enter ?? for more actions         DC       Discontinue       ED         HD<(Hold)	T Ht (cm): () Wt (kg): () (3) Start: 02/26/01 14:40 REQUESTED START: 02/26/01 14:40 (5) Stop: 02/28/01 24:00 U/D Inactive Date 1
PSJPATIENT1,ONE       Ward: 1 EAS         PID: 000-00-0001       Room-Bed: B-12         DOB: 08/18/20 (80)         *(1)Orderable Item: MULTIVITAMINS TAB         Instructions: 1 TABLET         *(2)Dosage Ordered: 1 TABLET         *(2)Dosage Ordered: 1 TABLET         Duration:         *(4)       Med Route: PO         (6) Schedule Type: FILL on REQUEST         *(8)       Schedule: QDAILY         (9)       Admin Times: 1440         *(10)       Provider: PSJPROVIDER, ONE [es]         (11)       Special Instructions:         (12)       Dispense Drug         MULTIVITAMIN TABLETS         +       Enter ?? for more actions         DC       Discontinue       ED         HD<(Hold)	T Ht (cm): () Wt (kg): () (3) Start: 02/26/01 14:40 REQUESTED START: 02/26/01 14:40 (5) Stop: 02/28/01 24:00 U/D Inactive Date 1
PSJPATIENT1,ONE       Ward: 1 EAS         PID: 000-00-0001       Room-Bed: B-12         DOB: 08/18/20 (80)         *(1) Orderable Item: MULTIVITAMINS TAB         Instructions: 1 TABLET         *(2) Dosage Ordered: 1 TABLET         Duration:         *(4)       Med Route: PO         (6)       Schedule: QDAILY         (9)       Admin Times: 1440         *(10)       Provider: PSJPROVIDER,ONE [es]         (11)       Special Instructions:         (12)       Dispense Drug         MULTIVITAMIN TABLETS         +       Enter ?? for more actions         DC       Discontinue       ED         HD<(Hold)	T Ht (cm): () Wt (kg): () (3) Start: 02/26/01 14:40 REQUESTED START: 02/26/01 14:40 (5) Stop: 02/28/01 24:00 U/D Inactive Date 1

The requested Start date/time is added to the order view to indicate the date/time requested by the provider to start the order. This date/time is the CPRS Expected First Dose when no duration is received from CPRS.

**Note**: When an order is placed through CPRS prior to the next administration time for today, the <u>Expected First Dose</u> will be today at the next administration time. However, if the order is placed after the <u>last</u> administration time of the schedule for today, the Expected First Dose will be at the next administration time. The Expected First Dose displayed in CPRS displays as Requested Start Date/Time on the order view if no duration is received from CPRS. The Expected First Dose displays as the default Start Date/Time on the order view when a duration is received.

If the Dispense Drug or Orderable Item has a non-formulary status, this status will be displayed on the screen as "\*N/F\*" beside the Dispense Drug or Orderable Item.

**Note:** When the CPRS patch, OR\*3\*141, is installed on the user's system <u>AND</u> the order is electronically signed through the CPRS package, the electronically signed abbreviation, [es], will appear next to the Provider's Name on the order.

A prompt has been added to the finishing process, "COMPLETE THIS ORDER AS IV OR UNIT DOSE?" to determine if the user should complete the order as either an IV or Unit Dose order. The prompt will be displayed only if the user selected the *Inpatient Order Entry* option to finish the order. Also, the prompt will appear only if the correct combination of the entry in the IV FLAG in the

MEDICATION ROUTES file and the entry in the APPLICATION PACKAGES' USE field in the DRUG file for the order's Dispense Drug are found. The following table will help explain the different scenarios:

IV FLAG in the MEDICATION ROUTES file	Dispense Drug's Application Use	Which Order View screen will be displayed to the user	Special Processing
IV	IV	IV	None
IV	Unit Dose	Unit Dose	Prompt user to finish order as IV or Unit Dose
IV	IV and Unit Dose	IV	Prompt user to finish order as IV or Unit Dose
Non-IV	IV	IV	Prompt user to finish order as IV or Unit Dose
Non-IV	Unit Dose	Unit Dose	None
Non-IV	IV and Unit Dose	Unit Dose	Prompt user to finish order as IV or Unit Dose

# 4.1.5.8. Flag

This option is only available to those users who hold the PSJ RPHARM key.

The flag action is available to alert the users that the order is incomplete or needs clarification. Flagging is applied to any orders that need more information or corrections from the clinician. When the user flags the order, an alert is sent to the specified user defining the information that is needed to process the medication order. The specified user can send a return alert with the needed information. The Activity Log will record the flagging activities including acknowledgement that the alert was viewed. The flag action can be performed in either CPRS or in Inpatient Medications.

When a flagged order appears on the order view, the order number on the left hand side will be highlighted using reverse video. The nurse, or any user without the PSJ RPHARM key, does not have the ability to flag or un-flag orders; however, they can view the flagged or un-flagged comments via the Activity Log.

#### **Example: Flagged Order**

Unit Dose Order Entry	Aug 22, 2002@07:44:06	Page:	1 of	1
PSJPATIENT1,ONE PID: 000-00-0001 DOB: 02/14/54 (48) Sex: MALE Dx: Sick CrCL: <not found=""></not>	Ward: 1 EAST Room-Bed: B-5 Ht( Wt(	cm): ( kg): ( ted: 03/26/99 red: *******	) )	
1 DOXEPIN CAP,ORAL Give: 200MG PO Q8H 2 WARFARIN TAB Give: 4MG PO TU-TH 3 WARFARIN TAB Give: 7MG PO QPM	C 08	/09 11/05 A /07 11/05 A /14 11/05 A		
Enter ?? for more PI Patient Information PU Patient Record Update Select Action: Quit//	actions SO Select Ord NO New Order			

# 4.1.5.9. Speed Actions

From the list of orders in the patient's profile, the pharmacist can select one or more of the orders on which to take action. The pharmacist can quickly discontinue this patient's orders by selecting Speed Discontinue, or quickly renewing an order by selecting Speed Renew. Other "quick" selections include Speed Finish and Speed Verify.

**Note:** Any orders placed through the Med Order Button cannot be Speed Discontinued.



**Note**: Complex orders cannot be speed finished because it may not be appropriate to assign the same stop date to all components of a complex order

# 4.1.6. Discontinue All of a Patient's Orders [PSJU CA]

The *Discontinue All of a Patient's Orders* option allows a pharmacist or nurse to discontinue all of a patient's orders. Also, it allows a ward clerk to mark all of a patient's orders for discontinuation. If the ALLOW USER TO D/C ORDERS parameter is turned on to take action on active orders, then the ward clerk will also be able to discontinue orders. This ALLOW USER TO D/C ORDERS parameter is set using the *Inpatient User Parameter's Edit* option under the *PARameter's Edit Menu* option, which is under the *Supervisor's Menu*.

This option is then used to discontinue the selected orders. If a non-verified or pending order is discontinued, it is deleted completely from the system.

# 4.1.7. Hold All of a Patient's Orders [PSJU HOLD ALL]

The *Hold All of a Patient's Orders* option allows a pharmacist to place all of a patient's active orders on hold in order to temporarily stop the medication from being dispensed, or take all of the patient's orders off of hold to restart the dispensing of the medication.

The option will not take action on individual orders that it finds already on hold. When this option is used to put all orders on hold, the system will print labels, for each medication order newly put on hold, indicating on the label that the medication is on hold. Also, the profile will notify the user that the patient's orders have been placed on hold; the letter  $\mathbf{H}$  will be placed in the Status/Info column on the profile for each formerly active order.

When the option is used to take all orders off of hold, the system will reprint labels for the medication orders that were taken off hold and indicate on the label that the medication is off hold. Again, this option will take no action on individual orders that it finds were not on hold. The profile will display to the user that the patient's orders have been taken off hold.

## Example 1: Hold All of a Patient's Orders

Select Unit Dose Medications Option: Hold All of a Patient's Orders Select PATIENT: PSJPATIENT2,TWO 000-00-0002 02/22/42 A-6 DO YOU WANT TO PLACE THIS PATIENT'S ORDERS ON HOLD? Yes// <Enter> (Yes) HOLD REASON: SURGERY SCHEDULED FOR 9:00AM ...a few moments, please.....DONE! To take the orders off of hold, choose this same option and the following will be displayed:

#### Example 2: Take All of a Patient's Orders Off of Hold

Entry and Non-Verified/Pending Orders options.

Select Unit Dose Medications Option: HOld All of a Patient's Orders Select PATIENT: PSJPATIENT2,TWO 000-00-0002 02/22/42 A-6 THIS PATIENT'S ORDERS ARE ON HOLD. DO YOU WANT TO TAKE THIS PATIENT'S ORDERS OFF OF HOLD? Yes// <Enter> (Yes)...... .....DONE!

# 4.1.8. Inpatient Profile

# [PSJ PR]

The *Inpatient Profile* option allows the user to view the Unit Dose and IV orders of a patient simultaneously. The user can conduct the Inpatient Profile search by ward group, ward, or patient. If the selection to sort is by ward, the administration teams may be specified. The default for the administration team is ALL and multiple teams may be entered. If selecting by ward or ward group, the profile may be sorted by patient name or room-bed. To print Outpatients, the user should select the ward group ^OTHER or print by Patient.

Note: Individual orders can be placed on hold or taken off of hold through the Order

When the user accesses this option from the Unit Dose Medications module for the first time within a session, a prompt is displayed to select the IV room. When only one active IV room exists, it will be selected automatically. The user is then given the label and report devices defined for the IV room chosen. If no devices have been defined, the user will be given the opportunity to choose them. If this option is exited and then re-entered within the same session, the current label and report devices are shown.

In the following description, viewing a profile by patient is discussed; however, ward and ward group are handled similarly. The orders on the profile are sorted first by status (ACTIVE, NON-VERIFIED, NON-VERIFIED COMPLEX, PENDING RENEWALS, PENDING COMPLEX, PENDING, RECENTLY DISCONTINUED/EXPIRED)then alphabetically by SCHEDULE TYPE.

The HOURS OF RECENTLY DC/EXPIRED field (#7) has been created in the INPATIENT WARD PARAMETERS file (#59.6). The Inpatient Medications profiles will display the recently discontinued/expired orders that fall within the number of hours specified in this field. The value defined in this field will take precedence over the Inpatient System parameter. The inpatient ward parameter allows for a minimum value of one (1) hour and a maximum value of one hundred twenty (120) hours. The Inpatient Ward Parameters Edit [PSJ IWP EDIT] option allows the user to edit this new ward parameter. If this parameter is not set the software will use the value in the HOURS OF RECENTLY DC/EXPIRED field (#26.8) in the PHARMACY SYSTEM file (#59.7). If neither parameter is set the software will default to twenty-four (24) hours.

The HOURS OF RECENTLY DC/EXPIRED field (#26.8) has been created in the PHARMACY SYSTEM file (#59.7). The Inpatient Medications profiles will display the recently discontinued/expired orders that fall within the number of hours specified in this field. This parameter allows for a minimum value of one (1) hour and a maximum value of one hundred twenty (120) hours. The Systems Parameters Edit [PSJ SYS EDIT] option includes the ability for a user to edit this inpatient site parameter. If neither parameter is set the software will default to twenty-four (24) hours.

On the medication profile in the status column, the codes and the action they represent are as follows:

Order Status: The current status of the order. These statuses include:

- A Active
- N Non-Verified
- O On Call (IV orders only)
- I Incomplete
- HP Placed on hold by provider through CPRS
- H Placed on hold via backdoor Pharmacy
- E Expired
- DP Discontinued by provider through CPRS
- DE Discontinued due to edit via backdoor Pharmacy (Unit Dose orders only)
- D Discontinued via backdoor Pharmacy (IV & UD); discontinued due to edit via backdoor Pharmacy (IV)

The Status column will also display some additional discontinue type actions performed on the order. The codes and the action they represent are as follows:

- DF Discontinued due to edit by a provider through CPRS
- DD Auto discontinued due to death
- DA Auto discontinued due to patient movements

-	nt Order Entry ENT11, ONE	Jun 12, 20 Ward: 2A		:54		Page	:	1 of	1
PID:	000-55-3421	Room-Bed:	102-1		Ht (ci	m):		(	)
DOB:	12/02/23 (82)				Wt(k	g): 100	.00	(06/24/	03)
Sex:	MALE			Adı	mitted:	12/11/	01		
Dx:	HE IS A PAIN.		Last tr	ans	ferred:	12/11/	01		
CrCL:	<not found=""></not>			BS	A (m2):		_		
		A C 1	ΓΙVΕ-						
1	CEFAZOLIN 1 GM			С	06/12	06/22	Н		
	in 5% DEXTROSE 50 ML	Q8H							
2	CIMETIDINE TAB			С	06/12	07/12	А		
	Give: 300MG PO BID								
3	FUROSEMIDE TAB			С	06/01	06/15	ΗP		
	Give: 40MG PO QAM								
	N	0 N - V E	RIFI	ΕD					
4	CAPTOPRIL TAB			С	06/14	06/28	Ν		
	Give: 25MG PO BID								

	PENI	DII	NG				
5	HEPARIN/DEXTROSE INJ,SOLN Give: IV		?	* * * * *	****	P	
6	LACTULOSE SYRUP Give: 10GM/15ML PO BID PRN Give: IV		?	* * * * *	****	P NF	
7	LACTULOSE SYRUP Give: 10GM/15ML PO BID PRN		?	* * * * *	****	P NF	
8	RECENTLY DISCONTIN FOLIC ACID TAB C 06				8 HOURS	)	
9	Give: 1MG PO QAM GENTAMICIN 80 MG in 5% DEXTROSE 100 ML Q8H		С	06/12	06/12	DE	
10	ISONIAZID TAB Give: 300MG PO QD		С	04/03	04/17	DF	
11	POTASSIUM CHLORIDE 10MEQ in 5% DEXTROSE 1000 ML Q8H		С	06/12	06/12	DA	
12	POTASSIUM CHLORIDE 40 MEQ in 5% DEXTROSE 250 ML 120 ml/hr		С	06/12	06/12	DD	
13	PROPRANOLOL TAB Give: 40MG PO Q6H		С	06/15	06/20	DP	
14	THIAMINE TAB Give: 100MG PO BID		С	04/03	04/17	Ε	
	Enter ?? for more actions						
	ient Information tient Record Update		Select New Ord		v		
	<u>.</u>			-	4		

After the user selects the patient for whom a profile view is needed, the length of profile is chosen. The user can choose to view a long or short profile or, if the user decides not to view a profile for the chosen patient, "**NO Profile**" can be selected. When "**NO Profile**" is chosen, the system will return to the "Select PATIENT:" prompt and the user may choose a new patient.

Once the length of profile is chosen, the user can print the patient profile (by accepting the default or typing **P** at the "SHOW PROFILE only, EXPANDED VIEWS only, or BOTH: Profile//" prompt), an expanded view of the patient profile (by typing **E**), or both (by typing **B**). The expanded view lists the details of each order for the patient. The activity logs of the orders can also be printed when the expanded view or both, the expanded view and profile, are chosen.

The advantage of this option is that by viewing the combined Unit Dose/IV profile of a patient, the user can quickly determine if any corrections or modifications need to be made for existing or future orders based on Unit Dose or IV medications already being received by the patient. Sometimes the pharmacist must revise a prospective order for a patient based on the Unit Dose or IV medications already prescribed for the patient.



**Note**: For Unit Dose orders, the long activity log shows all activities of an order, while the short activity log excludes the field changes, and shows only the major activities.

#### **Example: Inpatient Profile**

```
Select Unit Dose Medications Option: IPF Inpatient Profile
Select by WARD GROUP (G), WARD (W), or PATIENT (P): Patient <Enter>
Select PATIENT: PSJPATIENT1,ONE
                                        000-00-0001 08/18/20 1 EAST
Select another PATIENT: <Enter>
SHORT, LONG, or NO Profile? SHORT// <Enter> SHORT
Show PROFILE only, EXPANDED VIEWS only, or BOTH: PROFILE// BOTH
Show SHORT, LONG, or NO activity log? NO// SHORT
Select PRINT DEVICE: 0;80 NT/Cache virtual TELNET terminal
            INPATIENT MEDICATIONS 09/21/00 12:33
               SAMPLE HEALTHCARE SYSTEM
                        Ward: 1 EAST
PSJPATIENT1,ONE Ward: 1 EAST
PID: 000-00-0001 Room-Bed: B-12
                                             Ht(cm): _____(
   DOB: 08/18/20 (80)
                                             Wt(kg):
                                           Admitted: 05/03/00
   Sex: MALE
   Dx: TESTING
 CrCL: <Not Found>
                                          BSA (m2):
Allergies:
  ADR:
                  ----ACTIVE--
  1 -> AMPICILLIN CAP
                                          C 09/07 09/21 A
  Give: 500MG PO QID
     Give: 100MG PO Q24H
                   ------
Patient: PSJPATIENT1, ONE
                            Status: ACTIVE
Orderable Item: AMPICILLIN CAP
 Instructions:
Dosage Ordered: 500MG
                                Start: 09/07/00 15:00
Stop: 09/21/00 24:00
     Duration:
   Med Route: ORAL (PO)
Schedule Type: CONTINUOUS
    Schedule: QID
    min Times: 01-09-15-20
Provider: PSJPROVIDER,ONE [es]
Units Units Inactive
U/D Disp'd Ret'd Date
  Admin Times: 01-09-15-20
Dispense Drugs
                                   1 0
AMPICILLIN 500MG CAP
                                              0
ORDER NOT VERIFIED
Entry By: PSJPROVIDER, ONE
                                             Entry Date: 09/07/00 13:37
Enter RETURN to continue or '^' to exit:
   Date: 09/07/00 14:07 User: PSJPHARMACIST, ONE
Activity: ORDER VERIFIED BY PHARMACIST
```

-----report continues-----

#### **Example: Inpatient Profile (continued)**

	Status:	NON-VERI	FIED
	<b>C 1 1 1</b>	00/00/00	00.00
	Stop:	10/04/00	24:00
U/D			
1	0	0	
1	0	0	
	Entru	Data: 00	/10/00 00.55
		Start: Stop: U/D Disp'd 1 0 1 0	

# 4.2. IV Menu Option [PSJI MGR]

The *IV Menu* option is used to access the order entry, patient profiles, and various reports and is the main starting point for the IV system.

#### **Example: IV Menu**

```
Select IV Menu Option: ?
   CRL Change Report/Label Devices (IV)
   CIR Change to Another IV Room (IV)
   Drug Inquiry (IV)
IOE Inpatient Order Er
IPF Inpatient Profile
          Inpatient Order Entry
          Barcode ID - Return and Destroy (IV)
          Check Drug Interaction
          Label Menu (IV) ...
          Manufacturing List (IV)
          Order Entry (IV)
          Profile (IV)
          REPorts (IV) ...
          RETurns and Destroyed Entry (IV)
          SUPervisor's Menu (IV) ...
          SUSpense Functions (IV) ...
          Update Daily Ward List (IV)
          Ward List (IV)
```

Within the Inpatient Medications package, there are two different paths that the pharmacist can take to enter a new IV order or take action on an existing order. They are (1) *Order Entry (IV)* and (2) *Inpatient Order Entry*. Each of these paths differs by the prompts that are presented. Once the pharmacist has reached the point of entering a new order or selecting an existing order, the process becomes the same for each path.

Patient locks and order locks are incorporated within the Inpatient Medications package. When a user (User 1) selects a patient through either of the two paths, *Order Entry (IV) or Inpatient Order Entry*, and this patient has already been selected by another user (User 2), the user (User 1) will see a message that another user (User 2) is processing orders for this patient. This will be a lock at the patient level within the Pharmacy packages. When the other user (User 2) is entering a new order for the patient, the user (User 1) will not be able to access the patient due to a patient lock within the VistA packages. A lock at the order level is issued when an order is selected through Inpatient Medications for any action other than new order entry. Any users attempting to access this patient's order will receive a message that another user is working on this order. This order level lock is within the VistA packages.

The two different paths for entering a new order or taking an action on an existing order are summarized below.

# 4.2.1. Order Entry (IV) [PSJI ORDER]

The *Order Entry (IV)* option allows the pharmacist to complete, edit, renew, and discontinue orders and to place existing orders on hold or on call. This option also allows the user to create new orders and new labels. A long profile can be chosen to review all of the patient's IV orders, or the user can bypass the profile by selecting NO Profile, and proceed directly to order entry. The profile is essentially the same as that generated by the *Profile (IV)* option. The long profile shows all orders, including discontinued and expired orders. The short profile omits the discontinued and expired orders.

After selecting the *Order Entry (IV)* option from the *IV Menu* option, the pharmacist will be prompted to select the patient. At the "Select PATIENT:" prompt, the user can enter the patient's name or enter the first letter of the patient's last name and the last four digits of the patient's social security number (e.g., P0001). The Patient Information Screen is displayed, as shown in the following example.

Before the Patient Information screen displays, if the patient selected has no allergy assessment on file, the following prompt displays to the pharmacist/user:

"NO ALLERGY ASSESSMENT exists for this patient! Would you like to enter one now?"

- If the pharmacist/user enters 'YES,' he/she is prompted to enter the allergy information.
- If the pharmacist/user enters 'NO,' a pharmacist intervention is created, with a type of 'NO ALLERGY ASSESSMENT.' The pharmacist/user is then prompted for Provider and Recommendation information.

**Note:** If the selected patient is Sensitive, Discharged, both Sensitive and Discharged, or Deceased, there are variations in the Order Entry process and in the prompts that display to the pharmacist/user.

#### **Example: Pharmacist Answers 'Yes' and Enters Allergy Information**

Select PATIENT: PSJPATIENT1, ONE NO ALLERGY ASSESSMENT exists for this patient! Would you like to enter one now? No// YES (Yes) Does this patient have any known allergies or adverse reactions? : Yes This patient has no allergy/adverse reaction data. Enter Causative Agent: LATEX Checking existing PATIENT ALLERGIES (#120.8) file for matches... Now checking GMR ALLERGIES (#120.82) file for matches... Now checking the National Drug File - Generic Names (#50.6) Now checking the National Drug File - Trade Names (#50.67) Now checking the INGREDIENTS (#50.416) file for matches... ...OK? Yes// Y (Yes) LATEX OK? Yes// Y (Yes)

#### Example: Pharmacist Answers 'No' and Intervention is Created

Select PATIENT: PSJPATIENT1, ONE NO ALLERGY ASSESSMENT exists for this patient! Would you like to enter one now? No// N (No) Now creating Pharmacy Intervention PROVIDER: Select one of the following: 1 UNABLE TO ASSESS 2 OTHER RECOMMENDATION: ^

See 'Pharmacy Intervention Menu' if you want to delete this intervention or for more options.

Press Return to continue...

(This page included for two-sided copying.)

#### **Example: Patient Information**

Patient Information	Feb 28, 2011009:15:52	Page: 1 of	1
BCMA, EIGHTYNINE-PATIENT	Ward: BCMA	A	
PID: 666-33-0089	Room-Bed: 13-A	Ht(cm): (	)
DOB: 04/07/35 (75)		Wt(kg): (	)
Sex: FEMALE	Adm	tted: 02/08/02	
Dx: BROKEN LEG	Last transfe	erred: *******	
CrCL: <not found=""></not>	BSA	(m2):	
Allergies - Verified: STRAWB	ERRIES		
Non-Verified:			
Remote: No remo	ote data available		
Adverse Reactions:			
Inpatient Narrative:			
Outpatient Narrative:			
<b>T</b> ( ) ) ) (			
Enter ?? for more a			
PU Patient Record Update	NO New Order	-	
DA Detailed Allergy/ADR List	IN Intervent:	on Menu	
VP View Profile			
Select Action: View Profile/,	/		

The pharmacist can now enter a Patient Action at the "Select Action: View Profile//" prompt in the Action Area of the screen.

# 4.2.2. Inpatient Order Entry [PSJ OE]

The *Inpatient Order Entry* option allows the pharmacist to complete, create, edit, renew, and discontinue IV and Unit Dose orders, as well as put existing IV and Unit Dose orders on hold for any patient, while remaining in the IV module. The IV orders can also be put on call. This option expedites order entry since the pharmacist is not required to change modules to enter IV and Unit Dose orders.

When the user accesses the *Inpatient Order Entry* option for the first time within a session, a prompt is displayed to select the IV room in which to enter orders. When only one active IV room exists, the system will automatically select that IV room. The user is then given the label and report devices defined for the IV room chosen. If no devices have been defined, the user will be given the opportunity to choose them. If this option is exited and then re-entered within the same session, the current label and report devices are shown. The following example shows the option re-entered during the same session.

#### **Example: Inpatient Order Entry**

```
Select IV MENU Option: IOE Inpatient Order Entry
You are signed on under the BIRMINGHAM ISC IV ROOM
Current IV LABEL device is: NT TELNET TERMINAL
Current IV REPORT device is: NT TELNET TERMINAL
Select PATIENT: PSJPATIENT1,ONE
```

At the "Select PATIENT:" prompt, the user can enter the patient's name or enter the first letter of the patient's last name and the last four digits of the patient's social security number (e.g., P0001).

Before the Patient Information screen displays, if the patient selected has no allergy assessment on file, the following prompt displays to the pharmacist/user:

"NO ALLERGY ASSESSMENT exists for this patient! Would you like to enter one now?"

- If the pharmacist/user enters 'YES,' he/she is prompted to enter the allergy information.
- If the pharmacist/user enters 'NO,' a pharmacist intervention is created, with a type of 'NO ALLERGY ASSESSMENT.' The pharmacist/user is then prompted for Provider and Recommendation information.

**Note:** If the selected patient is Sensitive, Discharged, both Sensitive and Discharged, or Deceased, there are variations in the Order Entry process and in the prompts that display to the pharmacist/user.

## Example: Pharmacist Answers 'Yes' and Enters Allergy Information

```
Select PATIENT: PSJPATIENT1, ONE
NO ALLERGY ASSESSMENT exists for this patient!
Would you like to enter one now? No// YES (Yes)
Does this patient have any known allergies or adverse reactions? : Yes
This patient has no allergy/adverse reaction data.
Enter Causative Agent: LATEX
Checking existing PATIENT ALLERGIES (#120.8) file for matches...
Now checking GMR ALLERGIES (#120.82) file for matches...
Now checking the National Drug File - Generic Names (#50.6)
Now checking the National Drug File - Trade Names (#50.67)
Now checking the INGREDIENTS (#50.416) file for matches...
...OK? Yes// Y (Yes)
LATEX OK? Yes// Y (Yes)
```

#### Example: Pharmacist Answers 'No' and Intervention is Created

```
Select PATIENT: PSJPATIENT1, ONE
NO ALLERGY ASSESSMENT exists for this patient!
Would you like to enter one now? No// N (No)
Now creating Pharmacy Intervention
PROVIDER:
Select one of the following:
1 UNABLE TO ASSESS
2 OTHER
RECOMMENDATION: ^
See 'Pharmacy Intervention Menu' if you want to delete this
intervention or for more options.
Press Return to continue...
```

The Patient Information Screen is displayed:

#### **Example: Patient Information**

```
        Patient Information
        Feb 28, 2011@09:15:52
        Page:
        1 of
        1

        BCMA,EIGHTYNINE-PATIENT
        Ward:
        BCMA
        A
        A

        PID:
        666-33-0089
        Room-Bed:
        13-A
        Ht(cm):
        ()
        )

        DOB:
        04/07/35
        (75)
        Wt(kg):
        ()
        )

                                                                                   Ht(cm):
Wt(kg):
                                                                      Admitted: 02/08/02
    Sex: FEMALE
      Dx: BROKEN LEG
                                                                   Last transferred: *******
Allergies - Verified: STRAWBERRIES
          Non-Verified:
                      Remote: No remote data available
    Adverse Reactions:
 Inpatient Narrative:
Outpatient Narrative:
                Enter ?? for more actions
PU Patient Record UpdateNO New Order EntryDA Detailed Allergy/ADR ListIN Intervention Mer
                                                                 IN Intervention Menu
VP View Profile
Select Action: View Profile//
```

The pharmacist can now enter a Patient Action at the "Select Action: View Profile//" prompt in the Action Area of the screen.

# 4.2.3. Patient Actions

The Patient Actions are the actions available in the Action Area of the List Manager Screen. These actions pertain to the patient information and include editing, viewing, and new order entry.

# 4.2.3.1. Patient Record Update

The Patient Record Update action allows editing of the Inpatient Narrative and the Patient's Default Stop Date and Time for Unit Dose Order entry.

## **Example: Patient Record Update**

```
Feb 28, 2011@09:15:52 Page: 1 of 1
Patient Information
Patient InformationFeb 20, 2011000.10.02BCMA,EIGHTYNINE-PATIENTWard: BCMAPID: 666-33-0089Room-Bed: 13-ADOB: 04/07/35 (75)Wt (kg):Sex: FEMALEAdmitted: 02/08/02
                                                                        A
                                                                                (____
    Dx: BROKEN LEG
                                              Last transferred: *******
Allergies - Verified: STRAWBERRIES
       Non-Verified:
               Remote: No remote data available
  Adverse Reactions:
 Inpatient Narrative:
Outpatient Narrative:
           Enter ?? for more actions
PU Patient Record Update NO New Order Entry
DA Detailed Allergy/ADR List IN Intervention Mer
                                              IN Intervention Menu
VP View Profile
Select Action: View Profile//
```

The "INPATIENT NARRATIVE: INP NARR...//" prompt allows the pharmacist to enter information in a free text format, up to 250 characters.

The "UD DEFAULT STOP DATE/TIME:" prompt accepts the date and time entry to be used as the default value for the STOP DATE/TIME of the Unit Dose orders during order entry and renewal processes. This value is used only if the corresponding ward parameter is enabled. The order entry and renewal processes will sometimes change this date and time.

**Note**: If the Unit Dose order, being finished by the pharmacist, is received from CPRS and has a duration assigned, the UD DEFAULT STOP DATE/TIME is displayed as the Calc Stop Date/Time.

When the SAME STOP DATE ON ALL ORDERS parameter is set to Yes, the module will assign the same default stop date for each patient. This date is initially set when the first order is entered for the patient, and can change when an order for the patient is renewed. This date is shown as the default value for the stop date of each of the orders entered for the patient.

**Note**: If this parameter is not enabled, the user can still edit a patient's default stop date. Unless the parameter is enabled, the default stop date will not be seen or used by the module.

Examples of Valid Dates and Times:

- JAN 20 1957 or 20 JAN 57 or 1/20/57 or 012057
- T (for TODAY), T+1 (for TOMORROW), T+2, T+7, etc.
- T-1 (for YESTERDAY), T-3W (for 3 WEEKS AGO), etc.
- If the year is omitted, the computer uses CURRENT YEAR. Two-digit year assumes no more than 20 years in the future, or 80 years in the past.
- If only the time is entered, the current date is assumed.
- Follow the date with a time, such as JAN 20@10, T@10AM, 10:30, etc.
- The pharmacist may enter a time, such as NOON, MIDNIGHT, or NOW.
- The pharmacist may enter NOW+3' (for current date and time Plus 3 minutes \*Note--the Apostrophe following the number of minutes)
- <u>Time is REQUIRED in this response.</u>

# 4.2.3.2. New Order Entry

The New Order Entry action, from the *Inpatient Order Entry* option, allows the pharmacist to enter new Unit Dose and IV orders for the patient. Only one user is able to enter new orders on a selected patient due to the patient lock within the VistA applications. This minimizes the chance of duplicate orders.

For IV order entry, the pharmacist must bypass the "Select DRUG:" prompt (by pressing **<Enter>**) and then choosing the IV Type at the "Select IV TYPE:" prompt. The following are the prompts that the pharmacist can expect to encounter while entering a new IV order for the patient.

## • "Select IV TYPE:"

IV types are admixture, piggyback, hyperal, syringe, and chemotherapy. An admixture is a Large Volume Parenteral (LVP) solution intended for continuous parenteral infusion. A piggyback is a small volume parenteral solution used for intermittent infusion. Hyperalimentation (hyperal) is long-term feeding of a protein-carbohydrate solution. A syringe IV type order uses a syringe rather than a bottle or a bag. Chemotherapy is the treatment and prevention of cancer with chemical agents.

When an order is received from CPRS, Inpatient Medications will accept and send updates to IV Types from CPRS. When an IV type of Continuous is received, Inpatient Medications defaults to an IV type of Admixture. However, when an IV type of Intermittent is received, Inpatient Medications defaults to an IV type of piggyback.

## • "Select ADDITIVE:"

There can be any number of additives for an order, including zero. An additive or additive synonym can be entered. If the Information Resources Management Service (IRMS) Chief/Site Manager or Application Coordinator has defined it in the IV ADDITIVES file, the pharmacist may enter a quick code for an additive. The quick code allows the user to pre-define certain fields, thus speeding up the order entry process. The <u>entire</u> quick code name must be entered to receive all pre-defined fields in the order.

Note: Drug inquiry is allowed during order entry by entering two question marks (??) at the STRENGTH prompt for information on an additive or solution.

When an additive is chosen, if an active drug text entry for the Dispense Drug and/or Orderable Item linked to this additive exists, then the prompt, "Restriction/Guideline(s) exist. Display?:" will be displayed along with the corresponding defaults. The drug text indicator will be **<DIN>** and will be displayed on the right side of the IV Type on the same line. This indicator will be highlighted.

If the Dispense Drug tied to the Additive or the Orderable Item has a non-formulary status, this status will be displayed on the screen as "\*N/F\*" beside the Additive or Orderable Item.

## • "Select SOLUTION:"

There can be any number of solutions in any order, depending on the type. It is even possible to require zero solutions when an additive is pre-mixed with a solution. If no solutions are chosen, the system will display a warning message, in case it is an oversight, and gives an opportunity to add one. The pharmacist may enter an IV solution or IV solution synonym.

When a solution is chosen, if an active drug text entry for the Dispense Drug and/or Orderable Item linked to this solution exists, then the prompt, "Restriction/Guideline(s) exist. Display?:" will be displayed along with the corresponding defaults. The drug text indicator will be  $\langle DIN \rangle$  and will be displayed on the right side of the IV Type on the same line. This indicator will be highlighted.

If the Dispense Drug tied to the Solution or the Orderable Item has a non-formulary status, this status will be displayed on the screen as "\*N/F\*" beside the Solution or Orderable Item.

## • "INFUSION RATE:"

The infusion rate is the rate at which the IV is to be administered. This value, in conjunction with the total volume of the hyperal or the admixture type, is used to determine the time covered by one bag; hence, the system can predict the bags needed during a specified time of coverage. This field is free text for piggybacks. For admixtures, a number that will represent the infusion rate must be entered. The pharmacist can also specify the # of bags per day that will be needed. **Example:** 125 = 125 ml/hour (IV system will calculate bags needed per day), 125@2 = 125 ml/hour with 2 labels per day, Titrate@1 = Titrate with 1 label per day. The format of this field is either a number only or <FREE TEXT > @ <NUMBER OF LABELS PER DAY > (e.g., Titrate @ 1). When an order is received from CPRS, Inpatient Medications accepts infusion rates in both ml/hour and as "infuse over time." In the Order View screen, for orders with an IV Type considered Intermittent, the infusion rate will display as "infuse over" followed by the time. For example, infuse over 30 minutes.

# **Note:** If an administration time(s) is defined, the number of labels will reflect the administration time(s) for the IVPB type orders. **Example:** one administration time of 12:00 is specified. The infusion rate is entered as 125@3. Only 1 label will print.

# • "MED ROUTE:"

Inpatient Medications uses the medication route provided by CPRS as the default when finishing an IV order, and transmits any updates to an order's medication route to CPRS.

Inpatient Medications determines the default medication route for a new order entered through Inpatient Medications and sends the full Medication Route name for display on the BCMA VDL.

This is the administration route to be used for the order. If a Medication Route is identified for the selected Orderable Item, it will be used as the default for the order. Inpatient Medications applies the Medication Route provided by CPRS as the default when finishing an IV order.

- If no medication route is specified, Inpatient Medications will use the Medication Route provided by CPRS as the default when finishing an IV order.
- If updates are made to the medication route, Inpatient Medications will transmit any updates to an order's Medication Route to CPRS.
- Inpatient Medications determines the default Medication Route for a new order.
- Inpatient Medications sends the full Medication Route name for display on the BCMA VDL.

# • "SCHEDULE:"

This prompt occurs on piggyback and intermittent syringe orders. Schedules must be selected from the ADMINISTRATION SCHEDULE file, with the following exceptions:

- Schedule containing PRN: (Ex. TID PC PRN). If the schedule contains PRN, the base schedule must be in the ADMINISTRATION SCHEDULE file.
- Day of Week schedules (Ex. MO-FR or MO-FR@0900)
- Admin Time Only schedules (Ex. 09-13)



**Note**: Order entry will permit the entry of a Day-of-Week schedule in the following format: days@schedule name (e.g. MO-WE-FR@BID, TU@Q6H).

**Note:** Inpatient Medications will translate a Day of Week schedule into appropriate administration times. For example: "MO-WE-FR@BID" is translated to "MO-WE-

FR@10-22". The schedule after the "@" will be a valid schedule from the ADMINISTRATION SCHEDULE file (#51.1).

# • "ADMINISTRATION TIME:"

This is free text. The pharmacist might want to enter the times of dose administration using military time such as 03-09-15-21. Administration times must be entered in a two or four digit format. If multiple administration times are needed, they must be separated by a dash (e.g., 09-13 or 0900-1300). This field must be left blank for odd schedules (e.g., Q16H).

# • "OTHER PRINT INFO:"

The system allows a word processing entry of unlimited free text. For new order entry, when Other Print Info is added, the pharmacist is prompted whether to flag this field for display in a BCMA message box. When finishing orders placed through CPRS, where the Provider Comments are not too long to be placed in this field, the pharmacist is given the option to copy the comments into this field. Should the pharmacist choose to copy and flag these comments for display in a BCMA message *box on the VDL, an exclamation mark "!" will appear in the order next to this field*.

The following menu choices regarding copying of provider comments are available:

- Y Yes (copy) This will copy Provider Comments into the Other Print Info field.
- N No (don't copy) This will bypass copying Provider Comments.
- ! Copy and flag for display in a BCMA Message Box This will copy Provider Comments into the Other Print Info field and flag for display in a BCMA Message Box.
- E Copy and Edit This will copy Provider Comments into the Other Print Info field and open in a word processing window for editing.

The system enables the pharmacist to review the provider comments received from CPRS during the finishing of an IV order. A maximum of 60 characters of text is printed on the IV label from Other Print Info. When Other Print Info exceeds 60 characters, the message: "Instructions too long. See Order View or BCMA for full text." appears on the IV label.

Before the pharmacist enters Other Print Info information, the message: "WARNING, IF OTHER PRINT INFO exceeds one line of 60 characters, 'Instructions too long. See Order View or BCMA for full text.' prints on the IV label instead of the full text."

After the pharmacist enters Other Print Info information, if the entry exceeds one line of 60 characers, the message: "WARNING OTHR PRINT INFO exceeds one line of 60 characers, 'Instructions too long. See Order View or BCMA for full text.' prints on the IV label instead of the full text."

#### **Example: Other Print Info**

```
OTHER PRINT INFO
This text is Other Print Info
Would you like to flag the Other Print Info field for display in a BCMA
Message box?
Select one of the following:
Y Yes
N No
Flag the Other Print Info (Yes/No): y Yes
```



**Note:** For "DONE" Orders (CPRS Med Order) <u>only</u>, the Provider Comments are automatically placed in the Other Print Info. If the Provider Comments are greater than 60 characters, Other Print Info will display "REFERENCE PROVIDER COMMENTS IN CPRS FOR INSTRUCTIONS."

## • "START DATE / TIME:"

The system calculates the default start date/time for order administration based on the DEFAULT START DATE CALCULATION field in the INPATIENT WARD PARAMETERS file. This field allows the site to use the NEXT or CLOSEST administration or delivery time, or NOW, which is the order's login date/time as the default start date. When NOW is selected for this parameter, it will <u>always</u> be the default start date/time for IVs. This may be overridden by entering the desired date/time at the prompt.

When NEXT or CLOSEST is used in this parameter and the IV is a continuous-type IV order, the default answer for this prompt is based on the delivery times for the IV room specified for that order entry session. For intermittent type IV orders, if the order has administration times, the start date/time will be the NEXT or CLOSEST administration time depending on the parameter. If the intermittent type IV order does not have administration times, the start date/time will round up or down to the closest hour. The Site Manager or Application Coordinator can change this field.

## • "STOP DATE / TIME:"

The system calculates the default Stop Date/Time for order administration based on the STOP TIME FOR ORDER site parameter. The default date shown is the least of (1) the <IV TYPE> GOOD FOR HOW MANY DAYS site parameter (where <IV TYPE> is LVPs, PBs, etc.), (2) the NUMBER OF DAYS FOR IV ORDER field (found in the IV ADDITIVES file) for all additives in this order, or (3) the DAY (nD) or DOSE (nL) LIMIT field (found in the PHARMACY ORDERABLE ITEM file) for the orderable item associated with this order. The Site Manager or Application Coordinator can change these fields.

(This page included for two-sided copying.).

# • "NATURE OF ORDER:"

This is the method the provider used to communicate the order to the user who entered or took action on the order. Nature of Order is defined in CPRS. "Written" will be the default for new orders entered. When a new order is created due to an edit, the default will be Service Correction. The following table shows some Nature of Order examples.

Nature of Order	Description	Prompted for Signature in CPRS?	Chart Copy Printed?
Written	The source of the order is a written doctor's order	No	No
Verbal	A doctor verbally requested the order	Yes	Yes
Telephoned	A doctor telephoned the service to request the order	Yes	Yes
Service Correction	The service is discontinuing or adding new orders to carry out the intent of an order already received	No	No
Duplicate	Duplicate       This applies to orders that are discontinued because they are a duplicate of another order		Yes
Policy	These are orders that are created as a matter of hospital policy	No	Yes

The Nature of Order abbreviation will display on the order next to the Provider's Name. The abbreviations will be in lowercase and enclosed in brackets. Written will display as [w], telephoned as [p], verbal as [v], policy as [i], electronically entered as [e], and service correction as [s]. If the order is electronically signed through the CPRS package <u>AND</u> the CPRS patch OR\*3\*141 is installed on the user's system, then [es] will appear next to the Provider's Name instead of the Nature of Order abbreviation.

## • "Select CLINIC LOCATION:"

This prompt is only displayed for Outpatient IV orders entered through the Inpatient Medications package. The user will enter the hospital location name when prompted.

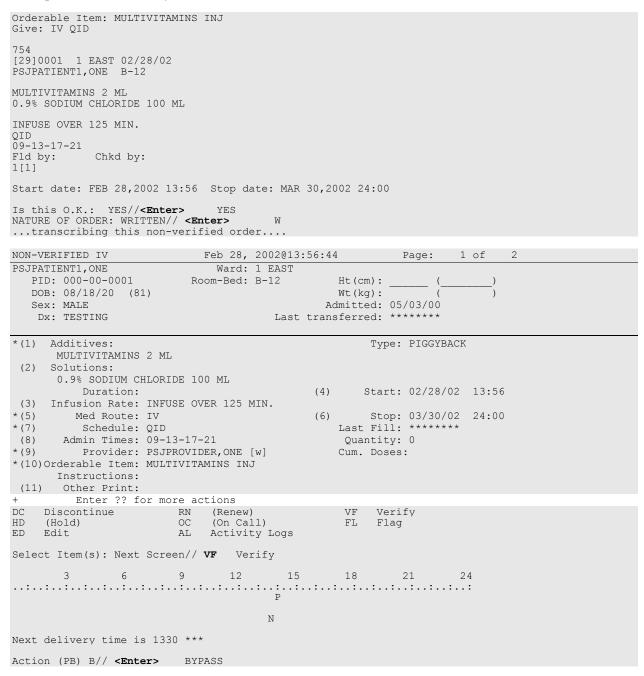
Note: While entering an order, the pharmacist can quickly delete the order by typing a caret (^) at any one of the prompts listed above except at the "STOP DATE/TIME:" prompt. Once the user has passed this prompt, if the order still needs to be deleted, a caret (^) can be entered at the "Is this O.K.:" prompt.

## **Example: New Order Entry**

Inpatient Order Entry	Feb 28, 2002@13:48:47	Page: 1 of 3
PSJPATIENT1, ONE	Ward: 1 EAST Room-Bed: B-12 Ht(cm): Wt(kg): Admitted: Last transferred: BSA (m2):	() () 05/03/00
1 BACLOFEN TAB Give: 10MG PO QDAI PATIENT SPITS OUT 2 PREDNISONE TAB	MEDICINE	03/06 A
Select Action: Next Screen// Select Drug:	C 02/20 Y O 02/11 NOW O 02/11 STAT actions SO Select Order NO New Order Entry NO New Order Entry	02/11 E 02/11 E
Select IV TYPE: P PIGGYBACK Select ADDITIVE: MULTI 1 MULTIVITAMIN INJ 2 MULTIVITAMINS CHOOSE 1-2: 2 MULTIVITAMINS (The units of strength for t Strength: 2 ML Select ADDITIVE: <b><enter></enter></b> Select SOLUTION: <b>0.9</b> 1 0.9% SODIUM CHLORID 2 0.9% SODIUM CHLORID CHOOSE 1-2: <b>1</b> 0.9% SODIUM C Now Processing Enhanced Orde Enhanced Order Checks cannot Reason: Drug not matched t	his additive are in ML) E 100 ML E 50 ML HLORIDE 100 ML r Checks! Please wait be performed for Local Drug: N	MULTIVITAMINS 2 ML
Press Return to continue INFUSION RATE: <b>125</b> INFUSE MED ROUTE: IV// <b><enter></enter></b> SCHEDULE: <b>QID</b> 1 QID 09-13-17-21 2 QID AC 0600-1100 CHOOSE 1-2: <b>1</b> 09-13-17- ADMINISTRATION TIMES: 09-13- REMARKS: <b><enter></enter></b> OTHER PRINT INFO: <b><enter></enter></b> START DATE/TIME: FEB 28,2002 STOP DATE/TIME: FEB 28,2002 PROVIDER: PSJPROVIDER,ONE //	-1630-2000 21 17-21// <b><enter></enter></b> @13:56// <b><enter></enter></b> (FEB 28, 2002 24:00// <b><enter></enter></b>	

After entering the data for the order, the system will prompt the pharmacist to confirm that the order is correct. The IV module contains an integrity checker to ensure the necessary fields are answered for each type of order. The pharmacist must edit the order to make corrections if all of these fields are not answered correctly. If the order contains no errors, but has a warning, the user will be allowed to proceed.

#### **Example: New Order Entry (continued)**



When the order is correct and verified, and the Activity Ruler site parameter is turned on, the system will display a time line. The time line is a visual representation of the relationship between start of coverage times, doses due, and order start times. The letters **P**, **A**, **H**, **S**, or **C** show the start of coverage times for each IV type. If there is an asterisk (\*) after the letter, this means that the Ward List has been run for this start of coverage type. The caret (^) shows when the doses are due, and the **N** indicates current time in relation to the order. The next delivery time will also be listed.

The "Action (PBS)" prompt will appear next, with all of the valid actions listed in parentheses. The following are the codes for the possible actions:

- **P** Print specified number of labels now.
- **B** Bypass any more action (entering a caret (^) will also do this).
- S Suspend a specified number of labels for the IV room to print on demand.

The **S** will only appear as a valid action if the USE SUSPENSE FUNCTIONS site parameter is answered with **1** or **YES**. The user can perform more than one action, but each action must be done one at a time. As each action is taken, those that operate on labels will reduce the total labels by that amount (e.g., eight labels are needed, three are suspended, then five are available to print).

# 4.2.3.3. Detailed Allergy/ADR List

The Detailed Allergy/ADR List action displays a detailed listing of the selected item from the patient's Allergy/ADR List. Entry to the *Edit Allergy/ADR Data* option is provided with this list also.

# • Enter/Edit Allergy/ADR Data

Provides access to the Adverse Reaction Tracking (ART) package to allow entry and/or edit of allergy adverse reaction data for the patient. See the Allergy package documentation for more information on Allergy/ADR processing.

# • Select Allergy

Allows the user to view a specific allergy.

# 4.2.3.4. Intervention Menu

This option is only available to those users who hold the PSJ RPHARM key.

The Intervention Menu action allows entry of new interventions and edit, delete, view, or printing of an existing intervention. Each kind of intervention will be discussed and an example will follow.

**Note:** Interventions can also be dynamically created in response to Order Checks for critical drug-drug interactions and allergy/ADRs. Refer to <u>Section 4.3 Order Checks</u>.

If a change is made to an intervention associated to an inpatient order made in response to Critical Drug-Drug and/or Allergy/ADR, the changes are reflected and displayed whenever interventions display.

New interventions entered via the Intervention Menu are at the patient level and are not associated with a particular order. Consequently, new entries made through this menu are not reflected in the OCI listing, the BCMA Display Order detail report, and do not cause highlighting in BCMA.

New: This option is used to add an entry into the APSP INTERVENTION file.

#### **Example: New Intervention**

Patient Information Sep 22, 2000 08:03:07 Page: 1 of 1 PSJPATIENT2, TWO PID: 000-00-0002 Ward: 1 West <A> Room-Bed: A-6 Ht(cm): 167.64 (04/21/99)DOB: 02/22/42 (58) Wt(kg): 85.00 (04/21/99) Sex: MALE Admitted: 09/16/99 Dx: TEST PATIENT Last transferred: \*\*\*\*\* Allergies - Verified: CARAMEL, CN900, LOMEFLOXACIN, PENTAMIDINE, PENTAZOCINE, CHOCOLATE, NUTS, STRAWBERRIES, DUST Non-Verified: AMOXICILLIN, AMPICILLIN, TAPE, FISH, FLUPHENAZINE DECANOATE Remote: Adverse Reactions: Inpatient Narrative: Inpatient narrative Outpatient Narrative: This is the Outpatient Narrative. This patient doesn't like waiting at the pickup window. He gets very angry. Enter ?? for more actions PU Patient Record Update DA Detailed Allergy/ADR List NO New Order Entry IN Intervention Menu VP View Profile Select Action: View Profile// IN Intervention Menu --- Intervention Menu ---PO Print Pharmacy Intervention DI Delete Pharmacy Intervention ED Edit Pharmacy Intervention VP View Pharmacy Intervention Enter Pharmacy Intervention NE Select Item(s): NE Enter Pharmacy Intervention Select APSP INTERVENTION INTERVENTION DATE: T SEP 22, 2000 Are you adding 'SEP 22, 2000' as a new APSP INTERVENTION (the 155TH)? No// Y (Yes) 02-22-42 APSP INTERVENTION PATIENT: **PSJPATIENT2, TWO** 000000002 Ν SC VETERAN APSP INTERVENTION DRUG: WAR BL100 WARFARIN 10MG TAB 1 BL100 TAB \*\*AUTO STOP 2D\*\* WARFARIN 10MG U/D 2 WARFARIN 2.5MG 3 BL100 TAB WARFARIN 2.5MG U/D BL100 4 TAB \*\*AUTO STOP 2D\*\* BL100 TAB 5 WARFARIN 2MG Press <RETURN> to see more, '^' to exit this list, OR CHOOSE 1-5: 1 WARFARIN 10MG BL100 PROVIDER: **PSJPROVIDER,ONE** PROV TAB INSTITUTED BY: PHARMACY// <Enter> PHARMACY INTERVENTION: ALLERGY RECOMMENDATION: NO CHANGE WAS PROVIDER CONTACTED: N NO RECOMMENDATION ACCEPTED: Y YES FINANCIAL COST: <Enter> REASON FOR INTERVENTION: 1> ACTION TAKEN: 1> CLINICAL IMPACT: 1> FINANCIAL IMPACT: 1>

• Edit: This option is used to edit an existing entry in the APSP INTERVENTION file.

#### **Example: Edit an Intervention**

Sep 22, 2000 08:03:07 Patient Information 1 of Page: 1 PSJPATIENT2, TWO Ward: 1 West <A> PID: 000-00-0002 Room-Bed: A-6 Ht(cm): 167.64 (04/21/99) DOB: 02/22/42 (58) Wt(kg): 85.00 (04/21/99) Sex: MALE Admitted: 09/16/99 Dx: TEST PATIENT Last transferred: \*\*\*\* Allergies - Verified: CARAMEL, CN900, LOMEFLOXACIN, PENTAMIDINE, PENTAZOCINE, CHOCOLATE, NUTS, STRAWBERRIES, DUST Non-Verified: AMOXICILLIN, AMPICILLIN, TAPE, FISH, FLUPHENAZINE DECANOATE Remote: Adverse Reactions: Inpatient Narrative: Inpatient narrative Outpatient Narrative: This is the Outpatient Narrative. This patient doesn't like waiting at the pickup window. He gets very angry. Enter ?? for more actions PU Patient Record Update NO New Order Entry DA Detailed Allergy/ADR List IN Intervention Menu VP View Profile Select Action: View Profile// IN Intervention Menu --- Intervention Menu ---DI Delete Pharmacy Intervention PO Print Pharmacy Intervention Edit Pharmacy Intervention VP View Pharmacy Intervention ED NE Enter Pharmacy Intervention Select Item(s): ED Edit Pharmacy Intervention Select INTERVENTION:T SEP 22, 2000 PSJPATIENT2, TWO WARFARIN 10MG INTERVENTION DATE: SEP 22,2000// <Enter> PATIENT: PSJPATIENT2, TWO// <Enter> PROVIDER: PSJPROVIDER, ONE // <Enter> PHARMACIST: PSJPHARMACIST, ONE // <Enter> DRUG: WARFARIN 10MG// <Enter> INSTITUTED BY: PHARMACY// <Enter> INTERVENTION: ALLERGY// <Enter> OTHER FOR INTERVENTION: 1> RECOMMENDATION: NO CHANGE// <Enter> OTHER FOR RECOMMENDATION: 1> WAS PROVIDER CONTACTED: NO// <Enter> PROVIDER CONTACTED: RECOMMENDATION ACCEPTED: YES// <Enter> FINANCIAL COST: <Enter> AGREE WITH PROVIDER: <Enter> REASON FOR INTERVENTION: 1> ACTION TAKEN: 1> CLINICAL IMPACT: 1> FINANCIAL IMPACT: 1>

• **Delete:** This option is used to delete an entry from the APSP INTERVENTION file. The pharmacist may only delete an entry that was entered on the same day.

## **Example: Delete an Intervention**

Patient Information	Sep 22, 2000 08:03:07 Page	e: 1 of 1
PSJPATIENT2, TWO	Ward: 1 West	<a></a>
PID: 000-00-0002	Room-Bed: A-6 Ht(cm): 167.64	
DOB: 02/22/42 (58)	Wt(kg): 85.00	
Sex: MALE	Admitted: 09/16,	
Dx: TEST PATIENT	Last transferred: *****	* * *
Allergies - Verified. CA	ARAMEL, CN900, LOMEFLOXACIN, PENTAMIDINE,	PENTAZOCINE
intergreb verified. of	CHOCOLATE, NUTS, STRAWBERRIES, DUST	
Non-Verified: AM	OXICILLIN, AMPICILLIN, TAPE, FISH,	
	FLUPHENAZINE DECANOATE	
Remote:		
Adverse Reactions:		
Inpatient Narrative: In	±	
-	is is the Outpatient Narrative. This pat:	ient doesn't
like waiting at the pick	sup window. He gets very angry.	
Enter ?? for m	ore actions	
PU Patient Record Update		
DA Detailed Allergy/ADR		
VP View Profile		
Select Action: View Prof	Eile// IN Intervention Menu	
	Intervention Menu	
DI Delete Pharmacy Int	ervention PO Print Pharmacy Inter	rvention
ED Edit Pharmacy Inter	±	
NE Enter Pharmacy Inter	-	VCIICIOII
Select Item(s): <b>DEL</b> De	elete Pharmacy Intervention	
You may only delete entr	ries entered on the current day.	
	N INTERVENTION DATE: T SEP 22, 2000	PSJPATIENT2, TWO
WARFARIN 10MG SURE YOU WANT TO DELETE	חות האחרה האחראים ש <b>דר</b>	
SURE IOU WANT TO DELETE	INE ENITE ENIRI : IED	

• View: This option is used to display Pharmacy Interventions in a captioned format.

#### **Example: View an Intervention**

Sep 22, 2000 08:03:07 Patient Information 1 of Page: 1 PSJPATIENT2, TWO Ward: 1 West <A> PID: 000-00-0002 Room-Bed: A-6 Ht(cm): 167.64 (04/21/99) Wt(kg): 85.00 (04/21/99) DOB: 02/22/42 (58) Sex: MALE Admitted: 09/16/99 Dx: TEST PATIENT Last transferred: \*\*\*\* Allergies - Verified: CARAMEL, CN900, LOMEFLOXACIN, PENTAMIDINE, PENTAZOCINE, CHOCOLATE, NUTS, STRAWBERRIES, DUST Non-Verified: AMOXICILLIN, AMPICILLIN, TAPE, FISH, FLUPHENAZINE DECANOATE Remote: Adverse Reactions: Inpatient Narrative: Inpatient narrative Outpatient Narrative: This is the Outpatient Narrative. This patient doesn't like waiting at the pickup window. He gets very angry. Enter ?? for more actions PU Patient Record Update NO New Order Entry DA Detailed Allergy/ADR List IN Intervention Menu VP View Profile Select Action: View Profile// IN Intervention Menu --- Intervention Menu ---PO Print Pharmacy Intervention DI Delete Pharmacy Intervention Edit Pharmacy Intervention VP View Pharmacy Intervention ED NE Enter Pharmacy Intervention Select Item(s): VW View Pharmacy Intervention Select APSP INTERVENTION INTERVENTION DATE: T SEP 22, 2000 PSJPATIENT2, TWO WARFARIN 10MG ANOTHER ONE: <Enter> INTERVENTION DATE: SEP 22, 2000 PATIENT: PSJPATIENT2, TWO PROVIDER: PROVIDER, ONE PHARMACIST: NURSE, EIGHTEEN DRUG: WARFARIN (COUMADIN) NA 10MG TAB INTERVENTION: ALLERGY INSTITUTED BY: PHARMACY RECOMMENDATION: NO CHANGE WAS PROVIDER CONTACTED: NO RECOMMENDATION ACCEPTED: YES

• **Print:** This option is used to obtain a captioned printout of Pharmacy Interventions for a certain date range. It will print out on normal width paper and can be queued to print at a later time.

#### **Example: Print an Intervention**

 
 Patient Information
 Sep 22, 2000 08:03:07
 Page: 1 of 1

 tient Information
 Sop Er, 11.

 JPATIENT2,TWO
 Ward: 1 West

 PID: 000-00-0002
 Room-Bed: A-6

 Ht(cm): 167.64 (04/21/99)

 DOB: 02/22/42 (58)

 Wt(kg): 85.00 (04/21/99)

 Admitted: 09/16/99
 PSJPATIENT2, TWO Admitted: 09/16/99 Dx: TEST PATIENT Last transferred: \*\*\*\*\* Allergies - Verified: CARAMEL, CN900, LOMEFLOXACIN, PENTAMIDINE, PENTAZOCINE, CHOCOLATE, NUTS, STRAWBERRIES, DUST Non-Verified: AMOXICILLIN, AMPICILLIN, TAPE, FISH, FLUPHENAZINE DECANOATE Remote: Adverse Reactions: Inpatient Narrative: Inpatient narrative Outpatient Narrative: This is the Outpatient Narrative. This patient doesn't like waiting at the pickup window. He gets very angry. Enter ?? for more actions PU Patient Record UpdateNO New Order EntryDA Detailed Allergy/ADR ListIN Intervention Meri IN Intervention Menu VP View Profile Select Action: View Profile// IN Intervention Menu --- Intervention Menu ---PO Print Pharmacy Intervention VP View Pharmacy Intervention Delete Pharmacy Intervention Edit Pharmacy Intervention Enter Pharmacy Intervention DT ED NE Enter Pharmacy Intervention Select Item(s): **PRT** Print Pharmacy Intervention \* Previous selection: INTERVENTION DATE equals 7/2/96 START WITH INTERVENTION DATE: FIRST// T (SEP 22, 2000) GO TO INTERVENTION DATE: LAST// T (SEP 22, 2000) DEVICE: **<Enter>** NT/Cache virtual TELNET terminal Right Margin: 80// PHARMACY INTERVENTION LISTING SEP 22,2000 09:20 PAGE 1 \_\_\_\_\_ INTERVENTION: ALLERGY INTERVENTION DATE: FEB 24,2010 PATIENT: EIGHT, INPATIENT PROVIDER: PROVIDER.ONE PHARMACIST: NURSE.EIGHTEI PROVIDER: PROVIDER, ONE PHARMACIST: NURSE, EIGHTEEN DRUG: WARFARIN (COUMADIN) NA 10MG TA INSTITUTED BY: PHARMACY RECOMMENDATION: NO CHANGE WAS PROVIDER CONTACTED: NO RECOMMENDATION ACCEPTED: YES PROVIDER CONTACTED: REASON FOR ACTION TAKEN: CLINICAL IMPACT: FINANCIAL IMPACT: \_\_\_\_\_ SUBTOTAL 1 SUBCOUNT 1 -----TOTAL. 1 COUNT 1

# 4.2.3.5. View Profile

The View Profile action allows selection of a Long, Short, or NO profile for the patient. The profile displayed in the *Inpatient Order Entry* and *Non-Verified/Pending Orders* options will include IV and Unit Dose orders. The long profile shows all orders, including discontinued and expired orders. Please see the Patient Profile section of this document for more discussion about the discontinued or expired statuses available and screen captures of how they appear.

## **Example: Profile View**

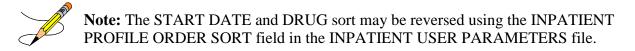
Inpatient O	order Entry	Feb 28,	2002@1	4:06:01		Page	:	1 of	3	
	-00-0001 /18/20 (81) E STING	Ward: Room-Bed:		Ad t trans	Ht(cm): Wt(kg): mitted: ferred: A (m2):	05/03/ *****		) )		
1 BAC	LOFEN TAB	A (	CTIV		02/20	03/06	 A			
	Sive: 10MG PO QDAI									
	PATIENT SPITS OUT TIVITAMINS 2 ML	MEDICINE		С	02/28	03/30	А			
	0.9% SODIUM CHLOP	RIDE 100 MI	L QID							
	IDNISONE TAB Give: 5MG PO TU-TH	00042-1		С	02/25	03/11	A			
	SERPINE TAB	011605		С	02/20	03/06	A			
	Sive: 1MG PO QDAII	Y			00/00	00/00	_			
	ROSEMIDE 1 MG 5% DEXTROSE 50 MI	NOW		0	02/11	02/11	E			
	Inter ?? for more									
	Information Record Update			Select	Order er Entr	. 7				
	on: Next Screen//	,	140	New Old	er blitt	Y				

The orders on the profile are sorted first by status (ACTIVE, NON-VERIFIED, NON-VERIFIED COMPLEX, PENDING RENEWALS, PENDING COMPLEX, PENDING, RECENTLY DISCONTINUED/EXPIRED) then alphabetically by SCHEDULE TYPE. Pending orders with a priority of STAT are listed first and are displayed in a bold and blinking text for easy identification. After SCHEDULE TYPE, orders are sorted alphabetically by DRUG (the drug name listed on the profile), and then in descending order by START DATE.

Sets of Complex Orders with a status of "Pending" or "Non-Verified" will be grouped together in the Profile View. They appear as one numbered list item, as shown in the following examples. Once these orders are made active, they will appear individually in the Profile View, with a status of "Active".

If an IV order has been verified by nursing but has not been verified by pharmacy, it will be listed under the ACTIVE heading with an arrow (->) to the right of its number. A CPRS Med Order will have a "DONE" priority and will display a "d" to the right of the number on all profiles. These orders will display with active orders under the Active header until the pharmacist verifies them.

Orders may be selected by choosing the Select Order action, or directly from the profile using the number displayed to the left of the order. Multiple orders may be chosen by entering the numbers for each order to be included, separated by commas (e.g., 1,2,3), or a range of numbers using the dash (e.g., 1-3).



#### **Example: Pending Complex Order in Profile View**

Inpatient Order Entry	Mar 07, 2004@13:0	3:55	Page:	1 of	1
PSJPATIENT1, ONE	Ward: 1 EAST				
	Room-Bed: B-12	Ht(cm):	(	)	
DOB: 08/18/20 (81)		Wt(kg):		)	
Sex: MALE		Admitted:			
Dx: TESTING	Last t	ransferred:			
CrCL: <not found=""></not>		BSA (m2):			
	PENDING COM				
1 CAPTOPRIL TAB		? *****	**** P		
Give: 25MG PO QD	AILY				
CAPTOPRIL TAB		? *****	**** P		
Give: 50MG PO BI	D				
CAPTOPRIL TAB		? *****	**** P		
Give: 100MG PO T	ID				
<b>T</b> . (					
Enter ?? for mor					
PI Patient Information		ect Order			
PU Patient Record Update		Order Entry	/		
Select Action: Next Screen	//				

## Example: Non-Verified Complex Order in Profile View

Inpatient Order Entry	Mar 07, 2004@13:03:55	Page: 1 of 1
PSJPATIENT1,ONE PID: 000-00-0001	Ward: 1 EAST Room-Bed: B-12 Ht(c	cm): ()
DOB: 08/18/20 (81)	Wt()	(): ()
Sex: MALE		ted: 03/03/04
Dx: TESTING	Last transferr	
CrCL: <not found=""></not>	BSA (n	n2):
		( D T E V
1 CAPTOPRIL TAB	ON-VERIFIED COM	/26 03/27 N
Give: 25MG PO QD		20 03/2/ N
CAPTOPRIL TAB		/28 03/29 N
Give: 50MG PO BI		
CAPTOPRIL TAB	C 03/	/30 03/31 N
Give: 100MG PO T	ID	
Enter ?? for mor		
PI Patient Information	SO Select Orde	
PU Patient Record Update		sntry
Select Action: Next Screen	//	

Example	e: Active Complex	Order in Profile	e view								
Inpatie	nt Order Entry	Mar 07, 2	2004@15	:00:05		Page:		1 of	1		
PSJPATI	ENT1,ONE	Ward:	1 EAST								
	000-00-0001	Room-Bed:	B-12		Ht(cm):		(	)			
DOB:	08/18/20 (81)							)			
	MALE					03/03/0					
	TESTING		Last			******	*				
CrCL:	<not found=""></not>			BS	A (m2):		_				
		A (	СТІV						·	-	
1	CAPTOPRIL TAB			С	03/26	03/27	A				
	Give: 25MG PO	QDAILY									
2	CAPTOPRIL TAB			С	03/28	03/29	A				
З	Give: 50MG PO	BID		0	00/00	00/01					
3	CAPTOPRIL TAB	<b></b>		C	03/30	03/31	A				
	Give: 100MG PO	TID									
	Enter ?? for m	ore actions									
DT Dat	ient Information	ore accrons	90 94	elect	Order						
	ient Record Updat	0			er Entr	57					
	Action: Next Scre		110 110	CW OLU	CT DIICT	2					
DETCEL	ACCEDING MEAC DELC	011/ /									

## Example: Active Complex Order in Profile View

## 4.2.3.6. Patient Information

The Patient Information screen is displayed for the selected patient. The header contains the patient's demographic data, while the list area contains Allergy/Adverse Reaction data, and Pharmacy Narratives. If an outpatient is selected, all future appointments in clinics that allow Inpatient Medications orders will display in the list area, too.

#### **Example: Patient Information**

```
Feb 28, 2011@09:15:52 Page: 1 of 1
Patient Information

    Patient Information
    Feb 20, 2011003.10.02
    Fug

    BCMA,EIGHTYNINE-PATIENT
    Ward: BCMA

    PID: 666-33-0089
    Room-Bed: 13-A
    Ht(cm):

    DCD: 04/07/05
    Wt(kg):

                                                                                 А
                                                                                _ (_
   DOB: 04/07/35 (75)
                                                  Wt(kg).
Admitted: 02/08/02
                                                               Wt(kg):
                                                                                 (
                                                                                            )
   Sex: FEMALE
    Dx: BROKEN LEG
                                               Last transferred: *******
Allergies - Verified: STRAWBERRIES
       Non-Verified:
               Remote: No remote data available
  Adverse Reactions:
 Inpatient Narrative:
Outpatient Narrative:
           Enter ?? for more actions
PU Patient Record Update
                                             NO New Order Entry
DA Detailed Allergy/ADR List
                                              IN Intervention Menu
VP View Profile
Select Action: View Profile//
```

**Example: Patient Information Screen for Outpatient Receiving Inpatient Medications** 

May 12, 2003 14:27:13 Patient Information Page: 1 of 1 PSJPATIENT3, THREE Last Ward: 1 West PID: 000-00-0003 Last Room-Bed: DOB: 02/01/55 (48) ) ) Sex: FEMALE Dx: TESTING Discharged: 01/13/98 Allergies/Reactions: No Allergy Assessment Remote: Adverse Reactions: Inpatient Narrative: Outpatient Narrative: Clinic:Date/Time of Appointment:Clinic AMay 23, 2003/9:00 amFlu Time ClinicJune 6, 2003/10:00 am Enter ?? for more actions PU Patient Record UpdateNO New Order EntryDA Detailed Allergy/ADR ListIN Intervention Menu VP View Profile Select Action: View Profile//

## 4.2.3.7. Select Order

The Select Order action is used to take action on a previously entered order by selecting it from the profile, after the patient is selected and length of profile is chosen (i.e., short or long).

**Example: Select an Order** 

Inpatient Order Entry	Mar 07, 2002@13:01:56	Page:	1 of 1	
	Admi Last transfe	(kg): ( tted: 05/03/00		
1 in 0.9% SODIUM C 2 in 5% DEXTROSE 5 3 CEPHAPIRIN 1 GM in DEXTROSE 5% I 4 ASPIRIN CAP,ORAL Give: 650MG PC	N N. SALINE 100 ML QID O 0	3/07 03/07 E 3/06 03/06 E 3/04 03/09 A 3/07 03/07 E		
Enter ?? for m PI Patient Information PU Patient Record Updat Select Action: Quit// 1	SO Select Or			
	report conti	nues		

#### **Example: Select an Order (continued)**

EXPIRED IV (DONE)	Mar 07, 2002@13:02:2	26 E	Page:	1 of	2
PSJPATIENT1,ONE PID: 000-00-0001	Ward: 1 EAST Room-Bed: B-12	Ht(cm):	(	)	
DOB: 08/18/20 (81)		Wt(kg):	(	)	
	Order number: 483	Type:	ADMIXTUR	E	
*(2) Solutions: 0.9% SODIUM CHLORIDE	. 1000 MT. *N/F*				
Duration:		Start:	03/07/02	12:59	L
*(3) Infusion Rate: 125 ml			00/07/00	10 50	
*(5) Med Route: IV BCMA ORDER LAST ACTION: 03/		Stop:	03/07/02	12:59	
*(7) Schedule:		Last Fill:	* * * * * * * *		
(8) Admin Times:		Quantity:	0		
<pre>*(9) Provider: PSJPRC (10) Other Print:</pre>	DVIDER, ONE	Cum. Doses:			
Provider Comments: TESTIN	IG				
(11) Remarks :					
+ Enter ?? for more					
DC (Discontinue) HD (Hold)	RN (Renew) DC (On Call)	VF (Veri FL Flag	LÍY)		
ED (Edit)		ri riay			
Select Item(s): Quit// <er< td=""><td>1 5</td><td></td><td></td><td></td><td></td></er<>	1 5				

The list area displays detailed order information and allow actions to be taken on the selected IV order. A number displayed to the left of the field name identifies fields that may be edited. If a field, marked with an asterisk (\*) next to its number, is edited, it will cause this order to be discontinued and a new one created. If a pending order is selected, the system will determine any default values for fields not entered through CPRS and display them along with the data entered by the provider.

The BCMA ORDER LAST ACTION field will only display when an action has been performed through BCMA on this order. This information includes the date and time of the action and the BCMA action status. If an asterisk (\*) appears after the BCMA status, this indicates an action was taken on the prior order that is linked to this order.

Actions, displayed in the Action Area, enclosed in parenthesis are not available to the user. In the example above, the action Verify is not available to the user since it was previously verified.

In the order display for an outpatient with inpatient orders, the clinic location and the appointment date and time will display in the screen header area in the same location that the ward and room-bed information displays for an admitted patient.

Only users with the appropriate keys will be allowed to take any available actions on the Unit Dose or IV order.

#### **Example: Order View For An Outpatient With Inpatient Orders**

```
ACTIVE UNIT DOSE
                                 Nov 28, 2003@10:55:47
                                                                     Page: 1 of 2

        JPATIENT3, THREE
        Clinic: CLINIC (PAT)

        PID: 000-00-0003
        Clinic Date: 10/31/03 08:00 Ht(cm):

PSJPATIENT3, THREE
                                                                              (
                                                                                        )
   DOB: 02/01/55 (48)
                                                             Wt(kg):
*(1)Orderable Item: CAPTOPRIL TAB
                                                                                    <DIN>
     Instructions:
*(2) Dosage Ordered: 25MG
                                                            *(3)Start: 10/31/03 08:00
*(4)
        Med Route: ORAL (BY MOUTH)
                                                            *(5) Stop: 11/29/03 12:56
 (6) Schedule Type: CONTINUOUS
*(8)
       Schedule: BID
      Admin Times: 08-20
(9)
*(10) Provider: PSJPROVIDER,ONE [s]
                                                           DURATION:
 (11) Special Instructions:
 (12) Dispense Drug
                                                           U/D
                                                                        Inactive Date
      CAPTOPRIL 25MG TABS
                                                           1
+
          Enter ?? for more actions
DC Discontinue ED Edit
HD Hold RN Renew
FL Flag VF (Verify)
                                                          AL Activity Logs
Select Item(s): Next Screen//
```

## 4.2.4. Order Actions

The Order Actions are the actions available in the Action Area of the List Manager Screen. These actions pertain to the patient's orders and include editing, discontinuing, verifying, etc.

## 4.2.4.1. Discontinue

When an order is discontinued, the order's Stop Date/Time is changed to the date/time the action is taken. An entry is placed in the order's Activity Log recording who discontinued the order and when the action was taken. Pending and Non-verified orders are deleted when discontinued and will no longer appear on the patient's profile.



**Note:** Any orders placed through the Med Order Button cannot be discontinued.

## **Example: Discontinue an Order**

ACTIVE IV	Mar 20, 2001@16	:37:49	Page: 1	of	1
ACTIVE IV PSJPATIENT1,ONE PID: 000-00-0001 DOB: 08/18/20 (80)	Ward: 1 EAST				
PID: 000-00-0001	Room-Bed: B-12	Ht (cm):		)	
DOR: 08/18/20 (80)		wt(kg):	(	)	
*(1) Additives:					TN>
POTASSIUM CHLORIDE 40		1120.	110111110112	12	
*(2) Solutions:					
0.9% SODIUM CHLORIDE	1000 ML	+ (A) Characha	02/10/01	11.20	
Duration: *(3) Infusion Rate: 100 ml/	′hr	*(4) Start:	03/19/01	11:30	
*(5) Med Route: IV	111	*(6) Stop:	03/26/01	24:00	
<pre>*(5) Med Route: IV *(7) Schedule: (8) Admin Times:</pre>		Last Fill:	03/19/01		
(8) Admin Times:		Quantity:	2		
*(9) Provider: PSJPROV	/IDER, ONE	[w] Cum. Doses:	43		
(10) Other Print:					
(11) Remarks :					
Entry By: PSJPROVIDER	R,ONE	Entry Date:	03/19/01	11:30	
Enter ?? for more		1			
DC Discontinue RN	N Renew	FL Flag	ſ		
ED Edit OC HD Hold AI	Activity Logs				
Select Item(s): Quit// DC	Discontinue				
NATURE OF ORDER: WRITTEN//					
Requesting PROVIDER: PSJPROV	/IDER,ONE // <b><en< b="">t</en<></b>	ter>	PROV		
DER GON DOD ROMANTER MEDDER	•				
REASON FOR ACTIVITY: TESTING	}				
DISCONTINUED IV	Mar 20, 2001016	:38:28		of	1
DISCONTINUED IV PSJPATIENT1, ONE	Mar 20, 2001@16 Ward: 1 EAST	:38:28	Page: 1	of	1
DISCONTINUED IV PSJPATIENT1,ONE PID: 000-00-0001	Mar 20, 2001@16 Ward: 1 EAST	:38:28	Page: 1	)	1
DISCONTINUED IV	Mar 20, 2001@16 Ward: 1 EAST	:38:28	Page: 1	)	1
DISCONTINUED IV PSJPATIENT1,ONE PID: 000-00-0001 DOB: 08/18/20 (80)	Mar 20, 2001@16 Ward: 1 EAST Room-Bed: B-12	:38:28 Ht(cm): Wt(kg):	Page: 1(	) )	
DISCONTINUED IV PSJPATIENT1,ONE PID: 000-00-0001	Mar 20, 2001@16 Ward: 1 EAST Room-Bed: B-12 Order number: 65	:38:28 Ht(cm): Wt(kg):	Page: 1(	) )	
DISCONTINUED IV PSJPATIENT1,ONE PID: 000-00-0001 DOB: 08/18/20 (80) *(1) Additives:	Mar 20, 2001@16 Ward: 1 EAST Room-Bed: B-12 Order number: 65	:38:28 Ht(cm): Wt(kg):	Page: 1(	) )	
DISCONTINUED IV PSJPATIENT1,ONE PID: 000-00-0001 DOB: 08/18/20 (80) *(1) Additives: POTASSIUM CHLORIDE 40 *(2) Solutions: 0.9% SODIUM CHLORIDE	Mar 20, 2001@16 Ward: 1 EAST Room-Bed: B-12 Order number: 65 MEQ 1000 ML	:38:28 Ht (cm) : Wt (kg) : Type:	Page: 1 ((	) ) <d< td=""><td></td></d<>	
DISCONTINUED IV PSJPATIENT1,ONE PID: 000-00-0001 DOB: 08/18/20 (80) *(1) Additives: POTASSIUM CHLORIDE 40 *(2) Solutions: 0.9% SODIUM CHLORIDE Duration:	Mar 20, 2001016 Ward: 1 EAST Room-Bed: B-12 Order number: 65 MEQ 1000 ML	:38:28 Ht(cm): Wt(kg):	Page: 1 ((	) ) <d< td=""><td></td></d<>	
DISCONTINUED IV PSJPATIENT1,ONE PID: 000-00-0001 DOB: 08/18/20 (80) *(1) Additives: POTASSIUM CHLORIDE 40 *(2) Solutions: 0.9% SODIUM CHLORIDE Duration: *(3) Infusion Rate: 100 ml/	Mar 20, 2001016 Ward: 1 EAST Room-Bed: B-12 Order number: 65 MEQ 1000 ML	:38:28 Ht(cm): Wt(kg): Type: *(4) Start:	Page: 1 ( (	) ) <d 11:30</d 	
DISCONTINUED IV PSJPATIENT1,ONE PID: 000-00-0001 DOB: 08/18/20 (80) *(1) Additives: POTASSIUM CHLORIDE 40 *(2) Solutions: 0.9% SODIUM CHLORIDE Duration: *(3) Infusion Rate: 100 ml/ *(5) Med Route: IV	Mar 20, 2001016 Ward: 1 EAST Room-Bed: B-12 Order number: 65 MEQ 1000 ML	:38:28 Ht (cm) : Wt (kg) : Type:	Page: 1 ( (	) ) <d 11:30 16:38</d 	IN>
DISCONTINUED IV PSJPATIENT1,ONE PID: 000-00-0001 DOB: 08/18/20 (80) *(1) Additives: POTASSIUM CHLORIDE 40 *(2) Solutions: 0.9% SODIUM CHLORIDE Duration: *(3) Infusion Rate: 100 ml/ *(5) Med Route: IV *(7) Schedule: (8) Admin Times:	Mar 20, 2001@16 Ward: 1 EAST Room-Bed: B-12 Order number: 65 MEQ 1000 ML	:38:28 Ht(cm): Wt(kg): Type: *(4) Start: *(6) Stop: Last Fill: Quantity:	Page: 1 ( (	) ) <d 11:30 16:38</d 	IN>
DISCONTINUED IV PSJPATIENT1,ONE PID: 000-00-0001 DOB: 08/18/20 (80) *(1) Additives: POTASSIUM CHLORIDE 40 *(2) Solutions: 0.9% SODIUM CHLORIDE Duration: *(3) Infusion Rate: 100 ml/ *(5) Med Route: IV *(7) Schedule: (8) Admin Times: *(9) Provider: PSJPROV	Mar 20, 2001@16 Ward: 1 EAST Room-Bed: B-12 Order number: 65 MEQ 1000 ML	:38:28 Ht(cm): Wt(kg): Type: *(4) Start: *(6) Stop: Last Fill: Quantity:	Page: 1 ( (	) ) <d 11:30 16:38</d 	IN>
DISCONTINUED IV PSJPATIENT1,ONE PID: 000-00-0001 DOB: 08/18/20 (80) *(1) Additives: POTASSIUM CHLORIDE 40 *(2) Solutions: 0.9% SODIUM CHLORIDE Duration: *(3) Infusion Rate: 100 ml/ *(5) Med Route: IV *(7) Schedule: (8) Admin Times:	Mar 20, 2001@16 Ward: 1 EAST Room-Bed: B-12 Order number: 65 MEQ 1000 ML	:38:28 Ht(cm): Wt(kg): Type: *(4) Start: *(6) Stop: Last Fill: Quantity:	Page: 1 ( (	) ) <d 11:30 16:38</d 	IN>
DISCONTINUED IV PSJPATIENT1,ONE PID: 000-00-0001 DOB: 08/18/20 (80) *(1) Additives: POTASSIUM CHLORIDE 40 *(2) Solutions: 0.9% SODIUM CHLORIDE Duration: *(3) Infusion Rate: 100 ml/ *(5) Med Route: IV *(7) Schedule: (8) Admin Times: *(9) Provider: PSJPROV (10) Other Print:	Mar 20, 2001@16 Ward: 1 EAST Room-Bed: B-12 Order number: 65 MEQ 1000 ML	:38:28 Ht(cm): Wt(kg): Type: *(4) Start: *(6) Stop: Last Fill: Quantity:	Page: 1 ( (	) ) <d 11:30 16:38</d 	IN>
DISCONTINUED IV PSJPATIENT1,ONE PID: 000-00-0001 DOB: 08/18/20 (80) *(1) Additives: POTASSIUM CHLORIDE 40 *(2) Solutions: 0.9% SODIUM CHLORIDE Duration: *(3) Infusion Rate: 100 ml/ *(5) Med Route: IV *(7) Schedule: (8) Admin Times: *(9) Provider: PSJPROV	Mar 20, 2001016 Ward: 1 EAST Room-Bed: B-12 Order number: 65 MEQ 1000 ML 'hr	:38:28 Ht(cm): Wt(kg): Type: *(4) Start: *(6) Stop: Last Fill: Quantity: [w] Cum. Doses:	Page: 1 ( ( ADMIXTURE 03/19/01 03/20/01 03/19/01 2 43	) <d 11:30 16:38 14:57</d 	IN>
DISCONTINUED IV PSJPATIENT1,ONE PID: 000-00-0001 DOB: 08/18/20 (80) *(1) Additives: POTASSIUM CHLORIDE 40 *(2) Solutions: 0.9% SODIUM CHLORIDE Duration: *(3) Infusion Rate: 100 ml/ *(5) Med Route: IV *(7) Schedule: (8) Admin Times: *(9) Provider: PSJPROV (10) Other Print: (11) Remarks : Entry By: PSJPROVIDER Enter ?? for more	Mar 20, 2001016 Ward: 1 EAST Room-Bed: B-12 Order number: 65 MEQ 1000 ML 'hr VIDER, ONE R, ONE actions	:38:28 Ht(cm): Wt(kg): Type: *(4) Start: *(6) Stop: Last Fill: Quantity: [w] Cum. Doses: Entry Date:	Page: 1 ( (	) <d 11:30 16:38 14:57</d 	IN>
DISCONTINUED IV PSJPATIENT1,ONE PID: 000-00-0001 DOB: 08/18/20 (80) *(1) Additives: POTASSIUM CHLORIDE 40 *(2) Solutions: 0.9% SODIUM CHLORIDE Duration: *(3) Infusion Rate: 100 ml/ *(5) Med Route: IV *(7) Schedule: (8) Admin Times: *(9) Provider: PSJPROV (10) Other Print: (11) Remarks : Entry By: PSJPROVIDEB Enter ?? for more DC (Discontinue)	Mar 20, 2001016 Ward: 1 EAST Room-Bed: B-12 Order number: 65 MEQ 1000 ML 'hr VIDER, ONE R, ONE actions RN (Renew)	:38:28 Ht(cm): Wt(kg): Type: *(4) Start: *(6) Stop: Last Fill: Quantity: [w] Cum. Doses: Entry Date: FL	Page: 1 ( (	) <d 11:30 16:38 14:57</d 	IN>
DISCONTINUED IV PSJPATIENT1,ONE PID: 000-00-0001 DOB: 08/18/20 (80) *(1) Additives: POTASSIUM CHLORIDE 40 *(2) Solutions: 0.9% SODIUM CHLORIDE Duration: *(3) Infusion Rate: 100 ml/ *(5) Med Route: IV *(7) Schedule: (8) Admin Times: *(9) Provider: PSJPROV (10) Other Print: (11) Remarks : Entry By: PSJPROVIDEB Enter ?? for more DC (Discontinue)	Mar 20, 2001016 Ward: 1 EAST Room-Bed: B-12 Order number: 65 MEQ 1000 ML 'hr VIDER, ONE R, ONE actions RN (Renew)	:38:28 Ht(cm): Wt(kg): Type: *(4) Start: *(6) Stop: Last Fill: Quantity: [w] Cum. Doses: Entry Date: FL	Page: 1 ( (	) <d 11:30 16:38 14:57</d 	IN>
DISCONTINUED IV PSJPATIENT1,ONE PID: 000-00-0001 DOB: 08/18/20 (80) *(1) Additives: POTASSIUM CHLORIDE 40 *(2) Solutions: 0.9% SODIUM CHLORIDE Duration: *(3) Infusion Rate: 100 ml/ *(5) Med Route: IV *(7) Schedule: (8) Admin Times: *(9) Provider: PSJPROV (10) Other Print: (11) Remarks : Entry By: PSJPROVIDER Enter ?? for more	Mar 20, 2001016 Ward: 1 EAST Room-Bed: B-12 Order number: 65 MEQ 1000 ML 'hr VIDER,ONE actions RN (Renew) OC (On Call) AL Activity Loo	:38:28 Ht(cm): Wt(kg): Type: *(4) Start: *(6) Stop: Last Fill: Quantity: [w] Cum. Doses: Entry Date: FL	Page: 1 ( (	) <d 11:30 16:38 14:57</d 	IN>

When an action of DC (Discontinue) is taken on one child order that is part of a Complex Order, a message will display informing the user that the order is part of a Complex Order, and the user is prompted to confirm that the action will be taken on all of the associated child orders.

## **Example: Discontinue a Complex Order**

ACTIVE UNIT DOSE	Feb 25, 2004@21:	25:50 F	Page: 1 of 2	
PSJPATIENT1, ONE	Ward: 1 EAST			
PID: 000-00-0001 DOB: 08/18/20 (80)	Room-Bed: B-12	Ht (cm):	()	
DOB: 00/10/20 (00)		Wt(kg):	()	
*(1)Orderable Item: ASPIRI	N TAB		<din></din>	
Instructions:				
*(2)Dosage Ordered: 650MG Duration:		* (3) 8+ - ++	: 03/26/01 14:40	
*(4) Med Route: ORAL		(5)5tart	2. 03/20/01 14.40	
		*(5) Stop	b: 03/28/01 24:00	
(6) Schedule Type: CONTI				
*(8) Schedule: QDAIL (9) Admin Times: 1440	۲Y			
	OVIDER, ONE [es]			
(11) Special Instructions				
(12) Dispense Drug		U/D	Inactive Date	
ASPIRIN BUFFERED 325	MG TAB	2	1	
+ Enter ?? for mor	e actions			
	ED (Edit)	AL Acti	lvity Logs	
	RN Renew VF (Verify)			
Select Item(s): Next Scree				
Select Item(s): Next Scree	n// DC Discontinue			
Select item(3). Next Sciee				
This order is part of a co				
following orders will be d	iscontinued too (unl	ess the stop dat	te has already	
been reached).				
Press Return to continue	. <enter></enter>			
CAPTOPRIL TAB		C 03/26 03/	/ C T II	
Give: 25MG PO ODAI	Τ.Y	C 03/20 03/	2/ N	
			(0.0	
CAPTOPRIL TAB Give: 100MG PO TID		C 03/26 03/	29 N	
Press Return to continue	. <enter></enter>			
Do you want to discontinue	this series of comp	lex orders? Yes/	//	

# 4.2.4.2. Edit

This action allows modification of any field shown on the order view that is preceded by a number in parenthesis (#).

## **Example: Edit an Order**

ACTIVE IV	Mar 20, 2001016:	41:14	Page: 1	of 2
PSJPATIENT1,ONE PID: 000-00-0001 DOB: 08/18/20 (80)	Ward: 1 EAST Room-Bed: B-12	Ht(cm): Wt(kg):	(	)
<pre>*(1) Additives: AMPICILIN 1000 MG (2) Solutions: 0.9% SODIUM CHLORIDE</pre>	Order number: 64	Туре:	PIGGYBACK	
Duration: (3) Infusion Rate: INFUSE		*(4) Start:	03/19/01	11:30
<pre>*(5) Med Route: INPB *(7) Schedule: QID (8) Admin Times: 09-13-1 *(9) Provider: PSJPROV *(10)Orderable Item: AMPICII</pre>	17-21 VIDER,ONE [es]	*(6) Stop: Last Fill: Quantity: Cum. Doses:	03/19/01 2	
+ Enter ?? for more				
	N Renew C On Call	AL Acti	vity Logs	

If a field marked with an asterisk (\*) to the left of the number is changed, the original order will be discontinued, and a new order containing the edited data will be created. The Stop Date/Time of the original order will be changed to the date/time the new edit order is accepted. The old and new orders are linked and may be viewed using the History Log function. When the screen is refreshed, the message, "This change will cause a new order to be created," will be displayed.

## **Editing Orders with CPRS Overrides/Pharmacist Interventions**

The first time a field marked with an asterisk (\*), is selected for editing, if CPRS Provider Overrides and/or Pharmacy Interventions exist for the order, entering Y (Yes) at the prompt: "Order Check Overrides/Interventions exist for this order. Display? (Y/N)? Y//" displays the following:

Heading information, followed by a summary of the Current CPRS Order Checks overridden by the Provider, as well as the Overriding Provider, and title, Override Entered By, and title, Date/Time Entered, and the Override Reason.

Refer to "Edit an Order with Provider Overrides/Interventions" for an example of the screen.

Once a Complex Order is made active, the following fields may not be edited:

- ADMINISTRATION TIME
- Any field where an edit would cause a new order to be created. These fields are denoted with an asterisk in the Detailed View of a Complex Order.

If a change to one of these fields is necessary, the Complex Order must be discontinued and a new Complex Order must be created.

## Example: Edit an Order (continued)

ACTIVE IV	Mar 20, 2001016:42	2:02 Page	e: 1 of	2
PSJPATIENT1,ONE PID: 000-00-0001 DOB: 08/18/20 (80)	Ward: 1 EAST Room-Bed: B-12	Ht(cm):	() ()	
*(1) Additives: AMPICILLIN 1000 MG (2) Solutions:	Order number: 64	Type: PI	GGYBACK	
<pre>0.9% SODIUM CHLORIDE 1 Duration: (3) Infusion Rate: INFUSE ( *(5) Med Route: IVPB *(7) Schedule: QID</pre>	*( OVER 0 MIN. *(	<ul> <li>(4) Start: 03.</li> <li>(6) Stop: 03.</li> <li>Last Fill: 03.</li> </ul>	/20/01 24:00	
<ul> <li>(8) Admin Times: 09-13-17</li> <li>* (9) Provider: PSJPROV</li> <li>* (10)Orderable Item: AMPICILL Instructions:</li> <li>(11) Other Print: TESTING</li> </ul>	IDER,ONE [es]	Quantity: 2		
(12) Remarks :				
+ Enter ?? for more a AC Accept ED Select Item(s): Next Screen/,	Edit			
Orderable Item: MULTIVITAMINS Give: IVPB QID	5 INJ			
[64]0001 1 EAST 03/20/01 PSJPATIENT1,ONE B-12AMPICII	LLIN 1000 MG 0.9	9% SODIUM CHLORID	E 100 ML	
INFUSE OVER 30 MIN. TESTING QID 09-13-17-21 1[1]				
Start date: MAR 19,2001 11:30	) Stop date: MAR 20	0,2001 24:00		
Is this O.K.: Y// <b><enter></enter></b> REASON FOR ACTIVITY: <b><enter></enter></b>	YES			
7 Labels needed for doses due	e at			
03/19/01 1300 : 03/19/01 1700 03/20/01 1700 : 03/20/01 2100		03/20/01 0900 :	03/20/01 1300	:
3 6 9 	12 15	18 21	24 .::	
^	^	^ ^ ^ N		
Next delivery time is 1500 **	* *			
Action (PB) P// <b>BYPASS</b>				

## Example: Edit an Order and Create a New Order

ACTIVE IV	Apr 02, 2001 20	:55:35	Page: 1	L of	2
PSJPATIENT1, ONE	Ward: 1 EAST				
PID: 000-00-0001	Room-Bed: B-12	Ht(cm):	(	)	
DOB: 08/18/20 (80)		Wt(kg):	(	)	
	0.1			_	
*(1) Additives:	Order number: 41	Туре	: PIGGYBACH	ζ	
MVI 1 ML (2) Solutions:					
(2) SOLUCIONS: DEXTROSE 10% 1000 M	т.				
Duration:		*(4) Start	: 04/02/01	20:55	
(3) Infusion Rate: INFUS	E OVER 8 HOURS.	( )	, . , .		
*(5) Med Route: IV		*(6) Stop		24:00	
*(7) Schedule: QDAIL	Y	Last Fill			
(8) Admin Times: 1440		Quantity			
*(9) Provider: PSJPR		Cum. Doses	:		
*(10)Orderable Item: MVI I Instructions:	NJ				
(11) Other Print:					
(II) Other IIIne.					
+ Enter ?? for mor	e actions				
DC Discontinue		AL Act	ivity Logs		
	RN Renew				
2	OC On Call				
Select Item(s): Next Scree MED ROUTE: IV//IVPB IV PI					
	SOLDHOIC IVID				
ACTIVE IV	Apr 02, 2001 20	:56:21	Page: 1	l of	2
PSJPATIENT1, ONE	Ward: 1 EAST				
PID: 000-00-0001	Room-Bed: B-12		(	)	
DOB: 08/18/20 (80)		Wt(kg):	(	)	
*(1) Additives:	Order number: 41	Туре	. DICCYDACI	,	
MVI 1 ML	Order Humber: 41	туре	: PIGGIBACI	7	
(2) Solutions:					
DEXTROSE 10% 1000 M	L				
Duration:		*(4) Start	: 04/02/01	20:55	
(3) Infusion Rate: INFUS	E OVER 8 HOURS.				
*(5) Med Route: IVPB	37	*(6) Stop		24:00	
*(7) Schedule: QDAIL (8) Admin Times: 1440	Ϋ́	Last Fill Quantity			
	OVIDER,ONE [es]				
*(10)Orderable Item: MVI I		oun. 20000	•		
Instructions:					
(11) Other Print:					
(12) Remarks :					
+ Enter ?? for mor	e actions				
AC Accept	ED Edit				
Select Item(s): Next Scree	n// <b>AC</b> Accept				
Orderable Item: MVI INJ					
Give: IVPB QDAILY					
[41]0001 00000000000000000000000000000000	00/01				
[41]0001 OBSERVATION 04/ PSJPATIENT1,ONE NF	02/01				
ISSTATIENTL, ONE NE					
MVI 1 ML					
DEXTROSE 10% 1000 ML					
Dose due at:					
INFUSE OVER 10 MIN.					
QDAILY					
1440 Fld by: Chkd by:					
1[1]					
		0.000			
Start date: APR 2,2001 20:					
*** This change will cause	a new order to be	createu.			

Example: Edit an Order and Create a New Order (continued) Is this O.K.: Y// **<Enter>** YES NATURE OF ORDER: SERVICE CORRECTION// <Enter> S. Original order discontinued... 3 6 9 12 15 18 21 24 Ρ Ν Next delivery time is 1100 \*\*\* Action (PBS) B// **<Enter>** BYPASS ACTIVE IV Apr 02, 2001 20:58:37 Page: 1 of 2 PSJPATIENT1,ONE Ward: 1 EAS PID: 000-00-0001 Room-Bed: B-12 Ward: 1 EAST Ht(cm): DOB: 08/18/20 (80) Wt(kg): \_ Order number: 42 Type: PIGGYBACK \*(1) Additives: MVI 1 ML (2) Solutions: DEXTROSE 10% 1000 ML \*(4) Start: 04/02/01 20:56 Duration: (3) Infusion Rate: INFUSE OVER 8 HOURS. \*(6) Stop: 04/03/01 24:00 \*(5) Med Route: IVPB
\*(7) Schedule: QDAILY Last Fill: \*\*\*\*\*\*\* (8)Admin Times: 1440Quantity:\*(9)Provider: PSJPROVIDER,ONE [es]Cum. Doses: Quantity: 0 \*(10)Orderable Item: MVI INJ Instructions: (11) Other Print: Enter ?? for more actions DC Discontinue ED Edit HD Hold RN Renew AL Activity Logs OC On Call FL Flag Select Item(s): Next Screen//Select Item(s): Next Screen// AL Activity Logs (A)ctivity (L)abel (H)istory: H History Log DEVICE: HOME// <Enter> NT/Cache virtual TELNET terminal Right Margin: 80// <Enter> Patient: PSJPATIENT1,ONE Status: DISCONTINUED Order number: 41 Type: PIGGYBACK \*(1) Additives: MVI 1 ML (2) Solutions: DEXTROSE 10% 1000 ML Duration: \*(4) Start: 04/02/01 20:55 (3) Infusion Rate: INFUSE OVER 8 HOURS. \*(6) Stop: 04/02/01 20:57 Med Route: IV Schedule: QDAILY \*(5) Last Fill: \*\*\*\*\*\* \*(7) (8) Admin Times: 1440 Provider: PSJPROVIDER,ONE [es] Quantity: 0 \* (9) Cum. Doses: \*(10)Orderable Item: MVI INJ Instructions: (11) Other Print: (12) Remarks : Entry By: PSJPROVIDER, ONE Entry Date: 04/02/01 20:55 Enter RETURN to continue or '^' to exit: <Enter> -----report continues-----

92

Example: Edit an Order and Create a New Order (continued
----------------------------------------------------------

-							
P	atient: PSJPAT	IENT1,ONE			Status:	ACTIVE	
	Additives: MVI 1 MI	Order nur	mber: 42		Type:	PIGGYBACK	
	Solutions:						
	DEXTROSE 10% 1	1000 ML					
	Duration:	TST ISC ROOM		*(4)	Start:	04/02/01	20:56
(3)	Infusion Rate:	INFUSE OVER 8 HO	URS.				
* (5)	Med Route:	IVPB		*(6)	Stop:	04/03/01	24:00
* (7)	Schedule:	QDAILY		L	ast Fill:	* * * * * * * *	
(8)	Admin Times:	1440			Ouantity:	0	
* (9)	Provider:	PSJPROVIDER, ONE	[es]	Cu	m. Doses:		
*(10)0	rderable Item:	MVI INJ					
	Instructions:						
(11)	Other Print:						
(12)	Remarks :						
	Entry By: PSJI	PROVIDER, ONE		En	try Date:	04/02/01	20:56
Enter	RETURN to cont:	inue or '^' to ex	it: <b><ente< b=""></ente<></b>	r>			
(A)cti	vity (L)abel (H	H)istory: ^					

If the Dispense Drug tied to the Additive, Solution, and/or Orderable Item has a non-formulary status, this status will be displayed on the screen as "\*N/F\*" beside the Additive, Solution, and/or Orderable Item.

## Change the Volume of a Solution

There are times when the pharmacist will need to change the volume of the solution for one specific order. The syringe type of order does have a separate volume prompt so the user will not have to add any steps. For other types, the user can simply enter an order and then edit it to change the volume, or use the following method:

An order calls for 25 ML of D5W, but when D5W is selected, there is no solution in the file with that volume.

- Choose the solution that is most like the one needed (e.g., D5W 50 ML). In this example, D5W 50 ML is now the selected solution.
- At the next prompt, enter the characters <^**SOL**> and choose the solution just entered.
- The next prompt is "SOLUTION: (DEFAULT) //". Enter the characters <^VOL>.
- The prompt "VOLUME: (DEFAULT) //" will be displayed.
- Change the volume for this specific order to the desired volume (the example below shows 25). The terminal dialog follows:

## **Example: Change the Volume of a Solution**

Select SOLUTION:D5W50MLINFUSION RATE:^SOLSelect SOLUTION:D5W//SOLUTION:D5W //VOLUME:50 ML //25 ML

# 4.2.4.3. Verify

Orders must be accepted and verified before they can become active and are included on the BCMA VDL. If AUTO-VERIFY is enabled for the pharmacist, new orders immediately become active after entry or finish (pending orders entered through CPRS). Orders verified by nursing prior to pharmacy verification are displayed on the profile under the active header marked with an arrow (->) to the right of the order number, and are included on the BCMA VDL.

When an action of VF (Verify) is taken on one child order that is part of a Complex Order, a message will display informing the user that the order is part of a Complex Order, and the user is prompted to confirm that the action will be taken on all of the associated child orders.

Inpatient Medications no longer displays an expected first dose for orders containing a schedule with a schedule type of One-time. The system also no longer displays an expected first dose for orders containing a schedule with a schedule type of On-call. The Inpatient Medications application performs the following actions.

- Modifies order entry to allow entry of a Day-of-Week schedule in the following format: days@schedule name. For example, MO-WE-FR@BID or TU@Q6H.
- Translates the schedule into the appropriate administration times. For example, MO-WE-FR@BID is translated to MO-WE-FR@10-22.
- Modifies the expected first dose calculation to accept the new format of schedules. For example, MO-WE-FR@BID or MO@Q6H.
- Accepts the new formatted schedules from CPRS. For example, MO-WE-FR@BID or TU@Q6H.
- Translates a schedule received in the new format from CPRS into the appropriate schedule and administration times.



**Note**: Orders that have been accepted by the pharmacist will appear on the BCMA VDL if verified by a nurse.

## **Note:** AUTO-VERIFY is controlled by the ALLOW AUTO-VERIFY FOR USER field in the INPATIENT USER PARAMETERS file. For more information on the Auto-Verify function, see the Edit User Parameters section of the Pharmacy Supervisor Manual.



**Note:** The user will not be allowed to finish an order that contains a schedule that is considered to be non-standard. Schedules must be selected from the ADMINISTRATION SCHEDULE file, with the following exceptions:

a. Schedule containing PRN: (Ex. TID PC PRN). If the schedule contains PRN, the base schedule must be in the ADMINISTRATION SCHEDULE file.

- b. Day of week schedules (Ex. MO-FR or MO-FR@0900)
- c. Admin time only schedules (Ex. 09-13)

If the Dispense Drug or Orderable Item has a non-formulary status, this status will be displayed on the screen as "\*N/F\*" beside the Dispense Drug or Orderable Item.

# Example: Verify an Order

NON-VERIFIED IV Feb 28, 20	002@13:56:44 Page: 1 of 2
PSJPATIENT1, ONE Ward: 1	
PID: 000-00-0001 Room-Bed: B-	
DOB: 08/18/20 (81)	Wt(kg): ()
Sex: MALE	Admitted: 05/03/00
Dx: TESTING	Last transferred: *******
*(1) Additives:	Type: PIGGYBACK
AMPICILLIN 1000 MG	Type. IIddibAck
(2) Solutions:	
0.9% SODIUM CHLORIDE 100 ML	
Duration:	(4) Start: 02/28/02 13:56
(3) Infusion Rate: INFUSE OVER 30 MIN.	
*(5) Med Route: IV	(6) Stop: 03/30/02 24:00
*(7) Schedule: QID	Last Fill: ******
(8) Admin Times: 09-13-17-21	~ 1 1 1 1
*(9) Provider: PSJPROVIDER, ONE [es	s] Cum. Doses:
*(10)Orderable Item: AMPICILLIN INJ	
Instructions:	
(11) Other Print:	
+ Enter ?? for more actions	
DC Discontinue RN (Renew)	VF Verify
HD (Hold) OC (On Call)	
ED Edit AL Activity	Logs
Select Item(s): Next Screen// VF	
3 6 9 12	15 18 21 24
: : : : : : : : : : . : . : . : . : . : . : . : . : . : . : . : . : . : . : . : . : . : . : . : . : . : . : . : . : . : . : . : . : . : . : . : . : . : . : . : . : . : . : . : . : . : . : . : . : . : . : . : . : . : . : . : . : . : . : . : . : . : . : . : . : . : . : . : . : . : . : . : . : . : . : . : . : . : . : . : . : . : . : . : . : . : . : . : . : . : . : . : . : . : . : . : . : . : . : . : . : . : . : . : . : . : . : . : . : . : . : . : . : . : . : . : . : . : . : . : . : . : . : . : . : . : . : . : . : . : . : . : . : . : . : . : . : . : . : . : . : . : . : . : . : . : . : . : . : . : . : . : . : . : . : . : . : . : . : . : . : . : . : . : . : . : . : . : . : . : . : . : . : . : . : . : . : . : . : . : . : . : . : . : . : . : . : . : . : . : . : . : . : . : . : . : . : . : . : . : . : . : . : . : . : . : . : . : . : . : . : . : . : . : . : . : . : . : . : . : . : . : . : . : . : . : . : . : . : . : . : . : . : . : . : . : . : . : . : . : . : . : . : . : . : . : . : . : . : . : . : . : . : . : . : . : . : . : . : . : . : . : . : . : . : . : . : . : . : . : . : . : . : . : . : . : . : . : . : . : . : . : . : . : . : . : . : . : . : . : . : . : . : . : . : . : . : . : . : . : . : . : . : . : . : . : . : . : . : . : . : . : . : . : . : . : . : . : . : . : . : . : . : . : . : . : . : . : . : . : . : . : . : . : . : . : . : . : . : . : . : . : . : . : . : . : . : . : . : . : . : . : . : . : . : . : . : . : . : . : . : . : . : . : . : . : . : . : . : . : . : . : . : . : . : . : . : . : : . : : . : : . : : . : : . : : . : : . : : . : : . : : : . : : : : : : : : : : : : : : : : : : : :	
	P
	N
Next delivery time is 1330 ***	
NEXT ACTIVELY CIME 12 1000	
Action (PB) B// <b><enter></enter></b> BYPASS	

# Example: Verify a "DONE" Order (CPRS Med Order)

Inpatient Order Entry	Mar 07, 2002013:01:5	56	Page:	1 of	1
PID: 000-00-0001 DOB: 08/18/20 (81)	Room-Bed: B-12	Ht(cm):	(	)	
DOB: 08/18/20 (81)		Wt(kg):	(	)	
Sex: MALE	I	Admitted:	05/03/00		
Dx: TESTING	Last tran	nsferred:	******		
CrCL: <not found=""></not>	E	BSA (m2):			
1 d->in 0.9% SODIUM CHLO					
2 d->in 5% DEXTROSE 50 M 3 CEPHAPIRIN 1 GM	L 125 m1/nr (		03/06 E		
	. SALINE 1000 ML OID	03/04	03/09 A		
4 ASPIRIN CAP, ORAL	~	03/07	03/07 E		
Give: 650MG PO NO		000/07	03/07 E		
5 in DEXTROSE 10% 100					
Enter ?? for more	actions				
PI Patient Information PU Patient Record Update	SO Select	C Order			
PU Patient Record Update	NO New Oi	der Entr	У		
Select Action: Quit// 1					
EXPIRED IV (DONE)	Mar 07, 2002@13:02:2	2.6	Page:	1 of	2
PSJPATIENT1, ONE					
	Ward: 1 EAST				
PID: 000-00-0001	Ward: 1 EAST Room-Bed: B-12	Ht(cm):			
PID: 000-00-0001 DOB: 08/18/20 (81)	Ward: 1 EAST Room-Bed: B-12	Ht(cm): Wt(kg):			
PID: 000-00-0001 DOB: 08/18/20 (81)	Room-Bed: B-12		(	)	
PID: 000-00-0001 DOB: 08/18/20 (81) *(1) Additives:	Room-Bed: B-12		(	)	
PID: 000-00-0001 DOB: 08/18/20 (81) *(1) Additives: *(2) Solutions:	Room-Bed: B-12 Order number: 483		(	)	
PID: 000-00-0001 DOB: 08/18/20 (81) *(1) Additives: *(2) Solutions: 0.9% SODIUM CHLORIDE	Room-Bed: B-12 Order number: 483	Туј	(( 	) ) RE	
PID: 000-00-0001 DOB: 08/18/20 (81) *(1) Additives: *(2) Solutions: 0.9% SODIUM CHLORIDE Duration:	Room-Bed: B-12 Order number: 483 1000 ML *N/F* *(4)	Туј	(	) ) RE	
PID: 000-00-0001 DOB: 08/18/20 (81) *(1) Additives: *(2) Solutions: 0.9% SODIUM CHLORIDE Duration: *(3) Infusion Rate: 125 ml	Room-Bed: B-12 Order number: 483 1000 ML *N/F* *(4)	Tyj Sta	(( pe: ADMIXTU rt: 03/07/0	) RE 2 12:59	
<pre>PID: 000-00-0001 DOB: 08/18/20 (81) *(1) Additives: *(2) Solutions:</pre>	Room-Bed: B-12 Order number: 483 1000 ML *N/F* /hr *(4) *(6)	Tyj Sta	(( 	) RE 2 12:59	
<pre>PID: 000-00-0001 DOB: 08/18/20 (81) *(1) Additives: *(2) Solutions:</pre>	Room-Bed: B-12 Order number: 483 1000 ML *N/F* *(4) /hr *(6) 07/02 12:59 Infusing	Tyj Sta Sta	(( pe: ADMIXTU rt: 03/07/0 op: 03/07/0	) RE 2 12:59 2 12:59	
<pre>PID: 000-00-0001 DOB: 08/18/20 (81) *(1) Additives: *(2) Solutions:</pre>	Room-Bed: B-12 Order number: 483 1000 ML *N/F* *(4) /hr *(6) 07/02 12:59 Infusing	Tyj Sta Sto Last Fi	(( pe: ADMIXTU rt: 03/07/0 op: 03/07/0 11: *******	) RE 2 12:59 2 12:59	
<pre>PID: 000-00-0001 DOB: 08/18/20 (81) *(1) Additives: *(2) Solutions:</pre>	Room-Bed: B-12 Order number: 483 1000 ML *N/F* * (4) /hr * (6) 07/02 12:59 Infusing	Tyj Sta Sta Last Fi Quanti	(( pe: ADMIXTU rt: 03/07/0 op: 03/07/0 ll: ******* ty: 0	) RE 2 12:59 2 12:59	
<pre>PID: 000-00-0001 DOB: 08/18/20 (81) *(1) Additives: *(2) Solutions:</pre>	Room-Bed: B-12 Order number: 483 1000 ML *N/F* * (4) /hr * (6) 07/02 12:59 Infusing	Tyj Sta Sta Last Fi Quanti	(( pe: ADMIXTU rt: 03/07/0 op: 03/07/0 ll: ******* ty: 0	) RE 2 12:59 2 12:59	
<pre>PID: 000-00-0001 DOB: 08/18/20 (81) *(1) Additives: *(2) Solutions:</pre>	Room-Bed: B-12 Order number: 483 1000 ML *N/F* * (4) /hr * (6) 07/02 12:59 Infusing VIDER,ONE [es]	Tyj Sta Sta Last Fi Quanti	(( pe: ADMIXTU rt: 03/07/0 op: 03/07/0 ll: ******* ty: 0	) RE 2 12:59 2 12:59	
<pre>PID: 000-00-0001 DOB: 08/18/20 (81) *(1) Additives: *(2) Solutions:</pre>	Room-Bed: B-12 Order number: 483 1000 ML *N/F* * (4) /hr * (6) 07/02 12:59 Infusing VIDER,ONE [es]	Tyj Sta Sta Last Fi Quanti	(( pe: ADMIXTU rt: 03/07/0 op: 03/07/0 ll: ******* ty: 0	) RE 2 12:59 2 12:59	
<pre>PID: 000-00-0001 DOB: 08/18/20 (81) *(1) Additives: *(2) Solutions:</pre>	Room-Bed: B-12 Order number: 483 1000 ML *N/F* * (4) /hr * (6) 07/02 12:59 Infusing VIDER,ONE [es]	Tyj Sta Sta Last Fi Quanti	(( pe: ADMIXTU rt: 03/07/0 op: 03/07/0 ll: ******* ty: 0	) RE 2 12:59 2 12:59	
<pre>PID: 000-00-0001 DOB: 08/18/20 (81) *(1) Additives: *(2) Solutions:</pre>	Room-Bed: B-12 Order number: 483 1000 ML *N/F* * (4) /hr * (6) 07/02 12:59 Infusing /IDER,ONE [es] G actions	Tyj Sta Sta Last Fi. Quanti Cum. Dos	(( pe: ADMIXTU rt: 03/07/0 op: 03/07/0 ll: ******* ty: 0 es:	) RE 2 12:59 2 12:59	
<pre>PID: 000-00-0001 DOB: 08/18/20 (81) *(1) Additives: *(2) Solutions:</pre>	Room-Bed: B-12 Order number: 483 1000 ML *N/F* * (4) /hr * (6) 07/02 12:59 Infusing /IDER,ONE [es] G actions	Tyn Sta Sta Last Fi. Quanti Cum. Doso VF ('	(	) RE 2 12:59 2 12:59	
<pre>PID: 000-00-0001 DOB: 08/18/20 (81) *(1) Additives: *(2) Solutions:</pre>	Room-Bed: B-12 Order number: 483 1000 ML *N/F* * (4) /hr * (6) 07/02 12:59 Infusing /IDER,ONE [es] G actions	Tyn Sta Sta Last Fi. Quanti Cum. Doso VF ('	(( pe: ADMIXTU rt: 03/07/0 op: 03/07/0 ll: ******* ty: 0 es:	) RE 2 12:59 2 12:59	
PID: 000-00-0001 DOB: 08/18/20 (81) *(1) Additives: *(2) Solutions: 0.9% SODIUM CHLORIDE Duration: *(3) Infusion Rate: 125 ml *(5) Med Route: IV BCMA ORDER LAST ACTION: 03/ *(7) Schedule: (8) Admin Times: *(9) Provider: PSJPRO (10) Other Print: Provider Comments: TESTING (11) Remarks : + Enter ?? for more DC (Discontinue) Ri HD (Hold) OO ED (Edit) A	Room-Bed: B-12 Order number: 483 1000 ML *N/F* *(4) /hr *(6) 07/02 12:59 Infusing /IDER,ONE [es] G actions N (Renew) C (On Call) L Activity Logs	Tyn Sta Sta Last Fi. Quanti Cum. Doso VF ('	(	) RE 2 12:59 2 12:59	
<pre>PID: 000-00-0001 DOB: 08/18/20 (81) *(1) Additives: *(2) Solutions:</pre>	Room-Bed: B-12 Order number: 483 1000 ML *N/F* *(4) /hr *(6) 07/02 12:59 Infusing /IDER,ONE [es] G actions N (Renew) C (On Call) L Activity Logs	Tyn Sta Sta Last Fi. Quanti Cum. Doso VF ('	(	) RE 2 12:59 2 12:59	

## Example: Verify a "DONE" Order (CPRS Med Order) (continued)



**Note**: The user will have the ability to enter a Progress Note for a "DONE" priority order.

#### 4.2.4.4. Hold

Only active orders may be placed on hold. Orders placed on hold will continue to show under the ACTIVE heading on the profiles until removed from hold. Any orders placed on hold through the pharmacy options cannot be released from hold using any of the CPRS options. An entry is placed in the order's Activity Log recording the user who placed/removed the order from hold and when the action was taken. The codes and the action they represent are as follows:

- HP Placed on hold by provider through CPRS
- H Placed on hold via backdoor Pharmacy

If the Dispense Drug tied to the Additive, Solution, and/or Orderable Item has a non-formulary status, this status will be displayed on the screen as "\*N/F\*" beside the Additive, Solution, and/or Orderable Item. Notice that the order shows a status of "H" for hold in the right side of the Multivitamins order below.

#### Example: Place an Order on Hold

ACTIVE IV	Sep 28, 2000 13:36	:31 Page:	1 of 2	
PSJPATIENT1,ONE PID: 000-00-0001 DOB: 08/18/20 (80)	Ward: 1 EAST Room-Bed: B-12	Ht(cm): ( Wt(kg): (	) )	
<ul> <li>*(1) Additives: MULTIVITAMINS 1 ML         (2) Solutions:             0.9% NACL 500 ML         </li> </ul>	Order number: 333	Type: PIGGY	BACK <din></din>	
Duration: (3) Infusion Rate: *(5) Med Route: IVPB *(7) Schedule: QID		<ul> <li>4) Start: 09/27</li> <li>5) Stop: 10/02</li> </ul>		
<pre>(8) Admin Times: 09-13-1 *(9) Provider: PSJPROV *(10)Orderable Item: MULTIVI Instructions: Doctor'</pre>	7-21 IDER,ONE [es] Cum. Da IAMINS INJ *N/F* s order.	oses:		
<pre>(11) Other Print: THIS IS + Enter ?? for more DC Discontinue ED HD Hold RN FL Flag OC Select Item(s): Next Screen/ NATURE OF ORDER: WRITTEN// &lt;</pre>	actions Edit Renew On Call / HD Hold Enter>	MPLE. AL Activity L	ogs	
REASON FOR ACTIVITY: <b><enter></enter></b>		<b>5</b> 7 <b>D 1 1</b>	1.5 1	
Inpatient Order Entry PSJPATIENT1,ONE PID: 000-00-0001 DOB: 08/18/20 (80) Sex: MALE Dx: TESTING CrCL: <not found=""></not>	Ward: 1 EAST Room-Bed: B-12	Ht(cm): ( Wt(kg): ( Admitted: 05/03/00 ansferred: ******* BSA (m2):	) )	
1 MULTIVITAMINS 1 ML in 0.9% NACL 500 ML 2 AMPICILLIN INJ Give: 1000MG IVPB 3 PROPRANOLOL TAB Give: 10MG PO TID	QID PENDING QID	С 09/27 10/02 Н		
Enter ?? for more PI Patient Information PU Patient Record Update Select Action: Quit//	SO Sele	ct Order Drder Entry		

## 4.2.4.5. Renew

Medication orders (referred to in this section as orders) that may be renewed include the following:

- All non-complex active Unit Dose and IV orders.
- Orders that have been discontinued due to ward transfer or treating specialty change.
- Expired orders containing an administration schedule (Unit Dose and scheduled IV orders) that have not had a scheduled administration time since the last BCMA action was taken.
- Expired orders not containing an administration schedule (continuous IV orders) that have had an expired status less than the time limit defined in the EXPIRED IV TIME LIMIT field in the PHARMACY SYSTEM file.

**Note**: Complex Orders may only be renewed if all associated child orders are renewable.

## **Renewing Orders with CPRS Overrides/Pharmacist Interventions**

When renewing an order, if CPRS Provider Overrides and/or Pharmacy Interventions exist for the order, entering Y (Yes) at the prompt: "Order Check Overrides/Interventions exist for this order. Display? (Y/N)? Y//" displays the following:

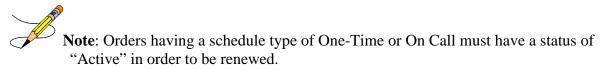
Heading information first, followed by a summary of the Current CPRS Order Checks overridden by the Provider, as well as the Overriding Provider, and title, Override Entered By, and title, Date/Time Entered, and the Override Reason.

Refer to "Renew an Order with Provider Overrides/Interventions" for an example of the screen.

## **Renewing Active Orders**

The following applies when the RN (Renew) action is taken on any order with a status of "Active":

- A new Default Stop Date/Time is calculated for the order using the same calculation applied to new orders. The starting point of the Default Stop Date/Time calculation is the date and time that the order was signed in CPRS or the date and time that the RN (Renew) action was taken in Inpatient Medications.
- The RN (Renew) action does not create a new order.
- The Start Date/Time is not available for editing when an order is renewed.



## **Renewing Discontinued Orders**

IV and Unit Dose orders that have been discontinued, either through the (DC) Discontinue action or discontinued due to edit, cannot be renewed.

IV and Unit Dose medication orders that have been discontinued due to ward transfer or treating specialty change will allow the (RN) Renew action.

## **Renewing Expired Unit Dose Orders**

The following applies to expired Unit Dose orders having a schedule type of Continuous or PRN.

- 1. The RN (Renew) action will not be available on an order with a status of "Expired" if either of the following two conditions exist:
  - a. If the difference between the current system date and time and the last scheduled administration time is greater than the frequency of the schedule. This logic will be used for schedules with standard intervals (for example, Q7H).
  - b. If the current system date and time is greater than the time that the next dose is due. This logic is used for schedules with non-standard intervals (for example, Q6H 0600-1200-1800).
- 2. A new Default Stop Date/Time is calculated for the order using the same calculation applied to new orders. The starting point of the Default Stop Date/Time calculation is the date and time that the order was signed in CPRS or the date and time that the RN (Renew) action was taken in Inpatient Medications.
- 3. The (RN) Renew action does not create a new order.
- 4. The Start Date/Time is not available for editing when an order is renewed.
- 5. The renewed order has a status of "Active."

## **Renewing Expired Scheduled IV Orders**

The following applies to only IV orders that have a scheduled administration time.

- 1. The RN (Renew) action is not available on a scheduled IV order with a status of "Expired" if either of the following two conditions exist:
  - a. If the difference between the current system date and time and the last scheduled administration time is greater than the frequency of the schedule. This logic is used for schedules with standard intervals (for example, Q7H).
  - b. If the current system date and time is greater than the time that the next dose is due. This logic is used for schedules with non-standard intervals (for example, Q6H 0600-1200-1800).
- 2. A new Default Stop Date/Time is calculated for the order using the same calculation applied to new orders. The starting point of the Default Stop Date/Time calculation is the date and time that the order was signed in CPRS or the date and time that the RN (Renew) action was taken in Inpatient Medications.
- 3. The RN (Renew) action does not create a new order.
- 4. The Start Date/Time is not available for editing when an order is renewed.
- 5. The renewed order has a status of "Active."

## **Renewing Expired Continuous IV Orders**

The following applies to IV orders that do not have a scheduled administration time.

- 1. For Continuous IV orders having a status of "Expired," the "Expired IV Time Limit" system parameter controls whether or not the RN (Renew) action is available. If the number of hours between the expiration date/time and the current system date and time is less than this parameter, the RN (Renew) action is allowed. This parameter has a range of 0 to 24 hours, and may be changed using the *PARameters Edit Menu* option.
- 2. If the RN (Renew) action is taken on a continuous IV order, a new Default Stop Date/Time is calculated using existing Default Stop Date/Time calculations. The starting point of the Default Stop Date/Time calculation is the date and time that the order was signed in CPRS or the date and time that the RN (Renew) action was taken in Inpatient Medications.
- 3. The RN (Renew) action does not create a new order.
- 4. The Start Date/Time is not available for editing when an order is renewed.
- 5. The renewed order has a status of "Active."

#### **Renewing Complex Orders**

When an action of RN (Renew) is taken on one child order that is part of a Complex Order, a message will display informing the user that the order is part of a Complex Order, and the user is prompted to confirm that the action will be taken on all of the associated child orders.



- 1. Only Complex Orders created with the conjunction AND will be available for renewal.
- 2. Orders created by checking the "Give additional dose now" box in CPRS, when ordered in conjunction with a Complex Order, will not be available for renewal.

**Example: Renew a Complex Order** 

ACTIVE UNIT DOSE	Feb 25, 2004@21:25	:50 Pa	age: 1 o	f 2
PSJPATIENT1, ONE	Ward: 1 EAST			
PID: 000-00-0001	Room-Bed: B-12	Ht(cm):	(	)
DOB: 08/18/20 (80)		Wt(kg):	(	)
*(1)Orderable Item: ASPIRIN	TAB			<din></din>
Instructions:				
*(2)Dosage Ordered: 650MG				
Duration:		*(3)Start	: 03/26/01	14:40
*(4) Med Route: ORAL				
		*(5) Stop	: 03/28/01	24:00
(6) Schedule Type: CONTIN	UOUS			
*(8) Schedule: QDAILY				
(9) Admin Times: 1440				
*(10) Provider: PSJPRO	VIDER,ONE [es]			
(11) Special Instructions:				
(12) Dispense Drug		U/D	Inactive	Date
ASPIRIN BUFFERED 325M	g tab	2		
+ Enter ?? for more	actions			
DC Discontinue E	D (Edit)	AL Activ	vity Logs	
HD Hold R	N Renew			
FL Flag VF (Verify				
Select Item(s): Next Screen	// <b>RN</b> Renew			
This order is part of a com		NEW this order	the	
following orders will be RE	NEWED too.			
Press Return to continue	<enter></enter>			
DIGOXIN TAB		C 03/26 03/2	29 A	
Give: 200MG PO BID				
DIGOXIN TAB		C 03/26 03/2	28 A	
Give: 100MG PO TID				
Press Return to continue	<enter></enter>			
RENEW THIS COMPLEX ORDER SE	RIES? YES//			

#### **Viewing Renewed Orders**

The following outlines what the user may expect following the renewal process:

- 1. The patient profile will contain the most recent renewal date in the Renewed field.
- 2. The patient detail will contain the most recent renewal date and time in the Renewed field.
- 3. The Activity Log will display the following:
  - ORDER EDITED activity, including the previous Stop Date/Time and the previous Provider (if a new Provider is entered at the time the order is renewed).
  - ORDER RENEWED BY PHARMACIST activity, including the pharmacist that renewed the order and the date and time that the RN (Renew) action was taken.

#### **Example: Renewed Order in Profile View**

Inpatient Order Entry         Feb 25, 2004@21:25:50         Page:         1 of         1           PSJPATIENT1,ONE         Ward:         1 EAST           PID:         000-00-0001         Room-Bed:         B-12         Ht (cm):         ( )           DOB:         08/18/20 (83)         Wt (kg):         ( )	
PID: 000-00-0001 Room-Bed: B-12 Ht(cm): ( )	
DOB: 08/18/20 (83) Wt(kg): ( )	
Sex: MALE Admitted: 05/03/00	
Dx: TESTING Last transferred: *******	
CrCL: <not found=""> BSA (m2):</not>	
1 ASPIRIN TAB 650 Give: 650MG PO QDAILY	
Enter ?? for more actions PI Patient Information SO Select Order	
PU Patient Record Update NO New Order Entry	
Select Action: Quit// 1	

#### **Example: Renewed Order in Detailed Order View**

ACTIVE UNIT DOSE	Fob 25 2004021.2	5.50	Page: 1 of 2
			raye. I UI 2
PSJPATIENT1, ONE	Ward: 1 EAST		
	Room-Bed: B-12		
DOB: 08/18/20 (80)		Wt(kg):	()
*(1)Orderable Item: ASPIRIN	ΠλD		<din></din>
Instructions:	IAD		<din></din>
*(2)Dosage Ordered: 650MG			
Duration:		* (3) 9+ - 1	rt: 03/26/04 14:40
*(4) Med Route: ORAL			ed: 03/27/04 11:00
(4) Med Route. ORAL			op: 03/28/04 24:00
(6) Schedule Type: CONTINU	10119	(3) 300	JP. 03/20/04 24.00
*(8) Schedule: ODAILY	1003		
(9) Admin Times: 1440			
*(10) Provider: PSJPROV	TDER ONE [as]		
(11) Special Instructions:	IDER, ONE [es]		
(II) Special Instituctions.			
(12) Dispense Drug		U/D	Inactive Date
ASPIRIN BUFFERED 325M0	; TAB	2	
+ Enter ?? for more	actions		
DC Discontinue EI	) (Edit)	AL Act	tivity Logs
HD Hold RM	I Renew		
FL Flag VI	' (Verify)		
Select Item(s): Next Screen,	1		
		continues	
	report	. continues	

PSJPATIENT1,ONE       Ward: 1 EAST         PID: 000-00-0001       Room-Bed: B-12       Ht (cm): ( )         DOB: 08/18/20 (80)       Wt (kg): ()         +       (7) Self Med: NO         Entry By: PSJPROVIDER,ONE       Entry Date: 03/25/04 21:25	
DOB: 08/18/20 (80) Wt(kg):() + (7)Self Med: NO	
+ (7)Self Med: NO	
Entry By: PSJPROVIDER, ONE Entry Date: 03/25/04 21:25	
Entry By: PSJPROVIDER,ONE Entry Date: 03/25/04 21:25	
Renewed By: PSJPROVIDER,ONE	
(13) Comments:	
TESTING	
Pater 22 for none options	
Enter ?? for more actions	
DC Discontinue ED (Edit) AL Activity Logs	
HD Hold RN (Renew)	
FL (Flag) VF (Verify)	
Select Item(s): Quit// <b><enter></enter></b>	

#### **Discontinuing a Pending Renewal**

When a pharmacist attempts to discontinue a pending renewal, the following message displays.

This order has a pending status. If this pending order is discontinued, the original order will still be active.

If this occurs, a pharmacist may discontinue a pending order, both orders, or exit the discontinue function. When a pending renewal is discontinued, the order will return to its previous status.

#### **Orders That Change Status During Process of Renew**

Orders that are active during the renewal process but become expired during the pharmacy finishing process follow the logic described in Renewing Expired Unit Dose Orders, Renewing Expired Scheduled IV Orders, and Renewing Expired Continuous IV Orders.

#### 4.2.4.6. Activity Log

This action allows the viewing of an activity log, label log, or a history log of the order. An activity log provides a trace of every action taken on an order since the original entry. If a history log is selected, it will find the first order, linked to the order where the history log was invoked from, then show an order view of each order associated with it, in the order that they were created. When a label log is selected, it shows the print, tracking, and counting information on the labels for the order.

#### **Example: Activity Log**

ACTIVE IV	Feb 20, 2002@15:5	5:14	Page: 1	of	2
PSJPATIENT4, FOUR	Ward: 7A GEN				
PID: 000-00-0004	Room-Bed: 726-B	Ht(cm):	(	)	
DOB: 10/10/49 (52)		Wt(kg):	(	)	
*(1) Additives:	Order number: 445	Type:	ADMIXTURE	2	
POTASSIUM CHLORIDE	XXXXXXXXXX 35 MEQ				
*(2) Solutions:					
DEXTROSE 5% 1/2 NS	1000 ML				
Duration:	*	(4) Start:	02/20/02	15:46	
	report	continues			

#### **Example: Activity Log (continued)**

\*(3) Infusion Rate: 80 ml/hr \*(6) Med Route: IV Stop: 02/20/02 24:00 \* (5) BCMA ORDER LAST ACTION: 02/20/02 15:50 Infusing\* \*(7) Schedule: Last Fill: 02/20/02 15:55 (8) Admin Times: \*(9) Provider: PSJPROVIDER,ONE [es] (10) Other Print: Quantity: 1 Cum. Doses: 1 (11) Remarks : + Enter ?? for more actions DCDiscontinueRNRenewVF(Ver:HDHoldOCOn CallFLFlagEDEditALActivity Logs VF (Verify) Select Item(s): Next Screen// AL Activity Logs (A)ctivity (L)abel (H)istory: Activity Log ACTIVITY LOG: # DATE TIME REASON USER \_\_\_\_\_ 1 FEB 20,2002 15:55:09 COMPLETE PSJPHARMACIST,ONE Comment: DISCONTINUED (EDIT) 2 FEB 20,2002 15:55:12 VERIFY PSJPHARMACIST, ONE Comment: ORDER VERIFIED BY PHARMACIST (A)ctivity (L)abel (H)istory: Label Log LABEL LOG: # DATE/TIME ACTION USER #LABELS TRACK COUNT \_\_\_\_\_ 1 FEB 20,2002@15:55:12 DISPENSED PSJPHARMACIST, ONE 1 ORDER ACTION YES Enter RETURN to continue or '^' to exit: <Enter> Unique IDs for this order: Label Date/Time Unique ID Status Count BCMA Action - Date/Time 02/20/02 15:55 739V443 YES (A)ctivity (L)abel (H)istory: History Log DEVICE: HOME// <Enter> NT/Cache virtual TELNET terminal Right Margin: 80// <Enter> \_\_\_\_\_ Status: DISCONTINUED Patient: PSJPATIENT4, FOUR \*(1) Additives: Order number: 444 Type: ADMIXTURE POTASSIUM CHLORIDE XXXXXXXXXX 35 MEQ \*(2) Solutions: DEXTROSE 5% 1/2 NS 1000 ML \*(4) Start: 02/20/02 15:46 \*(4) Start: 02/20/02 15:46 Duration: \*(3) Infusion Rate: 80 ml/hr \*(6) \* (5) Med Route: IV Stop: 02/20/02 15:55 BCMA ORDER LAST ACTION: 02/20/02 15:50 Infusing \*(7) Schedule: Last Fill: 02/20/02 15:46 (8)Admin Times:Quantity: 2\*(9)Provider: PSJPROVIDER,ONE [es]Cum. Doses: 2 Quantity: 2 (10) Other Print: (11) Remarks : Entry By: PSJPROVIDER, ONE Entry Date: 02/20/02 15:46 Enter RETURN to continue or '^' to exit: <Enter>

-----report continues-----

#### Example: Activity Log (continued)

```
Patient: PSJPATIENT4, FOUR
                                                    Status: ACTIVE
*(1) Additives:
                         Order number: 445
                                                     Type: ADMIXTURE
      POTASSIUM CHLORIDE XXXXXXXXXX 35 MEQ
*(2) Solutions:
      DEXTROSE 5% 1/2 NS 1000 ML
Duration:
*(3) Infusion Rate: 80 ml/hr
                                            *(4) Start: 02/20/02 15:46
                                           * (6)
                                                     Stop: 02/20/02 24:00
* (5)
     Med Route: IV
BCMA ORDER LAST ACTION: 02/20/02 15:50 Infusing*
* (7)
        Schedule:
                                                Last Fill: 02/20/02 15:55
(8) Admin Times:
*(9) Provider:
(10) Other Print:
                                                 Quantity: 1
        Provider: PSJPROVIDER,ONE [es]
                                               Cum. Doses: 1
 (11) Remarks :
      Entry By: PSJPROVIDER,ONE Entry Date: 02/20/02 15:55
Enter RETURN to continue or '^' to exit: <Enter>
(A)ctivity (L)abel (H)istory:
```

## 4.2.4.7. Finish

Users must hold the PSJ RPHARM key for the ability to finish orders placed through CPRS.

Pharmacy Technicians must hold the PSJI PHARM TECH key for the ability to finish orders placed through CPRS. These users are not allowed to verify orders, only finish orders.

When an order is placed or renewed by a provider through CPRS, the pharmacist needs to finish this order. The same procedures are followed to finish the renewed order as to finish a new order.

When an action of FN (Finish) is taken on one child order that is part of a Complex Order, a message will display informing the user that the order is part of a Complex Order, and the user is prompted to confirm that the action will be taken on all of the associated child orders.

**Note:** Complex orders cannot be speed finished because it may not be appropriate to assign the same stop date to all components of a complex order.



**Note:** When finishing an order, if CPRS Order Checks/Provider Overrides and Pharmacist Interventions exist, they will display during the finish process. Heading information displays first, followed by a summary of the Current CPRS Order Checks overridden by the Provider, as well as the Overriding Provider, and title, Override Entered By, and title, Date/Time Entered, and the Override Reason. Refer to "*Finish an Order with Provider Overrides/Interventions*" for an example of the screen.

Note: For more details on ordering, see <u>New Order Entry</u>.

## 4.2.4.8. Expected First Dose Changes

Inpatient Medications no longer displays an expected first dose for an order containing a schedule with a schedule type of One-time. The system also no longer displays an expected first dose for an order containing a schedule with a schedule type of On-call.

(This page included for two-sided copying.)

#### Example: Finish an Order Without a Duration

PENDING IV (ROUTINE)	Sep 07, 2000 1	6:11:42 Page: 1 of 2
PSJPATIENT1, ONE	Ward: 1 EAS	
PID: 000-00-0001	Room-Bed: B-12	Ht(cm): () Wt(kg): ()
DOB: 08/18/20 (80)		Wt(kg): ( )
(1) Additives:		Type:
(2) Solutions:		
Duration:		(4) Start: ******
(3) Infusion Rate:		
		REQUESTED START: 09/07/00 09:00
*(5) Med Route: IVP	В	(6) Stop: ******
*(7) Schedule: QID		Last Fill: *******
(8) Admin Times: 01-		Quantity: 0
*(9) Provider: PSJ	PROVIDER,ONE [es]	Cum. Doses:
*(10)Orderable Item: AMP	ICILLIN INJ	
Instructions:		
(11) Other Print:		
Provider Comments: THI		EXAMPLE.
+ Enter ?? for m		
DC Discontinue	FL (Flag)	
ED Edit	FN Finish	
Select Item(s): Next Scr		
COMPLETE THIS ORDER AS I		
Copy the Provider Commen	ts into Other Print	Info? Yes// YES
IV TYPE: PB		
CHOOSE FROM:		
A ADMIX		
C CHEMO H HYPER	THERAPY	
P PIGGY		
S SYRIN		
Enter a code from the li		
Select one of the f		
A ADMI C CHEM		
Н НҮРЕ	IOTHERAPY DAI	
	YBACK	
S SYRI		
IV TYPE: PIGGYBACK	NOL .	
*AUTO ST	OP 7D**	
This patient is already	receiving an order f	or the following drug in the same
class as AMPICILLIN INJ		
AMPICILLIN CAP		C 09/07 09/21 A
Give: 500MG PO Q	ID	
Do you wish to continue	-	NO// Y
Select ADDITIVE: AMPICIL		
ADDITIVE: AMPICILLIN//		
Restriction/Guideline(s)	exist. Display? :	(N/D): No// <b>D</b>
Dispense Drug Text:		
	D treatment guidelin	es
RESTRICTED TO NEURO		
(The units of strength f	or this additive are	: in GM)
Strength: 1 GM		
Select ADDITIVE: <enter></enter>		
Select SOLUTION: 0.9	E00.107	
1 0.9% NACL	500 ML	
2 0.9% NACL	100 ML	
2 U.96 NACL	TOO MIT	
3 0.9% NACL	50 ML	
J U.J. NACL	JU HIL	
4 0.9% NaCl	250 ML	
BT		
CHOOSE 1-4: 2 0.9% NACL	100 ML	
INFUSION RATE: <b><enter></enter></b>		
	rep	ort continues

**Note**: When the CPRS patch, OR\*3\*141, is installed on the user's system <u>AND</u> the order is electronically signed through the CPRS package, the electronically signed abbreviation, [es], will appear next to the Provider's Name on the order.

PENDING IV (ROUTINE) Sep 07, 2000 16:23:46 Page: 1 of 2
PSJPATIENT1,ONE Ward: 1 EAST
PID: 000-00-0001 Room-Bed: B-12 Ht(cm): ()
DOB: 08/18/20 (80) Wt(kg): ()
(1) Additives: Type: PIGGYBACK <din></din>
AMPICILLIN 1 GM
(2) Solutions:
0.9% NACL 100 ML Duration: (4) Start: 09/07/00 15:00
Duration: (4) Start: 09/07/00 15:00 (3) Infusion Rate:
REQUESTED START: 09/07/00 09:00
*(5) Med Route: IVPB (6) Stop: 09/14/00 16:54
*(7) Schedule. OTD Last Fill. ******
(8) Admin Times: 01-09-15-20 Quantity: 0
*(9) Provider: PSJPROVIDER,ONE [es] Cum. Doses:
*(10)Orderable Item: AMPICILLIN INJ
Instructions:
(11) Other Print: THIS IS AN INPATIENT IV EXAMPLE.
+ Enter ?? for more actions
AC Accept ED Edit
Select Item(s): Next Screen// AC
Orderable Item: AMPICILLIN INJ
Give: IVPB QID
0.001 1 53.05 00 (05/00
0001 1 EAST 09/07/00 PSJPATIENT1,ONE B-12
FSUFAILENII, UNE D-12
AMPICILLIN 1 GM
0.9% NACL 100 ML
Dose due at:
THIS IS AN INPATIENT IV EXAMPLE
QID
01-09-15-20
M2***
Fld by: Chkd by:
- [ - ]
Start date: SEP 7,2000 15:00 Stop date: SEP 14,2000 16:54
Is this O.K.? YES// <b><enter></enter></b>

Example: Finish an Order Without a Duration (continued)

The Requested Start Date/Time value is added to the order view to indicate the date/time requested by the provider to start the order. This date/time is the CPRS Expected First Dose when no duration is received from CPRS.

#### Example: Finish an Order With a Duration

PENDING IV (ROUTINE)	Sep 07, 2000 16:11:	:42 Page:	1 of 2
PSJPATIENT1, ONE	Ward: 1 EAST		
PID: 000-00-0001	Room-Bed: B-12	Ht (cm):	()
DOB: 08/18/20 (80)		Wt(kg):	( )
(1) Additives:		Type:	
(2) Solutions:	,	1) 0+++++	· + + + +
Duration: 10 DAYS (3) Infusion Rate:	(2	1) Start: ****	
*(5) Med Route: IVPB	()	5) Stop: ****	* * * *
*(7) Schedule: QID		Last Fill: ****	
(8) Admin Times: 01-09-15	-20	Quantity: 0	
*(9) Provider: PSJPROVI	DER,ONE [es]	Cum. Doses:	
*(10)Orderable Item: AMPICILI	IN INJ		
Instructions:			
(11) Other Print:		(D. T. D.	
+ Enter ?? for more a		APLE.	
	(Flag)		
	Finish		
Select Item(s): Next Screen//			
COMPLETE THIS ORDER AS IV OR			
Copy the Provider Comments in	to Other Print Info	? Yes// YES	
IV TYPE: PB			
CHOOSE FROM:			
A ADMIXTURE C CHEMOTHERA	DV		
H HYPERAL			
P PIGGYBACK			
S SYRINGE			
Enter a code from the list ab	ove.		
Select one of the follow			
A ADMIXTURE C CHEMOTHEF			
H HYPERAL	AF 1		
P PIGGYBACK	C		
S SYRINGE			
IV TYPE: PIGGYBACK			
**AUTO STOP 7E	j* *		
This patient is already recei	ving an order for +1	e following drug	in the same
class as AMPICILLIN INJ 2GM:	ving an oract for th	ie torrowring arug	In one bane
AMPICILLIN CAP	(	C 09/07 09/21 A	1
Give: 500MG PO QID			
		/	
Do you wish to continue enter		ΎΥ	
Select ADDITIVE: AMPICILLIN// ADDITIVE: AMPICILLIN// <b><ente< b=""></ente<></b>			
Restriction/Guideline(s) exis		D): No// D	
	-11 - (11) 1		
Dispense Drug Text:			
Refer to PBM/MAP PUD tre	atment guidelines		
RESTRICTED TO NEUROLOGY (The units of strength for th	ia additivo are in (	TM )	
Strength: 1 GM	is additive are in (	3111)	
Select ADDITIVE: <enter></enter>			
	report of	concinues	

#### **Example: Finish an Order With a Duration (continued)**

Select	SOLUTIO		9	500	MT	
T	0.98	NACL		500	нц	
2	0.9%	NACL		100	ML	
3	0.9%	NACL		50 N	1L	
4	0.9%	NaCl BT		250	ML	
CHOOSE	1-4: <b>2</b>	0.9%	NACL		100	ML
INFUSIO	ON RATE:	: <ent< th=""><th>er&gt;</th><th></th><th></th><th></th></ent<>	er>			

PENDING IV (ROUTINE)	Sep 07, 2000 16:23:4	16 1	Page: 1	of 2
PSJPATIENT1, ONE	Ward: 1 EAST			
PID: 000-00-0001	Room-Bed: B-12	Ht(cm):	(	)
DOB: 08/18/20 (80)		Wt(kg):	(	)
		· · · · ·		·
(1) Additives:		Type:	PIGGYBACK	<din></din>
AMPICILLIN 1 GM				
(2) Solutions:				
0.9% NACL 100 ML				
Duration: 10 DAYS	(4)	) Start:	09/07/00	09:00
(3) Infusion Rate:		Calc Start:	09/07/00	08:13
*(5) Med Route: IVPB	(6)	Stop:	09/17/00	09:00
		Calc Stop:	09/22/00	24:00
*(7) Schedule: QID		Last Fill:	* * * * * * * *	
(8) Admin Times: 01-09-1	5-20	Quantity:	0	
*(9) Provider: PSJPROV	IDER,ONE [es]	Cum. Doses:		
*(10)Orderable Item: AMPICIL	LIN INJ			
Instructions:				
(11) Other Print: THIS IS	AN INPATIENT IV EXAME	PLE.		
+ Enter ?? for more	actions			
AC Accept ED	Edit			
Select Item(s): Next Screen/	/ AC			
	report co	ontinues		

B

**Note**: When the CPRS patch, OR\*3\*141, is installed on the user's system <u>AND</u> the order is electronically signed through the CPRS package, the electronically signed abbreviation, [es], will appear next to the Provider's Name on the order.

#### Example: Finish an Order With a Duration (continued)

```
Orderable Item: AMPICILLIN INJ

Give: IVPB QID

0001 1 EAST 09/07/00

PSJPATIENT1,ONE B-12

AMPICILLIN 1 GM

0.9% NACL 100 ML

Dose due at:

THIS IS AN INPATIENT IV EXAMPLE

QID

01-09-15-20

M2***

Fld by: Chkd by:

1[1]

Start date: SEP 7,2000 09:00 Stop date: SEP 17,2000 09:00

Is this O.K.? YES// <Enter>
```

The calculated Start Date/Time (Calc Start) and the Stop Date/Time (Calc Stop) will display according to how the following Inpatient Ward Parameters settings are configured:

DAYS UNTIL STOP DATE/TIME: DAYS UNTIL STOP FOR ONE-TIME: SAME STOP DATE ON ALL ORDERS: TIME OF DAY THAT ORDERS STOP: DEFAULT START DATE CALCULATION:

The CPRS Expected First Dose will display as the default Start Date/Time when a duration is received from CPRS.

The default Stop Date/Time is derived from the CPRS Expected First Dose and the duration, when the duration is available from CPRS.

Note: When an order is placed through CPRS prior to the next administration time for today, the <u>Expected First Dose</u> will be today at the next administration time. However, if the order is placed after the <u>last</u> administration time of the schedule for today, the Expected First Dose will be at the next administration time. This Expected First Dose <u>date/time</u> is seen through CPRS and is always based on the logic of using "next administration time", regardless of what the site has set for the ward parameter. The Expected First Dose displayed in CPRS displays as Requested Start Date/Time on the order view if no duration is received from CPRS. The Expected First Dose displays as the default Start Date/Time on the order view when a duration is received.

If the Dispense Drug tied to the Additive, Solution, or Orderable Item has a non-formulary status, this status will be displayed on the screen as "N/F" beside the Additive, Solution, or Orderable Item.

When more than one IV Additive/Solution is tied to the same Orderable Item, the user shall be presented with a list of selectable Additives and Solutions to choose from for that order.

A prompt is added to the finishing process, "COMPLETE THIS ORDER AS IV OR UNIT DOSE?" to determine if the user should complete the order as either an IV or Unit Dose order. The prompt will be displayed only if the user selected the *Inpatient Order Entry* option to finish the order. Also, the prompt will appear only if the correct combination of the entry in the IV FLAG in the MEDICATION ROUTES file and the entry in the APPLICATION PACKAGES' USE field in the DRUG file for the order's Dispense Drug are found. The following table will help explain the different scenarios:

IV FLAG in the MEDICATION ROUTES file	Dispense Drug's Application Use	Which Order View screen will be displayed to the user	Special Processing
IV	IV	IV	None
IV	Unit Dose	Unit Dose	Prompt user to finish order as IV or Unit Dose
IV	IV and Unit Dose	IV	Prompt user to finish order as IV or Unit Dose
Non-IV	IV	IV	Prompt user to finish order as IV or Unit Dose
Non-IV	Unit Dose	Unit Dose	None
Non-IV	IV and Unit Dose	Unit Dose	Prompt user to finish order as IV or Unit Dose

## **IV Fluid Orders**

IV Fluid orders will default to IV Admixture when finished by pharmacy. These orders are passed to pharmacy with data in the following fields:

- Additive with Strength (optional; multiple additives allowed)
- Solution with volume (required; multiple solutions allowed)
- Infusion Rate
- Priority
- Provider Comments (optional)

After the order is selected, default values for the remaining fields will be determined as is done for admixture orders entered through pharmacy, and an order view will then be displayed. The pharmacist may Edit, Discontinue, or Finish the order. If Finish is chosen, the order is checked to be sure the information is correct and complete, and the order is redisplayed with actions of Accept or Edit. If problems are found (provider or drugs inactive, start or stop dates invalid, etc.), the order cannot be accepted and finished until the problem is corrected. If a situation is encountered where more information is needed before the order can be processed, the user can enter an ^ and no changes will be saved for the order. If the order is correct, it may be accepted and the order will become active.

## 4.2.4.9. On Call

The pharmacist can place the order On Call or remove the order from an On Call status. The order placed On Call will not generate any labels. Providers cannot take any actions, except to discontinue the order, through CPRS if the order is placed On Call by the pharmacist.

## 4.2.4.10. Flag

This option is only available to those users who hold the PSJ RPHARM key.

The flag action is available to alert the users that the order is incomplete or needs clarification. Flagging is applied to any orders that need more information or corrections from the clinician. When the user flags the order, an alert is sent to the specified user defining the information that is needed to process the medication order. The specified user can send a return alert with the needed information. The Activity Log will record the flagging activities including acknowledgement that the alert was viewed. The flag action can be performed in either CPRS or in Inpatient Medications.

When a flagged order appears on the order view, the order number on the right hand side will be highlighted using reverse video. The nurse, or any user without the PSJ RPHARM key, does not have the ability to flag or un-flag orders; however, they can view the flagged or un-flagged comments via the Activity Log.

#### **Example: Flagged Order**

Unit Dose Order Entry	Aug 22, 2002@07:44:06	Page: 1 of 1
PSJPATIENT1,ONE PID: 000-00-0001 DOB: 02/14/54 (48) Sex: MALE Dx: Sick CrCL: <not found=""></not>	Wt (kg	d: 03/26/99 d: *******
	(	/ -
1 DOXEPIN CAP,ORAL Give: 200MG PO Q8 2 WARFARIN TAB Give: 4MG PO TU-7 3 WARFARIN TAB Give: 7MG PO QPM	C 08/0	9 11/05 A 7 11/05 A 4 11/05 A
Enter ?? for more PI Patient Information PU Patient Record Update Select Action: Quit//	e actions SO Select Order NO New Order En	

## 4.2.4.11. Speed Actions

From the list of orders in the patient's profile, the pharmacist can select one or more of the orders on which to take action. The pharmacist can quickly discontinue this patient's orders by selecting Speed Discontinue.

**Note:** Any orders placed through the Med Order Button cannot be Speed Discontinued.

## 4.2.5. IV Types

The following are the different types of IVs available in the Inpatient Medications package.

## 4.2.5.1. Admixture-Type Order Entry

An admixture is an LVP solution intended for continuous parenteral infusion. It is composed of any number of additives (including zero) in one solution. An admixture runs continuously at a specified flow rate. When one bottle or bag is empty, another is hung.

The default displayed for the "START DATE/TIME:" prompt is the Expected First Dose from CPRS when a duration is received. If no duration is received, the default answer is the NEXT or CLOSEST delivery time, or the order's login date/time, depending on the DEFAULT START DATE CALCULATION field in the INPATIENT WARD PARAMETERS file.

For the "STOP DATE/TIME:" prompt, the default answer is derived from the CPRS Expected First Dose plus the duration, if the duration is available.

When the duration is not received from CPRS, the default Stop Date shown is the least of the LVP'S GOOD FOR HOW MANY DAYS site parameter or the NUMBER OF DAYS FOR IV ORDER field (found in the IV ADDITIVES file) for all additives in this order. The Stop Time is determined by the STOP TIME FOR ORDER site parameter. The pharmacist can choose to take the default answer for the Start and Stop Date/Times, or change it. For Inpatient Medication Orders for Outpatients, an additional parameter is also considered: NUMBER OF DAYS UNTIL STOP from the CLINIC DEFINITION file.

**Note:** At the "Start Date/Time:" prompt, a future date/time can be entered. The user will not be prompted for label actions at the end of order entry until that Start Date/Time has been reached. The order will appear; however, on all reports.

At the "Stop Date/Time:" prompt, a DOSE limit can be entered (e.g., if the user only wants one bottle on the admixture order being entered, enter a 1 at the stop time and the program calculates the stop time). For example:

STOP DATE/TIME: FEB 27,2000@2200 // 1 Dose limit FEB 26,2000 10:00

## 4.2.5.2. Piggyback-Type Order Entry

A piggyback is a small volume parenteral solution used for intermittent infusion. It is usually composed of any number of additives, including zero, and one solution. The piggyback is given on a schedule (e.g., Q6H). Once the medication flows in, the piggyback is removed, and another is not hung until the administration schedule calls for it.

The default answer for the "START DATE/TIME:" prompt is the Expected First Dose from CPRS when a duration is received. If no duration is received, the default answer is the NEXT or CLOSEST delivery time, or the order's login date/time, depending on the DEFAULT START DATE CALCULATION field in the INPATIENT WARD PARAMETERS file.

For the "STOP DATE/TIME:" prompt, the default answer is derived from the CPRS Expected First Dose plus the duration, if the duration is available.

When the duration is not received from CPRS, the default Stop Date shown is the least of the PB'S GOOD FOR HOW MANY DAYS site parameter or the NUMBER OF DAYS FOR IV ORDER field (found in the IV ADDITIVES file) for all additives in this order. The Stop Time is determined by the STOP TIME FOR ORDER site parameter. The pharmacist can choose to take the default answer for the Start and Stop Date/Times, or change it. For Inpatient Medication Orders for Outpatients, an additional parameter is also considered: NUMBER OF DAYS UNTIL STOP from the CLINIC DEFINITION file.

- Ba

**Note:** At the "Start Date/Time:" prompt, a future date/time can be entered. The user will not be prompted for label actions at the end of order entry until that Start Date/Time has been reached. The order will appear, however, on all reports.

At the "Stop Date/Time:" prompt, a dose limit can be entered (i.e., if the user only wants four bags on the piggyback order being entered, enter a 4 at the stop time) and the program calculates the stop date/time. For example:

STOP DATE/TIME: MARCH 12,2000@2200 // 4 Dose limit MAR 6,2000 03:00

## 4.2.5.3. Hyperal-Type Order Entry

Hyperalimentation (hyperal) is long-term feeding of a protein-carbohydrate solution. Electrolytes, fats, trace elements, and vitamins may be added. Since this solution generally provides all necessary nutrients, it is commonly referred to as Total Parenteral Nutrition (TPN). A hyperal is usually composed of many additives in two or more solutions (the hyperal must contain at least 1 solution). When the label prints, it shows the individual electrolytes that are contained in the additives that make up the hyperal order. The default displayed for the "START DATE/TIME:" prompt is the Expected First Dose from CPRS when a duration is received. If no duration is received, the default answer is the NEXT or CLOSEST delivery time, or the order's login date/time, depending on the DEFAULT START DATE CALCULATION field in the INPATIENT WARD PARAMETERS file.

For the "STOP DATE/TIME:" prompt, the default answer is derived from the CPRS Expected First Dose plus the duration, if the duration is available.

When the duration is not received from CPRS, the default Stop Date shown is the least of the HYPERAL'S GOOD FOR HOW MANY DAYS site parameter or the NUMBER OF DAYS FOR IV ORDER field (found in the IV ADDITIVES file) for all additives in this order. The Stop Time is determined by the STOP TIME FOR ORDER site parameter. The pharmacist can choose to take the default answer for the Start and Stop Date/Times, or change it. For Inpatient Medication Orders for Outpatients, an additional parameter is also considered: NUMBER OF DAYS UNTIL STOP from the CLINIC DEFINITION file.



**Note:** At the "Start Date/Time:" prompt, a future date/time can be entered. The user will not be prompted for label actions at the end of order entry until that Start Date/Time has been reached. The order will appear, however, on all reports.

At the "Stop Date/Time:" prompt, a dose limit can be entered (i.e., if the user only wants one bottle on the hyperal order being entered, enter a 1 at the stop time) and the program will calculate the stop time. For example:

STOP DATE/TIME: FEB 27,1992@2200 // 1 Dose limit FEB 26,1992 10:00

If the pharmacist enters additive quick codes, they will be handled like they are for an Admixture order.

## 4.2.5.4. Syringe-Type Order Entry

Once the pharmacist selects the syringe-type order, the system will prompt if the syringe is intermittent. If a syringe is continuous (not intermittent), the user will follow the same order entry procedure as in entering a hyperal or admixture order. If the syringe is intermittent, the user will follow the same order entry procedure as a piggyback order.

On all syringe orders, a separate volume prompt appears during order entry to allow any necessary volume changes to the solution (if any) for the order. The pharmacist should use caution during order entry of syringe types to ensure that the total volume for the syringe additive and solution is not greater than the total syringe volume. There is no "BOTTLE" prompt as in other order entry types, and a separate "SYRINGE SIZE" prompt appears during order entry to allow the user to enter the syringe size for the order. All syringe sizes are printed on the labels.

If the pharmacist uses additive quick codes for an intermittent syringe order, they will be handled like they are for piggyback orders. If quick codes are used for a continuous syringe order, they will be handled like they are for admixture orders.

## 4.2.5.5. Chemotherapy-Type Order Entry

Chemotherapy is the treatment and prevention of cancer with chemical agents. A chemotherapy IV order can be one of three types: admixture, piggyback, or syringe. Once the pharmacist selects chemotherapy as the type of order, the system will prompt the user to further identify the order as admixture, piggyback, or syringe. Once the type is established, the prompts are the same as the examples for regular admixture, piggyback, and syringe. All chemotherapy orders have warnings on the labels.

## 4.2.6. Profile (IV) [PSJI PROFILE]

The *Profile (IV)* option shows all IV medications a patient has received during his most recent episode of care. The pharmacist is allowed to view all information on file for any or all orders in the profile. Unlike the *Patient Profile (Unit Dose)* option, this option does not allow the user to print a report. To print a report, the *Patient Profile Report (IV)* option under the *Reports (IV)* option must be used.

After selecting the patient for whom a profile view is needed, the length of the profile is chosen. The user may choose to view a long or short profile or, if the user decides not to view a profile for the chosen patient, "**NO Profile**" can be selected. When "**NO Profile**" is chosen, the system will return to the "Select PATIENT:" prompt and the user may choose a new patient.

Each profile includes:

- Patient Name
- Ward Location
- Patient Identification Number (PID)
- Room-Bed Location
- Height & date/time of measurement
- Weight & date/time of measurement
- Date of Birth
- Sex of Patient
- Admission Date
- Admitting Diagnosis
- Verified Drug Allergies and Adverse Reactions

The patient's orders are displayed depending on the type of profile chosen. The long profile shows all orders, including discontinued and expired orders. Orders are sorted first by status, with active orders listed first, followed by pending and non-active orders. Within each status, orders are displayed in order of entry, with the most recent order first. Please see the Inpatient Profile section for more discussion on possible statuses and sample displays.

The information is displayed for each order under the following column headings:

- **Number** The user can choose a number at the left of the screen to view detailed information about the orders, or to look at the activity log.
- Additive The data listed under Additive includes strength of additive, type and volume of solution, and infusion rate or schedule.
- Last fill The number of labels printed and the date and time of the last one printed.
- **Type of order -** Type will be **A** for admixture, **P** for piggyback, **H** for hyperal, **C** for chemotherapy, or **S** for syringe.
- Start and stop dates The start and stop dates for this specific order
- Status of the order (Column marked Stat) A for active, P for pending, E for expired, D for order discontinued, O for on call, and H for hold.

After the patient profile is displayed, the user can choose one or more order numbers (e.g., 1, 3, 5) for a detailed view of the order(s) or, **<Enter>** can be pressed when a order view is not needed.

The detailed view of the order presents all available data pertaining to the order. This includes patient identification and location, status of the order, additive(s) with strength, solution(s), infusion rate, medication route, the schedule, administration times, remarks, and other print information. Other information includes type of order, IV room, start and stop date and time, entry date and time (when order was entered into the system), last fill (date and time when last label was printed), and quantity (the number of labels printed). The entry by field of the user placing the order, provider, provider comments, and the number of cumulative doses is also included.

After the detailed view is displayed, the user may select the activity log, label log, or both for the order. The activity log provides a trace of every action taken on an order since the original entry. The activity log contains a log number, the date and time of the activity, the reason of activity (i.e., edit, renew, place on call, or discontinue an order), and the user entering the activity. The reason for activity comment allows the user to explain why the activity was necessary. Also, the system will display the field(s) that was affected, the original data contained in that field, and what it was changed to as a result of the activity.

The label log contains a log number, date/time the label is printed, action on the order, user, number of labels printed, track (possible entries are individual, scheduled, suspended, order action labels, or other), and count (which indicates whether the label was counted for that particular day).

Before the Patient Information screen displays, if the patient selected has no allergy assessment on file, the following prompt displays to the pharmacist/user:

"NO ALLERGY ASSESSMENT exists for this patient! Would you like to enter one now?"

- If the pharmacist/user enters 'YES,' he/she is prompted to enter the allergy information.
- If the pharmacist/user enters 'NO,' a pharmacist intervention is created, with a type of 'NO ALLERGY ASSESSMENT.' The pharmacist/user is then prompted for Provider and Recommendation information.

**Note:** If the selected patient is Sensitive, Discharged, both Sensitive and Discharged, or Deceased, there are variations in the process and in the prompts that display to the pharmacist/user.

#### Example: Pharmacist Answers 'Yes' and Enters Allergy Information

```
Select PATIENT: PSJPATIENT1, ONE
NO ALLERGY ASSESSMENT exists for this patient!
Would you like to enter one now? No// YES (Yes)
Does this patient have any known allergies or adverse reactions? : Yes
        This patient has no allergy/adverse reaction data.
Enter Causative Agent: LATEX
Checking existing PATIENT ALLERGIES (#120.8) file for matches...
Now checking GMR ALLERGIES (#120.82) file for matches...
```

```
Now checking the National Drug File - Generic Names (#50.6)
Now checking the National Drug File - Trade Names (#50.67)
Now checking the INGREDIENTS (#50.416) file for matches...
         ...OK? Yes// Y (Yes)
  LATEX OK? Yes// (Yes)
```

Example: Pharmacist Answers 'No' and Intervention is Created

Select PATIENT: PSJPATIENT1, ONE

NO ALLERGY ASSESSMENT exists for this patient!

Would you like to enter one now? No// N (No)

Now creating Pharmacy Intervention

**PROVIDER:** 

Select one of the following:

1 UNABLE TO ASSESS 2 OTHER

RECOMMENDATION: ^

See 'Pharmacy Intervention Menu' if you want to delete this intervention or for more options.

Press Return to continue...

#### **Example: Profile Report**

Select IV Menu Option: Profile (IV)

Select PATIENT: **PSJPATIENT1, ONE** 000-00-0001 08/18/20 1 EAST

Patient Information	Mar 20, 2001@16:50:50	Page:	1 of 1
PSJPATIENT1, ONE	Ward: 1 EAST		
PID: 000-00-0001	Room-Bed: B-12 Ht(cm):	(	)
DOB: 08/18/20 (80)	Wt(kg):	(	)
Sex: MALE	Admitted:	05/03/00	
Dx: TESTING	Last transferred:	******	

Allergies/Reactions: No Allergy Assessment Remote: Adverse Reactions: Inpatient Narrative: Outpatient Narrative:

Enter ?? for more actions DA Detailed Allergy/ADR List Select Action: View Data Select Action: View Profile// <Enter> View Profile

NO New Order Entry IN Intervention Menu

SHORT, LONG, or NO Profile? SHORT// <Enter> SHORT

-----report continues-----

(This page included for two-sided copying.)

#### Example: Profile Report (continued)

IV Profile	Mar 20, 2001@16:51	:28 Page: 1	l of 1
	11 1 1 1 1 1		
PID: 000-00-0001 DOB: 08/18/20 (80)	Room-Bed: B-12	Ht(cm): (	)
DOB: 08/18/20 (80)		Wt(kg): (	)
Sex: MALE	I act tra	Admitted: 05/03/00 ansferred: *******	
Dx: TESTING CrCL: <not found=""></not>		BSA (m2):	
erel. det round,			
# Additive	Last fill	Type Start Stop	Stat
1 MVI 100 ML in 0.9% SODIUM CHLORIDE 1	MAR 19 14:57 LOOO ML Q8H	#2 P 03/19 03/2	20 A
2 FLUOROURACIL INJ,SOLN	** N/P **	#0 **** ****	** P
Give: 100MG/2ML PO QDA: 3 TIMOLOL SOLN,OPH	ILY ** N/P **	#0 P **** ***	** P
Give: IV Q12H			
Enter ?? for more		at Ouden	
PI Patient Information PU Patient Record Update	SO Sele		
Select Action: Quit// 1	110 (11ew	order Entry)	
ACTIVE IV		:56 Page: 1	l of 2
PSJPATIENT1, ONE	Ward: 1 EAST		<b>`</b>
PID: 000-00-0001 DOB: 08/18/20 (80)	Room-Bed: B-12	$Ht(Cm): \qquad ($	)
DOD: 00/10/20 (00)		wc(xg): (	/
*(1) Additives:	Order number: 64	Type: PIGGYBACH	ζ
MVI 10 ML			
(2) Solutions:	1000		
0.9% SODIUM CHLORIDE Duration:		4) Start: 03/19/01	11.30
(3) Infusion Rate: INFUSE		i) Start: 03/19/01	11:30
*(5) Med Boute · TVPB		6) Stop: 03/20/01	24:00
*(7) Schedule: QID		Last Fill: 03/19/01	
(8) Admin Times: 09-13-1	L7-21	Quantity: 2	
*(9) Provider: PSJPROV		Cum. Doses: 9	
*(10)Orderable Item: MULTIV: Instructions:	LTAMINS INJ		
(11) Other Print: TESTING	G		
+ Select either "AL		or both	
AL View Activity Log LI Select Item(s): Next Screen,		Log	
Server reem(s). Next Serveri,	, VIEW ACCIVILY	709	
ACTIVITY LOG:			
# DATE TIME REAS		USER	
1 MAR 20,2001 16:42:56 EDI: Comment:	 C	PSJPHARMACIST,ONE	
Field: 'OTHER PRIN	NT INFO'		
Field: 'OTHER PRIN Changed from: '' To: 'TESTING'	NT INFO'		
Changed from: ''	NT INFO'		

# 4.2.7. Inpatient Profile [PSJ PR]

The *Inpatient Profile* option allows the user to view the Unit Dose and IV orders of a patient simultaneously. The user can conduct the Inpatient Profile search by ward group, ward, or patient. If the selection to sort is by ward, the administration teams may be specified. The default for the administration team is ALL and multiple teams may be entered. If selecting by ward or ward group, the profile may be sorted by patient name or room-bed. To print Outpatients, the user should select the ward group ^OTHER or print by Patient.

When the user accesses this option from the Unit Dose Medications module for the first time within a session, a prompt is displayed to select the IV room. When only one active IV room exists, it will be selected automatically. The user is then given the label and report devices defined for the IV room chosen. If no devices have been defined, the user will be given the opportunity to choose them. If this option is exited and then re-entered within the same session, the current label and report devices are shown.

In the following description, viewing a profile by patient is discussed; however, ward and ward group are handled similarly. The orders on the profile are sorted first by status (ACTIVE, NON-VERIFIED, NON-VERIFIED COMPLEX, PENDING RENEWALS, PENDING COMPLEX, PENDING, RECENTLY DISCONTINUED/EXPIRED) then alphabetically by SCHEDULE TYPE.

The HOURS OF RECENTLY DC/EXPIRED field (#7) has been created in the INPATIENT WARD PARAMETERS file (#59.6). The Inpatient Medications profiles will display the recently discontinued/expired orders that fall within the number of hours specified in this field. The value defined in this field will take precedence over the Inpatient System parameter. The inpatient ward parameter allows for a minimum value of one (1) hour and a maximum value of one hundred twenty (120) hours. The Inpatient Ward Parameters Edit [PSJ IWP EDIT] option allows the user to edit this new ward parameter. If this parameter is not set the software will use the value in the HOURS OF RECENTLY DC/EXPIRED field (#26.8) in the PHARMACY SYSTEM file (#59.7). If neither parameter is set the software will default to twenty-four (24) hours.

The HOURS OF RECENTLY DC/EXPIRED field (#26.8) has been created in the PHARMACY SYSTEM file (#59.7). The Inpatient Medications profiles will display the recently discontinued/expired orders that fall within the number of hours specified in this field. This parameter allows for a minimum value of one (1) hour and a maximum value of one hundred twenty (120) hours. The Systems Parameters Edit [PSJ SYS EDIT] option includes the ability for a user to edit this inpatient site parameter. If neither parameter is set the software will default to twenty-four (24) hours.

On the medication profile in the status column, the codes and the action they represent are as follows:

Order Status: The current status of the order. These statuses include:

А	Active
Ν	Non-Verified
0	On Call (IV orders only)
Ι	Incomplete
HP	Placed on hold by provider through CPRS
Н	Placed on hold via backdoor Pharmacy
E	Expired
DP	Discontinued by provider through CPRS
DE	Discontinued due to edit via backdoor Pharmacy (Unit Dose orders only)
D	Discontinued via backdoor Pharmacy (IV & UD); discontinued due to edit via
	backdoor Pharmacy (IV)

The Status column will also display some additional discontinue type actions performed on the order. The codes and the action they represent are as follows:

- DF Discontinued due to edit by a provider through CPRS
- DD Auto discontinued due to death
- DA Auto discontinued due to patient movements

PID: DOB: Sex: Dx:	666-00-2921 08/09/54 (56) MALE RESPIRATORY DISTRESS <not found=""></not>		Last tr	ans BS	Wt(ko mitted: ferred: A (m2):	*****	(		) )	
	AMIODARONE TAB	A C T			10/19		- <b></b> -		_	
2	CIMETIDINE TAB Give: 300MG PO QHS			С	10/19	11/18 F	٤			
	N	ON-VE	RTFT	ΕD					_	
3	LOVASTATIN TAB Give: 20MG PO QPM	0			10/19		J NF			
	N O N -	VERIF	IEDC	0	MPLE	Х			_	
4	HALOPERIDOL TAB Give: 10MG PO BID				10/19					
	HALOPERIDOL TAB Give: 15MG PO QHS				10/19					
	P E 1	NDING	RENE						_	
5	CIMETIDINE TAB Give: 300MG PO QHS				* * * * *	_	2 1	.0/19		
	P I	ENDING	СОМ	ΡL	ЕХ				-	
6	PREDNISONE TAB Give: 20MG PO QAM			?	* * * * *	**** E	þ			
	PREDNISONE TAB Give: 10MG PO QOD			?	* * * * *	**** E	2			
	PREDNISONE TAB Give: 5MG PO QD			?	* * * * *	**** E	2			
		PEN	DING						_	
7	ACETAMINOPHEN TAB Give: 650MG PO 04H 1				* * * * *	**** E	2			
	RECENTLY DIS		EXPIRED	(T.A	ST 120 F	HOURS) -			_	
	ASPIRIN TAB,EC				10/19					
	Give: 325MG PO QHS									
9 ->	NAPROXEN TAB Give: 250MG PO BID			С	10/19	10/19 E	)			

After the user selects the patient for whom a profile view is needed, the length of profile is chosen. The user can choose to view a long or short profile or, if the user decides not to view a profile for the chosen patient, "**NO Profile**" can be selected. When "**NO Profile**" is chosen, the system will return to the "Select PATIENT:" prompt and the user may choose a new patient.

Once the length of profile is chosen, the user can print the patient profile (by accepting the default or typing **P** at the "SHOW PROFILE only, EXPANDED VIEWS only, or BOTH: Profile//" prompt), an expanded view of the patient profile (by typing **E**), or both (by typing **B**). The expanded view lists the details of each order for the patient. The activity logs of the orders can also be printed when the expanded view or both, the expanded view and profile, are chosen.

The advantage of this option is that by viewing the combined Unit Dose/IV profile of a patient, the user can quickly determine if any corrections or modifications need to be made for existing or future orders based on Unit Dose or IV medications already being received by the patient. Sometimes the pharmacist must revise a prospective order for a patient based on the Unit Dose or IV medications already prescribed for the patient.



**Note**: For Unit Dose orders, the long activity log shows all activities of an order, while the short activity log excludes the field changes, and shows only the major activities. For IV orders, the short and long activity logs give the user the same results.

#### **Example: Inpatient Profile**

Select IV Menu Option: IPF Inpatient Profile Select by WARD GROUP (G), WARD (W), or PATIENT (P): Patient <Enter> Select PATIENT: **PSJPATIENT11,ONE** 000-55-34211 08/18/20 1 EAST Select another PATIENT: <Enter> SHORT, LONG, or NO Profile? SHORT// <Enter> SHORT Show PROFILE only, EXPANDED VIEWS only, or BOTH: PROFILE// EXPANDED VIEWS Show SHORT, LONG, or NO activity log? NO// LONG Select PRINT DEVICE: **<Enter>** NT/Cache virtual TELNET terminal Inpatient Order Entry Jun 12, 2006@23:12:54 Page: 1 of 1 PSJPATIENT11, ONE Ward: 2ASM PID: 000-55-3421 Room-Bed: 102-1 Ht(cm): () DOB: 12/02/23 (82) Wt(kg): 100.00 (06/24/03) Admitted: 12/11/01 Sex: MALE Sex: MALE Admitted: 12/11/01 Dx: Breathing Difficulty. Last transferred: 12/11/01 CrCL: <Not Found> BSA (m2): - - - - - - A C T I V E -- - - - - -1 CEFAZOLIN 1 GM С 06/12 06/22 Н in 5% DEXTROSE 50 ML Q8H CIMETIDINE TAB 2 C 06/12 07/12 A Give: 300MG PO BID 3 FUROSEMIDE TAB C 06/01 06/15 HP Give: 40MG PO QAM - - - - - - - - N O N - V E R I F I E D - - -4 CAPTOPRIL TAB C 06/14 06/28 N Give: 25MG PO BID ----PENDING RENEWALS------? \*\*\*\* \*\*\*\* P 06/14 5 HALOPERIDOL TAB Give: 5MG PO BID ---- PENDING -? \*\*\*\* \*\*\*\* P 6 HEPARIN/DEXTROSE INJ, SOLN Give: IV 7 LACTULOSE SYRUP ? \*\*\*\* \*\*\*\* PNF Give: 10GM/15ML PO BID PRN - - - - - - - - RECENTLY DISCONTINUED/EXPIRED (LAST 24 HOURS) - - - - - - - - - -8 FOLIC ACID TAB C 06/14 06/16 D Give: 1MG PO QAM 9 GENTAMICIN 80 MG C 06/12 06/12 D in 5% DEXTROSE 100 ML Q8H 10 ISONIAZID TAB C 04/03 04/17 DF Give: 300MG PO QD 11 POTASSIUM CHLORIDE 10MEQ C 06/12 06/12 DA in 5% DEXTROSE 1000 ML Q8H 12 POTASSIUM CHLORIDE 40 MEQ C 06/12 06/12 DD in 5% DEXTROSE 250 ML 120 ml/hr 13 PROPRANOLOL TAB C 06/15 06/20 DP Give: 40MG PO Q6H 14 THIAMINE TAB C 04/03 04/17 E Give: 100MG PO BID Enter ?? for more actions PI Patient Information SO Select Order NO New Order Entry PU Patient Record Update

# 4.3. Order Checks

Order checks (allergy/adverse drug reactions, drug-drug interactions, duplicate therapy, dangerous medications for patient over 64 years of age, glucophage lab results, and aminoglycosides ordered) are performed when a new medication order is placed through Inpatient Medications or when various actions are taken on medication orders through the Inpatient Medications application. This functionality will ensure the user is alerted to possible adverse drug reactions and will reduce the possibility of a medication error.



**Note**: The check for remote data availability is performed when entering a patient's chart, rather than on each order.

The following actions will initiate an order check:

- Action taken through Inpatient Medications to enter a medication order will initiate order checks (allergy, drug-drug interaction, and duplicate therapy) against existing medication orders.
- Action taken through Inpatient Medications to finish a medication order placed through CPRS will initiate order checks (allergy, drug-drug interaction, and duplicate therapy) against existing medication orders.
- Action taken through IV Menu to finish a medication order placed through CPRS will initiate order checks (allergy, drug-drug interaction, and duplicate therapy) against existing medication orders.
- Action taken through Inpatient Medications to renew a medication order will initiate order checks (allergy, drug-drug interaction, and duplicate therapy) against existing medication orders.
- Action taken through IV Menu to renew a medication order will initiate order checks (allergy, drug-drug interaction, and duplicate therapy) against existing medication orders.
- Action taken through IV Menu to copy a medication order, thereby creating a new order.

The following are the different items used for the order checks:

- Checks each Dispense Drug within the Unit Dose order for allergy/adverse drug reactions.
- Checks each Dispense Drug within the Unit Dose order against existing orders for drugdrug interaction,, and duplicate therapy.
- Checks each additive within an IV order for drug-drug interaction, and duplicate therapy against solutions or other additives within the order.
- Checks each IV order solution for allergy/adverse reactions.
- Checks each IV order solution for drug-drug interaction against other solutions or additives within the order if they are defined as a PreMix.
- Checks each IV order additive for allergy/adverse reaction.
- Checks each IV order additive for drug-drug interaction, and duplicate therapy against existing orders for the patient.
- Checks each IV order solution for drug-drug interaction against existing orders for the patient.

Override capabilities are provided based on the severity of the order check, if appropriate.

Order Checks will be displayed/processed in the following order:

- System Errors
- Allergy/ADR (local & remote)
- CPRS checks generated backdoor (3 new checks)
- Drug Level Errors
- Inpatient Critical Drug Interaction
- Local & Remote Outpatient Critical Drug Interactions
- Inpatient Significant Drug Interactions
- Local & Remote Outpatient Significant Drug Interactions
- Order Level Error Messages Drug Interactions
- Duplicate Therapy –Inpatient, Local & Remote Outpatient
- Order Level Error Messages Duplicate Therapy

These checks will be performed at the Dispense Drug level. Order checks for IV orders will use Dispense Drugs linked to each additive/solution in the IV order. All pending, non-verified, active and renewed Inpatient orders, active Outpatient orders and active Non-Veterans Affairs (VA) Meds documented in CPRS will be included in the check. In addition, with the release of OR\*3\*238, order checks will be available using data from the Health Data Repository Historical (HDR-Hx) and the Health Data Repository Interim Messaging Solution (HDR-IMS). This will contain both Outpatient orders from other VAMCs as well as from Department of Defense (DoD) facilities, if available. Any remote Outpatient order that has been expired for 30 days or less will be included in the list of medications to be checked.

There is a slight difference in the display of local Outpatient orders compared with remote Outpatient orders. Below are examples of the two displays:

#### **Example: Local Outpatient Order Display**

```
Duplicate Drug in Local Rx:

Rx #: 2608

Drug: ASPIRIN 81MG EC TAB

SIG: TAKE ONE TABLET BY MOUTH EVERY MORNING

QTY: 30 Refills remaining: 11

Provider: PSOPROVIDER,TEN Issued: 03/24/08

Status: Active Last filled on: 03/24/08

Processing Status: Released locally on 3/24/08(08:55:32 (Window)

Days Supply: 30
```

#### **Example: Remote Outpatient Order Display**

Duplicate Drug in Remote Rx:

LOCATION NAME: <NAME OF FACILITY> Rx #: 2608 Drug: ASPIRIN 81MG EC TAB SIG: TAKE ONE TABLET BY MOUTH EVERY MORNING QTY: 30 Refills remaining: 11 Provider: PSOPROVIDER,TEN Status: Active Last filled on: 03/24/08 Days Supply: 30

In the Remote Outpatient Order Display example above, notice the name of the remote location has been added. In addition, the number of refills is not available.

If the order is entered by the Orderable Item only, these checks will be performed at the time the Dispense Drug(s) is specified. The checks performed include:

• **Duplicate Therapy** - If the patient is already receiving orders containing a Dispense Drug in the same class as one of the Dispense Drugs in the new order, the orders containing the drug in that class are displayed. Inpatient duplicate orders of this kind are displayed in a numbered list. The user is first asked whether or not to continue the current order. If the user selects to continue the order then the user is prompted with which, if any, numbered Inpatient duplicate orders to discontinue. The user may enter a range of numbers from the numbered list of duplicate orders or bypass the prompt by selecting **<Enter>** and continue with the order. Entry of orders with duplicate drugs of the same class will be allowed.

```
Example: Remote Outpatient Order Display

        Description
        Mar 17, 2011@10:40
        Page:
        1 of
        1

        BCMA, EIGHTEEN-PATIENT
        Ward:
        7A GEN
        A

        PID:
        666-33-0018
        Room-Bed:
        Ht (cm):
        175.26 (12/15/08)

        DOB:
        04/07/35 (75)
        Wt (kg):
        100.00 (12/15/08)

        Sex:
        FEMALE
        Admitted:
        01/31/02

        Dx:
        UPSET
        Last transferred:
        06/04/10

                                             Admitted: 01/31/02
Last transferred: 06/04/10
     Dx: UPSET
Allergies - Verified: AMPICILLIN, PENICILLIN, STRAWBERRIES
           Non-Verified:
    Adverse Reactions:
 Inpatient Narrative:
Outpatient Narrative:
-----Enter ?? for more actions-----
PU Patient Record Update NO New Order Entry
DA Detailed Allergy/ADR List IN Intervention Menu
VP View Profile
Select Action: View Profile// View Profile
SHORT, LONG, or NO Profile? SHORT// SHORT

        Inpatient Order Entry
        Mar 17, 2011@10:40:12
        Page:
        1 of
        2

        BCMA,EIGHTEEN-PATIENT
        Ward:
        7A GEN
        A

        PID:
        666-33-0018
        Room-Bed:
        Ht (cm):
        175.26
        (12/15/08)

        DOB:
        04/07/35
        (75)
        Wt (kg):
        100.00
        (12/15/08)

        Sex:
        FEMALE
        Admitted:
        01/31/02

                                             Last transferred: 06/04/10
     Dx: UPSET
   CrCL: <Not Found>
                                                                          BSA (m2): 2.15
                                                                                                        _____
    1 INDINAVIR CAP, ORAL
                                                                        C 03/16 03/17 A
              Give: 400MG PO QDAY
    2 SIMVASTATIN TAB
                                                                         C 03/16 03/18 A
            Give: 40MG PO QPM
             ---- NON-VERIFIED COMPLEX------
    3 LITHIUM TAB, SA
                                                                          C 10/13 10/15 N
             LITHIUM TAB,SA
Give: 450MG PO QID
           LITHIUM TAB, SA
                                                                           C 10/13 10/15 N
              Give: 10000MG PO Q4H
    4 RILUZOLE TAB
                                                                         C 10/13 10/15 N
            Give: 50MG PO BID
+-----Enter ?? for more actions-----
PI Patient Information SO Select Order
PU Patient Record Update NO New Order Entry
Select Action: Next Screen// NO New Order
Eligibility: SERVICE CONNECTED 50% to 100% SC%: 60
RX PATIENT STATUS: SC//
DRUG: STMV
```

Lookup: GENERIC NAME 1SIMVASTATIN 10MG TABCV3502SIMVASTATIN 20MG TABCV350 CV350 3 SIMVASTATIN 40MG TAB 4 SIMVASTATIN 5MG TAB CV350 CHOOSE 1-5: 1 SIMVASTATIN 10MG TAB CV350 CV350 Now doing allergy checks. Please wait... Now Processing Enhanced Order Checks! Please wait... Order Checks could not be done for Drug: BACLOFEN 10MG TAB, please complete a manual check for Drug Interactions, Duplicate Therapy and appropriate Dosing. Enhanced Order Checks cannot be performed for Local Drug: REBETRON 1000/PEN PKT (1258-02) Reason: Drug not matched to NDF Press return to continue: Enhanced Order Checks cannot be performed for Local Drug: TERFENADINE 60MG TAB Reason: Drug not matched to NDF Enhanced Order Checks cannot be performed for Local Drug: RON TEST Reason: Drug not matched to NDF Enhanced Order Checks cannot be performed for Local Drug: TERFENADINE 60MG TAB Reason: Drug not matched to NDF Press Return to Continue: \_\_\_\_\_ \*\*\*Critical\*\*\* Drug Interaction with Prospective Drug: SIMVASTATIN 10MG TAB and Local RX#: 504280 Drug: INDINAVIR SULFATE 400MG CAP (Active) SIG: TAKE ONE CAPSULE BY MOUTH EVERY DAY Processing Status: Not released locally (Window) Concurrent administration may result in elevated HMG levels, which may increase the risk of myopathy, including rhabdomyolysis. (1-16) Display Interaction Monograph? No// NO \_\_\_\_\_ \*\*\*Significant\*\*\* Drug Interaction with Prospective Drug: SIMVASTATIN 10MG TAB and Local RX#: 504196 Drug: AMIODARONE HCL (PACERONE) 200MG TAB (Active) SIG: TAKE THREE TABLETS BY MOUTH EVERY 3 HOURS Processing Status: Not released locally (Mail) Pending Order: AMIODARONE HCL (PACERONE) 200MG TAB SIG: TAKE THREE TABLETS BY MOUTH EVERY 3 HOURS Non-VA Med: AMIODARONE HCL (PACERONE) 200MG TAB Schedule: EVERY DAY Dosage: 400MG \*\*\* Refer to MONOGRAPH for SIGNIFICANT INTERACTION CLINICAL EFFECTS

```
NO
Display Interaction Monograph? No//
***Significant*** Drug Interaction with Prospective Drug:
                   SIMVASTATIN 10MG TAB and
        Local RX#: 504361
             Drug: WARFARIN (COUMADIN) NA 5MG TAB (Active)
              SIG: TAKE ONE TABLET BY MOUTH EVERY 2 HOURS
     Processing Status: Not released locally (Window)
     Pending Order: WARFARIN (COUMADIN) NA 5MG TAB
               SIG: TAKE ONE TABLET BY MOUTH EVERY 2 HOURS
  *** Refer to MONOGRAPH for SIGNIFICANT INTERACTION CLINICAL EFFECTS
Display Interaction Monograph? No// NO
***Significant*** Drug Interaction with Prospective Drug:
                   SIMVASTATIN 10MG TAB and
     Pending Order: RIFAMPIN 300MG CAP
              SIG: TAKE ONE CAPSULE BY MOUTH EVERY DAY
  *** Refer to MONOGRAPH for SIGNIFICANT INTERACTION CLINICAL EFFECTS
Display Interaction Monograph? No// NO
Do you want to Continue? Y// NO
RX DELETED
```

• **Drug-Drug Interactions** - Drug-drug interactions will be either critical or significant. If the Dispense Drug selected is identified as having an interaction with one of the drugs the patient is already receiving, the order the new drug interacts with will be displayed.

**Note**: For a Significant Interaction, the user who holds the PSJ RPHARM key is allowed to enter an intervention, but one is not required. For a Critical Interaction, the user who holds the PSJ RPHARM key <u>must</u> enter an intervention before continuing.

**Note**: If the user (who holds the PSJ RPHARM key), is prompted for an intervention and enters 9, which is OTHER, "OTHER FOR RECOMMENDATION" displays. This allows the user to enter unlimited free text as a response to the order check(s).

#### **Example: Drug-Drug Interaction Display**

Patient Information BCMA,EIGHTEEN-PATIENT	Mar 17, 2011@10:40 Ward: 7A GEN	Page: 1	of 1 A
PID: 666-33-0018	Room-Bed:	Ht(cm): 175.26	(12/15/08)
DOB: 04/07/35 (75)		Wt(kg): 100.00	(12/15/08)
Sex: FEMALE		lmitted: 01/31/02	
Dx: UPSET	Last trans	ferred: 06/04/10	
Allergies - Verified: AMPICI Non-Verified:	LLIN, PENICILLIN, STRAV	BERRIES	
Adverse Reactions:			
Inpatient Narrative:			
Outpatient Narrative:			
Enter ?? for more			
PU Patient Record Update	NO New Orde	er Entry	

Inpatient Medications V. 5.0 Pharmacist's User Manual

DA Detailed Allergy/ADR List IN Intervention Menu VP View Profile Select Action: View Profile// View Profile SHORT, LONG, or NO Profile? SHORT// SHORT 
 Inpatient Order Entry
 Mar 17, 2011@10:40:12
 Page:
 1 of
 2

 BCMA, EIGHTEEN-PATIENT
 Ward:
 7A GEN
 A

 PID:
 666-33-0018
 Room-Bed:
 Ht (cm):
 175.26 (12/15/08)

 DOB:
 04/07/25 (75)
 Tt (br):
 100.00 (12/15/08)
 DOB: 04/07/35 (75) Wt(kg): 100.00 (12/15/08) Admitted: 01/31/02 Sex: FEMALE CrCL: <Not Found> Last transferred: 06/04/10 BSA (m2): 2.15 -----\_\_\_\_\_ 1 INDINAVIR CAP, ORAL C 03/16 03/17 A Give: 400MG PO QDAY C 03/16 03/18 A 2 SIMVASTATIN TAB Give: 40MG PO QPM 3 LITHIUM TAB, SA C 10/13 10/15 N Give: 450MG PO OID C 10/13 10/15 N LITHIUM TAB,SA Give: 10000MG PO Q4H RILUZOLE TAB C 10/13 10/15 N 4 Give: 50MG PO BID +-----Enter ?? for more actions-----PI Patient Information SO Select Order PU Patient Record Update NO New Order Entry Select Action: Next Screen// NO New Order Eligibility: SERVICE CONNECTED 50% to 100% SC%: 60 RX PATIENT STATUS: SC// DRUG: WARFAR Lookup: GENERIC NAME 
 1
 WARFARIN (COUMADIN) 5MG INJ
 BL110

 2
 WARFARIN (COUMADIN) NA 1MG TAB
 BL110

 3
 WARFARIN (COUMADIN) NA 5MG TAB
 BL110
 4 WARFARIN (COUMADIN) NA 7.5MG TAB BREKSEN BL110 5 WARFARIN (COUMADIN) NA 10MG TAB BL110  $\ensuremath{\mathsf{Press}}$  <RETURN> to see more, '^' to exit this list, '^^' to exit all lists, OR CHOOSE 1-5: 1 WARFARIN (COUMADIN) 5MG INJ BL110 Now doing allergy checks. Please wait... Now Processing Enhanced Order Checks! Please wait... Order Checks could not be done for Drug: BACLOFEN 10MG TAB, please complete a manual check for Drug Interactions, Duplicate Therapy and appropriate Dosing. Press Return to Continue: \_\_\_\_\_ \*\*\*Critical\*\*\* Drug Interaction with Prospective Drug: WARFARIN (COUMADIN) 5MG INJ and Local RX#: 504196 Drug: AMIODARONE HCL (PACERONE) 200MG TAB (Active) SIG: TAKE THREE TABLETS BY MOUTH EVERY 3 HOURS Processing Status: Not released locally (Mail) Pending Order: AMIODARONE HCL (PACERONE) 200MG TAB SIG: TAKE THREE TABLETS BY MOUTH EVERY 3 HOURS Non-VA Med: AMIODARONE HCL (PACERONE) 200MG TAB Schedule: EVERY DAY Dosage: 400MG

The concurrent administration of amiodarone and an anticoagulant may result in an increase in the clinical effects of the anticoagulant and an increased risk of bleeding.(1-22) It may take several weeks of concurrent therapy before the full effects of this interaction are noted. The effect of amiodarone on anticoagulant levels may continue for several months after amiodarone is discontinued. Display Interaction Monograph? No// NO Press return to continue: ------\*\*\*Critical\*\*\* Drug Interaction with Prospective Drug: WARFARIN (COUMADIN) 5MG INJ and Local RX#: 504183 Drug: CIMETIDINE 300MG TAB (Active) SIG: TAKE TWO TABLETS BY MOUTH EVERY 3 HOURS Processing Status: Not released locally (Mail) Pending Order: CIMETIDINE 300MG TAB SIG: TAKE TWO TABLETS BY MOUTH EVERY 3 HOURS The pharmacologic effects of warfarin may be increased resulting in severe bleeding. Display Interaction Monograph? No// NO \_\_\_\_\_ \*\*\*Critical\*\*\* Drug Interaction with Prospective Drug: WARFARIN (COUMADIN) 5MG INJ and Pending Order: RIFAMPIN 300MG CAP SIG: TAKE ONE CAPSULE BY MOUTH EVERY DAY Concurrent or recent use of a rifamycin may result in decreased levels of and clinical effects from anticoagulants. If the rifamycin is withdrawn, levels and effects of the anticoagulant may increase, increasing the risk of hemorrhage. This effect may be dose-related and continue beyond discontinuation of the rifamycin. Display Interaction Monograph? No// NO \_\_\_\_\_ ------\*\*\*Significant\*\*\* Drug Interaction with Prospective Drug: WARFARIN (COUMADIN) 5MG INJ and Local RX#: 504280 Drug: INDINAVIR SULFATE 400MG CAP (Active) SIG: TAKE ONE CAPSULE BY MOUTH EVERY DAY Processing Status: Not released locally (Window) \*\*\* Refer to MONOGRAPH for SIGNIFICANT INTERACTION CLINICAL EFFECTS Display Interaction Monograph? No// NO \_\_\_\_\_ ------\*\*\*Significant\*\*\* Drug Interaction with Prospective Drug: WARFARIN (COUMADIN) 5MG INJ and Local RX#: 504426 Drug: SIMVASTATIN 40MG TAB (Suspended) SIG: TAKE 20 TABLETS BY MOUTH EVERY 4 HOURS AND TAKE 15 TABLETS TWICE A DAY BEFORE MEALS AND TAKE TEN TABLETS TWICE A DAY AND TAKE FIVE TABLETS EVERY 3 HOURS AND TAKE ONE SIXTY MG TABLET(S) Q5H AND TAKE ONE FORTY MG

```
TABLET(S) EVERY EVENING PAT INSTRUCTIONS
    Processing Status: Not released locally (Mail)
  *** Refer to MONOGRAPH for SIGNIFICANT INTERACTION CLINICAL EFFECTS
Display Professional Interaction Monograph(s)? NO//
Do you want to Continue with METRONIDAZOLE 500MG IN 100ML? NO// YES
Now creating Pharmacy Intervention
For METRONIDAZOLE 500MG IN 100ML
PROVIDER: PROV INPATIENT-MEDS, PROVIDER
                                               PROV
RECOMMENDATION: 9 OTHER
OTHER FOR RECOMMENDATION:
 No existing text
 Edit? NO// YES
==[ WRAP ]==[ INSERT ]=====< OTHER FOR RECOMMENDATION >=====[ <PF1>H=Help ]====
Discussed with doctor, ok to administer.
     ______
```

**Note:** The "OTHER FOR RECOMMENDATION" text field is best used for the Pharmacist reason for overriding the order check(s). For critical drug-drug and allergy/ADR interactions, this information will display when the OCI 'Hidden Action' is used in Inpatient Medications. It will also be available for the nurse to view in the BCMA Display Order detail report.

## 4.3.1. Clinic Orders

Clinic orders are created via CPRS generally using the Meds Inpatient tab or the IV Fluids tab. Drug orders that have a clinic and an appointment date and time are considered clinic orders. The clinic must be defined with 'ADMINISTER INPATIENT MEDS?' prompt answered YES under the SETUP A CLINIC [SDBUILD] option in the Scheduling package. Defining the clinic in this manner ensures that an appointment date and time are defined. Orders placed via backdoor inpatient medications are not considered clinic orders.

MOCHA v1.0 Enhancements 1 adds drug interaction and therapeutic duplication order checks for clinic orders to Outpatient Pharmacy. Previously Inpatient Medications package performed order checks on active, pending and non-verified clinic orders. With the MOCHA v1.0 Enhancements 1, Inpatient medications will perform enhanced order checks for recently discontinued and expired inpatient medications clinic orders.

For both packages, the system will display clinic orders in a standard format to differentiate them from Inpatient Medications and Outpatient Pharmacy order checks.

Discontinued/expired orders must have a stop date within the last 90 days to be evaluated during enhanced order checks. For pending clinic orders, a variety of start and stop dates are available based on the information that the provider enters during initial order entry. The following are the scenarios that drive which dates will be displayed for the clinic order:

• If there are start/stop dates defined, they are displayed.

- If there are no stop/start dates defined, the 'requested start/stop dates' will be displayed with the word "Requested" prior to the start/stop date header.
- If there are no requested start/stop dates defined, the order date will be displayed and the start/stop date headers will be displayed with "\*\*\*\*\*\*\*" for the date.
- If there is either a requested start date or a requested stop date, the available date will be displayed and "\*\*\*\*\*\*\*" will be displayed for the undefined date.

#### Unit Dose Clinic Order Check example:

```
Now Processing Enhanced Order Checks! Please wait...
This patient is receiving the following order(s) that have a CRITICAL Drug
Interaction with CIMETIDINE 300 MG:
Clinic Order: PHENYTOIN 100MG CAP (DISCONTINUED)
Schedule: Q8H
Dosage: 100MG
Start Date: FEB 27, 2012@13:00
Stop Date: FEB 28, 2012@15:22:27
Concurrent use of cimetidine or ranitidine may result in elevated levels
of and toxicity from the hydantoin.Neutropenia and thrombocytopenia have
been reported with concurrent cimetidine and phenytoin.
```

#### **IV Clinic Order Check example:**

```
This patient is receiving the following order(s) that have a CRITICAL Drug
Interaction with WARFARIN 2MG TAB:
Clinic Order: POTASSIUM CHLORIDE 20 MEQ (ACTIVE)
Other Additive(s): MAGNESIUM SULFATE 1 GM (1), CALCIUM GLUCONATE 1 GM (2),
HEPARIN 1000 UNITS, CIMETIDINE 300 MG
Solution(s): DEXTROSE 20% 500 ML 125 ml/hr
AMINO ACID SOLUTION 8.5% 500 ML 125 ml/hr
Start Date: APR 05, 2012@15:00
Stop Date: APR 27, 2012@24:00
The pharmacologic effects of warfarin may be increased resulting in severe
bleeding.
```

Therapeutic Duplication - IV and Unit Dose clinic order therapeutic duplications display in the same format as drug interactions.

#### Unit Dose Clinic Order Check example:

```
This patient is already receiving the following INPATIENT and/or OUTPATIENT
order(s) for a drug in the same therapeutic class(es):
Drug(s) Ordered:
POTASSIUM CHLORIDE 30 MEQ
Clinic Order: POTASSIUM CHLORIDE 10MEQ TAB (PENDING)
Schedule: BID
Dosage: 20MEQ
Requested Start Date: NOV 20, 2012@17:00
Stop Date: *******
```

Class(es) Involved in Therapeutic Duplication(s): Potassium

#### IV Order Check example:

```
This patient is already receiving the following INPATIENT and/or OUTPATIENT order(s) for a drug in the same therapeutic class(es):
```

Drug(s) Ordered: CEFAZOLIN 1 GM

```
Clinic Order: CEFAZOLIN 2 GM (PENDING)
Solution(s): 5% DEXTROSE 50 ML
Order Date: NOV 20, 2012@11:01
Start Date: *******
Stop Date: *******
Clinic Order: CEFAZOLIN SOD 1GM INJ (EXPIRED)
Solution(s): 5% DEXTROSE 50 ML
Start Date: OCT 24, 2012@16:44
Stop Date: OCT 25, 2012@24:00
Class(es) Involved in Therapeutic Duplication(s): Beta-Lactams,
Cephalosporins, Cephalosporins - 1st Generation
```

• **Drug-Allergy Interactions** – If the Dispense Drug selected is identified as having an interaction with one of the patient's allergies, the allergy the drug interacts with will be displayed. Pharmacist Interventions for Drug-Allergy/ADR Interactions are optional.

**Note**: If the user (who holds the PSJ RPHARM key), is prompted for an intervention and enters 9, which is OTHER, "OTHER FOR RECOMMENDATION" displays. This allows the user to enter unlimited free text as a response to the order check(s).

#### Example: Remote Allergy/ADR - New Order Entry Backdoor - Both Ingredient and Drug Class Defined

```
Select Action: View Profile// NO New Order Entry
Select DRUG: DILTIAZEM
 Lookup: GENERIC NAME
                                                CV200
CV200
        DILTIAZEM (INWOOD) 120MG SA CAP
     1
     2 DILTIAZEM (INWOOD) 120MG SA CAP
    3 DILTIAZEM (INWOOD) 240MG SA CAP
                                                   CV200
    4 DILTIAZEM (INWOOD) 300MG SA CAP CV200
5 DILTIAZEM (INWOOD) 360MG SA CAP CV200
5 DILTIAZEM (INWOOD) 360MG SA CAP CV200
Press <RETURN> to see more, '^' to exit this list, '^^' to exit all lists, OR
                                                     CV200
CHOOSE 1-5: 1 DILTIAZEM (INWOOD) 120MG SA CAP
A Drug-Allergy Reaction exists for this medication and/or class!
   Prospective Drug: DILTIAZEM 120MG SA CAP
    Causative Agent: DILTIAZEM
Historical/Observed: OBSERVED
            Severity: MODERATE
         Ingredients: DILTIAZEM (LOCAL),
      Signs/Symptoms: ITCHING, WATERING EYES, ANOREXIA, NAUSEA, VOMITING,
                    ANXIETY, DROWSINESS, DRY MOUTH, DRY NOSE, RASH,
          Drug Class: CV200 CALCIUM CHANNEL BLOCKERS (LOCAL),
  Provider Override Reason: N/A - Order Entered Through VistA
```

Do you want to Intervene NO// YES		
Now creating Pharmacy Intervention For DILTIAZEM (INWOOD) 120MG SA CAP		
PROVIDER: PSJPROVIDER,ONE RECOMMENDATION: 9 OTHER OTHER FOR RECOMMENDATION: No existing text Edit? NO// YES	OP	PROVIDER
==[ WRAP ]==[ INSERT ]=====< OTHER FOR RECOMMENDATION >=====[ <pf1>H=Help ]==== Discussed with doctor and okay to administer.</pf1>		

**Note:** The "OTHER FOR RECOMMENDATION" text field is best used for the Pharmacist reason for overriding the order check(s). For critical drug-drug and allergy/ADR interactions, this information will display when the OCI 'Hidden Action' is used in Inpatient Medications. It will also be available for the nurse to view in the BCMA Display Order detail report.

### • CPRS Order Check: Aminoglycoside Ordered

```
Aminoglycoside Ordered
Trigger: Ordering session completion.
Mechanism: For each medication order placed during this ordering session, the CPRS
Expert System requests the pharmacy package to determine if the medication belongs to
the VA Drug Class 'Aminoglycosides'. If so, the patient's most recent BUN results
are used to
calculate the creatinine clearance then OERR is notified and the warning message is
displayed.
[Note: The creatinine clearance value displayed in some order check messages is an
estimate based on adjusted body weight if patient height is > 60 inches. Approved by
the CPRS Clinical Workgroup 8/11/04, it is based on a modified Cockcroft-Gault
formula and was installed with patch OR*3*221.
For more information: http://www.ascp.com/public/pubs/tcp/1999/jan/cockcroft.shtml
CrCl (male) = (140 - age) \times (adj body weight* in kg)
(serum creatinine) x 72
       * If patient height is not greater than 60 inches, actual body weight is used.
CrCl (female) = 0.85 x CrCl (male)
To calculate adjusted body weight, the following equations are used:
Ideal body weight (IBW) = 50 kg x (for men) or 45 kg x (for women) + 2.3 x (height in
inches -60)
Adjusted body weight (Adj. BW) if the ratio of actual BW/IBW > 1.3 = (0.3 x (Actual
BW - IBW)) + IBW
Adjusted body weight if the ratio of actual BW/IBW is not > 1.3 = IBW or Actual BW
(whichever is less)]
Message: Aminoglycoside - est. CrCl: <value calculated from most recent serum
creatinine>. (CREAT: <result> BUN: <result>).
Danger Lvl: This order check is exported with a High clinical danger level.
```

### • CPRS Order Check: Dangerous Meds for Patients >64

```
DANGEROUS MEDS FOR PT > 64 - Yes
This is based on the BEERS list. This order check only checks for three drugs:
Amitriptyline, Chlorpropamide and Dipyridamole. The workgroup felt that the list of
drugs should be expanded. A request can be sent to CPRS for this.
```

Trigger: Acceptance of pharmacy orderable items amitriptyline, chlorpropamide or dipyridamole. Mechanism: The CPRS Expert System determines if the patient is greater than 64 years old. It then checks the orderable item of the medication ordered to determine if it is mapped as a local term to the national term DANGEROUS MEDS FOR PTS > 64. Message: If the orderable item text contains AMITRIPTYLINE this message is displayed: Patient is <age>. Amitriptyline can cause cognitive impairment and loss of balance in older patients. Consider other antidepressant medications on formulary. If the orderable item text contains CHLORPROPAMIDE this message is displayed: Patient is <age>. Older patients may experience hypoglycemia with Chlorpropamide due do its long duration and variable renal secretion. They may also be at increased risk for Chlorpropamide-induced SIADH. If the orderable item text contains DIPYRIDAMOLE this message is displayed: Patient is <age>. Older patients can experience adverse reactions at high doses of Dipyridamole (e.g., headache, dizziness, syncope, GI intolerance.) There is also

questionable efficacy at lower doses. Danger Lvl: This order check is exported with a High clinical danger level.

### • CPRS Order Check: Glucophage Lab Results

Glucophage-Lab Results Interactions Trigger: Selection of a Pharmacy orderable item. Mechanism: The CPRS Expert System checks the pharmacy orderable item's local text (from the Dispense Drug file [#50]) to determine if it contains "glucophage" or "metformin". The expert system next searches for a serum creatinine result within the past x number of days as determined by parameter ORK GLUCOPHAGE CREATININE. If the patient's creatinine result was greater than 1.5 or does not exist, OE/RR is notified and the warning message is displayed. Message: Metformin - no serum creatinine within past <x> days. else: Metformin - Creatinine results: <creatinine greater than 1.5 w/in past <x> days> Danger Lvl: This order check is exported with a High clinical danger level.

### 4.3.2. Inpatient Duplicate Therapy

Inpatient orders are checked for therapeutic duplication with drugs within the same class. If orders have the same drug (meaning the same class), they will be included in the list. The header for Inpatient Duplicate Therapy will be like: This patient is already receiving the following:

INPATIENT and/or OUTPATIENT order(s) for a drug in the same therapeutic class(es) as SIMVASTATIN 40MG TAB:

The user will have the opportunity to discontinue duplicate order(s) after the banner..

#### **Example: Duplicate Therapy Banner**

This patient is already receiving the following INPATIENT and/or OUTPATIENT
order(s) for a drug in the same therapeutic class(es) as SIMVASTATIN 40MG
TAE:
GEMFIBROZIL TAB,ORAL C 02/08 05/19 A
Give: 600MG PO BID
GEMFIBROZIL TAB,ORAL C 02/08 05/19 A
Give: 600MG PO BID
Local Rx #504563 (ACTIVE) for FLUVASTATIN NA 20MG CAP
SIG: TAKE ONE CAPSULE BY MOUTH TWICE A DAY
Processing Status: Not released locally (Window)
Class(es) Involved in Therapeutic Duplication(s): HMGCo-A Reductase
Inhibitors, Antihyperlipidemics

Do you wish to continue with the current order? YES//

#### **Example: Duplicate Order Entry Screen**

un 27, 2006@10... Ward: 7B Jun 27, 2006@16:08:46 Page: Unit Dose Order Entry 1 of 1 PSJPATIENT, ONE А PID: 666-666-1234 Ht(cm): Room-Bed: ( DOB: --/--/70 (35) Wt(kg): ( Admitted: 03/08/06 Sex: MALE Dx: SICK Last transferred: \*\*\*\*\*\*\* CrCL: <Not Found> BSA (m2): \_\_\_\_\_ Select DRUG: WARF Lookup: GENERIC NAME 1 WARFARIN (COUMADIN) 5MG INJ BL110 WARFARIN (COUMADIN) NA 1MG TAB BL110 2 WARFARIN (COUMADIN) NA 5MG TAB BL110 3 BL110 WARFARIN (COUMADIN) NA 10MG TAB 4 WARFARIN (COUMADIN) NA 2.5MG TAB 5 BL110 Press <RETURN> to see more, '^' to exit this list, '^^' to exit all lists, OR BL110 CHOOSE 1-5: 2 WARFARIN (COUMADIN) NA 1MG TAB Now Processing Enhanced Order Checks! Please wait.. \_\_\_\_\_ \_\_\_\_\_ This patient is already receiving the following INPATIENT and/or OUTPATIENT order(s) for a drug in the same therapeutic class(es) as WARFARIN (COUMADIN) NA 1MG TAB: ? \*\*\*\* \*\*\*\* P DIPYRIDAMOLE TAB Give: 50MG PO TID ? \*\*\*\* \*\*\*\* P WARFARIN TAB Give: 15.3MG PO QPM Class(es) Involved in Therapeutic Duplication(s): Oral Anticoagulants, Antiplatelet and Antithrombotic Drugs \_\_\_\_\_

\_\_\_\_\_

Do you wish to continue with the current order? YES//

### 4.3.3. Discontinuing Duplicate Inpatient Orders

When duplicate Inpatient orders are found, the user will be asked if they want to discontinue any of the orders:

**Example: Discontinued Order** 

```
This patient is already receiving the following INPATIENT and/or OUTPATIENT
order(s) for a drug in the same therapeutic class(es) as WARFARIN (COUMADIN)
NA 1MG TAB:
DIPYRIDAMOLE TAB ? ***** P
Give: 50MG PO TID
WARFARIN TAB ? ***** P
Give: 15.3MG PO QPM
```

```
Class(es) Involved in Therapeutic Duplication(s): Oral Anticoagulants,
  Antiplatelet and Antithrombotic Drugs
                                                               _____
Do you wish to continue with the current order? YES//
Do you wish to DISCONTINUE any of the listed INPATIENT orders? NO// YES
1. DIPYRIDAMOLE TAB
                                               **** ***** P
                                            ?
    Give: 50MG PO TID
2. WARFARIN TAB
                                               * * * * *
                                                      * * * * *
                                                             P
   Give: 15.3MG PO QPM
Enter a list or range of numbers (1-2): 2
Do you want to discontinue this order? No// Y (Yes)
NATURE OF ORDER: WRITTEN//
```



**Note:** If the user selects the default of NO, the order process continues.

If the user enters YES to the DISCONTINUE prompt, the following prompt is presented to allow selecting orders:

Choose for DISCONTINUE 1-N:

Note: N represents the highest numbered duplicate order in the numbered list.

## 4.3.3.1. Exiting the Order Process

When duplicate Inpatient therapies have been found, the following prompt is displayed after the numbered list of duplicate Inpatient orders:

Do you wish to continue with the current order?  $\ \mbox{YES}//$ 

**Note:** The wording of this existing prompt has been slightly modified. Also, the current default of NO has been changed to YES.

Each time a user chooses to discontinue an Inpatient duplicate order(s), a prompt is presented to enter a value for NATURE OF ORDER. This value applies to all orders just selected to be discontinued.

Also, each time a user chooses to discontinue an Inpatient duplicate order(s), a prompt is presented to enter a value for Requesting PROVIDER. This value applies to all orders just selected to be discontinued.

## 4.3.4. Allergy/ADR Example Order Checks

Inpatient Medications (Unit Dose and IV) order entry process with check for adverse allergy/ADR reactions: (conditions by which the user will get new order checks)

- Entering a new IV or Unit Dose medication order through pharmacy options
- Finishing a pending IV or Unit Dose medication order
- Renewing an IV or Unit Dose order
- Creating a new Unit Dose order when editing the orderable item (to a new orderable item) through pharmacy options
- When editing the IV additive field (changing existing additive or adding new additive) for an IV order through pharmacy options
- When editing the IV solution field (changing existing solution or adding a new solution) for an IV order through pharmacy options This applies only to IV solutions marked as a PreMix
- Entering a new Unit Dose medication order through pharmacy options
- using order sets
- Copying an IV or Unit Dose medication order, thereby creating a new order.

Pharmacist Interventions for Allergy/ADR interactions are optional. Only one warning will be displayed for an Allergy/ADR. The Allergy/ADR warning shall display the following information:

- Drug Text 'A Drug-Allergy Reaction exists for this medication and/or class:'
- Drug Name
- Ingredient(s) (Indicate Local and/or Remote sites) if available
- VA Drug Class(es) (Indicate Local and/or Remote sites) if available

More than one ingredient and more than one VA Drug Class may be associated with an Allergy/ADR. After the Allergy/ADR warning is displayed, the system shall prompt the user if they want to intervene. The default for this prompt shall be 'No.' If the user chooses to intervene, the system will proceed with the intervention dialog. If the user chooses not to intervene, the system will proceed with the order entry dialog.

Example: Remote Allergy/ADR – New Order Entry Backdoor – Both Ingredient and Drug Class Defined

```
Select Action: View Profile// NO New Order Entry
Select DRUG: DILTIAZEM
Lookup: GENERIC NAME
1 DILTIAZEM (INWOOD) 120MG SA CAP CV200
2 DILTIAZEM (INWOOD) 180MG SA CAP CV200
3 DILTIAZEM (INWOOD) 240MG SA CAP CV200
4 DILTIAZEM (INWOOD) 300MG SA CAP CV200
5 DILTIAZEM (INWOOD) 360MG SA CAP CV200
Press <RETURN> to see more, '^' to exit this list, '^^' to exit all lists, OR
CHOOSE 1-5: 1 DILTIAZEM (INWOOD) 120MG SA CAP CV200
A Drug-Allergy Reaction exists for this medication and/or class!
Prospective Drug: DILTIAZEM 120MG SA CAP
```

Causative Agent: DILTIAZEM

```
Historical/Observed: OBSERVED
           Severity: MODERATE
        Ingredients: DILTIAZEM (LOCAL),
     Signs/Symptoms: ITCHING, WATERING EYES, ANOREXIA, NAUSEA, VOMITING,
                    ANXIETY, DROWSINESS, DRY MOUTH, DRY NOSE, RASH,
         Drug Class: CV200 CALCIUM CHANNEL BLOCKERS (LOCAL),
   Provider Override Reason: N/A - Order Entered Through VistA
Do you want to Intervene NO// YES
Now creating Pharmacy Intervention
For DILTIAZEM (INWOOD) 120MG SA CAP
                            OP PROVIDER
PROVIDER: PSJPROVIDER, ONE
RECOMMENDATION: 9 OTHER
OTHER FOR RECOMMENDATION:
 No existing text
 Edit? NO// YES
==[ WRAP ]==[ INSERT ]=====< OTHER FOR RECOMMENDATION >=====[ <PF1>H=Help ]====
Discussed with doctor and okay to administer.
```

**Note:** The "OTHER FOR RECOMMENDATION" text field is best used for the Pharmacist reason for overriding the order check(s). For critical drug-drug and allergy/ADR interactions, this information will display when the OCI 'Hidden Action' is used in Inpatient Medications. It will also be available for the nurse to view in the BCMA Display Order detail report.

#### Example: New Order Entry – Backdoor – Local & Remote Allergy/ADR – Ingredients & Drug Class exist

Select Unit Dose Medications Option: IOE Inpatient Order Entry You are signed on under the GLRISC IV ROOM Current IV LABEL device is: TELNET Current IV REPORT device is: NULL DEVICE Select PATIENT: PSJPATIENT, TEN 000-00-0000 02/02/39 3AS \*\*\* Patient Requires a Means Test \*\* VP View Profile Allergies - Verified: PENICILLIN, ASPIRIN Non-Verified: CODEINE PHOSPHATE 15MG TAB, DIAZEPAM, TETRACYCLINE Reactions - Verified: SULFAMETHOXAZOLE/TRIMETHOPRIM, VANCOMYCIN Non-Verified: Inpatient Narrative: Place All Meds in NS Outpatient Narrative: Enter ?? for more actions PU Patient Record Update DA Detailed Allergy/ADR List NO New Order Entry IN Intervention Menu VP View Profile Select Action: View Profile// NO New Order Entry Select DRUG: SULFAMET Lookup: GENERIC NAME SULFAMETHOXAZOLE/TRIMETHOPRIM DS TAB AM650 ...OK? Yes// (Yes)

A Drug-Allergy Reaction exists for this medication and/or class! Prospective Drug: SULFADIAZINE TABLETS 500MG Causative Agent: SULFADIAZINE/SULFAMERAZINE/SULFAMETHAZINE Historical/Observed: HISTORICAL Severity: Not Entered Ingredients: SULFADIAZINE (LOCAL), Signs/Symptoms: ITCHING, WATERING EYES, ANOREXIA, NAUSEA, VOMITING, ANXIETY, DROWSINESS, Drug Class: AM650 SULFONAMIDE/RELATED ANTIMICROBIALS (LOCAL), Provider Override Reason: N/A - Order Entered Through VistA Do you want to Intervene? Y// ES Now creating Pharmacy Intervention for SULFAMETHOXAZOLE/TRIMETHOPRIM DS TAB PROVIDER: PSJPROVIDER, ONE OPP 119 RECOMMENDATION: NO CHANGE See 'Pharmacy Intervention Menu' if you want to delete this intervention or for more options. Would you like to edit this intervention? N// O Available Dosage(s) 1. 1 TABLET 2 TABLETS 2. Select from list of Available Dosages or Enter Free Text Dose: 1 1 TABLET You entered 1 TABLET is this correct? Yes//

#### Example: New Order Entry Backdoor - IV order - Local Allergy/ADR with Ingredient info only

PU Patient Record Update NO New Order Entry Select Action: Quit// NO New Order Entry Select DRUG: Select IV TYPE: PIGGYBACK. Select ADDITIVE: VANCOMYCIN (The units of strength for this additive are in GM) Strength: 1 GM Select ADDITIVE: Select SOLUTION: D5250 5% DEXTROSE 250 ML \*N/F\* Restriction/Guideline(s) exist. Display? : (N/D/O/B): No// NO Press Return to continue... A Drug-Allergy Reaction exists for this medication and/or class! Prospective Drug: VANCOMYCIN 1GM VIAL Causative Agent: VANCOMYCIN Historical/Observed: HISTORICAL Severity: Not Entered Ingredients: VANCOMYCIN (LOCAL), Signs/Symptoms: HIVES, NAUSEA, VOMITING, DIARRHEA, DRY MOUTH, DRY NOSE, RASH, Drug Class: AM900 ANTI-INFECTIVES, OTHER (LOCAL), Provider Override Reason: N/A - Order Entered Through VistA Do you want to Intervene? Y// NO

INFUSION RATE:

#### Example: Finishing Pending Unit Dose Order - Local Allergy/ADR - Drug Class Only

Select Item(s): Next Screen// FN Finish Page: 2 of PENDING UNIT DOSE (ROUTINE) Mar 24, 2008@22:27:46 2 PSJPATIENT, TEN 
 JPATIENT, TEN
 Ward: 3AS

 PID: 000-00-0000
 Room-Bed: 300-3
 Ward: 3AS Α Ht(cm): 167.64 (06/10/93) DOB: 02/02/39 (69) Wt(kg): 68.18 (06/10/93) (7) Self Med: NO Entry By: PSJPROVIDER, ONE Entry Date: 03/24/08 22:26 (13) Comments: Order Checks: Previous adverse reaction to: (INACTIVE) PENICILLINS: (LOCAL) Overriding Provider: PSJPROVIDER, ONE Overriding Reason: TESTING Mar 25, 2008@10:14:15 ORDER NOT VERIFIED Enter ?? for more actions Press Return to continue... A Drug-Allergy Reaction exists for this medication and/or class! Prospective Drug: AMOXICILLIN 500MG/CLAV ACID 125MG TABS Causative Agent: PENICILLIN Historical/Observed: OBSERVED Severity: SEVERE Signs/Symptoms: ITCHING, WATERING EYES, ANOREXIA, NAUSEA, VOMITING, DIARRHEA, DROWSINESS, Drug Class: AM110 PENICILLIN-G RELATED PENICILLINS (LOCAL), Provider Override Reason: OK TO GIVE TO PATIENT PER PROVIDER Do you want to Intervene? Y// NO NON-VERIFIED UNIT DOSE Mar 25, 2008@10:14:15 Page: 1 of 2 JPATIENT, TEN Wara: 3A5 PID: 000-00-0000 Room-Bed: 300-3 PSJPATIENT, TEN Α Ht(cm): 167.64 (06/10/93) DOB: 02/02/39 (69) Wt(kg): 68.18 (06/10/93) \*(1)Orderable Item: AMOXICILLIN AND CLAVULANIC ACID TAB Instructions: 1 TABLET \*(2)Dosage Ordered: 1 TABLET (3)Start: 03/24/08 22:00 Duration: \*(4) Med Route: ORAL REQUESTED START: 03/24/08 22:00 (5) Stop: 04/03/08 22:00 (6) Schedule Type: CONTINUOUS \*(8) Schedule: Q8H (9) Admin Times: 0600-1400-2200 \*(10) Provider: PSJPROVIDER,ONE [es] (11) Special Instructions: (12) Dispense Drug U/D Inactive Date AMOXICILLIN 500MG/CLAV ACID 125MG TAB 1 Enter ?? for more actions ED Edit AC ACCEPT Select Item(s): Next Screen//

.

#### Example: Finishing a Pending IV Order - Local Allergy/ADR - Drug Class only

PENDING IV (ROUTINE) Mar 24, 2008@22:29:21 Page: 1 of 2 (2) Solutions: PSJPATIENT, TEN Ward: 3AS Α PID: 000-00-0000 Ht(cm): 167.64 (06/10/93) Room-Bed: 300-3 DOB: 02/02/39 (69) Wt(kg): 68.18 (06/10/93) Type: (1) Additives: Start: \*\*\*\*\*\*\* Duration: (4) (3) Infusion Rate: REQUESTED START: 03/24/08 21:00 Med Route: IV \* (5) (6) Stop: \*\*\*\*\*\*\* Last Fill: \*\*\*\*\*\*\* \*(7) Schedule: Q12H (8) Admin Times: 09-21 Quantity: 0 Provider: PSJPROVIDER, ONE [es] \* (9) Cum. Doses: \*(10)Orderable Item: CEFAZOLIN INJ Instructions: 1GM/1VIAL of CEFAZOLIN 1GM VI (11) Other Print: (12) Remarks : IV Room: GLRISC Entry By: PSJPROVIDER, ONE Entry Date: 03/24/08 22:27 Enter ?? for more actions DC Discontinue FL Flag ED Edit FN Finish Select Item(s): Next Screen// FN Finish COMPLETE THIS ORDER AS IV OR UNIT DOSE? IV// IV TYPE: PIGGYBACK Select ADDITIVE: 1 CEFOX 2 - CEF2Q6H -3 CEFAZOLIN Select (1 - 3): 3 CEFAZOLIN Restriction/Guideline(s) exist. Display? : (N/D): No// NO Press Return to continue... (The units of strength for this additive are in GM) Strength: 1 GM Select ADDITIVE: Select SOLUTION: D5100 5% DEXTROSE 100 ML \*N/F\* Restriction/Guideline(s) exist. Display? : (N/D/O/B): No// NO A Drug-Allergy Reaction exists for this medication and/or class! Prospective Drug: CEFAZOLIN 1GM IV Causative Agent: CEFAZOLIN Historical/Observed: HISTORICAL Severity: Not Entered Ingredients: CEFAZOLIN (LOCAL), Signs/Symptoms: ITCHING, WATERING EYES, ANOREXIA, NAUSEA, VOMITING, ANXIETY, DROWSINESS, Drug Class: AM110 PENICILLIN-G RELATED PENICILLINS (LOCAL), AM115 CEPHALOSPORIN 1ST GENERATION (LOCAL), Provider Override Reason: OK TO GIVE TO PATIENT PER PROVIDER Do you want to Intervene? Y// ES Now creating Pharmacy Intervention for CEFAZOLIN 1GM VI PROVIDER: PSJPROVIDER, ONE LBB 119 RECOMMENDATION: NO CHANGE

See 'Pharmacy Intervention Menu' if you want to delete this intervention or for more options. Would you like to edit this intervention? N// O

INFUSION RATE:

#### Example: Local & Remote Allergy/ADR - Multi Ingredients, Pending Order

PENDING IV (ROUTINE) Mar 24, 2008@22:29:21 Page: 1 of 2 (2) Solutions: PSJPATIENT, TEN Ward: 3AS Α Ht(cm): 167.64 (06/10/93) PID: 000-00-0000 Room-Bed: 300-3 DOB: 02/02/39 (69) Wt(kg): 68.18 (06/10/93) (1) Additives: Type: Start: \*\*\*\*\*\*\* Duration: (4) REQUESTED START: 03/24/08 21:00 (3) Infusion Rate: Med Route: IV Stop: \*\*\*\*\*\*\* \*(5) (6) Last Fill: \*\*\*\*\*\*\* \*(7) Schedule: Q12H Admin Times: 09-21 (8) Quantity: 0 \*(9) Provider: PSJPROVIDER, ONE [es] Cum. Doses: \*(10)Orderable Item: CEFAZOLIN INJ Instructions: 1GM/1VIAL of CEFAZOLIN 1GM VI (11) Other Print: (12) Remarks : IV Room: GLRISC Entry By: PSJPROVIDER, ONE Enter ?? for more actions Entry Date: 03/24/08 22:27 + DC Discontinue FL Flag ED Edit FN Finish Select Item(s): Next Screen// FN Finish COMPLETE THIS ORDER AS IV OR UNIT DOSE? IV// IV TYPE: PIGGYBACK Select ADDITIVE: 1 CEFOX 2 - CEF2Q6H -3 CEFAZOLIN Select (1 - 3): 3 CEFAZOLIN Restriction/Guideline(s) exist. Display? : (N/D): No// NO Press Return to continue... (The units of strength for this additive are in GM)  $\,$ 1 GM Strength: 1 Select ADDITIVE: Select SOLUTION: D5100 5% DEXTROSE 100 ML \*N/F\* Restriction/Guideline(s) exist. Display? : (N/D/O/B): No// NO A Drug-Allergy Reaction exists for this medication and/or class! Prospective Drug: CEFAZOLIN 1GM VI Causative Agent: CEFAZOLIN Historical/Observed: HISTORICAL Severity: Not Entered Ingredients: CEFAZOLIN (LOCAL), Signs/Symptoms: ITCHING, WATERING EYES, ANOREXIA, NAUSEA, VOMITING, ANXIETY, DROWSINESS,

```
Drug Class: AM110 PENICILLIN-G RELATED PENICILLINS (LOCAL), AM115
                      CEPHALOSPORIN 1ST GENERATION (LOCAL),
   Provider Override Reason: OK TO GIVE TO PATIENT PER PROVIDER.
Do you want to Intervene? Y// ES
Now creating Pharmacy Intervention
for CEFAZOLIN 1GM VI
PROVIDER:
           PSJPROVIDER, ONE
                                 LBB
                                        119
RECOMMENDATION:
                 NO CHANGE
See 'Pharmacy Intervention Menu' if you want to delete this
intervention or for more options.
Would you like to edit this intervention? N/{\rm /} O
INFUSION RATE:
```

### 4.3.5. Sample Drug/Drug Interactions

Example: One Critical Drug Interaction – Backdoor New Order Entry for a Unit Dose Order – No Monograph Display

```
Now Processing Enhanced Order Checks! Please wait...
_____
This patient is receiving the following order(s) that have a Drug Interaction with AMIODARONE
200MG TAB:
INDINAVIR CAP
                           C 08/15 08/30 A
Give: 800MG PO Q8H
*** Critical *** The concurrent administration of amiodarone with indinavir, (1) nelfinavir, (2)
ritonavir, (3) or tipranavir coadministered with ritonavir(4) may result in increased levels,
clinical effects, and toxicity of amiodarone.
Display Professional Interaction Monograph? No// No
Do you want to Continue with AMIODARONE 200MG TAB ? N// n NO
Select DRUG:
Or
Do you want to Continue with AMIODARONE 200MG TAB ? N// YES
Now creating Pharmacy Intervention
for AMIODARONE 200MG TAB
PROVIDER: PSJPROVIDER, ONE
RECOMMENDATION: NO CHANGE
See 'Pharmacy Intervention Menu' if you want to delete this intervention or for more options.
Would you like to edit this intervention ? N// O
Available Dosage(s)
          400MG
     1.
     2.
          800MG
Select from list of Available Dosages or Enter Free Text Dose:
```

# Example: One Significant Drug Interaction – Backdoor New Order Entry for a Unit Dose Order – Display Monograph

Now Processing Enhanced Order Checks! Please wait...

This patient is receiving the following order(s) that have a Drug Interaction with ASPIRIN 325MG TAB:

WARFARIN TAB Give: 2.5MG PO QPM C 08/15 08/30 A

\*\*\* Significant \*\*\* The concurrent use of anticoagulants and salicylates may result in increased INR values and increase the risk of bleeding.

Display Professional Interaction Monograph? No// Y es

Device: Home// <Home would print to screen, or a specific device could be specified>

\_\_\_\_\_

Professional Monograph Drug Interaction with WARFARIN AND ASPIRIN

This information is generalized and not intended as specific medical advice. Consult your healthcare professional before taking or discontinuing any drug or commencing any course of treatment.

MONOGRAPH TITLE: Anticoagulants/Salicylates

SEVERITY LEVEL: 2-Severe Interaction: Action is required to reduce the risk of severe adverse interaction.

MECHANISM OF ACTION: Multiple processes are involved: 1) Salicylate doses greater than 3 gm daily decrease plasma prothrombin levels. 2) Salicylates may also displace anticoagulants from plasma protein binding sites. 3) Salicylates impair platelet function, resulting in prolonged bleeding time. 4) Salicylates may cause gastrointestinal bleeding due to irritation.

CLINICAL EFFECTS: The concurrent use of anticoagulants and salicylates may result in increased INR values and increase the risk of bleeding.

PREDISPOSING FACTORS: None determined.

PATIENT MANAGEMENT: Avoid concomitant administration of these drugs. If salicylate use is necessary, monitor prothrombin time, bleeding time or INR values closely. When possible, the administration of a non-aspirin salicylate would be preferable.

DISCUSSION: This interaction has been reported between aspirin and warfarin and between aspirin and dicumarol. Diflunisal, sodium salicylate, and topical methyl salicylate have been shown to interact with anticoagulants as well. Based on the proposed mechanisms, other salicylates would be expected to interact with anticoagulants as well. The time of highest risk for a coumarin-type drug interaction is when the precipitant drug is initiated, altered, or discontinued.

#### **REFERENCES:**

1.Quick AJ, Clesceri L. Influence of acetylsalicylic acid and salicylamide on the coagulation of blood. J Pharmacol Exp Ther 1960;128:95-8.
2.Watson RM, Pierson RN, Jr. Effect of anticoagulant therapy upon aspirin-induced gastrointestinal bleeding. Circulation 1961 Sep;24:613-6.
3.Barrow MV, Quick DT, Cunningham RW. Salicylate hypoprothrombinemia in rheumatoid arthritis with liver disease. Report of two cases. Arch Intern Med 1967 Nov;120(5):620-4.
4.Weiss HJ, Aledort LM, Kochwa S. The effect of salicylates on the hemostatic properties of platelets in man. J Clin Invest 1968 Sep; 47(9):2169-80.
5.Udall JA. Drug interference with warfarin therapy. Clin Med 1970 Aug; 77:20-5.
6.Fausa O. Salicylate-induced hypoprothrombinemia. A report of four cases. Acta Med Scand 1970 Nov;188(5):403-8.
7.Zucker MB, Peterson J. Effect of acetylsalicylic acid, other nonsteroidal anti-inflammatory agents, and dipyridamole on human blood platelets. J Lab Clin Med 1970 Jul;76(1):66-75.
8.O'Reilly RA, Sahud MA, Aggeler PM. Impact of aspirin and chlorthalidone on the pharmacodynamics of oral anticoagulant drugs in man. Ann N Y Acad Sci 1971 Jul 6;179:173-86.

9.Dale J, Myhre E, Loew D. Bleeding during acetylsalicylic acid and anticoagulant therapy in

patients with reduced platelet reactivity after aortic valve replacement. Am Heart J 1980 Jun;99(6):746-52. 10. Donaldson DR, Sreeharan N, Crow MJ, Rajah SM. Assessment of the interaction of warfarin with aspirin and dipyridamole. Thromb Haemost 1982 Feb 26;47(1):77. 11. Chesebro JH, Fuster V, Elveback LR, McGoon DC, Pluth JR, Puga FJ, Wallace RB, Danielson GK, Orszulak TA, Piehler JM, Schaff HV. Trial of combined warfarin plus dipyridamole or aspirin therapy in prosthetic heart valve replacement: danger of aspirin compared with dipyridamole. Am J Cardiol 1983 May 15;51(9):1537-41. 12. Chow WH, Cheung KL, Ling HM, See T. Potentiation of warfarin anticoagulation by topical methylsalicylate ointment. J R Soc Med 1989 Aug;82(8):501-2. 13.Meade TW, Roderick PJ, Brennan PJ, Wilkes HC, Kelleher CC. Extra-cranial bleeding and other symptoms due to low dose aspirin and low intensity oral anticoagulation. Thromb Haemost 1992 Jul 6;68(1):1-6. Copyright <2010> First DataBank, Inc. OR Do you want to intervene with ASPIRIN 325MG TAB ? N// YES Now creating Pharmacy Intervention for ASPIRIN 325MG TAB PROVIDER: PSJPROVIDER, ONE RECOMMENDATION: NO CHANGE See 'Intervention Menu' if you want to delete this intervention or for more options. Would you like to edit this intervention? N// O Available Dosage(s) 1. 325MG 2. 650MG Select from list of Available Dosages or Enter Free Text Dose: .

#### Example: One Critical Drug Interaction - Backdoor New Order Entry -IV Order, No Monograph Display

```
Select IV TYPE: PIGGYBACK.
Select ADDITIVE: GENTAMICIN
(The units of strength for this additive are in MG)
Strength: 120 120 MG
Select ADDITIVE:
Select SOLUTION: NS100
    1 NS100 0.9% SODIUM CHLORIDE
                                            100 ML
    2 NS1000 0.9% SODIUM CHLORIDE
                                            1000 MT
CHOOSE 1-2: 1 0.9% SODIUM CHLORIDE
                                           100 ML
 Restriction/Guideline(s) exist. Display? : (N/O): No// NO
Press Return to continue ...
Now Processing Enhanced Order Checks! Please wait ...
This patient is receiving the following order(s) that have a Drug Interaction with GENTAMICIN
120MG:
FUROSEMIDE TAB
                                       C 06/05 09/03 A
Give: 80MG PO QAM
```

Inpatient Medications V. 5.0 Pharmacist's User Manual

# Example: One Significant Drug Interaction – Backdoor New Order Entry for an IV Order – Monograph display

```
PU Patient Record Update
                                  NO New Order Entry
Select Action: Quit// NO New Order Entry
Select DRUG:
Select IV TYPE: ADMIXTURE.
Select ADDITIVE:
Select SOLUTION: HEPARI
                                250 ML
    1 HEPARIN 25,000 IN
                                            250 ML
    2 HEPARIN 25000 UNITS/0.45% NACL
CHOOSE 1-3: 2 HEPARIN 25000 UNITS/0.45% NACL
                                           250 ML
Now Processing Enhanced Order Checks! Please wait ...
_____
This patient is receiving the following order(s) that have a Drug interaction with HEPARIN 25000
UNITS/0.45% NACL 250ML:
ASPIRIN TAB, EC
                                   C 10/22 01/20 A
Give: 325MG PO QAM
*** Significant *** Increased risk of bleeding which may extend for several days beyond
discontinuation of salicylates.
                                      _____
Display Professional Interaction Monograph? No// Y es
Device: Home// <Home would print to screen, or a specific device could be specified>
Professional Monograph
Drug Interaction with ASPRIRIN and HEPARIN/SODIUM CHLORIDE
This information is generalized and not intended as specific medical advice. Consult your
healthcare professional before taking or discontinuing any drug or commencing any course of
treatment.
MONOGRAPH TITLE: Heparin/Salicylates
MECHANISM OF ACTION: Additive prolongation of bleeding time.
```

CLINICAL EFFECTS: Increased risk of bleeding which may extend for several days beyond discontinuation of salicylates.

PREDISPOSING FACTORS: None determined.

PATIENT MANAGEMENT: Avoid concomitant administration of these drugs. If this combination is used, monitor hematological status carefully. A non-acetylated salicylate may be used to avoid antiplatelet activity.

DISCUSSION: This interaction is likely to occur.

REFERENCES: 1. Weiss HJ, Aledort LM, Kochwa S. The effect of salicylates on the hemostatic properties of platelets in man. J Clin Invest 1968 Sep; 47(9):2169-80.2.Zucker MB, Peterson J. Effect of acetylsalicylic acid, other nonsteroidal anti-inflammatory agents, and dipyridamole on human blood platelets. J Lab Clin Med 1970 Jul;76(1):66-75.3.Niklasson PM, Blomback M, Lundbergh P, Strandell T. Thrombocytopenia and bleeding complications in severe cases of meningococcal infection treated with heparin, dextran 70 and chlorpromazine. Scand J Infect Dis 1972; 4(3):183-91.4.Schondorf TH, Hey D. Combined administration of low dose heparin and aspirin as prophylaxis of deep vein thrombosis after hip joint surgery. Haemostasis 1976;5(4):250-7.5.Rubenstein JJ. Letter: Aspirin, heparin and hemorrhage. N Engl J Med 1976 May 13;294(20):1122-3.6.Yett HS, Skillman JJ, Salzman EW. The hazards of aspirin plus heparin. N Engl J Med 1978 May 11;298(19):1092.7.Jick H, Porter J. Drug-induced gastrointestinal bleeding. Report from the Boston Collaborative Drug Surveillance Program, Boston University Medical Center. Lancet 1978 Jul 8;2(8080):87-9.8.Walker AM, Jick H. Predictors of bleeding during heparin therapy. JAMA 1980 Sep 12;244(11):1209-12.9.Heiden D, Rodvien R, Mielke CH. Heparin bleeding, platelet dysfunction, and aspirin. JAMA 1981 Jul 24-31;246(4):330-1.10.Theroux P, Ouimet H, McCans J, Latour JG, Joly P, Levy G, Pelletier E, Juneau M, Stasiak J, deGuise P, et al. Aspirin, heparin, or both to treat acute unstable angina. N Engl J Med 1988 Oct 27;319(17):1105-11.

Copyright <2010> First DataBank, Inc.

Do you want to Intervene with HEPARIN 25000 UNITS/0.45% NACL 250ML ? N// Yes

Now creating Pharmacy Intervention for HEPARIN 25,000UNITS IN 0.45% NACL 250ML

PROVIDER: IVPROVIDER RECOMMENDATION: NO CHANGE

See 'Pharmacy Intervention Menu' if you want to delete this intervention or for more options.

Would you like to edit this intervention? N// O

INFUSION RATE:

### 4.3.6. Sample Therapeutic Order Check Displays

#### **Example: Outpatient Order Displays**

This patient is already receiving the following INPATIENT and/or OUTPATIENT order(s) for a drug in the same therapeutic class as NIZATIDINE 150MG CAP:

REF Rx# Drug ST REM Issued Last Fill \$2593 SUCRALFATE 1GM TAB A 3 03-12-08 03-12-08 QTY: 270 SIG: TAKE ONE TABLET BY MOUTH THREE TIMES A DAY LOCATION NAME: VACLINIC \$95438B RANITIDINE 150MG TAB A 3 03-12-08 03-12-08 QTY: 270 SIG: TAKE ONE TABLET BY MOUTH THREE TIMES A DAY Pending Drug: FAMOTIDINE 20MG TAB Eff. Date: 03-04-08 Qty: 180 Refills: 3 Prov: PSOPROVIDER, ONE

Inpatient Medications V. 5.0 Pharmacist's User Manual Sig: TAKE ONE TABLET BY MOUTH TWICE A DAY NON - VA Med: CIMETIDINE 300MG TAB Dosage: 300MG Schedule: TWICE A DAY Date Documented: 03/03/08 Status: Active CIMETIDINE TAB C 03/12 04/11 A Give: 400MG PO QHS Duplicate Therapy Class(es): Peptic Ulcer Agents

#### **Example: Inpatient Order Displays IV Additive**

This patient is already receiving the following INPATIENT and/or OUTPATIENT order(s) for a drug in the same therapeutic class as CEFAZOLIN 1GM:

CEFOXITIN INJ C 03/20 04/03 A Give: 1GM/1VIAL IM Q12H PENICILLIN TAB C 03/20 03/27 A Give: 500MG PO QID Duplicate Therapy Class(es): Beta-Lactams

#### **Example: Unit Dose**

This patient is already receiving the following INPATIENT and/or OUTPATIENT order(s) for a drug in the same therapeutic class as HCTZ 12.5MG/LISINOPRIL 10MG TAB:

FUROSEMIDE 40MG TAB Give: ONE TABLET(S) PO QAM

C 03/20 06/18 A

Duplicate Therapy Class(es): Diuretics

### 

#### **Example: IV Solution Marked as PreMix**

This patient is already receiving the following INPATIENT and/or OUTPATIENT order(s) for a drug in the same therapeutic class as PIPERACILIN 3GM IN DEXTROSE 100 ML:

AMOXICILLIN/CLAVULANATE TAB C 03/21 04/20 A Give: 1 TABLET PO Q6H

Duplicate Therapy Class(es): Beta-Lactams, Penicillins

#### Example: Unit Dose -New order Backdoor - Two Duplicate Therapy Warnings

PI Patient Information SO Select Order PU Patient Record Update NO New Order Entry Select Action: Quit// NO New Order Entry Select DRUG: NIZAT Lookup: GENERIC NAME NIZATIDINE 150MG CAP GA301 ...OK? Yes// (Yes) Now Processing Enhanced Order Checks! Please wait... This patient is already receiving the following INPATIENT and/or OUTPATIENT order(s) for a drug in the same therapeutic class as NIZATIDINE 150MG CAP:

REF

Rx# Drug ST REM Issued Last Fill \_\_\_\_\_ \_\_\_\_\_ \_\_\_\_ \$2593 SUCRALFATE 1GM TAB A 3 03-12-08 03-12-08 SIG: TAKE ONE TABLET BY MOUTH THREE TIMES A DAY OTY: 270 LOCATION NAME: VACLINIC \$95438B RANITIDINE 150MG TAB A 3 03-12-08 03-12-08 SIG: TAKE ONE TABLET BY MOUTH THREE TIMES A DAY QTY: 270 Pending Drug: FAMOTIDINE 20MG TAB Eff. Date: 03-04-08 Qty: 180 Refills: 3 Prov: PSOPROVIDER, ONE Sig: TAKE ONE TABLET BY MOUTH TWICE A DAY NON - VA Med: CIMETIDINE 300MG TAB Dosage: 300MG Schedule: TWICE A DAY Date Documented: 03/03/08 Status: Active CIMETIDINE TAB C 03/12 04/11 A Give: 400MG PO QHS Duplicate Therapy Class(es): Peptic Ulcer Agents -------REF ST REM Issued Last Fill Rx# Drug \$95438B RANITIDINE 150MG TAB A 3 03-12-08 03-12-08 \_\_\_\_ QTY: 270 SIG: TAKE ONE TABLET BY MOUTH THREE TIMES A DAY Pending Drug: FAMOTIDINE 20MG TAB Refills: 3 Prov: PSOPROVIDER, ONE Eff. Date: 03-04-08 Qty: 180 Sig: TAKE ONE TABLET BY MOUTH TWICE A DAY NON - VA Med: CIMETIDINE 300MG TAB Dosage: 300MG Schedule: TWICE A DAY Date Documented: 03/03/08 Status: Active CIMETIDINE TAB C 03/12 04/11 A Give: 400MG PO QHS Duplicate Therapy Class(es): Histamine-2 Receptor Antagonists (H2 Antagonists) \_\_\_\_\_\_ \_\_\_\_\_ Do you wish to continue with the current order? YES//Yes CIMETIDINE TAB C 03/12 04/11 A Give: 400MG PO QHS Do you want to discontinue this order? YES// No Available Dosage(s) 1. 150MG 2. 300MG

#### **Example: IV New Order Entry Backdoor**

Select Action: Next Screen// NO New Order Entry Select IV TYPE: PIGGYBACK. Select ADDITIVE: CEFAZOLIN \*N/F\* Restriction/Guideline(s) exist. Display? : (N/D): No// NO (The units of strength for this additive are in GM) Strength: 1 1 GM Select ADDITIVE: Select SOLUTION: D5250 5% DEXTROSE 250 ML \*N/F\* Restriction/Guideline(s) exist. Display? : (N/D/O/B): No// NO Now Processing Enhanced Order Checks! Please wait... \_\_\_\_\_ This patient is already receiving the following INPATIENT and/or OUTPATIENT order(s) for a drug in the same therapeutic class as CEFAZOLIN 1GM: Give: 1GM/1VIAL IM Q12H C 03/20 03/27 A PENICILLIN TAB Give: 500MG PO QID Duplicate Therapy Class(es): Beta-Lactams \_\_\_\_\_\_ C 03/20 04/03 A CEFOXITIN INJ Give: 1GM/1VIAL IM Q12H Duplicate Therapy Class(es): Cephalosporins \_\_\_\_\_ Do you wish to DISCONTINUE any of the listed INPATIENT orders? NO// Yes 1. CEFOXITIN INJ C 03/20 04/03 A Give: 1GM/1VIAL IM Q12H 2. PENICILLIN TAB C 03/20 03/27 A Give: 500MG PO QID Select (1-2): 1 CEFOXITIN INJ C 03/20 04/03 A Give: 1GM/1VIAL IM Q12H Do you want to discontinue this order? Yes// (Yes) W NATURE OF ORDER: WRITTEN// Requesting PROVIDER: PROVIDER, ONE// LBB 119 INFUSION RATE: OVER 30 MINTUES MED ROUTE: IV//IVPB IV PIGGYBACK IVPB SCHEDULE: Q12H ADMINISTRATION TIMES: 09-21//

## 4.3.7. Display of Provider Overrides and Pharmacist Interventions

In Inpatient Medications, the first time a field preceded by an asterisk (\*) is selected for editing and when renewing an order, if Current Pharmacist Interventions exist for the order, entering Y (Yes) at the prompt, "Order Check Overrides/Interventions exist for this order. Display? (Y/N)? Y//," will display the following information when the fields are populated with data:

- Heading: \*\*Current Pharmacist Interventions for this order\*\*
- Intervention Date/Time
- Provider
- Pharmacist
- Drug,
- Instituted By
- Intervention
- Other For Recommendation

- Originating Package
- Was Provider Contacted
- Provider Contacted
- Recommendation Accepted
- Agree With Provider
- Rx #
- Division
- Financial Cost
- Other For Intervention
- Reason For Intervention
- Action Taken
- Clinical Impact
- Financial Impact

\*\* Current Provider Overrides for this order \*\* Overriding Provider: PSJPROVIDER, ONE (PROVIDER) Override Entered By: PSJPROVIDER, ONE (PROVIDER) Date/Time Entered: 7/12/11 09:13 Override Reason: Testing 9 OTHER CRITICAL drug-drug interaction: METRONIDAZOLE 250MG TAB and WARFARIN NA (GOLDEN STATE) 2MG TAB [ACTIVE] - Concurrent use of anticoagulants with metronidazole or tinidazole may result in reduced prothrombin activity and/or increased risk of bleeding. - Monograph Available CRITICAL drug-drug interaction: METRONIDAZOLE 250MG TAB and WARFARIN (GOLDEN ST) 0.5MG(1/2X1MG) TAB [UNRELEASED] - Concurrent use of anticoagulants with metronidazole or tinidazole may result in reduced prothrombin activity and/or increased risk of bleeding. - Monograph Available Press RETURN to Continue or '^' to Exit : \_\_\_\_\_ \*\* Current Pharmacist Interventions for this order \*\* \_\_\_\_\_ \_\_\_\_\_ Intervention Date: 7/12/11 09:14 Provider: PSJPROVIDER, ONE Drug: METRONIDAZOLE 250MG TAB Pharmacist: PSJPHARMACIST, ONE Instituted By: PHARMACY Intervention: CRITICAL DRUG INTERACTION Originating Package: INPATIENT Recommendation: OTHER Other For Recommendation: INTERVENTION FOR CRITICAL DRUG-DRUG Press RETURN to Continue or '^' to Exit :

Intervention TIME displays to the right of the date (e.g., 01/18/11 09:04)

If Historical Overrides/Interventions exist for an order, entering Y (Yes) at the prompt: "View Historical Overrides/Interventions for this order (Y/N)? Y//," displays the Historical Pharmacist Intervention information:

\*\* Historical Pharmacist Interventions for this order \*\*

Intervention Date: 07/12/11 09:14

```
Provider: PSJPROVIDER, ONE
                                           Pharmacist: PSJPHARMACIST, ONE
Drug: METRONIDAZOLE 250MG TAB
                                           Instituted By: PHARMACY
 Intervention: CRITICAL DRUG INTERACTION
Recommendation: OTHER
                                           Originating Package: INPATIENT
Other For Recommendation:
 Testing 9 OTHER
Press RETURN to Continue or '^' to Exit :
       ** Historical Provider Overrides for this order **
Overriding Provider: PSJPROVIDER, ONE (PROVIDER)
Override Entered By: PSJPROVIDER, ONE (PROVIDER)
 Date/Time Entered: 07/12/11 09:13
   Override Reason: Testing 9 OTHER
 CRITICAL drug-drug interaction: METRONIDAZOLE 250MG TAB and WARFARIN NA
  (GOLDEN STATE) 2MG TAB [ACTIVE] - Concurrent use of anticoagulants with
 metronidazole or tinidazole may result in reduced prothrombin activity and/or
 increased risk of bleeding. - Monograph Available
 CRITICAL drug-drug interaction: METRONIDAZOLE 250MG TAB and WARFARIN(GOLDEN
 ST) 0.5MG(1/2X1MG) TAB [UNRELEASED] - Concurrent use of anticoagulants with
 metronidazole or tinidazole may result in reduced prothrombin activity and/or
  increased risk of bleeding. - Monograph Available
```

Intervention TIME displays to the right of the date (e.g., 01/18/11 09:04. Current Pharmacist Intervention fields and labels also display, when the fields are populated.

**Note:** In Inpatient Medications, if no Current Pharmacist Interventions exist when editing a field preceded by an asterisk (\*),the following displays:

```
** Current Pharmacist Interventions for this order **
```

No Pharmacist Interventions to display

# 4.4. Check Drug Interactions [PSJ CHECK DRUG INTERACTION]

The Check Drug Interaction option allows a user to check for a drug interaction and Therapeutic Duplications between two or more drugs. This option shall be placed on the Unit Dose Medications [PSJU MGR] Menu, and the IV [PSJI MGR] Menu.

#### **Example: Checking for drug interactions**

```
Select IV Menu Option: Check Drug Interaction
Drug 1: CIMETIDINE 300MG TAB GA301
...OK? Yes// (Yes)
Drug 2: WARFARIN 5MG TAB
Lookup: GENERIC NAME
WARFARIN 5MG TAB BL110
```

...OK? Yes// (Yes) Drug 3: Now Processing Enhanced Order Checks! Please wait ... \*\*\* DRUG INTERACTION(S) \*\*\* \_\_\_\_\_ \_\_\_\_\_ \*\*\*Critical\*\*\* with WARFARIN 5MG TAB and CIMETIDINE 300MG TAB CLINICAL EFFECTS: The pharmacologic effects of warfarin may be increased resulting in severe bleeding. \_\_\_\_\_ Press Return to Continue...: Display Professional Interaction monograph? N// YES DEVICE: HOME// SSH VIRTUAL TERMINAL Right Margin: 80// \_\_\_\_\_ Professional Monograph Drug Interaction with WARFARIN 5MG TAB and CIMETIDINE 300MG TAB This information is generalized and not intended as specific medical advice. Consult your healthcare professional before taking or discontinuing any drug or commencing any course of treatment. MONOGRAPH TITLE: Anticoagulants/Cimetidine SEVERITY LEVEL: 2-Severe Interaction: Action is required to reduce the risk of severe adverse interaction. MECHANISM OF ACTION: Inhibition of warfarin hepatic metabolism. The effect appears to be greater on the less active R-warfarin than on the S-warfarin. CLINICAL EFFECTS: The pharmacologic effects of warfarin may be increased resulting in severe bleeding. Press Return to Continue or "^" to Exit: Professional Monograph Drug Interaction with WARFARIN 5MG TAB and CIMETIDINE 300MG TAB PREDISPOSING FACTORS: None determined. PATIENT MANAGEMENT: Coadministration of cimetidine and warfarin should be avoided. If they are administered concurrently, monitor anticoagulant activity and adjust the dose of warfarin indicated. The H-2 antagonists famotidine and nizatidine are unlikely to interact with warfarin. The time of highest risk for a coumarin-type drug interaction is when the precipitant drug is initiated or discontinued. Contact the prescriber before initiating, altering the dose or discontinuing either drug. DISCUSSION: The majority of drug interaction reports involving H-2 antagonists and warfarin have occurred with cimetidine. Reports of a possibly significant interaction between ranitidine and warfarin have been equivocal. Famotidine and nizatidine do not appear to affect prothrombin time. Press Return to Continue or "^" to Exit:

Professional Monograph Drug Interaction with WARFARIN 5MG TAB and CIMETIDINE 300MG TAB **REFERENCES:** 1. Silver BA, Bell WR. Cimetidine potentiation of the hypoprothrombinemic effect of warfarin. Ann Intern Med 1979 Mar;90(3):348-9. 2.Wallin BA, Jacknowitz A, Raich PC. Cimetidine and effect of warfarin. Ann Intern Med 1979 Jun;90(6):993. 3.Serlin MJ, Sibeon RG, Breckenridge AM. Lack of effect of ranitidine on warfarin action. Br J Clin Pharmacol 1981 Dec;12(6):791-4. 4.Kerley B, Ali M. Cimetidine potentiation of warfarin action. Can Med Assoc J 1982 Jan 15;126(2):116. 5.Desmond PV, Mashford ML, Harman PJ, Morphett BJ, Breen KJ, Wang YM. Decreased oral warfarin clearance after ranitidine and cimetidine. Clin Pharmacol Ther 1984 Mar; 35(3): 338-41. 6. Toon S, Hopkins KJ, Garstang FM, Rowland M. Comparative effects of ranitidine and cimetidine on the pharmacokinetics and pharmacodynamics of warfarin in man. Eur J Clin Pharmacol 1987;32(2):165-72. Press Return to Continue or "^" to Exit: Professional Monograph Drug Interaction with WARFARIN 5MG TAB and CIMETIDINE 300MG TAB 7.Cournot A, Berlin I, Sallord JC, Singlas E. Lack of interaction between nizatidine and warfarin during chronic administration. J Clin Pharmacol 1988 Dec;28(12):1120-2. 8.Hussey EK, Dukes GE. Do all histamine2-antagonists cause a warfarin drug interaction?. DICP 1989 Sep;23(9):675-9. 9.Hunt BA, Sax MJ, Chretien SD, Gray DR, Frank WO, Lalonde RL. Stereoselective alterations in the pharmacokinetics of warfarin enantiomers with two cimetidine dose regimens. Pharmacotherapy 1989; 9(3):184. 10.Baciewicz AM, Morgan PJ. Ranitidine-warfarin interaction. Ann Intern Med 1990 Jan 1;112(1):76-7. Copyright 2012 First DataBank, Inc.

Enter RETURN to continue or '^' to exit:

Display Professional Interaction monograph? N// O

# 5. Maintenance Options

# 5.1. Unit Dose

All of the Unit Dose Maintenance Options are located on the Unit Dose Medications menu.

# 5.1.1. Edit Inpatient User Parameters [PSJ UEUP]

The *Edit Inpatient User Parameters* option allows users to edit various Inpatient User parameters. The prompts that will be encountered are as follows:

• "PRINT PROFILE IN ORDER ENTRY:"

Enter **YES** for the opportunity to print a profile after entering Unit Dose orders for a patient.

• "INPATIENT PROFILE ORDER SORT:"

This is the sort order in which the Inpatient Profile will show inpatient orders. The options will be sorted either by medication or by start date of order. Entering the words "**Medication Name**" (or the number **0**) will show the orders within schedule type (continuous, One-time, and then PRN) and then alphabetically by drug name. Entering the words "**Start Date of Order**" (or the number **1**) will show the order chronologically by start date, with the most recent dates showing first and then by schedule type (continuous, One-time, and then PRN).

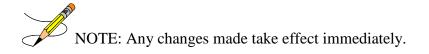
**Note**: The Profile first shows orders by status (active, non-verified, and then non-active).

• "LABEL PRINTER:"

Enter the device on which labels are to be printed.

• "USE WARD LABEL SETTINGS:"

Enter **YES** to have the labels print on the printer designated for the <u>ward</u> instead of the printer designated for the <u>pharmacy</u>.



# 5.1.2. Edit Patient's Default Stop Date [PSJU CPDD]

This option is locked with the PSJU PL key.

The "UD DEFAULT STOP DATE/TIME:" prompt accepts the date and time entry to be used as the default value for the STOP DATE/TIME of the Unit Dose orders during order entry and renewal processes. This value is used only if the corresponding ward parameter is enabled. The order entry and renewal processes will sometimes change this date and time.

**Note**: If the Unit Dose order, being finished by the user, is received from CPRS and has a duration assigned, the UD DEFAULT STOP DATE/TIME is displayed as the Calc Stop date/time.

When the SAME STOP DATE ON ALL ORDERS parameter is set to yes, the module will assign a default stop date for each patient. This date is initially set when the first order is entered for the patient. A new default stop date is assigned for the patient when an order is renewed and the order's stop date plus three days is greater than the current default stop date. This date is shown as the default value for the stop date of each order entered for the patient. However, if a day or dose limit exists for the selected Orderable Item, and the limit is less than the default stop date, the earlier stop date and time will be displayed.

# 5.2. IV

All of the IV Maintenance Options are located on the *IV Menu* option. Non-Standard Schedules is not an option on a menu, but is listed here for informational purposes.

# 5.2.1. Change Report/Label Devices (IV) [PSJI DEVICE]

The *Change Report/Label Devices (IV)* option allows the user to change the print output devices. When the user first signs into the IV module, the current default devices will be shown. This option <u>does not</u> change the default devices that are defined in the LABEL device or REPORT device site parameters, but will queue the report to the selected device.

This would be useful if the user wishes to print a short report to the screen. The new settings will remain unless the user changes them again or exits the system, at which time the settings will revert to the output devices defined in the site parameters.

# 5.2.2. Change to Another IV Room (IV) [PSJI CHANGE]

The *Change to Another IV Room (IV)* option allows the user to change from one IV room to another. This option can be selected from the main *IV Medications Menu*, which allows the user to change IV rooms, without having to leave and re-enter the IV module, while entering orders in different IV rooms. Once the new IV room has been selected, the current IV label and report devices, as defined in the site parameters, are displayed. However, if the IV label and/or report device has not been defined in the site parameters, the user must select the IV label and/or report device for the output.

(This page included for two-sided copying.)

# 6. Pick List Menu [PSJU PLMGR]

All options under the *PIck List Menu* are locked with the PSJU PL key.

### **Example: Pick List Menu**

Select Unit Dose Medications Option: **PI**ck List Menu Select PIck List Menu Option: ? ENter Units Dispensed EXtra Units Dispensed Pick List RRS Report Returns RPL Reprint Pick List Send Pick List to ATC Update Pick List

# 6.1. Plck List [PSJU PL]

The *PIck List Menu* option is used to create the Pick List report. When selecting this option, the user will encounter several prompts.

- "WARD GROUP:" the ward group for which the pick list is to be run. Only pharmacytype ward groups are selectable.
- "START DATE/TIME:" the start date and time of the pick list. This is the date and time the nurses will start administering the drugs from this pick list. The user is only prompted for the start date/time on the first pick list run for each ward group. For each pick list run afterwards, the *Pick List* option automatically sets the start date/time as one minute past the stop date/time of the previous pick list.
- "STOP DATE/TIME:" the stop date and time of the pick list. This is the date and time the nurses will stop administering the drugs from this pick list (and start using the next one). The stop date is automatically calculated by the "LENGTH OF PICK LIST (in hours):" parameter located in the *Ward Groups* option under the *SUPervisor's Menu* option.

Each pick list is normally sorted by the following patient information:

- TEAM The administering team (cart).
- WARD The wards found under the selected ward group.

- ROOM-BED The room and bed the patient is currently occupying.
- PATIENT NAME Patients on the wards in the selected ward group.

And for each patient, the orders are sorted by:

- SCHEDULE TYPE The schedule type of the patient's orders.
- DRUG NAME The names of each drug in the patient's orders. If a nurse has verified an order, but it has not been verified by a pharmacist, and no Dispense Drugs have been chosen, the Orderable Item will print. Otherwise, the pick list will print the Dispense Drug.



**Note:** The way the pick list sorts the patient information can be manipulated for each ward. If no data is entered into the INPATIENT WARD PARAMETERS file, the pick list will not sort by TEAM. By editing the corresponding ward parameters, the supervisor can choose not to sort by WARD, to sort by BED-ROOM instead of ROOM-BED, or not to sort by either ROOM or BED.

In addition to the previous sort information, the pick list will show (for each order):

- DOSAGE ORDERED
- MED ROUTE
- SCHEDULE
- ADMIN TIMES (if entered)
- SPECIAL INSTRUCTIONS (if entered)
- START and STOP DATE/TIMES
- UNITS PER DOSE
- UNITS NEEDED
- UNITS DISPENSED

The UNITS NEEDED are calculated by the pick list. Under the "Units Needed" column for an order, the pharmacist will see a number or one of the following codes:

- HD the order has been placed on hold.
- NV the order has been verified by a nurse, but not by a pharmacist.
- OE the order was being edited at the time the pick list was run.
- OI the order is invalid because of missing or invalid data.
- SM the order is a SELF MED.
- WS the drug is a Ward Stock item or a Controlled Substance.

When a patient has orders that have expired or have been discontinued within 24-hours prior to the start date/time, those orders will show either before or after the active orders. This will depend on how the "PRINT NON-ACTIVE ORDERS FIRST" option is set-up in the *Ward Groups* option under the *SUPervisor's Menu*.

For each order that can be dispensed through the ATC, the words ATC will print beside the drug name. Please note that any orders that have fractional units per dose, units needed/dispensed greater than 999, or orders for which units cannot be determined, cannot be sent to the ATC.

The pick list will start a new page for each team, and if sent to a printer, will print "Filled by:" and "Checked by:" lines for signatures after each team.

As with most other Unit Dose reports, the pick list can be queued, but it has an added feature unique to the *Pick List* option. After the pick list has been queued, the "DEVICE:" prompt will be displayed; if a caret (^) or period (.) is entered instead of a device, the pick list will still run and compile its data but will not be printed. This is most useful if the user does not need a printout until after an update has been run. The *RPL Reprint Pick List* option may also be used to print the compiled pick list.

If the start date of the last pick list run for a ward group has not passed, the user can <u>re-run</u> the pick list. After selecting the ward group, the *Pick List* option will automatically ask if the pick list is to be re-run. The user will then be able to enter a new stop date. Re-running a pick list deletes all of the old data and recalculates all of the orders. The user can also update the pick list as long as the start date has not passed.

### **Example: Pick List Report**

#### **Example: Pick List (continued)**

(101) PICK LIST REPORT 02/25/01 21:56 Ward group: TEAM 2 GROUP Page: 1 For 02/21/01 21:56 through 02/23/01 21:55 Team: GENERAL MED ONE Room-Bed Patient Units Units ST U/D Needed Disp'd Medication \_\_\_\_\_ PSJPATIENT5, FIVE (0005): A-1 2 6 LORAZEPAM 1MG TAB С Give: 2MG ORAL TID 09-13-17 Start: 02/20/01 17:00 Stop: 02/22/01 24:00 2 4 ------METHYLDOPA 500MG TAB С Give: 1000MG ORAL BID 09-17 Start: 02/20/01 17:00 Stop: 02/22/01 24:00 \_\_\_\_\_ WARFARIN 2MG TABS С 1 1 Give: 2MG ORAL QPM 21 Start: 02/20/01 21:00 Stop: 02/22/01 24:00 A-2 PSJPATIENT6,SIX (0006): No orders found for this patient. (101) PICK LIST REPORT 02/25/01 21:56 Ward group: TEAM 2 GROUP For 02/21/01 21:56 through 02/23/01 21:55 Team: GENERAL MED TWO Room-Bed Patient Units Units ST U/D Needed Disp'd Medication \_\_\_\_\_ B-12 PSJPATIENT1, ONE (0001): ALLOPURINOL 100MG S.T. С 1 6 Give: 100MG ORAL Q6H 02-08-14-20 Start: 02/22/01 14:00 Stop: 02/24/01 24:00 \_\_\_\_\_ 1 ASPIRIN BUFFERED 325MG TAB С 1 Give: 325MG ORAL QDAILY 1440 Start: 02/20/01 14:40 Stop: 02/22/01 24:00 \_\_\_\_\_ ASPIRIN BUFFERED 325MG TAB С 2 0 Give: 650MG PO QDAILY 1440 Start: 02/26/01 14:40 Stop: 02/25/01 21:24 TESTING

-----report continues-----

**Example: Pick List (continued)** 

\_\_\_\_\_ Give: 650MG ORAL QDAILY ASPIRIN BUFFERED 325MG TAB 2 HD \_\_\_\_ 1440 Start: 02/26/01 14:40 Stop: 02/28/01 24:00 \_\_\_\_\_ 1 0 ATROPINE 0.4MG H.T. С Give: 0.8MG ORAL QDAILY 1440 Start: 02/24/01 14:40 Stop: 02/25/01 21:23 \_\_\_\_\_ 1 3 \_\_\_\_ BACLOFEN 10MG TABS С CLOFEN IUMG TABS Give: 10MG ORAL Q12H 0900-2100 Start: 02/22/01 21:00 Stop: 02/24/01 24:00 \_\_\_\_\_ \_\_\_\_\_ -----FLUPHENAZINE 0.5MG/ML ELIXIR (OZ) C 1 1 Give: 1MG/2ML ORAL QDAILY 1440 Start: 02/23/01 14:40 Stop: 02/25/01 21:23 \_\_\_\_\_ MULTIVITAMIN TABLETS R 1 0 \_ Give: 1 TABLET IV QDAILY 1440 Start: 02/26/01 14:40 Stop: 02/28/01 24:00 ----- WARD: 1 EAST -----в-1 PSJPATIENT7,SEVEN (0007): No orders found for this patient. \_\_\_\_\_ \_\_\_\_\_ \_\_\_\_\_ \_\_\_\_\_ FILLED BY: CHECKED BY:

# 6.2. ENter Units Dispensed [PSJU PLDP]

The *ENter Units Dispensed* option allows the pharmacist to enter units actually dispensed to the cart for each selected pick list. The pharmacist can even enter the units dispensed for a pick list that has been run, but for which the start time has not yet come.

The user can choose the length of patient profile needed to view. The long profile lists all orders, while the short profile lists only active orders. The user will be asked to select the order on which an action is to be taken.

Note: If an update is run after units dispensed are entered, the units dispensed are lost for those orders actually updated.

The user will be prompted, "DO YOU WANT TO SEE PRN MEDS ONLY?". If the user answers **YES**, only those orders that have PRN as a SCHEDULE TYPE or PRN as part of the schedule will be shown.

This report will print the orders in the sequence that they are printed in the pick list. When using this option, the pharmacist should have a printed copy of the selected pick list, marked with the units dispensed. For each order, the drug name and the number of units needed will be shown. If the units needed show as a code on the printed copy (e.g., **HD** for order placed on hold), they will show as 0 (zero) in this option.

For each order that does not have a WS or ATC or OI code, the pharmacist will be prompted to enter the actual number of units dispensed. There are a variety of ways to facilitate this process, especially if the units dispensed is the same as the units needed:

- If the units dispensed is the same as the units needed, simply press **<Enter>**. The units needed will be accepted as the units dispensed.
- If the pharmacist wants to skip over to the next patient, enter a caret <^>. If the user wants to skip to a specific patient enter a caret and the first few letters of the patient's last name <^XXXX>. Enter two carets <^^> to jump to the next team. Enter three carets <^^^> to jump to the end of the pick list. Any orders skipped over will use the units needed as the units dispensed when the pick list is filed away.

Once the pharmacist has reached the end of the pick list, the prompt, "ARE YOU FINISHED WITH THIS PICK LIST? YES//" will be displayed. By entering **N** here, the same pick list is displayed again, giving the pharmacist the chance to edit the data just entered. Simply press **<Enter>** at this prompt when finished with the pick list.

Once the pharmacist has finished with a pick list, the prompt, "MAY I FILE THE DATA IN THIS PICK LIST AWAY? NO//" is displayed. Enter N (or press **<Enter>**) if the need to enter or edit the data at a later date is desired. Enter Y if no more data is to be entered or edited. When a pick list is filed away, the data is placed in the respective patients' orders and in a file used for printing cost reports. If an order does not have the units dispensed entered, the units needed value is used.

#### **Example: Enter Units Dispensed Report**

```
Select PIck List Menu Option: ENter Units Dispensed
 Select WARD GROUP or PICK LIST: <Enter> TEAM 2 GROUP PHARMACY
    1 From: 05/12/96 09:01 Through: 05/14/96 09:00

        2
        From:
        05/14/96
        09:01
        Through:
        05/16/96
        09:00

        3
        From:
        05/16/96
        09:01
        Through:
        05/18/96
        09:00

        4
        From:
        05/18/96
        09:01
        Through:
        05/20/96
        09:00

        5
        From:
        05/20/96
        09:01
        Through:
        08/27/98
        06:00

        6
        From:
        08/27/98
        06:01
        Through:
        08/29/98
        06:00

        7
        From:
        08/29/98
        06:01
        Through:
        08/31/98
        06:00

    8 From: 08/31/98 06:01 Through: 04/06/99 11:17

        9
        From:
        04/06/99
        11:18
        Through:
        04/08/99
        11:17

        10
        From:
        04/08/99
        11:18
        Through:
        04/10/99
        11:17

        11
        From:
        04/10/99
        11:18
        Through:
        04/12/99
        11:17

      12
      From: 04/12/99
      11:18
      Through: 04/14/99
      11:17

      13
      From: 04/14/99
      11:18
      Through: 04/14/99
      11:17

      14
      From: 04/14/99
      15:01
      Through: 04/14/99
      15:00

      15
      From: 04/16/99
      15:01
      Through: 02/21/01
      21:55

  16 From: 02/21/01 21:56 Through: 02/23/01 21:55
Select 1 - 16: 16
Do you want to see PRN meds only? No// <Enter> (No)
TEAM: GENERAL MED ONE
                                                   WARD: GEN MED
                                           PSJPATIENT5, FIVE (0005)
         ROOM-BED: A-1
METHYLDOPA 500MG TAB
                                                                             NEEDED: 6 DISPENSED: 2
                                                                             NEEDED: 4 DISPENSED: 4
NEEDED: 1 DISPENSED: 1
          ROOM-BED: A-2
                                                     PSJPATIENT,SIX
                                                                                      (0006)
                                  (NO ORDERS)
TEAM: GENERAL MED TWO
                                                                          WARD: 1 EAST
                                     PSJPATIENT1, ONE (0001)
         ROOM-BED: B-4
ALLOPURINGE 100
ASPIRIN BUFFERED 325MG TAB
ASPIRIN BUFFERED 325MG TAB
ASPIRIN BUFFERED 325MG TAB
DEPORTNE 0.4MG H.T.
ALLOPURINOL 100MG S.T.
                                                                             NEEDED: 6
                                                                                                     DISPENSED:
                                                                                                                              6
                                                                             NEEDED: 1
                                                                                                     DISPENSED:
                                                                                                                              1
                                                                           NEEDED: 0 DISPENSED: 0
                                                                           NEEDED: HD DISPENSED: HD
                                                                           NEEDED: 0 DISPENSED: 0
NEEDED: 3 DISPENSED: 3
FLUPHENAZINE 0.5MG/ML ELIXIR (OZ) NEEDED: 1 DISPENSED: 1
                                                                             NEEDED: 0 DISPENSED: 0
MULTIVITAMIN TABLETS
         ROOM-BED: B-1
                                        PSJPATIENT7, SEVEN (0007)
                                     (NO ORDERS)
ARE YOU FINISHED WITH THIS PICK LIST? Yes// <Enter> (Yes)
MAY I FILE THE DATA IN THIS PICK LIST AWAY? No// <Enter> (No)
```

# 6.3. EXtra Units Dispensed [PSJU EUD]

The *EXtra Units Dispensed* option allows the pharmacist to enter the number of extra units dispensed for an order, and is used when the nurse on the ward has medications that have been destroyed, lost, etc. and replacements are dispensed. Any data entered here is included in the various cost reports.

The user can choose the length of patient profile needed to view. The long profile lists all orders, but the short profile lists only active orders. The user will be asked to select the order on which an action is to be taken.

If the site is using an ATC for the dispensing of Unit Dose medications, the user will be given the opportunity to use the ATC to dispense any extra units entered for medication designated for the ATC. The prompt "DO YOU WANT TO DISPENSE THESE EXTRA UNITS THROUGH THE ATC: NO//" is displayed. The default is **NO**, but the user can enter **Y** or **YES** for the drug to be dispensed through the ATC.



**Note:** Pick lists are filed away when the user exits this option. Please allow approximately two hours for data to be entered before running any cost reports.

### Example: Extra Units Dispensed Report

```
Select PIck List Menu Option: EXtra Units Dispensed
Select PATIENT: PSJPATIENT1,ONE
                                   000-00-0001 08/18/20
                                                             1 EAST
SHORT, LONG, or NO Profile? SHORT// <Enter> SHORT
02/25/01 22:00
                     VAMC: ALBANY (500)
                        JPATIENT1,ONE Ward: 1 EAST
PID: 000-00-0001 Room-Bed: B-12
             - - - - -
PSJPATIENT1, ONE
                                              Admitted: 05/03/00
   Sex: MALE
    Dx: TESTING
  CrCL: <Not Found>
                                               BSA (m2): ____
Allergies: No Allergy Assessment
 ADR:
                - - - - - - - - A C T I V E - -
  1 ASPIRIN TAB
                                              C 02/26 02/28 A
  Give: 650MG ORAL QDAILY
2 MULTIVITAMINS TAB
  2 MULTIVITAMINS TAB R 02/26 02/28 A
Give: 1 TABLET IV QDAILY
- - - - - RECENTLY DISCONTINUED/EXPIRED (LAST 24 HOURS) - - - - - -
         Give: 1GM/1VIAL IVPB 3ID
 3 CEFAZOLIN INJ
Select ORDERS 1-3: 1
ASPTRIN
Give: 650MG ORAL QDAILY
Dispense drug: ASPIRIN BUFFERED 325MG TAB (U/D: 2)
EXTRA UNITS DISPENSED: 3
Select PATIENT: <Enter>
Select PIck List Menu Option:
```

# 6.4. Report Returns [PSJU RET]

The *Report Returns* option allows the pharmacist to enter the number of returned units into the medication order record. Units can be returned when a patient is discharged or when the medication is discontinued, for example. Usually positive numbers are entered; however the system will allow negative numbers to be entered to allow for corrections. Any data entered here is reflected in the various cost reports.

Only active, discontinued, or expired orders are selectable. Once the user selects the patient, the system prompts to choose the length of patient profile needed to view. The profile will list the orders for that patient. The user can then select the order(s) needed to enter returns.

### **Example: Reporting Medication Returns**

Select PIck List Menu Option: RRS Report Returns Select PATIENT: **PSJPATIENT1, ONE** 000-00-0001 08/18/20 1 EAST SHORT, LONG, or NO Profile? SHORT// <Enter> SHORT 02/25/01 22:02 VAMC: ALBANY (500) \_ \_ \_ \_ \_ \_ \_ \_ \_ \_ \_ \_ \_ \_ \_ \_ \_ \_ \_ PSJPATIENT1,ONE Ward: 1 EAST PID: 000-00-0001 Room-Bed: B-12 Ht(cm): \_\_\_\_\_( DOB: 08/18/20 (80) Wt(kg): Admitted: 05/03/00 Sex: MALE Dx: TESTING CrCL: <Not Found> BSA (m2): Allergies: No Allergy Assessment ADR: \_ \_ \_ \_ - - - - - - - - - - A C T I V E - - - - -1 ASPIRIN TAB C 02/26 02/28 A Give: 650MG ORAL QDAILY MULTIVITAMINS TAB 2 R 02/26 02/28 A Give: 1 TABLET ORAL QDAILY - - - - RECENTLY DISCONTINUED/EXPIRED (LAST 24 HOURS) - - - - - -3 CEFAZOLIN INJ C 03/03 03/09 DE Give: 1GM/1VIAL IVPB 3ID Select ORDERS 1-2: 1 \_\_\_\_\_ ASPIRIN Give: 650MG ORAL QDAILY Dispense drug: ASPIRIN BUFFERED 325MG TAB (U/D: 2) RETURNS: 1 Select PATIENT: <Enter> Select PIck List Menu Option:

# 6.5. Reprint Pick List [PSJU PLRP]

The *Reprint Pick List* option allows the pharmacist to print or reprint any pick list or pick list update previously run. This option does not recalculate any data; it simply reprints the pick list. If the pick list selected has had an update run for it, the choice of printing the entire pick list or only the last update run will be given. The entire pick list will include any data generated from an update. Any dispensed units that have been entered will also print.

### **Example: Reprint Pick List**

```
Select PIck List Menu Option: RPL Reprint Pick List
Select WARD GROUP or PICK LIST: <Enter> TEAM 2 GROUP PHARMACY
        From: 05/12/96 09:01
                                                     Through: 05/14/96 09:00
   1
   2 From: 05/12/96 09:01 Through: 05/14/96 09:00
2 From: 05/14/96 09:01 Through: 05/16/96 09:00
   3 From: 05/16/96 09:01 Through: 05/18/96 09:00

        4
        From:
        05/18/96
        09:01
        Through:
        05/20/96
        09:00

        5
        From:
        05/20/96
        09:01
        Through:
        08/27/98
        06:00

   6 From: 08/27/98 06:01 Through: 08/29/98 06:00

        7
        From:
        08/29/98
        06:01
        Through:
        08/31/98
        06:00

        8
        From:
        08/31/98
        06:01
        Through:
        04/06/99
        11:17

        9
        From:
        04/06/99
        11:18
        Through:
        04/08/99
        11:17

  10 From: 04/08/99 11:18 Through: 04/10/99 11:17

        11
        From:
        04/10/99
        11:18
        Through:
        04/12/99
        11:17

        12
        From:
        04/12/99
        11:18
        Through:
        04/14/99
        11:17

        13
        From:
        04/14/99
        11:18
        Through:
        04/14/99
        15:00

 14From:04/14/9915:01Through:04/16/9915:0015From:04/16/9915:01Through:02/21/0121:5516From:02/21/0121:56Through:02/23/0121:55
Select 1 - 16: 16
Select PATIENT to start from (optional): PSJPATIENT1,ONE PSJPATIENT1,ONE 8-18-20
        ASIAN OR PACIFIC ISLANDER 00000001 YES MILITARY RETIREE
Select PRINT DEVICE: 0;80;999999
...one moment, please...
-----report continues-----
```

### **Example: Reprint Pick List (continued)**

(101) PICK LIST REPORT 02/25/01 22:04 Ward group: TEAM 2 GROUP For 02/21/01 21:56 through 02/23/01 21:55 Team: GENERAL MED TWO Room-Bed Patient Units Units ST U/D Needed Disp'd Medication \_\_\_\_\_ \_\_\_\_\_ ------ WARD: 1 EAST ------B-12 PSJPATIENT1, ONE (0001): С ALLOPURINOL 100MG S.T. 1 6 6 Give: 100MG ORAL Q6H 02-08-14-20 Start: 02/22/01 14:00 Stop: 02/24/01 24:00 С 1 1 1 ASPIRIN BUFFERED 325MG TAB Give: 325MG ORAL QDAILY 1440 Start: 02/20/01 14:40 Stop: 02/22/01 24:00 \_\_\_\_\_ 1 0 0 ATROPINE 0.4MG H.T. С Give: 0.8MG ORAL QDAILY 1440 Start: 02/24/01 14:40 Stop: 02/25/01 21:23 C 1 3 3 Give: 10MG ORAL Q12H BACLOFEN 10MG TABS 0900-2100 Start: 02/22/01 21:00 Stop: 02/24/01 24:00 \_\_\_\_\_ -----1 1 1 FLUPHENAZINE 0.5MG/ML ELIXIR (OZ) C Give: 1MG/2ML ORAL QDAILY 1440 Start: 02/23/01 14:40 Stop: 02/25/01 21:23 -----0 MULTIVITAMIN TABLETS 1 0 Give: 1 TABLETS R 1440 Start: 02/26/01 14:40 Stop: 02/28/01 24:00 B-1 PSJPATIENT7, SEVEN (0007): No orders found for this patient. \_\_\_\_\_ FILLED BY: CHECKED BY:

# 6.6. Send Pick List To ATC [PSJU PLATCS]

The *Send Pick List To ATC* option allows the pharmacist to send pick lists to the ATC, a dispensing machine for Unit Dose medications. Once the option has been entered, the user is asked to select the ward group to activate. Once the ward group is selected, the pick list needed to send to the ATC must be chosen. The pharmacist can only send the pick lists that have not been filed away.

Note: Only those medications previously designated as ATC items will be sent to the ATC. The pharmacist can now send the Pick List to the ATC by admin date/time by going into the *SUPervisor's Menu/PARameters Edit Menu/Systems Parameters Edit* option and setting the ATC SORT PARAMETERS to ADMIN TIME or ATC MNEMONIC. Orders with a fractional units per dose, units needed/dispensed over 999, or orders for which units cannot be determined will not be sent to the ATC.

If, for whatever reason, the pick list sent to the ATC does not completely fill, the pharmacist can restart the pick list at the point in which the fill stopped. If a fill has aborted, the pharmacist will need to wait approximately 15 minutes before being able to restart the same pick list.



**Note:** If a site elects to send Pick Lists to the ATC machine by ADMIN TIME, the following change must be made to the ATC machine parameter: At the password screen, enter **<F8>** for system parameter. Next, select the SORT parameter. The choices will be Time or Medication. Select Medication and press **<Enter>**.

# 6.7. Update Pick List [PSJU PLUP]

The *Update Pick List* option allows the pharmacist to update a pick list that has previously been run, but has not yet become active. Updating a pick list adds any new orders and any orders that have been edited since the pick list was first run.

The pharmacist will only be able to select ward groups that have a pick list for which the start date has not passed. The pharmacist can also select the pick list directly by its number, which prints in the upper left corner of every page of the pick list.

The user will enter  $\mathbf{P}$  to have the entire pick list, including the updated orders, print. Enter  $\mathbf{U}$  to have only the updated orders print. After the updated orders have printed, they are added to the original pick list.

If the pharmacist prints an update only, and has not queued the report, the prompt: "DO YOU NEED A REPRINT OF THIS UPDATE?" will appear. If the answer is **YES**, the report will prompt for a new device.

(This page included for two-sided copying.)

# 7. Production Options

All of the Production Options are located on the IV Menu option.

# 7.1. Ward List (IV) [PSJI WARD]

The *Ward List (IV)* option lists all active orders by patient within a ward. The module will predict how many doses are needed for a time period that is specified.

This option will calculate the number of doses due and when the doses are due for each active IV order. The Ward List <u>must</u> be run before the Manufacturing List, because the Manufacturing List is compiled from the Ward List or the updated Ward List (if updating is necessary). The standard sequence is to run a Ward List, send or take the list to the wards to compare against drugs on hand, update the Ward List from information gained on the ward, and then run the Manufacturing List. If a site chooses not to update the list, the Ward List must still be run.

When the Ward List is printed, the header on the sheet will show the date of ward list, the date and time of printing, types (i.e., admixtures, piggybacks, hyperals, chemos, or syringes), coverage time for each type, and manufacturing time for each type.

The coverage time shown gives the user some important information. For each type that is chosen, the coverage time is listed.

**Note:** PIGGYBACKS covering from FEB 24, 2001 12:00 to FEB 25, 2001 02:59. This Ward List will compile all active piggyback orders for the time frame between 12:00 noon and 02:59 a.m.

The Ward List will determine that a patient, with a Q8H order, will need two doses for this coverage period (e.g., at 13:00 and 21:00).

3	6	9	12	15	18	21	24
::	::::.	. : : : .	. : : :	. : : : .	. : : :	::.::	:
			13	3:00		21:00	

If any new orders are entered into the system after the Ward List has been run, the user will be instructed to print or suspend enough labels to get to the next coverage time since these orders were not included on this Ward List. For example, if a Q6H piggyback order was placed at 11:00 (administration times 01-07-13-19) and the Ward List shown above has been run, the labels for doses due at 1300, 1900, and 0100 are needed.

The program will check to see if the Ward List has been run and prompt the user to print or suspend three labels for those three doses.

The Ward List prints by ward and IV room, and within ward by type. It includes the patient name, room-bed, order information, stop date and time of the order, quantity needed, and the provider name.

### **Example: Ward List Report**

```
Select IV Menu Option: Ward List (IV)
Run ward list for DATE: TODAY// <Enter> (MAR 19, 2001)
    The manufacturing times on file are:
        114:00PIGGYBACKS covering 1600 to 1559.211:00ADMIXTURES AND PRIMARIES covering 0700 to 0659.312:00HYPERALS covering 1400 to 1359.
         4 14:00 SYRINGE covering 1400 to 1359.
5 14:00 CHEMOTHERAPY covering 1400 to 1359.
Enter manufacturing time(s): 1,2
WARD LIST FOR IV ROOM: TST ISC ROOM AT MAR 19,2001 Printed on : MAR 19,2001 11:32
ADMIXTURES covering from MAR 19,2001 07:00 MAR 20,2001 06:59 Manufacturing time:MAR 19,2001 11:00
PIGGYBACKS covering from MAR 19,2001 12:00 MAR 20,2001 11:59 Manufacturing time:MAR 19,2001 14:00
                                                             Otv
PSJPATIENT1, ONE 0.9% SODIUM CHLORIDE 100 ML
0001 [65] 100 ml/hr
B-12
           MVI 100 ML
                           MAR 20,2001 24:00 4 PSJPROVIDER,ONE
PSJPATIENT1, ONE 0.9% SODIUM CHLORIDE 1000 ML
0001 [64] INFUSE OVER 8 HOURS.
          QDAILY (09)
```

## 7.2. Update Daily Ward List (IV) [PSJI UP]

The Update Daily Ward List (IV) option allows the pharmacist to edit the doses to be manufactured for a specific patient and order number. It is not necessary to update the Ward List if the number of labels needed does not need to be modified. Using this option, the user can change the number of labels needed, discontinue an order, renew it, or put it on hold. (Of course, any action on the order will be reflected in the Activity Log.) The user can jump to any patient within a ward by using **^[PATIENT NAME]** (**^** alone means end this update).

**Note:** An asterisk (\*) will appear after the number of labels if the original default value has been edited/changed. The user must enter the appropriate number of labels to let the system know that the user has acknowledged the change in the original default value.

#### **Example: Update Daily Ward List**

Select IV Menu Option: UPdate Daily Ward List (IV) Edit list for: TODAY// <Enter> (MAR 19, 2001) The manufacturing times on file are: 1 14:00 PIGGYBACKS covering 1600 to 1559. 2 11:00 ADMIXTURES AND PRIMARIES covering 0700 to 0659. 3 12:00 HYPERALS covering 1400 to 1359. 4 14:00 SYRINGE covering 1400 to 1359. 5 14:00 CHEMOTHERAPY covering 1400 to 1359. Enter manufacturing time(s): 1,2 Enter a WARD, '^OUTPATIENT' or '^ALL': **^ALL** Patient: PSJPATIENT1, ONE (000-00-0001) Wt (kg): \_\_\_\_\_ (\_\_\_\_ Ward: 1 EAST Ht (cm): ( Status: ACTIVE \_\_\_\_\_ \*(1) Additives: Type: ADMIXTURE <DIN> POTASSIUM CHLORIDE 40 MEQ \*(2) Solutions: 0.9% SODIUM CHLORIDE 1000 ML \*(4) Start: 03/19/01 11:30 Duration: \*(3) Infusion Rate: 100 ml/hr Med Route: IV Stop: 03/26/01 24:00 \*(5) \*(6) \*(7) Schedule: Last Fill: 03/19/01 12:06 (8) Admin Times: \*(9) Provider: Quantity: 20 Provider: PSJPROVIDER,ONE [es] Cum. Doses: 21 (10) Other Print: (11) Remarks : Entry By: PSJPROVIDER, ONE Entry Date: 03/19/01 11:30 # of labels 20// <Enter> -----report continues----- Example: Update Daily Ward List (continued)

```
Patient: PSJPATIENT1, ONE (000-00-0001)
                                                     Wt (kg): ____ (___
  Ward: 1 EAST
                                                      Ht (cm):
                                                                     (
Status: ACTIVE
                                                      _____
*(1) Additives:
                                                      Type: PIGGYBACK
      MVI 10 ML
 (2) Solutions:
     0.9% SODIUM CHLORIDE 1000 ML
         Duration:
                                            * (4)
                                                    Start: 03/19/01 11:30
 (3) Infusion Rate: INFUSE OVER 10 MIN.
                                           *(6) Stop: 03/20/01 24:00
Last Fill: 03/19/01 12:06
*(5) Med Route: IVPB
*(7)
         Schedule: QID
(8) Admin Times: 09-13-17-21
                                                 Quantity: 4
* (9)
      Provider: PSJPROVIDER,ONE [es]
                                               Cum. Doses: 7
*(10)Orderable Item: MULTIVITAMINS INJ
      Instructions:
 (11) Other Print:
 (12) Remarks :
      Entry By: PSJPROVIDER, ONE
                                              Entry Date: 03/19/01 11:30
# of labels 4// 2
```

Select IV Menu Option:

# 7.3. Manufacturing List (IV) [PSJI MAN]

The *Manufacturing List (IV)* option produces a listing by additive and strength or solution, of all orders due to be mixed at a scheduled manufacturing time. The option compiles the updated Ward List into a Manufacturing List to organize the IV room workload more efficiently. IVs are separated by additive (for intermittent orders) or solution (for continuous orders) to help increase pharmacist productivity. The total number of admixtures, piggybacks, hyperals, chemotherapy, and syringes for each additive is shown, as well as how many belong to each patient.

The Ward List <u>must</u> be run before the Manufacturing List, because the Manufacturing List is compiled from the Ward List or the updated Ward List (if updating is necessary). The logical sequence is to run a Ward List, send or take the list to the wards to compare against drugs on hand, update the Ward List from information gained on the ward, and then run the Manufacturing List. If a site chooses not to update the Ward List, the Ward List must still be run.

**Note:** If the Manufacturing List is run, the scheduled labels will be printed in the order of the Manufacturing List (grouped by drug). If it is not run, the scheduled labels will be printed in the order of the Ward List.

### **Example: Manufacturing List**

Select IV Menu Option: MANufacturing List (IV) Run manufacturing list for DATE: TODAY// <Enter> (MAR 19, 2001) The manufacturing times on file are: 1 14:00 PIGGYBACKS covering 1600 to 1559.
 2 11:00 ADMIXTURES AND PRIMARIES covering 0700 to 0659. 3 12:00 HYPERALS covering 1400 to 1359. 4 14:00 SYRINGE covering 1400 to 1359. 5 14:00 CHEMOTHERAPY covering 1400 to 1359. Enter manufacturing time(s): 1,2 MANUFACTURING LIST FOR IV ROOM: TST ISC ROOM AT MAR 19,2001 : MAR 19,2001 11:45 Printed on ADMIXTURE manufacturing time: MAR 19,2001 11:00 ADMIXTURES covering from MAR 19,2001 07:00 to MAR 20,2001 06:59 Totals Lot #'s Order -------\_\_\_\_\_ \*\*\* ADMIXTURES \*\*\* 0.9% SODIUM CHLORIDE 100 ML Total: 20 POTASSIUM CHLORIDE 40 MEQ Lot#: in 0.9% SODIUM CHLORIDE 100 ML [65] PSJPATIENT1,ONE (0001) (1 EAST) 20 Lot#: \_\_\_\_ Overall Total: 20 MANUFACTURING LIST FOR IV ROOM: TST ISC ROOM AT MAR 19,2001 : MAR 19,2001 11:45 Printed on PIGGYBACK manufacturing time: MAR 19,2001 14:00 PIGGYBACKS covering from MAR 19,2001 12:00 to MAR 20,2001 11:59 Order Totals Lot #'s \_\_\_\_\_ \*\*\* PIGGYBACKS \*\*\* Total: 4 MVT 10 MT MVI 10 ML Lot#: in 0.9% SODIUM CHLORIDE 1000 ML in Lot#: [64] PSJPATIENT1, ONE (0001) (1 EAST) Overall Total: 4

# 7.4. RETurns and Destroyed Entry (IV) [PSJI RETURNS]

The *RETurns and Destroyed Entry (IV)* option will allow the pharmacist to enter the number of Recycled, Destroyed, and Cancelled IV bags per day in the IV room or satellite.

If a returned IV bag is no longer usable for any reason, it should be recorded as a Destroyed IV bag. If a returned IV bag is reusable, it should be recorded as a Recycled IV bag. If a label for an IV bag is printed but the IV bag is not made, then the IV bag should be recorded as a Cancelled IV bag.

All of the information needed to enter a Recycled, Destroyed, or Cancelled IV into the system is on the label of the IV bag. This information consists of a Bar Code ID, patient name, ward location, and order number. It should be noted that the internal order number of the order is printed on the top left corner of the label in brackets ([]) below the unique Bar Code ID. This number can be used to speed up the entry of returned and destroyed bags by skipping the patient profile and proceeding directly to the order view for that order number.

### Example: IV Label

*585V742*
[459] 0008 ONE NORTH 08/25/00 PSJPATIENT8,EIGHT 160-4
Total Volume: 1044
AMINOSYN 8.5% 500 ML D 50 W 500 ML SODIUM 40 MEQ CHLORIDE 70 MEQ POTASSIUM 43.33 MEQ CALCIUM 4.6 MEQ MAGNESIUM 4 MEQ SULFATE 4 MEQ ACETATE 2000 MG PHOSPHATE 10 MM MVI CONC 5 ML
Dose due at: 125 ml/hr 2[3]

In the example above, the internal number is four hundred fifty-nine (459).

#### **Example: Entering Returns and Destroyed Medications**

Select IV Menu Option: RETurns and Destroyed Entry (IV) Select PATIENT: **PSJPATIENT1, ONE** 000-00-0001 08/18/20 1 EAST Patient Information Feb 20, 2002@15:58:02 Page: 1 of 1 PSJPATIENT1, ONE Ward: 1 EAST JPATIENT1,ONE PID: 000-00-0001 Room-Bed: B-12 Ht(cm): ( ) DOB: 08/18/20 (80) Wt(kg): Sex: MALE Admitted: 05/03/00 Last transferred: \*\*\*\*\*\*\* Dx: TESTING Allergies/Reactions: No Allergy Assessment Remote: Adverse Reactions: Inpatient Narrative: Outpatient Narrative: Enter ?? for more actions PU Patient Record Update DA Detailed Allergy/ADR List NO New Order Entry IN Intervention Menu VP View Profile Select Action: View Profile// <Enter> View Profile SHORT, LONG, or NO Profile? SHORT// <Enter> SHORT IV Profile Feb 20, 2002@15:58:50 Page: 1 of 1 PSJPATIENT1, ONE Ward: 1 EAST Ht (cm): PID: 000-00-0001 Room-Bed: B-12 DOB: 08/18/20 (81) Wt(kg): Admitted: 09/10/01 Sex: MALE Dx: TESTING Last transferred: \*\*\*\*\*\*\* BSA (m2): CrCL: <Not Found> Additive Last fill Type Start Stop Stat # ----- A c t i v e ------1 POTASSIUM CHLORIDE FEB 20 15:55 #1 A 02/20 02/20 A XXXXXXXXXXX 35 MEQ in DEXTROSE 5% 1/2 NS 1000 ML 80 ml/ hr Enter ?? for more actions PI Patient Information PU Patient Record Update SO Select Order PU Patient Record Update NO (New Order Entry) Select Action: Quit// 1 \_\_\_\_\_ Patient: PSJPATIENT1,ONE Status: ACTIVE \*(1) Additives: Order number: 445 Type: ADMIXTURE POTASSIUM CHLORIDE XXXXXXXXXX 35 MEQ \*(2) Solutions: DEXTROSE 5% 1/2 NS 1000 ML Duration: \* (4) Start: 02/20/02 15:46 \*(3) Infusion Rate: 80 ml/hr \*(5) Med Route: IV \*( BCMA ORDER LAST ACTION: 02/20/02 15:50 Infusing\* \*(6) Stop: 02/20/02 24:00 \*(7) Schedule: (8) Admin Times: Schedule: Last Fill: 02/20/02 15:55 Quantity: Provider: PSJPROVIDER, ONE [es] \* (9) Cum. Doses: 1 (10) Other Print: (11) Remarks : Entry By: PSJPROVIDER, ONE Entry Date: 02/20/02 15:55 Enter RETURN to continue or '^' to exit: -----report continues-----

<b>I</b>						
Return IV Label	s	Feb 20, 2002@1	6:06:39	Page:	1 of	0
PSJPATIENT1, ONE	2	Ward: 1 EAS				
PID: 000-00-	-0001	Room-Bed: B-12	Ht(cm): Wt(kg):	(	)	
DOB: 08/18/2	20 (81)		Wt(kg):	(	)	
		XXXXXXXXXXX 35 ME NS 1000 ML 80 ml/1		02/20 A		
III DEAI	IRUSE J6 1/2 1	NS 1000 ML 00 ML/1	111			
	Lab	oels available fo:	r reprint			
		HLORIDE XXXXXXXXXX				
		1/2 NS 1000 ML				
	80 ml/hr					
2 7201146	2[3]	TIODIDE VVVVVVVVV	VV 25 MEO			
2. /39/440		HLORIDE XXXXXXXXXX 1/2 NS 1000 ML	aa si meq			
	80 ml/hr	1, 2 110 1000 112				
	3[3]					
3. 739V447		HLORIDE XXXXXXXXXX	XX 35 MEQ			
		1/2 NS 1000 ML				
+ Enter	80 ml/hr	actions				
		I Destroyed	CA Ca	ncelled		
		// RC Recycled				
Select from 1 -	- 3 or <return< td=""><td>N&gt; to select by B</td><td>CMA ID: 1</td><td></td><td></td><td></td></return<>	N> to select by B	CMA ID: 1			
Return TV Label	c	Feb 20 200201	6.07.46	Page	1 of	0
Return IV Label	7	Feb 20, 2002@1	Ψ	Page:	1 of	0
PSJPATTENT1.ONE	7	Ward: 1 EAS	Т			0
PSJPATTENT1.ONE	-0001		Ψ	(		0
PSJPATIENT1,ONE PID: 000-00-	-0001	Ward: 1 EAS	T Ht(cm):	(		0
PSJPATIENT1,ONE PID: 000-00- DOB: 08/18/2 POTASSI	2 -0001 20 (81) TUM CHLORIDE 2	Ward: 1 EAS Room-Bed: B-12	T Ht(cm): Wt(kg): Q C 02/20	(		0
PSJPATIENT1,ONE PID: 000-00- DOB: 08/18/2 POTASSI	2 -0001 20 (81) TUM CHLORIDE 2	Ward: 1 EAS' Room-Bed: B-12	T Ht(cm): Wt(kg): Q C 02/20	(		0
PSJPATIENT1,ONE PID: 000-00- DOB: 08/18/2 POTASSI in DEXT	2 20001 20 (81) 20 CHLORIDE 3 2ROSE 5% 1/2 1	Ward: 1 EAS Room-Bed: B-12 XXXXXXXXXX 35 ME NS 1000 ML 80 ml/1	T Ht(cm): Wt(kg): Q C 02/20 hr	( ( 02/20 A	)	
PSJPATIENT1,ONE PID: 000-00- DOB: 08/18/2 POTASSI in DEXT	2 0001 20 (81) 20 CHLORIDE 3 2ROSE 5% 1/2 N Lak	Ward: 1 EAS Room-Bed: B-12 XXXXXXXXX 35 ME NS 1000 ML 80 ml/1 pels available fo:	T Ht(cm): Wt(kg): Q C 02/20 hr r reprint	( ( 02/20 A	)	
PSJPATIENT1,ONE PID: 000-00- DOB: 08/18/2 POTASSI in DEXT	2 0001 20 (81) 20 State	Ward: 1 EAS Room-Bed: B-12 XXXXXXXXXX 35 ME NS 1000 ML 80 ml/1	T Ht(cm): Wt(kg): Q C 02/20 hr r reprint	( ( 02/20 A	)	
PSJPATIENT1,ONE PID: 000-00- DOB: 08/18/2 POTASSI in DEXT	2 0001 20 (81) 20 State	Ward: 1 EAS Room-Bed: B-12 XXXXXXXXX 35 ME NS 1000 ML 80 ml/1 Dels available fo: HLORIDE XXXXXXXXX	T Ht(cm): Wt(kg): Q C 02/20 hr r reprint	( ( 02/20 A	)	
PSJPATIENT1,ONE PID: 000-00- DOB: 08/18/2 POTASSI in DEXT 1. 739V446	2 -0001 20 (81) TOM CHLORIDE > TROSE 5% 1/2 N Lak POTASSIUM CH DEXTROSE 5% 80 ml/hr 3[3]	Ward: 1 EAS Room-Bed: B-12 XXXXXXXXX 35 MEG NS 1000 ML 80 ml/1 Dels available fo HLORIDE XXXXXXXXX 1/2 NS 1000 ML	T Ht(cm): Wt(kg): Q C 02/20 hr r reprint XX 35 MEQ	( ( 02/20 A	)	
PSJPATIENT1,ONE PID: 000-00- DOB: 08/18/2 POTASSI in DEXT 1. 739V446	2 -0001 20 (81) TOSE 5% 1/2 N POTASSIUM CH DEXTROSE 5% 80 ml/hr 3[3] POTASSIUM CH	Ward: 1 EAS Room-Bed: B-12 XXXXXXXXX 35 MEG NS 1000 ML 80 ml/l Dels available fo HLORIDE XXXXXXXXX 1/2 NS 1000 ML HLORIDE XXXXXXXXXX	T Ht(cm): Wt(kg): Q C 02/20 hr r reprint XX 35 MEQ	( ( 02/20 A	)	
PSJPATIENT1,ONE PID: 000-00- DOB: 08/18/2 POTASSI in DEXT 1. 739V446	2 -0001 20 (81) TOSE 5% 1/2 N POTASSIUM CH DEXTROSE 5% 80 ml/hr 3[3] POTASSIUM CH DEXTROSE 5%	Ward: 1 EAS Room-Bed: B-12 XXXXXXXXX 35 MEG NS 1000 ML 80 ml/1 Dels available fo HLORIDE XXXXXXXXX 1/2 NS 1000 ML	T Ht(cm): Wt(kg): Q C 02/20 hr r reprint XX 35 MEQ	( ( 02/20 A	)	
PSJPATIENT1,ONE PID: 000-00- DOB: 08/18/2 POTASSI in DEXT 1. 739V446	2 -0001 20 (81) TUM CHLORIDE 2 PROSE 5% 1/2 M POTASSIUM CH DEXTROSE 5% 80 ml/hr 3[3] POTASSIUM CH DEXTROSE 5% 80 ml/hr	Ward: 1 EAS Room-Bed: B-12 XXXXXXXXX 35 MEG NS 1000 ML 80 ml/l Dels available fo HLORIDE XXXXXXXXX 1/2 NS 1000 ML HLORIDE XXXXXXXXXX	T Ht(cm): Wt(kg): Q C 02/20 hr r reprint XX 35 MEQ	( ( 02/20 A	)	
PSJPATIENT1,ONE PID: 000-00- DOB: 08/18/2 POTASSI in DEXT 1. 739V446	2 -0001 20 (81) TOSE 5% 1/2 N POTASSIUM CH DEXTROSE 5% 80 ml/hr 3[3] POTASSIUM CH DEXTROSE 5%	Ward: 1 EAS Room-Bed: B-12 XXXXXXXXX 35 MEG NS 1000 ML 80 ml/l Dels available fo HLORIDE XXXXXXXXX 1/2 NS 1000 ML HLORIDE XXXXXXXXXX	T Ht(cm): Wt(kg): Q C 02/20 hr r reprint XX 35 MEQ	( ( 02/20 A	)	
PSJPATIENT1,ONE PID: 000-00- DOB: 08/18/2 POTASSI in DEXT 1. 739V446	2 -0001 20 (81) TUM CHLORIDE 2 PROSE 5% 1/2 M POTASSIUM CH DEXTROSE 5% 80 ml/hr 3[3] POTASSIUM CH DEXTROSE 5% 80 ml/hr	Ward: 1 EAS Room-Bed: B-12 XXXXXXXXX 35 MEG NS 1000 ML 80 ml/l Dels available fo HLORIDE XXXXXXXXX 1/2 NS 1000 ML HLORIDE XXXXXXXXXX	T Ht(cm): Wt(kg): Q C 02/20 hr r reprint XX 35 MEQ	( ( 02/20 A	)	
PSJPATIENT1,ONE PID: 000-00- DOB: 08/18/2 POTASSI in DEXT 1. 739V446 2. 739V447	2 -0001 20 (81) TROSE 5% 1/2 N Lak POTASSIUM CF DEXTROSE 5% 80 ml/hr 3[3] POTASSIUM CF DEXTROSE 5% 80 ml/hr 1[3]	Ward: 1 EAS Room-Bed: B-12 XXXXXXXXXX 35 ME NS 1000 ML 80 ml/l Dels available fo: HLORIDE XXXXXXXXX 1/2 NS 1000 ML HLORIDE XXXXXXXXXX 1/2 NS 1000 ML	T Ht(cm): Wt(kg): Q C 02/20 hr r reprint XX 35 MEQ	( ( 02/20 A	)	
PSJPATIENT1,ONE PID: 000-00- DOB: 08/18/2 POTASSI in DEXT 1. 739V446 2. 739V447 Enter	2 -0001 20 (81) TUM CHLORIDE > PROSE 5% 1/2 N POTASSIUM CH DEXTROSE 5% 80 ml/hr 3[3] POTASSIUM CH DEXTROSE 5% 80 ml/hr 1[3] c ?? for more	Ward: 1 EAS Room-Bed: B-12 XXXXXXXXXX 35 ME/ NS 1000 ML 80 ml/l Dels available fo: HLORIDE XXXXXXXXX 1/2 NS 1000 ML HLORIDE XXXXXXXXXX 1/2 NS 1000 ML	T Ht(cm): Wt(kg): Q C 02/20 hr r reprint XX 35 MEQ XX 35 MEQ	(( 02/20 A	)	
PSJPATIENT1,ONE PID: 000-00- DOB: 08/18/2 POTASSI in DEXT 1. 739V446 2. 739V447 2. 739V447 Enter RC Recycled	2 -0001 20 (81) TUM CHLORIDE > PROSE 5% 1/2 N POTASSIUM CH DEXTROSE 5% 80 ml/hr 3[3] POTASSIUM CH DEXTROSE 5% 80 ml/hr 1[3] c ?? for more	Ward: 1 EAS Room-Bed: B-12 XXXXXXXXX 35 MEG NS 1000 ML 80 ml/l Dels available for HLORIDE XXXXXXXXX 1/2 NS 1000 ML HLORIDE XXXXXXXXXX 1/2 NS 1000 ML actions F Destroyed	T Ht(cm): Wt(kg): Q C 02/20 hr r reprint XX 35 MEQ XX 35 MEQ	(( 02/20 A	)	
PSJPATIENT1,ONE PID: 000-00- DOB: 08/18/2 POTASSI in DEXT 1. 739V446 2. 739V447 Enter	2 -0001 20 (81) TUM CHLORIDE > PROSE 5% 1/2 N POTASSIUM CH DEXTROSE 5% 80 ml/hr 3[3] POTASSIUM CH DEXTROSE 5% 80 ml/hr 1[3] c ?? for more	Ward: 1 EAS Room-Bed: B-12 XXXXXXXXX 35 MEG NS 1000 ML 80 ml/l Dels available for HLORIDE XXXXXXXXX 1/2 NS 1000 ML HLORIDE XXXXXXXXXX 1/2 NS 1000 ML actions F Destroyed	T Ht(cm): Wt(kg): Q C 02/20 hr r reprint XX 35 MEQ XX 35 MEQ	(( 02/20 A	)	
PSJPATIENT1,ONE PID: 000-00- DOB: 08/18/2 POTASSI in DEXT 1. 739V446 2. 739V447 2. 739V447 Enter RC Recycled Select Item(s):	2 0001 20 (81) COM CHLORIDE > CROSE 5% 1/2 N POTASSIUM CH DEXTROSE 5% 80 ml/hr 3[3] POTASSIUM CH DEXTROSE 5% 80 ml/hr 1[3] c ?? for more DI c Quit// <b>DT</b>	Ward: 1 EAS Room-Bed: B-12 XXXXXXXXX 35 MEG NS 1000 ML 80 ml/l Dels available for HLORIDE XXXXXXXXX 1/2 NS 1000 ML HLORIDE XXXXXXXXXX 1/2 NS 1000 ML actions F Destroyed	T Ht(cm): Wt(kg): Q C 02/20 hr r reprint XX 35 MEQ XX 35 MEQ XX 35 MEQ	(( 02/20 A	)	
PSJPATIENT1,ONE PID: 000-00- DOB: 08/18/2 POTASSI in DEXT 1. 739V446 2. 739V447 2. 739V447 Enter RC Recycled Select Item(s):	2 -0001 20 (81) TUM CHLORIDE > TROSE 5% 1/2 N POTASSIUM CH DEXTROSE 5% 80 ml/hr 3[3] POTASSIUM CH DEXTROSE 5% 80 ml/hr 1[3] c ?? for more DI Quit// DT - 2 or <return< td=""><td>Ward: 1 EAS Room-Bed: B-12 XXXXXXXXX 35 ME NS 1000 ML 80 ml/l Dels available fo HLORIDE XXXXXXXXX 1/2 NS 1000 ML HLORIDE XXXXXXXXXX 1/2 NS 1000 ML ALORIDE XXXXXXXXX 1/2 NS 1000 ML Destroyed Destroyed</td><td>T Ht(cm): Wt(kg): Q C 02/20 hr r reprint XX 35 MEQ XX 35 MEQ XX 35 MEQ</td><td> (( 02/20 A</td><td>)</td><td></td></return<>	Ward: 1 EAS Room-Bed: B-12 XXXXXXXXX 35 ME NS 1000 ML 80 ml/l Dels available fo HLORIDE XXXXXXXXX 1/2 NS 1000 ML HLORIDE XXXXXXXXXX 1/2 NS 1000 ML ALORIDE XXXXXXXXX 1/2 NS 1000 ML Destroyed Destroyed	T Ht(cm): Wt(kg): Q C 02/20 hr r reprint XX 35 MEQ XX 35 MEQ XX 35 MEQ	(( 02/20 A	)	
PSJPATIENT1,ONE PID: 000-00- DOB: 08/18/2 POTASSI in DEXT 	2 -0001 20 (81) Lak POTASSIUM CH DEXTROSE 5% 1/2 N Lak POTASSIUM CH DEXTROSE 5% 80 ml/hr 1[3] Lak POTASSIUM CH DEXTROSE 5% 80 ml/hr 1[3] Lak POTASSIUM CH DEXTROSE 5% 80 ml/hr 1[3] 	Ward: 1 EAS Room-Bed: B-12 XXXXXXXXX 35 ME NS 1000 ML 80 ml/l Dels available fo HLORIDE XXXXXXXXX 1/2 NS 1000 ML HLORIDE XXXXXXXXXX 1/2 NS 1000 ML ALORIDE XXXXXXXXX 1/2 NS 1000 ML Destroyed Destroyed	T Ht (cm): Wt (kg): Q C 02/20 hr r reprint XX 35 MEQ XX 35 MEQ CA Ca CA Ca	(( 02/20 A 	)	

### Example: Entering Returns and Destroyed Medications (continued)

	= 1 00 0000016 00	4.7	-	1 6	0
Return IV Labels		41	Page:	1 OI	0
PSJPATIENT1, ONE PID: 000-00-0001	Ward: 1 EAST Boom-Bed: B-12	Ht (cm) ·	(	)	
DOB: 08/18/20 (81)	10011 200. 2 12	Wt(kq):	(		
				,	
POTASSIUM CHLORIDE	XXXXXXXXXX 35 MEQ	C 02/20	02/20 A		
in DEXTROSE 5% 1/2	NS 1000 ML 80 ml/hr				
T	bels available for rep	rint			
1. 739V447 POTASSIUM C	-				
	1/2 NS 1000 ML	~			
80 ml/hr					
1[3]					
Enter ?? for more	actions				
RC Recycled D		CA C	ancelled		
Select Item(s): Quit// <b>CA</b>	Cancelled				
Enter ward or ^OUTPATIENT:					
Enter ward of OUTPATIENT:	I LAGI // <b>(Enter)</b>				
Select from 1 - 1 or <retur< td=""><td>N&gt; to select by BCMA I</td><td>D: <enter< td=""><td>&gt;</td><td></td><td></td></enter<></td></retur<>	N> to select by BCMA I	D: <enter< td=""><td>&gt;</td><td></td><td></td></enter<>	>		
Enter a BCMA ID: 739V447	-				

**Example: Entering Returns and Destroyed Medications (continued)** 



Note: Only labels that have not been marked as Infusing, Given, Stopped, or Completed Recycled, Cancelled, or Destroyed.

# 7.5. Barcode ID – Return and Destroy (IV) [PSJI RETURN BY BARCODE ID]

The *Barcode ID* – *Return and Destroy (IV)* option allows the pharmacist to scan or enter the Bar Code ID from the specific IV label to recycle, cancel, or destroy those IV medications. This option will save the pharmacist time and assure that the correct labels are returned or destroyed.

### Example: Entering Barcode ID for Returns and Destroyed Medications

Select IV Menu Option: Barcode ID - Return and Destroy (IV) Enter action to take (Recycle/Cancel/Destroy): ? Enter a code from the list. Select one of the following: RECYCLE R CANCEL С D DESTROY Enter action to take (Recycle/Cancel/Destroy): **<Enter>** RECYCLE Scan Barcode to Recycle: 730V79 ...Invalid ID number. Please try again. Scan Barcode to Recycle: 739V81 PSJPATIENT1, ONE POTASSIUM CHLORIDE XXXXXXXXX 40 MEQ MULTIVITAMIN 10 ML DEXTROSE 10% 1000 ML Recycle: 739V81// <Enter> ...Done! Scan Barcode to Recycle:

# 8. Output Options

### 8.1. Unit Dose

Most of the Output Options are located under the *Reports Menu* option on the *Unit Dose Medications* menu. The other reports are located directly on the *Unit Dose Medications* menu.

### 8.1.1. PAtient Profile (Unit Dose) [PSJU PR]

The *PAtient Profile (Unit Dose)* option allows a user to print a profile (list) of a patient's orders for the patient's current or last (if patient has been discharged) admission, by group (**G**), ward (**W**), clinic (**C**), or patient (**P**). When group is selected, a prompt to select by ward group (**W**) or clinic group (**C**) displays. If the user's terminal is selected as the printing device, this option will allow the user to select any of the printed orders to be shown in complete detail, including the activity logs, if any.

### **Example: Patient Profile**

Select Unit Dose Medications Option: PAtient Profile (Unit Dose) Select by GROUP (G), WARD (W), CLINIC (C), or PATIENT (P): P Patient <Enter> Select PATIENT: PSJPATIENT1,ONE 000-00-0001 08/18/20 1 EAST Select another PATIENT: <Enter> SHORT, LONG, or NO Profile? SHORT// <Enter> SHORT Show PROFILE only, EXPANDED VIEWS only, or BOTH: PROFILE// <Enter> Select PRINT DEVICE: <Enter> NT/Cache virtual TELNET terminal U N I T D O S E PROFILE 09/13/00 16:20 SAMPLE HEALTHCARE SYSTEM

PSJPATIENT1,ONE Ward: 1 EAST PID: 000-00-0001 Room-Bed: B-12 DOB: 08/18/20 (80) Ht(cm): \_\_\_\_\_ (\_\_\_\_ Wt(kg): \_\_\_\_\_ (\_\_\_ Admitted: 05/03/00 Sex: MALE Dx: TESTING CrCL: <Not Found> BSA (m2): Allergies: No Allergy Assessment ADR: - - - - - - - - - - - - - A C T I V E - - - - -1 AMPICILLIN CAP C 09/07 09/21 A NF Give: 500MG PO QID ----NON-VERIFIED----Give: 2GM/2VIAL IVPB 3ID CEFAZOLIN INJ 2 - - - - - - RECENTLY DISCONTINUED/EXPIRED (LAST 24 HOURS) - - - - - - -Give: 1GM/1VIAL IVPB 3ID 3 CEFAZOLIN INJ View ORDERS (1-3): 1

-----report continues-----

### **Example: Patient Profile (continued)**

						_
Patient: PSJPATIENT1,ONE			Status:	ACTIVE		
Orderable Item: AMPICILLIN CAP						
Instructions:						
Dosage Ordered: 500MG						
Duration:				09/07/00		
Med Route: ORAL (PO)			Stop:	09/21/00	24:00	
Schedule Type: CONTINUOUS						
Schedule: QID						
Admin Times: 01-09-15-20						
Provider: PSJPROVIDER,ONE	[w]					
		(			Inactive	
Dispense Drugs		U/D	Disp'd	Ret'd	Date	
AMPICILLIN 500MG CAP		 1	0	0		
		-	0	0		
ORDER NOT VERIFIED						
Self Med: NO						
Entry By: PSJPROVIDER, ONE			Er	ntry Date	: 09/07/00	13:37

### 8.1.2. Reports Menu [PSJU REPORTS]

The *Reports Menu* option contains various reports generated by the Unit Dose package. All of these reports are <u>QUEUABLE</u>, and it is <u>strongly suggested</u> that these reports be queued when run.

### **Example: Reports Menu**

```
Select Unit Dose Medications Option: \ensuremath{\textbf{REP}}\xspaceorts Menu
Select Reports Menu Option: ?
   7
          7 Day MAR
   14
          14 Day MAR
        24 Hour MAR
   24
   AP1 Action Profile #1
   AP2 Action Profile #2
          AUthorized Absence/Discharge Summary
          Extra Units Dispensed Report
          Free Text Dosage Report
          INpatient Stop Order Notices
          Medications Due Worksheet
          Patient Profile (Extended)
```

### 8.1.2.1. 24 Hour MAR [PSJU 24H MAR]

The 24 Hour MAR option creates a report that can be used to track the administration of a patient's medications over a 24-hour period. The 24 Hour MAR report includes:

- Date/time range covered by the MAR using a four-digit year format
- Institution Name
- Ward/Clinic\*
- Patient demographic data
- Time line
- Information about each order

\*For Outpatients receiving Inpatient Medication orders in an appropriate clinic.

The order information consists of:

- Order date
- Start date
- Stop date
- Schedule type (a letter code next to the administration times)
- Administration times (will be blank if an IV order does not have a schedule)
- Drug name
- Strength (if different from that indicated in drug name)
- Medication route abbreviation
- Schedule
- Verifying pharmacist's and nurse's initials

The MAR is printed by group (G), ward (W), clinic (C), or patient (P). When group is selected, a prompt to select by ward group (W) or clinic group (C) displays. If the user chooses to print by patient, the opportunity to select more than one patient will be given. The system will keep prompting, "Select another PATIENT:". If a caret (^) is entered, the user will return to the report menu. When all patients are entered, press **<Enter>** at this prompt to continue.



**Note:** If the user chooses to select by ward, administration teams may be specified and the MAR may be sorted by administration team, and then by room-bed or patient name. The default for the administration team is ALL and multiple administration teams may be entered. If selecting by ward group, the MAR may be sorted by room-bed or patient name. When the report is printed by clinic or clinic group, and the order is for an outpatient, the report leaves Room/Bed blank.

When selecting by Ward, Ward Group, Clinic, or Clinic Group, the following prompts are included. All orders for a patient are grouped together by the patient's name, regardless of location.

### Select by Ward:

Select by GROUP (G), WARD (W), CLINIC (C), or PATIENT (P): **WARD** Include Clinic Orders?

Entering **YES** for Clinic Orders prints both ward and clinic orders for patients on a ward. Entering **NO** for Clinic Orders prints only the ward orders.

\_\_\_\_\_

### Select by Ward Group:

Select by GROUP (G), WARD (W), CLINIC (C), or PATIENT (P): **GROUP** Select by WARD GROUP (W) or CLINIC GROUP (C): **WARD** 

```
Include Clinic Orders?
```

Entering **YES** for Clinic Orders prints both ward and clinic orders for patients in a Ward Group. Entering **NO** for Clinic Orders prints only the ward orders for patients in a Ward Group.

\_\_\_\_\_

### **Select by Clinic:**

Select by GROUP (G), WARD (W), CLINIC (C), or PATIENT (P): CLINIC

Include Ward Orders?

Entering **YES** for Ward Orders prints both clinic and ward orders for patients in a clinic. Entering **NO** for Ward Orders prints only the clinic orders.

### **Select by Clinic Group:**

Select by GROUP (G), WARD (W), CLINIC (C), or PATIENT (P):  $\mbox{GROUP}$  Select by WARD GROUP (W) or CLINIC GROUP (C):  $\mbox{CLINIC}$ 

Include Ward Orders?

Entering **YES** for Ward Orders prints both clinic and ward orders for patients in a Clinic Group. Entering **NO** for Ward Orders prints only the clinic orders for patients in a Clinic Group. (This page included for two-sided copying.)

There are six medication choices. The user may select multiple choices of medications to be printed on the 24 Hour MAR. Since the first choice is ALL Medications, the user will not be allowed to combine this with any other choices. The default choice is "Non-IV Medications only" if:

- 1. The MAR ORDER SELECTION DEFAULT parameter was not defined.
- 2. Selection by Ward group.
- 3. Selected by patients and patients are from different wards.

The MAR is separated into two sheets. The first sheet is for continuous medications and the second sheet is for One-time and PRN medications. When the 24 Hour MAR with orders is run, both sheets will print for each patient, even though the patient might only have one type of order. The user can also print blank MARs and designate which sheets to print. The user can print continuous medication sheets only, PRN sheets only, or both. The blank MARs contain patient demographics, but no order data. Order information can be added manually or with labels.

Each sheet of the 24 Hour MAR consists of three parts:

- 1. The top part of each sheet contains the patient demographics.
- 2. The main body of the MAR contains the order information and an area to record the medication administration.
  - a. The order information prints on the left side of the main body, and is printed in the same format as on labels. Labels can be used to add new orders to this area of the MAR (Labels should <u>never</u> be placed over order information already on the MAR). Renewal dates can be recorded on the top line of each order.
  - b. The right side of the main body is where the actual administration is to be recorded. It is marked in one-hour increments for simplicity.
- 3. The bottom of the form allows space for signatures/titles, initials for injections, allergies, injection sites, omitted doses, reason for omitted doses, and initials for omitted doses.

At the "Enter START DATE/TIME for 24 Hour MAR:" prompt, indicate the date and the time of day, in military time, the 24 Hour MAR is to start, including leading and trailing zeros. The time that is entered into this field will print on the 24 Hour MAR as the earliest time on the time line. If the time is not entered at this prompt, the time will default to the time specified in the ward parameter, "START TIME OF DAY FOR 24 HOUR MAR:". If the ward parameter is blank, then the time will default to 0:01 a.m. system time.

Please keep in mind that the MAR is designed to print on stock 8 <sup>1</sup>/<sub>2</sub>" by 11" paper at 16 pitch (6 lines per inch).

**Note:** It is strongly recommended that this report be queued to print at a later time.

#### **Example: 24 Hour MAR Report**

Select Reports Menu Option: 24 Hour MAR Select the MAR forms: 3// ? Select one of the following: 1 Print Blank MARs only 2 Print Non-Blank MARs only 3 Print both Blank and Non-Blank MARs Select the MAR forms: 3// <Enter> Print both Blank and Non-Blank MARs Enter START DATE/TIME for 24 hour MAR: 090700@1200 (SEP 07, 2000@12:00) Select by GROUP (G), WARD (W), CLINIC (C), or PATIENT (P): PATIENT <Enter> Select PATIENT: PSJPATIENT1, ONE 000-00-0001 08/18/20 1 EAST Select another PATIENT: <Enter> Enter medication type(s): 2,3,6// ? 1. All medications 2. Non-IV medications only 3. IVPB (Includes IV syringe orders with a med route of IV or IVPB. All other IV syringe orders are included with non-IV medications). 4. LVPs 5. TPNs 6. Chemotherapy medications (IV) A combination of choices can be entered here except for option 1. e.g. Enter 1 or 2-4,5 or 2. Enter medication type(s): 2,3,6// 1 Select PRINT DEVICE: 0;132 NT/Cache virtual TELNET terminal -----report continues-----

NTINUOUS		r	24 HG	OUR MAR	09/07/2000			
Name: PID:	ALTHCARE SYSTEM PSJPATIENT1 000-00-0001 MALE	,ONE DOB: 08/18/1		Weight (kg): Height (cm):	(	) ) Ro	n 09/20/200 Loc: 1 EAS pom-Bed: B-12 ed: 05/03/200	Т
CrCL:	<pre>MALE <not found=""> No Allergy As</not></pre>			BSA (m2):		Admittee	a: 05/05/200	0 13
der Sta	rt Stop	Times	12 13 14 3	15 16 17 18 19 20	) 21 22 23 24	01 02 03 04 0	5 06 07 08 0	9 10 3
I	I							
	 I							
	 I							
I	I							
 I	I							
 I	I							
	RE/TITLE			INJECTION SITE				
		     		-  5. THIGH - PRN:E=Effective	F (R)       -   F     E			         

ONE-TT	ME / D	RN SHEET				24	UOUR	MAD		09/07/	2000	12.0	0 +b	rough	09/08/200	10 1	11.50
		ALTHCARE SY	STEM			24	HOUR	MAR		09/07/	2000			-	09/20/200		
		PSJPATIEN 000-00-000		00/10/	1020	(80)		Weight Height	(kg):		_ (		_)	Poo	Loc: 1 Ei m-Bed: B-1	AST	
S	ex:	MALE	Dx:			(00)					(				05/03/200		
		<not found=""> No Allergy</not>		ent	ADR:			BSA	(m2):								
				Admin									~~ ~~				
Order	Sta	rt Stop					4 15	16 17 18		) 21 22	23 2	4 01 	02 03	04 05	06 07 08		
	Ι	1															
	I	I															
		 I															
	I	I															
	I	I															
	Ι	1															
		URE/TITLE													REASON		
				i -			-  In	dicate F	RIGHT								
								LEFT (I DELTOII								·	
			i	i -			-  2.	ABDOMEN	1								
				-			-  4.	GLUTEAI						i		·	i
									ective								
PSJ	JPAT	IENT1,ONE		000-	-00-000	1 Roo	m-Bed	: B-12							VA FORM	10-5	568d

-----report continues-----

CONTINUOUS SHEET SAMPLE HEALTHCARE SYSTEM Name: PSJPATIENT1,ONE PID: 000-00-0001 DOB: 08/18/1920 (8 Sex: MALE Dx: TESTING CrCL: <not found=""> Allergies: No Allergy Assessment ADR:</not>		24 H	OUR M	Wei Hei	ght ( ght ( BSA (	cm):		(		000 _) _)	Pr	inted Ro	on Loc om-Be	09/20 : 1 EA d: B-1	8/2000 0/2000 AST 12 3/2000	16:15
Order Start Stop	Admin Times	12 13	14 1	5 16	17 18	19 2	0 21	22 23	24 03	1 02	03 04	05 0	6 07 1	08 09	10 11	
09/07 109/07 15:00 09/21/00 24:00 (A9111) AMPICILLIN CAP C Give: 500MG PO QID		       	1	5		2	0		0:	1				09		
RPH: PI RN:		 														_
09/07  09/07 15:00  09/14/00 16:54(A9111) AMPICILLIN 1 GM C		     	1	5		2	0		0:	1				09		
THIS IS AN INPATIENT IV EXAMPLE	 	 I														-
RPH: PI RN:	     	   														
09/07 /09/07 17:00 /09/07/00 12:00(A9111) HYDROCORTISONE CREAM,TOP Give: 1% TOP QDAILY	    17 	       														-
RPH: PI RN:		 														
 		 I	 I	 I	 I	 I	 I	 I	·	 I	 I	 I	·		 	-
09/07  09/07 17:00  09/07/00 12:50 (A9111)																
METHYLPREDNISOLNE INJ Give: 500MG IV Q12H	21	****	****	****	****	****	****	****	****	****	****	****	****	****	****	
THIS IS AN INPATIENT IV EXAMPLE RPH: MLV RN:	1	1							I	I			I		II	
	_'															
-	1	1	1	1		1		1				1				
09/07  09/07 17:00  09/07/00 12:50 (A9111)	1															
METHYLPREDNISOLNE INJ Give: 1000MG IV QDAILY																
THIS IS AN INPATIENT IV EXAMPLE RPH: MLV RN:	1	1														
															· · ·	-
SIGNATURE/TITLE   INIT   AL							ME	D/DOS:	E OMI'	TTED 	  -	R:	EASON		INIT 	1
											-					Ì
		1 1														Ì
		2	. ABD	OMEN AC CR	EST	-					-				 	
											-					Ì
		PR	N: E=	Effec	tive	-					-					1
					ffect						-					
PSJPATIENT1, ONE 000-00-	0001 Ro	oom-Be	d: B-	12					1	PAGE:	1		VA F	ORM 10	)-2970	
		r	epor	t co	onti	nues										

Sex: MALE Dx CrCL: <not found=""> Allergies: No Allergy Asses</not>	E We : 08/18/1920 (80) He : TESTING sment ADR: Admin Times 12 13 14 15	eight (kg): ( eight (cm): ( BSA (m2):	) Lo	09/20/2000 16:15 bc: 1 EAST Bed: B-12 d: 05/03/2000 13:29
I I				
1 1				
 I I				
 I I				
I I				
I I				
	: 	Indicate RIGHT (R)   or LEFT (L)   1. DELTOID   2. ABDOMEN   3. ILIAC CREST   4. GLUTEAL   5. THIGH   RN: E=Effective		                         
PSJPATIENT1, ONE	000-00-0001 Room-Be	ed: B-12	LAST PAGE: 2	VA FORM 10-5568d

## 8.1.2.2. 7 Day MAR [PSJU 7D MAR]

The 7 Day MAR option creates a report form that can be used to track the administration of patients' medications.

The 7 Day MAR report includes:

- Date/time range covered by the MAR using a four-digit year format
- Institution Name
- Ward/Clinic\*
- Patient demographic data
- Time line
- Information about each order

\*For Outpatients receiving Inpatient Medication orders in an appropriate clinic.

The order information consists of:

- Order date
- Start date
- Stop date
- Schedule type (a letter code next to the administration times)
- Administration times (will be blank if an IV order does not have a schedule)
- Drug name
- Strength (if different from that indicated in drug name)
- Medication route abbreviation
- Schedule
- Verifying pharmacist's and nurse's initials

The MAR is printed by group (G), ward (W), clinic (C), or patient (P). When group is selected, a prompt to select by ward group (W) or clinic group (C) displays. If the user chooses to print by patient, the opportunity to select more than one patient will be given. The system will keep prompting, "Select another PATIENT:". If a caret (^) is entered, the user will return to the report menu. When all patients are entered, press **<Enter>** at this prompt to continue.



**Note:** If the user chooses to select by ward, administration teams may be specified and the MAR may be sorted by administration team, and then by room-bed or patient name. The default for the administration team is ALL and multiple administration teams may be entered. If selecting by ward group, the MAR may be sorted by room-bed or patient name. When the report is printed by clinic or clinic group, and the order is for an outpatient, the report leaves Room/Bed blank.

When selecting by Ward, Ward Group, Clinic, or Clinic Group, the following prompts are included. All orders for a patient are grouped together by the patient's name, regardless of location.

### Select by Ward:

Select by GROUP (G), WARD (W), CLINIC (C), or PATIENT (P): WARD Include Clinic Orders?

Entering **YES** for Clinic Orders prints both ward and clinic orders for patients on a ward. Entering **NO** for Clinic Orders prints only the ward orders.

### Select by Ward Group:

Select by GROUP (G), WARD (W), CLINIC (C), or PATIENT (P):  ${\bf GROUP}$  Select by WARD GROUP (W) or CLINIC GROUP (C):  ${\bf WARD}$ 

Include Clinic Orders?

Entering **YES** for Clinic Orders prints both ward and clinic orders for patients in a Ward Group. Entering **NO** for Clinic Orders prints only the ward orders for patients in a Ward Group.

\_\_\_\_\_

### Select by Clinic:

Select by GROUP (G), WARD (W), CLINIC (C), or PATIENT (P): CLINIC

Include Ward Orders?

Entering **YES** for Ward Orders prints both clinic and ward orders for patients in a clinic. Entering **NO** for Ward Orders prints only the clinic orders.

\_\_\_\_\_

### **Select by Clinic Group:**

Select by GROUP (G), WARD (W), CLINIC (C), or PATIENT (P):  ${\bf GROUP}$  Select by WARD GROUP (W) or CLINIC GROUP (C):  ${\bf CLINIC}$ 

Include Ward Orders?

Entering **YES** for Ward Orders prints both clinic and ward orders for patients in a Clinic Group. Entering **NO** for Ward Orders prints only the clinic orders for patients in a Clinic Group. (This page included for two-sided copying.)

There are six medication choices. The user may select multiple choices of medications to be printed on the 7 Day MAR. Since the first choice is ALL Medications, the user will not be allowed to combine this with any other choices. The default choice is "Non-IV Medications only" if:

- 1. The MAR ORDER SELECTION DEFAULT parameter was not defined.
- 2. Selection by Ward group.
- 3. Selected by patients and patients are from different wards.

The 7 *Day MAR* option also allows the user to choose whether to print one of the two sheets, continuous, PRN, or both. The MAR is separated into two sheets. The first sheet is for continuous medications and the second sheet is for One-time and PRN medications. When the 7 Day MAR with orders is run, both sheets will print for each patient, even though the patient might only have one type of order. The user can also print blank MARs and designate which sheets to print. The user can print continuous medication sheets only, PRN sheets only, or both. The blank MARs contain patient demographics, but no order data. Order information can be added manually or with labels.

Each sheet of the 7 Day MAR consists of three parts:

- 1. The top part of each sheet contains the patient demographics.
- 2. The main body of the MAR contains the order information and an area to record the medication administration.
  - a. The order information prints on the left side of the main body, printed in the same format as on labels. Labels can be used to add new orders to this area of the MAR (Labels should <u>never</u> be placed over order information already on the MAR). Renewal dates can be recorded on the top line of each order.
  - b. The right side of the main body is where the actual administration is to be recorded. On the continuous medication sheet, the right side will be divided into seven columns, one for each day of the range of the MAR. Asterisks will print at the bottom of the columns corresponding to the days on which the medication is not to be given (e.g., Orders with a schedule of Q3D would only be given every three days, so asterisks would appear on days the medication should not be given).
- 3. The bottom of the form is designed to duplicate the bottom of the current CMR (VA FORM 10-2970), the back of the current PRN and ONE TIME MED RECORD CMR (VA FORM 10-5568d). The MAR is provided to record other information about the patient and his or her medication(s). It is similar to the bottom of the 24 Hour MAR, but lists more injection sites and does not allow space to list allergies.

For IV orders that have no schedule, \*\*\*\*\*\* will print on the bottom of the column corresponding to the day the order is to expire. On the continuous medication sheet only, there might be additional information about each order under the column marked notes. On the first line, SM will print if the order has been marked as a self-med order. The letters HSM will print if the order is marked as a hospital supplied self-med. On the second line, WS will print if the order is found to be a ward stock item, CS will print if the item is a Controlled Substance and/or NF will print if the order is a non-formulary. If the order is printed in more than one block, the RPH and RN initial line will print on the last block.

The answer to the prompt, "Enter START DATE/TIME for 7 Day MAR:" determines the date range covered by the 7 Day MAR. The stop date is automatically calculated. Entry of <u>time</u> is not required, but if a time is entered with the date, only those orders that expire after the date and time selected will print. If no time is entered, all orders that expire on or after the date selected will print.

Please keep in mind that the MAR is designed to print on stock 8 <sup>1</sup>/<sub>2</sub>" by 11" paper at 16 pitch (6 lines per inch).



Note: It is strongly recommended that this report be queued to print at a later time.

### **Example: 7 Day MAR Report**

Select Reports Menu Option: 7 7 Day MAR Select the MAR forms: 3// **<Enter>** Print both Blank and Non-Blank MARs Select TYPE OF SHEETS TO PRINT: BOTH// **<Enter>** Enter START DATE/TIME for 7 day MAR: **090700@1200** (SEP 07, 2000@12:00:00) Select by GROUP (G), WARD (W), CLINIC (C), or PATIENT (P): PATIENT **<Enter>** Select PATIENT: **PSJPATIENT1,ONE** 000-00-0001 08/18/20 1 EAST Select another PATIENT: **<Enter>** Enter medication type(s): 2,3,6// 1 Select PRINT DEVICE: **0;132** NT/Cache virtual TELNET terminal

-----report continues-----

Example:	7	Day	MAR	Report	(continued)
----------	---	-----	-----	--------	-------------

CONTINUOUS SHEET SAMPLE HEALTHCARE SYSTEM Name: PSJPATIENT1,ON PID: 000-00-0001 E Sex: MALE Allergies: No Allergy Ass	NE DOB: 08/18/2 Dx: TESTING	1920 (80) G		t (kg): t (cm):	(	()	Printed o Room-	through 09, on 09/20/2000 Loc: 1 EAST -Bed: B-12 ed: 05/03/2000	) 16:14
Order Start Stop	Times	09/07	09/08	09/09	09/10	09/11	09/12	09/13 r	notes
I I		     		     	     				
I I		     		       	     	l l l	      	      	
I I		     	   	     	     		       		
I I		      _ 		      _ 	      _				
I I		     	     	       	     	     		       	
	INIT               1.]	Indicate (IM) DELTOID	RIGHT (R		(L)     B Q)   R ARM			REASON	
	-  3.0 -  4.1 -  5.` -  PR	GLUTEUS MH MID(ANTER: VASTUS LAY N: E=Effec	EDIUS IOR) THIG TERALIS Stive N	8. THIG H 9. BUTT 10. UPPE =Not Effe	H   OCK   R BACK			     	         
PSJPATIENT1, ONE	000-0	00-0001 F	loom-Bed:	B-12				VA FORM 10-	2970

Example:	7	Day	MAR	Report	(continued)
----------	---	-----	-----	--------	-------------

Name: PID:	E HEALTHO PSJPATI 000-00- MALE	CARE SYSTEM CENT1,ONE 0001 DOB: Dx:	08/18/1920 TESTING	(80)	DAY MAR Weight Height		(	) )	09/07/2000 th Printed on Loc: Room-Bed Admitted:	09/20/2000 1 EAST : B-12	) 16:1
Order Sta	irt	Stop					Order	Start	Stop		
I	I								I		
I	I			         					I		
			ON/DOSE/ROU		INIT					TIME	
										1 1	
										1 1	
	1									1 1	
-					1 1			1		1 1	
-											
	1									1 1	
	1									1 1	
										1 1	
	1									1 1	
										1 1	
I	1									1 1	
										1 1	
										1 1	
										1 1	
					-						
	URE/TITI		INIT		NJECTION		I		SIGNATURE/TITLE		INIT
		1	1				1			1	
			I 	naicate	KIGHT (1	R) or L					
			í (				(SUB Q)				
			1. D			6.	UPPER ARM				
			2. V  3. G				ABDOMEN   THIGH			 	
			4. M	ID (ANTE	RIOR) THE						
			5. V	ASTUS L	ATERALIS	10.	UPPER BACK				
			PRN	: E=Effe	ective	N=Not	Effective				

## Example: 7 Day MAR Report (continued)

CONTINUOUS SHEET SAMPLE HEALTHCARE SYSTEM Name: PSJPATIENT1,ONE PID: 000-00-0001 DOB: 08/18/1920 (80) Sex: MALE Dx: TESTING Allergies: No Allergy Assessment ADR:	7 DAY MAR Weight (kg): Height (cm):	()	09/07/2000 through 09/13/2000 Printed on 09/20/2000 16:14 Loc: 1 EAST Room-Bed: B-12 Admitted: 05/03/2000 13:29
Admi		/09 09/10 09/11	09/12 09/13 notes
01 09/07  09/07 15:00  09/21/00 24:00 (A9111)   09 AMPICILLIN CAP C 15 Give: 500MG PO QID   20 			
RPH: PI RN:	I I I		I I I
01 09/07  09/07 15:00  09/14/00 16:54(A9111)  09 AMPICILLIN 1 GM C 15 in 0.9% NACL 100 ML  20 IVPB QID   See next label for continuation	************************************		
THIS IS AN INPATIENT IV EXAMPLE	II	II	
		II	
		ii	
RPH: PI RN:		II	
 09/07 109/07 17:00 09/07/00 12:34(A9111)   HYDROCORTISONE CREAM,TOP C 17 Give: 1% 0 QDAILY   RPH: MLV RN:		 (****    *******************************	
09/07 109/07 17:00 109/07/00 12:50 (A9111)   METHYLPREDNISOLNE INJ C 09 Give: 500MG IV Q12H  21 THIS IS AN INPATIENT IV EXAMPLE   RPH: MLV RN:			
	IIIIII	. I I I I I I I I I I I I I I I I I I I I I I I I I I I I I I I I I I I I I I I I I I I I I I I I I I I I I I I I I I I I I I I I I I I I I I I I I I I I I I I I I I I I I I I I I I I	IIII
METHYLPREDNISOLNE INJ C 17 Give: 1000MG IV QDAILY   THIS IS AN INPATIENT IV EXAMPLE   RPH: MLV RN:	****   ****   ****   ****   **** 	*   * * * *   * * * *   * * * *   * * * *   * * * *   * -	**** *****
SIGNATURE/TITLE   INIT	INJECTION SITES	MED/DOSE OMITTED	REASON   INIT
Indica	te RIGHT (R) or LEFT (L)		
    (IM)	(SUB Q)		
1. DELTOI   2. VENTRA   3. GLUTEU   4. MID (AN   5. VASTUS	(SUB Q) D 6. UPPER ARM L GLUTEAL 7. ABDOMEN S MEDIUS 8. THIGH TERIOR) THIGH 9. BUTTOCK LATERALIS 10. UPPER BACK Iffective N=Not Effective		 
PSJPATIENT1,ONE 000-0001 R		LAST PAGE: 1	

# 8.1.2.3. 14 Day MAR [PSJU 14D MAR]

The *14 Day MAR* option is a report form that can be used to track the administration of patients' medications.

The 14 Day MAR includes:

- Date/time range covered by the MAR using a four-digit year format
- Institution Name
- Ward/Clinic\*
- Patient demographic data
- Time line
- Information about each order

\*For Outpatients receiving Inpatient Medication orders in an appropriate clinic.

The order information consists of:

- Order date
- Start date
- Stop date
- Schedule type (a letter code next to the administration times)
- Administration times (will be blank if an IV order does not have a schedule)
- Drug name
- Strength (if different from that indicated in drug name)
- Medication route abbreviation
- Schedule
- Verifying pharmacist's and nurse's initials

The MAR is printed by group (G), ward (W), clinic (C), or patient (P). When group is selected, a prompt to select by ward group (W) or clinic group (C) displays. If the user chooses to print by patient, the opportunity to select more than one patient will be given. The system will keep prompting, "Select another PATIENT:". If a caret (^) is entered, the user will return to the report menu. When all patients are entered, press **<Enter>** at this prompt to continue.



**Note:** If the user chooses to select by ward, administration teams may be specified and the MAR may be sorted by administration team, and then by room-bed or patient name. The default for the administration team is ALL and multiple administration teams may be entered. If selecting by ward group, the MAR may be sorted by room-bed or patient name. When the report is printed by clinic or clinic group, and the order is for an outpatient, the report leaves Room/Bed blank.

When selecting by Ward, Ward Group, Clinic, or Clinic Group, the following prompts are included. All orders for a patient are grouped together by the patient's name, regardless of location.

### Select by Ward:

Select by GROUP (G), WARD (W), CLINIC (C), or PATIENT (P): WARD Include Clinic Orders?

Entering **YES** for Clinic Orders prints both ward and clinic orders for patients on a ward. Entering **NO** for Clinic Orders prints only the ward orders.

### Select by Ward Group:

Select by GROUP (G), WARD (W), CLINIC (C), or PATIENT (P):  ${\tt GROUP}$  Select by WARD GROUP (W) or CLINIC GROUP (C):  ${\tt WARD}$ 

Include Clinic Orders?

Entering **YES** for Clinic Orders prints both ward and clinic orders for patients in a Ward Group. Entering **NO** for Clinic Orders prints only the ward orders for patients in a Ward Group.

\_\_\_\_\_

### Select by Clinic:

Select by GROUP (G), WARD (W), CLINIC (C), or PATIENT (P): CLINIC

Include Ward Orders?

Entering **YES** for Ward Orders prints both clinic and ward orders for patients in a clinic. Entering **NO** for Ward Orders prints only the clinic orders.

\_\_\_\_\_

### Select by Clinic Group:

Select by GROUP (G), WARD (W), CLINIC (C), or PATIENT (P):  ${\bf GROUP}$  Select by WARD GROUP (W) or CLINIC GROUP (C):  ${\bf CLINIC}$ 

Include Ward Orders?

Entering **YES** for Ward Orders prints both clinic and ward orders for patients in a Clinic Group. Entering **NO** for Ward Orders prints only the clinic orders for patients in a Clinic Group.

\_\_\_\_\_

(This page included for two-sided copying.)

There are six medication choices. The user may select multiple choices of medications to be printed on the 14 Day MAR. Since the first choice is ALL Medications, the user will not be allowed to combine this with any other choices. The default choice is "Non-IV Medications only" if:

- 1. The MAR ORDER SELECTION DEFAULT parameter was not defined.
- 2. Selection by Ward group.
- 3. Selected by patients and patients are from different wards.

The *14 Day MAR* option allows the user to choose whether to print continuous, PRN, or both. The MAR is separated into two sheets. The first sheet is for continuous medications and the second sheet is for One-time and PRN medications. When the 14 Day MAR with orders is run, both sheets will print for each patient, even though the patient might only have one type of order. The user can also print blank MARs and designate which sheets to print. The user can print continuous medication sheets only, PRN sheets only, or both. The blank MARs contain patient demographics, but no order data. Order information can be added manually or with labels.

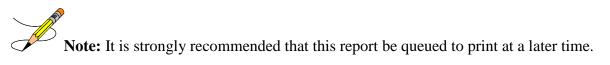
Each sheet of the MAR consists of three parts:

- 1. The top part of each sheet contains the patient demographics.
- 2. The main body of the MAR contains the order information and an area to record the medication administration.
  - a. The order information prints on the left side of the main body, printed in the same format as on labels. Labels can be used to add new orders to this area of the MAR (Labels should <u>never</u> be placed over order information already on the MAR). Renewal dates can be recorded on the top line of each order.
  - b. The right side of the main body is where the actual administration is to be recorded. On the continuous medication sheet, the right side will be divided into 14 columns, one for each day of the range of the MAR. Asterisks will print at the bottom of the columns corresponding to the days on which the medication is not to be given (e.g., Orders with a schedule of Q3D would only be given every three days, so asterisks would appear on two days out of three).
- 3. The bottom of the MAR is provided to record other information about the patient and his or her medication(s). It is similar to the bottom of the 24-hour MAR, but lists more injection sites.

For IV orders that have no schedule, \*\*\*\* will print on the bottom of the column corresponding to the day the order is to expire. On the continuous medication sheet only, there might be additional information about each order under the column marked notes. On the first line, SM will print if the order has been marked as a self-med order. The letters HSM will print if the order is marked as a hospital supplied self-med. On the second line, WS will print if the order is found to be a ward stock item, CS will print if the item is a Controlled Substance and/or NF will print if the order is a non-formulary. If the order is printed in more than one block, the RPH and RN initial line will print on the last block.

The answer to the prompt, "Enter START DATE/TIME for 14 Day MAR:" determines the date range covered by the 14 Day MAR. The stop date is automatically calculated. Entry of time is <u>not</u> required, but if a time is entered with the date, only those orders that expire after the date and time selected will print. If no time is entered, all orders that expire on or after the date selected will print.

Please keep in mind that the MAR is designed to print on stock 8 <sup>1</sup>/<sub>2</sub>" by 11" paper at 16 pitch (6 lines per inch).



### Example: 14 Day MAR Report

Select Reports Menu Option: 14 Day MAR Select the MAR forms: 3// <Enter> Print both Blank and Non-Blank MARs Select TYPE OF SHEETS TO PRINT: BOTH// <Enter> Enter START DATE/TIME for 14 day MAR: 090700@1200 (SEP 07, 2000@12:00:00) Select by GROUP (G), WARD (W), CLINIC (C), or PATIENT (P): PATIENT <Enter> Select PATIENT: PSJPATIENT1,ONE 000-00-0001 08/18/20 1 EAST Select another PATIENT: <Enter> Enter medication type(s): 2,3,6// 1 Select PRINT DEVICE: 0;132 NT/Cache virtual TELNET terminal

## Example: 14 Day MAR Report (continued)

S	Name: PID: Sex:	HEALTH PSJPAT 000-00 MALE	IENT1,0 -0001					Weig Weig Heig	ht (k			(			rinte Ro	d on Loc om-Be	09/2 : 1 E2 d: B-	0/200 AST 12	/20/200 0 16:1 0 13:2
rder	Star	t	Stop	Times	07	08	09	10	11	12	13	14	15	16	17	18	19	20	notes
	I	I				   	   		     	     	       		     	     	   	     		     	     
	1	1			         	     	     	     	     	     	        		     	     	     	     		     	       
		I			    	     	     	   	     	     	        		     	     	     	     	   	     	     
	 	I			    	       	       	       	       	       	       		       	       	       	       			
	I	I			       	     	     	       	       	       	       		       	       	       	     	     	       	     
	1	I				   	     	  	       	       	       		     	     	     	       		       	       
	SIGNAT	URE/TI		INIT   				TION HT (R			(L)	M 	ED/DO	SE OM	ITTED	 	REAS		INIT 
				ii	2. VEN 3. GLU 4. MII 5. VAS	LTOID NTRAL JTEUS D (ANT STUS	GLUT MEDI ERIOR LATER	US ) THI ALIS	6. 7. 8. GH 9. 10.	ABDO THIG BUTT UPPE	R ARM MEN H OCK R BACK	   							         
DOT	DARTEN	JT1,ONE			00-00	01 R		Bed: B	-12							 V	ZA FOR	 м 10-	2970

## Example: 14 Day MAR Report (continued)

ONE-TIME/PRN SHEET SAMPLE HEALTHCARE SYSTE Name: PSJPATIENT1,ONE PID: 000-00-0001 DOB Sex: MALE Dx Allergies: No Allergy Asses Order Start Stop	M : 08/18/1920 (80) : TESTING sment ADR:	14 DAY Mi Weight ( Height (4	kg): ( cm): (	) Room-Bec Admitted:	09/20/2000 : 1 EAST	16:11
· ·				'		
I I				1		
DATE   TIME   MEDI						
1 1			1		1 1	
		-			-	
		-	1		-	
1 1 1		-			-	
		-		İ	- i i	
1 1 1		-			-	
1 1		-		!	-	
111			, 		-	
· · · ·		-			-	
		-			-	
1 1					-	
1 1		-			- i i	
		-			-	
		-			-	
1 1					-	
		- i			-	
		-			-	
· · · ·			1		-	
		-			-	
·						
SIGNATURE/TITLE	INIT   IN	JECTION :		SIGNATURE/TI		INIT
	-   Indicate					
	-			' 		
	-   (IM)		(SUB Q)			
	-  1. DELTOID	TIMPAT				
	-  2. VENTRAL G -  3. GLUTEUS M		7. ABDOMEN 8. THIGH			
	-  4. MID(ANTER			' 		
	-  5. VASTUS LA					
	-   PRN: E=Effe	ctive 1	N=Not Effective			
PSJPATIENT1, ONE	000-00-0001 Room-H	Bed: B-12		 VD F	ORM 10-5568	 3d
	100 00 0001 100m 1			VAF		

# Example: 14 Day MAR Report (continued)

CONTINUOUS SHEET SAMPLE HEALTHCARE SYSTEM Name: PSJPATIENTI,ONE PID: 000-00-0001 DOB: 08/1 Sex: MALE Dx: TEST Allergies: No Allergy Assessment	ING	30)			AY MA Weigł Heigi				(	1	)	Pr	inted Room	on Loc: m-Bed	09/20 1 EAS : B-1	/2000 ST 2	20/2000 16:11 13:29
Order Start Stop		Admin Times			09	10	11	12	13	14	15	16	17	18	19	20	notes
 09/07  09/07 15:00  09/21/00 24:00 AMPICILLIN CAP Give: 500MG PO QID RPH: PI		01  09 C 15  20 	****  ****   		     	     	     	   	     	     	     	     	     	     	     	     	       
09/07 109/07 15:00 109/14/00 16:54 AMPICILLIN 1 GM in 0.9% NACL 100 ML IVPB QID See next label for continuation		01  09 2 15  20 	* * * *   * * * *     		     	     	       	       		i	****  ****	* * * *   * * * *   * * * *   * * * * 	  ****  ****	  ****  ****	****  ****	  ****  ****	l
THIS IS AN INPATIENT IV EXAMPLE			   	   	   	   	   	 	   	   			   	   		   	     
RPH: PI	RN:	I	I			 	 		 	 			 				1
 09/07  09/07 17:00  09/07/00 12:34 HYDROCORTISONE CREAM,TOP Give: 1% 0 QDAILY		   2 17 	   **** 	   **** 	   **** 	     **** 	   **** 	   **** 	   	     **** 	   **** 	   **** 	   	   **** 	   **** 	   **** 	     
RPH: MLV	RN:	_								 						 	
 09/07  09/07 17:00  09/07/00 12:50 METHYLPREDNISOLNE INJ Give: 500MG IV Q12H THIS IS AN INPATIENT IV EXAMPLE RPH: MLV		    09  21   _	   ****   ****   	****	    ****  **** 	    ****  **** 	   ****   **** 	  ****  ****	   <u>****</u>   **** 	    ****  ****	   <u>****</u>   **** 	    ****  **** 	   <u>****</u>   **** 	    ****  **** 	   <u>****</u>   **** 	    ****  **** 	       
09/07 09/07 17:00 09/07/00 12:50 METHYLPREDNISOLNE INJ Give: 1000MG IV QDAILY THIS IS AN INPATIENT IV EXAMPLE RPH: MLV		17   	   ****   	  ****   	   ****   	  ****   	   ****   	  ****   	  ****   	   ****   	   ****   	   ****   	  ****   	  ****   	   ****   	  ****   	       
SIGNATURE/TITLE      	   	Indicat	e RIG	HT (R	) or	LEFT	(L)				OMITT 		   -   -	REA	SON	  -  -  -	INIT
	4.  5.	VENTRAL GLUTEUS MID (ANI	L GLUTH S MEDIU TERIOR) LATERA	EAL JS ) THI ALIS	7. 8. GH 9. 10.	ABDO THIG BUTT UPPE	MEN H DCK R BACI	     X					-   -   -   -			-  -  -  -	
PSJPATIENT1, ONE	000-00-0	001 Rod	om-Bed	: B-1	.2				L	AST F	PAGE:	1		VA	FORM	10-29	70

# 8.1.2.4. Action Profile #1 [PSJU AP-1]

The Action Profile #1 option creates a report form that contains all of the active inpatient medication orders for one or more patients. These patients may be selected by ward group (G), ward (W), or patient (P). If selection by ward is chosen, the administration teams may be specified. The default for the administration team is ALL and multiple administration teams may be entered. If selecting by ward or ward group, the profile may be sorted by patient name or room-bed. Entering a Ward Group of ^OTHER will automatically sort by patient and print a report for Outpatients that are receiving Inpatient Medications and that meet the report parameters. If the user chooses to run this option by patient, the opportunity is given to select as many patients as needed, but only those that have <u>active</u> orders will print.

There are six medication choices. The user may select multiple choices of medications to be printed on the Action Profile #1 report. Since the first choice is ALL Medications, the user will not be allowed to combine this with any other choices. The default choice is "Non-IV Medications only" if:

- 1. The MAR ORDER SELECTION DEFAULT parameter was not defined.
- 2. Selection by Ward group.
- 3. Selected by patients and patients are from different wards.

The form is printed so the attending provider will have a method of periodically reviewing these active medication orders.

Also on this profile, the provider can renew, discontinue, or not take any action regarding the active orders for each patient. A new order will be required for any new medication prescribed or for any changes in the dosage or directions of an existing order. If no action is taken, a new order is not required.

It is recommended that the action profiles be printed on two-part paper, if possible. Using twopart paper allows a copy to stay on the ward and the other copy to be sent to the pharmacy.

**Note:** This report uses a four-digit year format.

#### **Example: Action Profile #1 Report**

Select Reports Menu Option: AP1 Action Profile #1 Select by WARD GROUP (G), WARD (W), or PATIENT (P): Patient <Enter> Select PATIENT: **PSJPATIENT1, ONE** 000-00-0001 08/18/20 1 EAST Select another PATIENT: <Enter> Enter medication type(s): 2,3,6// 1 ... this may take a few minutes... (you should QUEUE this report)... Select PRINT DEVICE: **<Enter>** NT/Cache virtual TELNET terminal Enter RETURN to continue or '^' to exit: <Enter> UNIT DOSE ACTION PROFILE #1 09/11/2000 11:01 SAMPLE HEALTHCARE SYSTEM (Continuation of VA FORM 10-1158) Page: 1 This form is to be used to REVIEW/RENEW/CANCEL existing active medication orders for inpatients. Review the active orders listed and beside each order circle one of the following:  $\ensuremath{\mathtt{R}}$  - to RENEW the order D - to DISCONTINUE the order N - to take NO ACTION (the order will remain active until the stop date indicated) A new order must be written for any new medication or to make any changes in dosage or directions on an existing order. -----\_\_\_\_\_ JPATIENT1,ONE Ward: 1 EAST PID: 000-00-0001 Room-Bed: B-12 PSJPATIENT1, ONE Ht(cm): DOB: 08/18/1920 (80) Wt(kg): Admitted: 05/03/2000 Sex: MALE Dx: TESTING CrCL: <Not Found> BSA (m2): Allergies: No Allergy Assessment ADR: \_\_\_\_\_ \_\_\_\_\_ No. Action Drug \_\_\_\_\_ ST Start Stop \_\_\_\_\_ ST Start Stop ST Start Stop Status/Info \_ \_ \_ \_ \_ \_ \_ 1 R D N AMPICILLIN 1 GM C 09/07 09/14 A in 0.9% NACL 100 ML QID Special Instructions: THIS IS AN INPATIENT IV EXAMPLE 2 R D N AMPICILLIN CAP C 09/07 09/21 A Give: 500MG PO QID 3 R D N HYDROCORTISONE CREAM, TOP C 09/07 09/21 A Give: 1% TOP QDAILY 4 R D N MULTIVITAMINS 5 ML C 09/07 09/12 A in 0.9% NACL 1000 ML 20 ml/hr 5 R D N PROPRANOLOL 10MG U/D C 09/07 09/21 A Give: PO QDAILY Date AND Time PHYSICIAN'S SIGNATURE MULTIDISCIPLINARY REVIEW (WHEN APPROPRIATE) PHARMACIST'S SIGNATURE NURSE'S SIGNATURE -----report continues-----

### Example: Action Profile #1 Report (continued)

ADDITIONAL MEDICATION ORDERS:		
Date AND Time	PHYSICIAN'S SIGNATURE	
PSJPATIENT1, ONE	000-00-0001	08/18/1920

# 8.1.2.5. Action Profile #2 [PSJU AP-2]

The Action Profile #2 option is similar to the Action Profile #1 option (see previous report) with the added feature that the pharmacist can show only expiring orders, giving in effect, stop order notices (see INpatient Stop Order Notices).

The user can run the *Action Profile* #2 option by group (G), ward (W), clinic (C), or patient (P). When group is selected, a prompt to select by ward group (W) or clinic group (C) displays. If this option is run by patient, the opportunity to select as many patients as desired is given, but the user will not get a report if the patient has no <u>active</u> orders.

If the option for a ward or a ward group is chosen, a prompt to choose the ward or ward group for which the user wants to run the option is displayed. The user will then be asked to sort (print) Action Profiles by team ( $\mathbf{T}$ ) or treating provider ( $\mathbf{P}$ ). If Ward Group of ^OTHER is entered, the user will not be given a sort (print) option; it will automatically sort by treating provider and print a report of Outpatients that are receiving Inpatient Medications and that meet the report parameters.

Start and stop dates will be prompted next. Only those patients with at least one active order that has a stop date between the dates chosen will print. If entered, the start and stop dates must be in the future (**NOW** is acceptable). Time is required only if the current date of **TODAY** or **T** is entered. A future date does not require time to be entered.

At the "Print (A)ll active orders, or (E)xpiring orders only? A//" prompt, the user can choose to print all active orders for the patient(s) selected, or print only orders that will expire within the date range selected for the patient(s) selected.

There are six medication choices. The user may select multiple choices of medications to be printed on the Action Profile #2 report. Since the first choice is ALL Medications, the user will not be allowed to combine this with any other choices.

It is recommended that the action profiles be printed on two-part paper, if possible. Using twopart paper allows a copy to stay on the ward and the other copy to be sent to the pharmacy.

Note: This report uses a four-digit year format.

#### **Example: Action Profile #2 Report**

#### Example: Action Profile #2 Report (continued)

UNIT DOSE ACTION PROFILE #2 09/11/2000 11:03 SAMPLE HEALTHCARE SYSTEM (Continuation of VA FORM 10-1158) Page: 1 A new order must be written for any new medication or to make any changes in dosage or directions on an existing order. 

 The debuge of difference of an extension extensin extension of an extension of an extension of \_\_\_\_\_ Ht(cm): ( Wt(kg): ( ) ) Sex: MALE Admitted: 05/03/2000 Dx: TESTING Allergies: No Allergy Assessment ADR: ------No. Action Drug ST -----ACTIVE-1 AMPICILLIN 1 GM C ST Start Stop Status/Info in 0.9% NACL 100 ML QID Special Instructions: THIS IS AN INPATIENT IV EXAMPLE TAKE NO ACTION DISCONTINUE RENEW COST/DOSE: 1.32 \_\_\_\_\_ 2 AMPICILLIN CAP C 09/07 09/21 A Give: 500MG PO QID TAKE NO ACTION DISCONTINUE RENEW COST/DOSE: 0.731 \_\_\_\_\_ 3 HYDROCORTISONE CREAM, TOP C 09/07 09/21 A Give: 1% TOP QDAILY TAKE NO ACTION DISCONTINUE RENEW COST/DOSE: 0.86 \_\_\_\_\_ \_\_\_\_\_ 4 MULTIVITAMINS 5 ML C 09/07 09/12 A in 0.9% NACL 1000 ML 20 ml/hr TAKE NO ACTION DISCONTINUE RENEW COST/DOSE: 468.795 -----\_\_\_\_\_ Date AND Time PHYSICIAN'S SIGNATURE MULTIDISCIPLINARY REVIEW (WHEN APPROPRIATE) PHARMACIST'S SIGNATURE NURSE'S SIGNATURE ADDITIONAL MEDICATION ORDERS: \_\_\_\_\_ \_\_\_\_\_ \_\_\_\_\_ Date AND Time PHYSICIAN'S SIGNATURE PSJPATIENT1, ONE 000-00-0001 08/18/1920

# 8.1.2.6. AUthorized Absence/Discharge Summary [PSJU DS]

The *AUthorized Absence/Discharge Summary* option creates a report to allow the user to determine what action to take on a patient's Unit Dose orders if the patient is discharged from the hospital or will leave the hospital for a designated period of time (authorized absence). The form is printed so that the provider can place the active orders of a patient on hold, not take any action on the order, or continue the order upon discharge or absence. If the provider wishes to continue the order upon discharge, then he or she can identify the number of refills, the quantity, and the number of days for the order to remain active. If no action is taken on the order, it will expire or be discontinued.

The user can run the Authorized Absence Discharge Summary by ward group, ward, or by patient. If the user chooses to run this report by patient, the opportunity is given to select as many patients as desired, but only patients with <u>active</u> orders will print.

If the option by ward or ward groups is chosen, the user will be prompted for start and stop date. Entry of these dates is not required, but if a start and stop date is entered, a discharge summary will print only for those patients that have at least one order that will be active between those dates. If the user does not enter a start date, all patients with active orders will print (for the ward or ward group chosen). If a clinic visit has been scheduled, the date will print. If more than one has been scheduled, only the first one will print. It is recommended that this report be queued to print when user demand for the system is low.

For co-payment purposes, information related to the patient's service connection is shown on the first page of the form (for each patient). If the patient is a service-connected less than 50% veteran, the provider is given the opportunity to mark each non-supply item order as either SERVICE CONNECTED (SC) or NON-SERVICE CONNECTED (NSC).

**Note:** This report uses a four-digit year format.

### Example: Authorized Absence/Discharge Summary Report

AUTHORIZED ABSENCE/DISCHARGE ORDERS 09/19/2000 12:43 VAMC: REGION 5 (660) VA FORM: 10-7978M Effective Date: Page: 1 \_\_\_\_\_ Instructions to the physician: A. A prescription blank (VA FORM 10-2577F) must be used for: 1. all class II narcotics 2. any medications marked as 'nonrenewable' 3. any new medications in addition to those entered on this form. B. If a medication is not to be continued, mark "TAKE NO ACTION". C. To continue a medication, you MUST: 1. enter directions, quantity, and refills 2. sign the order, enter your DEA number, and enter the date AND time. \_\_\_\_\_ \_\_\_\_\_ Ward: NHCU PATIENT, IN IENT, IN Ward: NHCU PID: 666-00-9999 Room-Bed: \* NF \* Ht(cm): \_\_\_\_ \_\_ (\_ DOB: 12/31/1962 (49) Wt(kg): Admitted: 04/08/2003 Sex: MALE Dx: NEEDS NHCU CrCL: <Not Found> BSA (m2): Allergies: CARAMEL, CN900, LOMEFLOXACIN, PENTAMIDINE, PENTAZOCINE, CHOCOLATE, NUTS, STRAWBERRIES, DUST NV Aller.: AMOXICILLIN, AMPICILLIN, TAPE, FISH, FLUPHENAZINE DECANOATE ADR: \_\_\_\_\_ \*\*\* THIS PATIENT HAS NON-VERIFIED ORDERS. \*\*\* AUTHORIZED ABSENCE <96 HOURS AUTHORIZED ABSENCE >96 HOURS NUMBER OF DAYS: (NO REFILLS allowed on AA/PASS meds) REGULAR DISCHARGE OPT NSC SC SC Percent: % Disabilities: NONE STATED Next scheduled clinic visit: Schedule Cost per \_\_\_\_\_ Medication No. \_\_\_\_\_ \_\_\_\_\_ 1 ACETAMINOPHEN 650 MG SUPP CONTINUOUS 0.088 Inpt Dose: 650MG RECTALLY QDAILY TAKE NO ACTION (PATIENT WILL NOT RECEIVE MEDICATION) Outpatient Directions: Refills: 0 1 2 3 4 5 6 7 8 9 10 11 SC NSC Qty: Physician's Signature DEA # Date AND Time Enter RETURN to continue or '^' to exit: -----report continues-----

	AUTHORIZED VAMC	ABSENCE/D			ORD	ERS						Page	: 2
VA FORM: 10-7978M PSJPATIENT2,TWO			0-00-0				0	2/2	22/1	L942	2		
No. Medication												Cost Dose	-
2 BENZOYL PEROXIDE Inpt Dose: APPLY Special Instruct	SMALL AMOUNT	.)				co	NTI	NU	OUS			3.78	
TAKE NO ACTIO	ON (PATIENT W	ILL NOT RI	ECEIVE	ME	DIC.	ATIO	N)						
Outpatient Direct	tions:												
SC NSC (	Qty:	Refills:	0 1	2	3	4	5	6	7	8	9	10	11
Physician's Signa	ature	DE	A #			Dat	e A	ND	Tin	ne			
3 RANITIDINE 150MG Inpt Dose: 150MG												0.5	
TAKE NO ACTIO	ON (PATIENT W	VILL NOT RI	ECEIVE	ME	DIC.	ATIO	N)						
Outpatient Direct	tions:												
SC NSC (	Qty:	Refills:	0 1	2	3	4	5	6	7	8	9	10	11
Physician's Signa	ature 	DEA	A #			Dat	e A	ND	Tin	ne			
4 THEO-24 200MG Inpt Dose: 400MG Special Instruct:	PO QID											0.08	6
	ON (PATIENT W	ILL NOT RI	ECEIVE	ME	DIC.	ATIO	N)						
Outpatient Direct													
SC NSC (	Qty:	Refills:	0 1	2	3	4	5	6	7	8	9	10	11
Physician's Signa	ature =============												
OTHER MEDICATIONS	S:												
5 Medication:													
Outpatient Direct	tions:												
SC NSC (	Qty:	Refills:	0 1	2	3	4	5	6	7	8	9	10	11
Physician's Signa	ature	DEA	A #			Dat	e A	ND	Tin	ne			
6 Medication:													
Outpatient Direct	tions:												
SC NSC (	Qty:	Refills:	0 1	2	3	4	5	6	7	8	9	10	11
Physician's Signa	ature	DEA	A #			Dat	e A	ND	Tir	ne			
nter RETURN to cont:	inue or '^' t	o exit: <	Enter>										
		re	eport	con	tin	ues-							

AUTHORIZED ABSENCE/DISCHARGE INSTRUCTIONS 09/19/2000 12:43 VAMC: REGION 5 (660) VA FORM: 10-7978M Effective Date: 

 PSJPATIENT2,TWO
 Ward: 1 West

 PID: 000-00-0002
 Room-Bed: A-6
 Ht(cm): 167.64 (04/21/1999)

 DOB: 02/22/1942
 (58)
 Team: \* NF \*
 Wt(kg): 85.00 (04/21/1999)

 Admitted: 09/16/1999
 Admitted: 09/16/1999

 Dx: TEST PATIENT Allergies: CARAMEL, CN900, LOMEFLOXACIN, PENTAMIDINE, PENTAZOCINE, CHOCOLATE, NUTS, STRAWBERRIES, DUST NV Aller.: AMOXICILLIN, AMPICILLIN, TAPE, FISH, FLUPHENAZINE DECANOATE ADR: Next scheduled clinic visit: \_\_\_\_\_\_ DIETARY INSTRUCTIONS: (Check One) NO RESTRICTIONS RESTRICTIONS (Specify) \_\_\_\_\_ PHYSICAL ACTIVITY LIMITATIONS: (Check One) NO RESTRICTIONS \_\_ RESTRICTIONS (Specify) SPECIAL INSTRUCTIONS: (list print information, handouts, or other instructions pertinent to patient's condition)\_ \_\_\_\_\_ DIAGNOSES: Enter RETURN to continue or '^' to exit: <Enter>

-----report continues-----

AUTHORIZED ABSENCE/DISCHARGE INSTRUCTIONS 09/19/2000 12:43 VAMC: REGION 5 (660) VA FORM: 10-7978M Effective Date: 

 PSJPATIENT2,TWO
 Ward: 1 West

 PID: 000-00-0002
 Room-Bed: A-6

 DOB: 02/22/1942
 (58)

 Team: \* NF \*
 Wt(kg): 85.00 (04/21/1999)

 Admitted: 09/16/1999

 Dx: TEST PATIENT Allergies: CARAMEL, CN900, LOMEFLOXACIN, PENTAMIDINE, PENTAZOCINE, CHOCOLATE, NUTS, STRAWBERRIES, DUST NV Aller.: AMOXICILLIN, AMPICILLIN, TAPE, FISH, FLUPHENAZINE DECANOATE ADR: \_\_\_\_\_ Next scheduled clinic visit: Date AND Time Nurse's Signature Physician's Signature Date AND Time >>>> I HAVE RECEIVED AND UNDERSTAND <<<<< >>>>> MY DISCHARGE INSTRUCTIONS <<<<< Patient's Signature Date And Time 000-00-0002 02/22/1942 PSJPATIENT2, TWO

# 8.1.2.7. Extra Units Dispensed Report [PSJU EUDD]

The *Extra Units Dispensed Report* option allows the user to print a report showing the amounts, date dispensed, and the initials of the person who entered the dispensed drug. This can be printed by ward group, ward, or patient. If the user chooses to select by ward, the administration teams may be specified. The default for the administration team is ALL and multiple administration teams may be entered. If selecting by ward or ward group, the profile may be sorted by patient name or room-bed.

### **Example: Extra Units Dispensed Report**

Select Reports Menu Option: **EX**tra Units Dispensed Report Enter Start Date and Time: **T@1000** (SEP 19, 2000@10:00) Enter Ending Date and Time: **T@2400** (SEP 19, 2000@24:00) Select by WARD GROUP (G), WARD (W), or PATIENT (P): Patient <Enter> Select PATIENT: **PSJPATIENT2,TWO** 2-22-42 00000002 YES ACTIVE DUTY Select another PATIENT: <Enter> Select output device: 0;80 TELNET this may take a while... (you should QUEUE the Extra Units Dispensed report) PAGE: 1 EXTRA UNITS DISPENSED REPORT REPORT FROM: 09/19/00 10:00 TO: 09/19/00 24:00 PSJPATIENT2, TWO Room Bed: A-6 000-00-0002 Ward: 1 West UNIT DATE DISP. DISPENSED BY DRUG NAME 3 09/19/00 12:54 MV ACETAMINOPHEN 650 MG SUPP 5 09/19/00 12:54 MV 8 BENZOYL PEROXIDE 10% GEL (20Z) 2 09/19/00 12:58 PM 2 3 09/19/00 12:54 MV RANITIDINE 150MG 3 09/19/00 12:58 PM 6 TOTAL FOR PSJPATIENT2, TWO..... 16

# 8.1.2.8. Free Text Dosage Report [PSJU DOSAGE REPORT]

The *Free Text Dosage Report* option creates a report to track commonly ordered free text dosages over a date range. This report evaluates Unit Dose orders that were active during the specified dates against the DISPENSE DRUG file. If the applicable Possible Dosages or Local Possible Dosages do not match the Dosage Ordered, then this is considered a Free Text Dosage Entry and is contained in this report. This report includes the:

- Dispense Drug
- Free Text Dosage Entry
- Total number of occurrences of each Free Text Dosage Entry
- Number of occurrences by the Provider Name

Each entry in the Free Text Dosage Report consists of at least two lines of display. The first line shows the Dispense Drug name, followed by the drug internal entry number in parentheses. The first line continues with the Free Text Dosage Entry and the total number of occurrences of this entry. The second line shows the name of the Providers that used this Free Text Dosage Entry during the requested date range, and the number of times Providers used this free text dosage. Since all Providers are listed, multiple lines will be displayed.

Unit Dose orders that were active during the specified date range and have free text dosages are included in this report. The user is prompted to enter the "Beginning Date:" and an "Ending Date:" for the report to print. If no value is entered in either of the two prompts, the report will not print. The date range will be listed in the "Period:" section of the report header with the beginning date appearing as the first date and the ending date appearing as the second date.

It is strongly recommended that this report be queued to print at a later time.

### **Example: Free Text Dosage Report**

Select Reports Menu Option: FREE Text Dosage Report Beginning Date: T-100 (SEP 29, 2001) Ending Date: T (JAN 07, 2002) DEVICE: HOME// 0;80 NT/Cache virtual TELNET terminal Working - please wait......report continues------

### Example: Free Text Dosage Report (continued)

		Page 1
Inpatient Free Text D Period: Sep 29, 200		
Drug	Free Text Entry	Count
Provider:Count		
A-METHYL-PARA-TYROSINE CAPS,25 (5098 PSJPROVIDER,ONE:1	) 100MG	1
PSJPROVIDER, ONE:1		
ACETAMINOPHEN 325MG C.T. (263) PSJPROVIDER,TWO:1	1000MG	1
· · · · · · · · · · · · · · · · · · ·	100MG	2
PSJPROVIDER, THREE:1 PSJPROVIDE	R,FOUR:1	
	100mg	1
PSJPROVIDER, FOUR:1		
	300MG	1
PSJPROVIDER, TWO:1		
	325MG	7
PSJPROVIDER, ONE:1 PSJPROVIDER,	TWO:4	
PSJPROVIDER, FIVE:2		
Press Return to Continue or ^ to Ex		
Fless Reculi to contlinue of to Ex	.16;	

# 8.1.2.9. INpatient Stop Order Notices [PSJ EXP]

The *INpatient Stop Order Notices* option produces a list of patients' medication orders that are about to expire. Action must be taken (using VA FORM 10-1158) if these medications are to be re-ordered.

The next prompt allows the pharmacist to select by group (G), ward (W), clinic (C), or patient (P). When group is selected, a prompt to select by ward group (W) or clinic group (C) displays.

Start and stop dates will be prompted next.

This option will list both Unit Dose orders and IV orders. The user may choose to print All, which is the default, or either the Unit Dose or IV orders

Special Instructions for Unit Dose orders and Other Print Information for IV orders are listed on the report. IV orders are sorted by the Orderable Item of the first additive or solution in the order. The Orderable Item with each additive and solution is displayed along with the strength/volume specified. The schedule type for all IV orders is assumed to be continuous.

If the user chooses to print by ward, the selection to sort by administration teams is displayed. ALL teams, which is the default, multiple teams, or one administration team may be chosen.

#### **Example: Inpatient Stop Order Notices**

Select Reports Menu Option: INpatient Stop Order Notices Select by GROUP (G), WARD (W), CLINIC (C), or PATIENT (P): PATIENT <Enter> Select PATIENT: **PSJPATIENT2,TWO** 000-00-0002 02/22/42 1 West Enter start date: T (SEP 19, 2000) Enter stop date: **T+7** (SEP 26, 2000) List IV orders, Unit Dose orders, or All orders: ALL// <Enter> Select PRINT DEVICE: 0;80 TELNET ... this may take a few minutes... ... you really should QUEUE this report, if possible... Enter RETURN to continue or '^' to exit: **<Enter>** AS OF: 09/19/00 13:14 Page: 1 THE FOLLOWING MEDICATIONS WILL EXPIRE FROM 09/19/00 00:01 THROUGH 09/26/00 24:00 TO CONTINUE MEDICATIONS, PLEASE REORDER ON VA FORM 10-1158. PSJPATIENT2, TWO Ward: 1 West JPATIENT2,TWO wara: 1 wes PID: 000-00-0002 Room-Bed: A-6 Ht(cm): 167.64 (04/21/99) DOB: 02/22/42 (58) Wt(kg): 85.00 (04/21/99) Sex: MALE Admitted: 09/16/99 Dx: TEST PATIENT CrCL: <Not Found> BSA (m2): 1.59 Allergies: CARAMEL, CN900, LOMEFLOXACIN, PENTAMIDINE, PENTAZOCINE, CHOCOLATE, NUTS, STRAWBERRIES, DUST NV Aller.: AMOXICILLIN, AMPICILLIN, TAPE, FISH, FLUPHENAZINE DECANOATE ADR: ST Start Stop Medication Status/Info Provider Dosage \_\_\_\_\_ C 09/19 09/22/00 18:00 A AMPICILLIN 1 GM in 0.45% NACL 100 ML QID PSJPROVIDER, ONE τv PENTAMIDINE ISETHIONATE 1 MG C 09/19 09/22/00 18:00 A in 0.45% NACL 1000 ML 8 MG/HR PSJPROVIDER, PSJPROVIDER, ONE IV 8 MG/HR@1 ACETAMINOPHEN 300/CODEINE 30 TAB C 09/16 09/22/00 22:00 A Give: 2TABS PO QDAILY PSJPROVIDER, ONE BENZOYL PEROXIDE GEL, TOP C 09/19 09/22/00 22:00 A Give: APPLY SMALL AMOUNT TOP QDAILY PSJPROVIDER, ONE Special Instructions: TEST RANITIDINE TAB C 09/18 09/22/00 22:00 A Give: 150MG PO BID PSJPROVIDER, ONE C 09/18 09/22/00 22:00 A THEOPHYLLINE CAP, SA Give: 400MG PO QID PSJPROVIDER, ONE Special Instructions: TESTING PSJPATIENT2, TWO 000-00-0002 1 West A-6

# 8.1.2.10. Medications Due Worksheet [PSJ MDWS]

The *Medications Due Worksheet* option creates a report that lists active medications (Unit Dose and IV) that are due within a selected 24-hour period. The user will be able to select by ward group, ward, or individual patients. If the user chooses to select by ward, the administration teams may be specified. The default for the administration team is ALL and multiple administration teams may be entered. If selecting by ward or ward group, the Medications Due Worksheet may be sorted by administration time, room-bed, or patient name. However, if the user chooses to select by patient, multiple patients can be entered.

**Note:** If you specify ^OTHER as the ward group, it will select orders for outpatients in clinics that allow inpatient medication orders.

For IV orders that have no schedule, the projected administration times will be calculated based on the order's volume, flow rate, and start time. An asterisk (\*) will be printed for the administration times instead of the projected administration times.

If the MAR ORDER SELECTION DEFAULT prompt for the ward parameter is defined, the default will be displayed at the "Enter medication type(s):" prompt.

The default choice is 2 or Non-IV Medications only if:

- 1. The MAR ORDER SELECTION DEFAULT parameter was not defined.
- 2. Selection by Ward group.
- 3. Selected by patients and patients are from different wards.

The PRN medication orders will be printed if the user enters **YES** at the "Would you like to include PRN Medications (Y/N)? NO//" prompt. PRN orders will be listed after all continuous and one-time orders are printed.

### **Example: Medications Due Worksheet**

#### **Example: Medications Due Worksheet (continued)**

MEDICATIONS DUE WORKSHEET For: PSJPATIENT2, TWO Page: 1 Report from: 09/19/00 10:00 to: 09/19/00 24:00 Report Date: 09/19/00 Continuous/One time Orders for: ALL MEDS For date: 09/19/00 12:00 09/18 | 09/18 12:00 | 09/22/00 22:00 PSJPATIENT2, TWO A-6 000-00-0002 RANITIDINE TAB 1 West Give: 150MG PO BID RN/LPN Init: 09/18 | 09/18 12:00 | 09/22/00 22:00 THEOPHYLLINE CAP, SA Give: 400MG PO QID TESTING RN/LPN Init: 09/19 | 09/19 12:00 | 09/22/00 18:00 \* AMPICILLIN 1 GM in 0.45% NACL 1000 ML QID IV QID RN/LPN Init: 15:00 09/18 | 09/18 12:00 | 09/22/00 22:00 RANITIDINE TAB Give: 150MG PO BID RN/LPN Init: 09/18 | 09/18 12:00 | 09/22/00 22:00 THEOPHYLLINE CAP, SA Give: 400MG PO QID TESTING RN/LPN Init: 20:00 09/18 | 09/18 12:00 | 09/22/00 22:00 RANITIDINE TAB Give: 150MG PO BID RN/LPN Init: 09/18 | 09/18 12:00 | 09/22/00 22:00 THEOPHYLLINE CAP, SA Give: 400MG PO QID TESTING RN/LPN Init: \_

\* Projected admin. times based on order's volume, flow rate, and start time.

Enter RETURN to continue or '^' to exit:

# 8.1.2.11. Patient Profile (Extended) [PSJ EXTP]

The *Patient Profile (Extended)* option creates a report to allow the viewing of all the orders on file for a patient. The user can view all of the orders that have not been purged or enter a date to start searching from.

### **Example: Extended Patient Profile Report**

Enter RETURN to continue or '^' to exit: <Enter>

Select Reports Menu Option: PATient Profile (Extended) Select PATIENT: **PSJPATIENT1,ONE** 000-00-0001 08/18/20 1 EAST Date to start searching from (optional): 083101 Select another PATIENT: <Enter> Show PROFILE only, EXPANDED VIEWS only, or BOTH: PROFILE// BOTH Show SHORT, LONG, or NO activity log? NO// SHORT Select PRINT DEVICE: <Enter> DECSERVER INPATIENT MEDICATIONS 02/28/02 14:12 VAMC: ALBANY, NY (500) PSJPATIENT1,ONE Ward: 1 EAST PID: 000-00-0001 Room-Bed: B-12 Ht(cm): ( ) DOB: 08/18/20 (81) Wt(kg): (\_\_\_) Admitted: 05/03/00 Dx: TESTING Last transferred: \*\*\*\*\*\*\* CrCL: <Not Found> BSA (m2): Allergies: No Allergy Assessment ADR: - - - - - - - - - - - - - - A C T I V E - - -MULTIVITAMINS 5 ML 1 C 02/28/02 03/30/02 A in 0.9% SODIUM CHLORIDE 1000 ML Q8H C 02/20/02 03/06/02 A BACLOFEN TAB 2 Give: 10MG PO QDAILY PATIENT SPITS OUT MEDICINE Give: 5MG PO TU-TH-SA@09 4 RESERPINE TAB C 02/25/02 03/11/02 A C 02/20/02 03/06/02 A Give: 1MG PO QDAILY 5 PANCREATIN CAP,ORAL O 02/21/02 03/23/02 A Give: 1 CAPSULE PO ONCE - - - - - - - - N O N - V E R I F I E D - - - - - -6 CEFTAZIDIME INJ \*\*\*\*\*\* \*\*\*\*\*\*\*\* N 2 Give: 1 GM IV QDAILY 7 TRACE ELEMENTS INJ ? \*\*\*\*\*\*\* \*\*\*\*\*\* N Give: 1 ML IV QDAILY \_ \_ \_ . - - - - N O N - A C T I V E -8 CEFAZOLIN 1 GM in 5% DEXTROSE 1000 ML QID 9 zC2TESTDRUG 1 LITER in 5% DEXTROSE 1000 ML QDAILY C 11/02/01 12/07/01 E C 12/14/01 12/21/01 E

-----report continues-----

## Example: Extended Patient Profile Report (continued)

Patient: PSJPATIENT1,ONE	Status: ACTIVE
<pre>*(1) Additives: Order number: MULTIVITAMINS 5 ML (2) Solutions:</pre>	29 Type: PIGGYBACK
0.9% SODIUM CHLORIDE 1000 ML Duration:	*(4) Start: 02/28/02 13:56
<ul><li>(3) Infusion Rate: INFUSE OVER 8 HOURS.</li><li>*(5) Med Route: IV</li></ul>	*(6) Stop: 03/30/02 24:00
<pre>*(7) Schedule: QDAILY (8) Admin Times: 09-13-17-21 *(9) Provider: PSJPROVIDER,ONE [w] *(10)Orderable Item: MULTIVITAMINS INJ</pre>	Cum. Doses:
(11) Other Print:	
(12) Remarks :	
Entry By: PSJPROVIDER, ONE	Entry Date: 02/28/02 13:56
ACTIVITY LOG: # DATE TIME REASON	USER
1 FEB 28,2002 13:58:30 VERIFY Comment: ORDER VERIFIED BY PHARMACIST	PSJPHARMACIST, ONE
Patient: PSJPATIENT1,ONE	Status: ACTIVE
Orderable Item: BACLOFEN TAB Instructions:	Status. ACTIVE
Dosage Ordered: 10MG Duration:	Start: 02/20/02 15:20
Med Route: ORAL (PO) Schedule Type: CONTINUOUS	Stop: 03/06/02 24:00
Schedule: QDAILY Admin Times: 1440	
Provider: PSJPROVIDER,ONE [w] Special Instructions: PATIENT SPITS OUT ME	יהדרדאום
	Units Units Inactive U/D Disp'd Ret'd Date
Entry By: PSJPROVIDER, ONE	Entry Date: 02/20/02 15:20
ACTIVITY LOG:	
# DATE TIME REASON	USER
(THE ORDERABLE ITEM IS CURRENTLY LISTED	) AS INACTIVE.)
Date: 02/20/02 15:20 User: PSJPHA	
Activity: ORDER ENTERED AS ACTIVE BY PHARM	
Patient: PSJPATIENT1,ONE	Status: ACTIVE
Orderable Item: PREDNISONE TAB Instructions:	
Dosage Ordered: 5MG Duration:	Start: 02/25/02 10:58
Med Route: ORAL (PO) Schedule Type: CONTINUOUS	Stop: 03/11/02 24:00
Schedule: TU-TH-SA@09 Admin Times: 09	
Provider: PSJPROVIDER,ONE [w]	Units Units Inactive
Dispense Drugs	U/D Disp'd Ret'd Date
PREDNISONE 5MG TAB Self Med: NO	1 0 0
Entry By: PSJPROVIDER, ONE	Entry Date: 02/25/02 10:58
ACTIVITY LOG: # DATE TIME REASON	USER
Date: 02/25/02 10:58 User: PSJPHA	RMACIST,ONE
Activity: ORDER VERIFIED BY PHARMACIST	

# 8.1.3. Align Labels (Unit Dose) [PSJU AL]

The *Align Labels (Unit Dose)* option allows the user to align the label stock on a printer so that Unit Dose order information will print within the physical boundaries of the label.

### Example: Align Labels (Unit Dose)

Select Unit Dose Medications Option: ALIGn Labels (Unit Dos	, , , , , , , , , , , , , , , , , , , ,
Select LABEL PRINTER: <b><enter></enter></b> TELNET	
\ FIRST LINE OF LABEL/	
< >	
< LABEL BOUNDARIES>	
< >	
/LAST LINE OF LABEL	
XX/XX   XX/XX   XX/XX/XX XX:XX (PXXXX)   A T PATIENT ROOM-BED	' NAME
DRUG NAME SCHEDULE TYPE   D I XXX-XX- TEAM	-XXXX DOB (AGE)
DOSAGE ORDERED MED ROUTE SCHEDULE   M M SEX	DIAGNOSIS
	Y DATE/TIME ACTIVITY
WS HSM NF RPH: RN:   N S WARD GR	ROUP
Are the labels aligned correctly? Yes// $\mathbf{Y}$ (Yes)	

# 8.1.4. Label Print/Reprint [PSJU LABEL]

The *Label Print/Reprint* option allows the user to print new unprinted labels and/or reprint the latest label for any order containing a label record. When entering this option, the pharmacist will be informed if there are any unprinted new labels from auto-cancelled orders (i.e., due to ward or service transfers). The pharmacist will be shown a list of wards to choose from if these labels are to be printed at this time. The pharmacist can delete these auto-cancel labels; however, deletion will be for <u>all</u> of the labels.

Next, the pharmacist will be instructed if there are any unprinted new labels. The pharmacist can then decide whether to print them now or later.

The pharmacist can choose to print the labels for a group (G), ward (W), clinic (C), or patient (P). When group is selected, a prompt to select by ward group (W) or clinic group (C) displays. If ward, ward group, clinic, or clinic group is chosen, the label start date will be entered and the labels will print on the specified printer device. When the option to print by individual patient is chosen, an Inpatient Profile will be displayed and the pharmacist can then choose the labels from the displayed Unit Dose and IV orders to be printed on a specified printer.

# 8.1.5. Patients on Specific Drug(s) [PSJ PDV]

The *Patients on Specific Drug(s)* option creates a report that lists patients on specific Orderable Item(s), Dispense Drug(s), or Veterans Affairs (VA) class(es) of drugs. When more than one of these drugs is chosen, the user will have the option to only display patients with orders containing ALL of the selected drugs or classes. The default behavior will be to display patients with orders of ANY of the selected drugs or classes.

This option can be found under the *Supervisor's* menu or may have been added to a locally created pharmacist's menu.

The user will be prompted for the start and stop dates. Orders that are active between these two dates will be listed on the report. The user then has the choice to see only IV orders, Unit Dose orders, or both types of orders. These orders may be sorted by patient name or by the start date of the orders. The user will choose to sort by Orderable Items, Dispense Drug, or VA class of drugs and then choose one or multiple drugs or classes. If a single drug or class is chosen, the orders for that drug or class will be listed. If multiple matches for drugs or classes are designated, the report will only include patients for whom orders are found meeting the designated number of matches to drugs or classes. By using the "Select number of matches" prompt, the user may select how many of the items entered must be on the patient's record in order for the patient to be displayed in the report.

For example: Patient A has an order for ACETAMINOPHEN TAB, patient B has an order for ASPIRIN TAB, and patient C has orders for both. If the user chooses two Orderable Items (ACETAMINOPHEN TAB and ASPIRIN TAB), and enters '1' (default) on the number of matches screen, the orders of all three patients will print. If the user chooses two Orderable Items and enters '2' on the number of matches screen, only patient C's orders will print.

Selecting a parent VA class will function as if the user had selected all of its children classes manually. Users will also be able to select one or more divisions and/or wards, which will limit the results to print only patients from the locations entered. When selecting all divisions and all wards, an additional prompt is shown to allow selection of one pharmacy ward group for selected locations.

### Example: Patients on Specific Drug(s) Report

```
Select MANagement Reports Menu Option: Patients on Specific Drug(s)
Enter start date: T-9 (JAN 30, 2001)
Enter stop date: T (FEB 08, 2001)
List IV orders, Unit Dose orders, or All orders: ALL// <Enter>
Do you wish to sort by (P)atient or (S)tart Date: Patient// <Enter>
List by (O)rderable Item, (D)ispense Drug, or (V)A Class of Drugs: Orderable Item
Select PHARMACY ORDERABLE ITEM NAME: WARFARIN TAB
```

#### Example: Patients on Specific Drug(s) Report (continued)

Dispense Drugs for WARFARIN are: WARFARIN 10MG U/D WARFARIN 5MG U/D WARFARIN 2.5MG U/D WARFARIN 2MG U/D WARFARIN 5MG WARFARIN 7.5MG U/D WARFARIN 2.5MG WARFARIN 2MG WARFARIN 7.5MG WARFARIN 10MG Select PHARMACY ORDERABLE ITEM NAME: <Enter> Select number of matches: 1// <Enter> Select division: ALL// <Enter> Select ward: ALL// <Enter> You may optionally select a ward group... Select a Ward Group: <Enter> Select PRINT DEVICE: NT/Cache virtual TELNET terminal ... this may take a few minutes... ...you really should QUEUE this report, if possible... Press RETURN to continue "^" to exit: **<Enter>** 02/08/01 PAGE: 1 LISTING OF PATIENTS WITH ORDERS CONTAINING ORDERABLE ITEM(S): WARFARIN FROM 01/30/01 00:01 TO 02/08/01 24:00 \_\_\_\_\_ Start Stop Patient Order Date Date \_\_\_\_\_ PSJPATIENT, ONE WARFARIN TAB 01/30 01/31 WARFARIN TAB Give: 5MG PO QPM PRN 000-00-0001 1 EAST WARFARIN TAB 01/30 01/31 Give: 5MG PO QPM PRN

# 8.2. IV

All of the IV Output Options are located under the specified menus on the IV Menu option.

# 8.2.1. Label Menu (IV) [PSJI LBLMENU]

The *Label Menu (IV)* option allows the printing or reprinting of labels for all IV orders. All labels will have a unique Bar Code ID. This ID number is comprised for the patient internal entry number (IEN), a "V" as a delimiter, and the label sequetial number for the patient (not the order). Orders suspended for a particular delivery time; however, cannot be printed from here, but must be printed from the suspense functions. This option contains five sub-options.

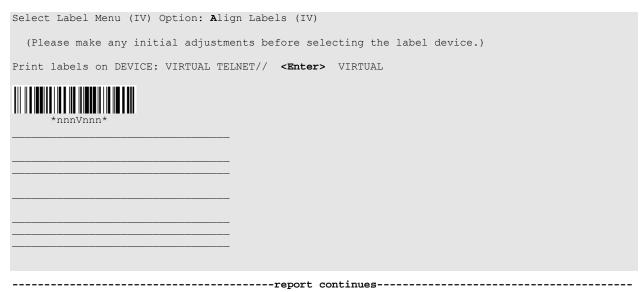
### **Example: IV Label Menu**

```
Select IV Menu Option: LABel Menu (IV)
Select Label Menu (IV) Option: ?
Align Labels (IV)
Individual Labels (IV)
Scheduled Labels (IV)
Reprint Scheduled Labels (IV)
Test Control Codes (IV)
```

# 8.2.1.1. Align Labels (IV) [PSJI ALIGNMENT]

The *Align Labels (IV)* option allows the user to align the labels on the Label printer. It will always print three test labels which display a generic Bar Code ID.

### **Example: IV Align Labels**



Example: IV Align Labels (continued)

*nnnVnnn*			
*nnnVnnn* 			
Is the label alignment correct? Yes//	(Yes)		

# 8.2.1.2. Individual Labels (IV) [PSJI LBLI]

The *Individual Labels (IV)* option allows the printing of labels for a patient's order. The pharmacist can choose whether or not the labels are to be counted as daily usage. This is often used for On-call orders or those not automatically delivered.

Once an order is selected from the patient profile, all of the printed labels that have not been marked as Completed or Given by BCMA, or have not been Reprinted, Recycled, Cancelled, or Destroyed, display on the order view. The pharmacist can select to print new labels or reprint IV labels.

### **Example: IV Individual Labels**

Patient Information	Apr 19, 2010@09:05:03	Page:	1 of	1
BCMA, ONE HUNDRED-PATIENT	Ward: BCMA		A	
PID: 666-33-0100	Room-Bed: 14-C	Ht(cm):	(	)
DOB: 04/07/35 (75)		Wt(kg):	(	)
Sex: FEMALE	Admitted: 02/08/02			

Dx: SEVERA ANEMIA Last transferred: \*\*\*\*\*\*\* Allergies - Verified: STRAWBERRIES Non-Verified: Adverse Reactions: Inpatient Narrative: Outpatient Narrative: Enter ?? for more actions 
 PU Patient Record Update
 NO New Order Entry

 DA Detailed Allergy/ADR List
 IN Intervention Menu
 VP View Profile Select Action: View Profile// View Profile SHORT, LONG, or NO Profile? SHORT// SHORT 

 Apr 19, 2010@09:05:31
 Page:

 BCMA, ONE HUNDRED-PATIENT
 Ward: BCMA

 PID: 666-33-0100
 Room-Bed: 14-C
 Ht(cm):

 DOB: 04/07/35 (75)
 Sex: FEMALE

 1 of 1 Ht (cm): Wt (kg): A (\_\_\_\_\_ Sex: FEMALE Admitted: 02/08/02 Last transferred: \*\*\*\*\*\*\* Dx: SEVERA ANEMIA CrCL: <Not Found> BSA (m2): Last fill Type Start Stop Stat Renew # Additive ----- Active ---1 CALCIUM GLUCONATE 5 GM (1) \*\* N/P \*\* #0 H 04/19 04/22 A MAGNESIUM SULFATE 8 GM (2) POTASSIUM CHLORIDE 20 MEO in DEXTROSE 10% IN WATER 1000 ML 150 ml/hr Enter ?? for more actions Enter ?? for more actions PI Patient Information SO Select Order PU Patient Record Update NO (New Order Entry) Select Action: Quit// 1 \_\_\_\_\_ Patient: BCMA, ONE HUNDRED-PATIENT Status: ACTIVE Order number: 9 Type: HYPERAL \*(1) Additives: CALCIUM GLUCONATE 5 GM 1 MAGNESIUM SULFATE 8 GM 2 POTASSIUM CHLORIDE 20 MEQ \*(2) Solutions: DEXTROSE 10% IN WATER 1000 ML Start: 04/19/10 13:30 Duration: \* (4) \*(3) Infusion Rate: 150 ml/hr Stop: 04/22/10 24:00 \*(5) Med Route: IV \*(6) Last Fill: \*\*\*\*\*\*\* \*(7) Schedule: Admin Times: Provider: (8) Quantity: 0 (9) Provider: PHARMACIST, SEVENTEEN [w] Cum. Doses: (10) Other Print: (11) Remarks : IV Room: ONE BCMA Entry By: PHARMACIST, SEVENTE Entry Date: 04/19/10 07:30 Enter RETURN to continue or '^' to exit:

#### Example: IV Individual Labels (Print New Labels)

Individual IV Labels Apr 19, 2010@09:06:27 BCMA,ONE HUNDRED-PATIENT Ward: BCMA PID: 666-33-0100 Room-Bed: 14-C Ht(cm): DOB: 04/07/35 (75) Wt(kg) Page: 1 of 1 A Ht(cm): ( DOB: 04/07/35 (75) Wt(kg): CALCIUM GLUCONATE 5 GM (1) C 04/19 04/22 A MAGNESIUM SULFATE 8 GM (2) POTASSIUM CHLORIDE 20 MEQ in DEXTROSE 10% IN WATER 1000 ML 150 ml/ hr ----- Labels available for reprint -----Enter ?? for more actions NL Print New Labels RL Reprint IV Labels Select Item(s): Quit// NL Print New Labels Number of labels to print: 8 Count as daily usage? Yes// (Yes)

**Note:** This order needs four bags per day. In this example, printing eight labels will cover two days of usage. The usage count is stored in the order and is part of the calculation for placing the correct additive(s) in the appropriate bag(s).

Labels for Day 1 100115V56 [9] 0100 BCMA 04/19/10 BCMA,ONE HUNDRED-PATIENT 14-C

\_\_\_\_\_

DEXTROSE 10% IN WATER 1000 ML CALCIUM GLUCONATE 5 GM POTASSIUM CHLORIDE 20 MEQ

ROUTE: INTRAVENOUS 150 ml/hr Fld by: Chkd by: 1[8]



**Note:** Label 1[8] showed only two additives and a solution. The reason for this was CALCIUM GLUCONATE 5 GM was specified for bottle (bag) 1 only. POTASSIUM CHLORIDE 20 MEQ appeared on all of the labels because it supposed to be included in all of the bags.

100115V57 [9] 0100 BCMA 04/19/10 BCMA,ONE HUNDRED-PATIENT 14-C \_\_\_\_\_\_ DEXTROSE 10% IN WATER 1000 ML MAGNESIUM SULFATE 8 GM POTASSIUM CHLORIDE 20 MEQ ROUTE: INTRAVENOUS 150 ml/hr Fld by:\_\_\_\_Chkd by:\_\_\_\_\_ 2[8]



**Note:** Label 2[8] showed only two additives and a solution. The reason for this was MAGNESIUM SULFATE 8 GM was specified for bottle (bag) 2 only. The POTASSIUM CHLORIDE 20 MEQ appeared on all of the labels because it supposed to be included in all of the bags. CALCIUM GLUCONATE 5 GM was omitted since it was not to be added to the second bag.

100115V58 [9] 0100 BCMA 04/19/10 BCMA, ONE HUNDRED-PATIENT 14-C \_\_\_\_\_ DEXTROSE 10% IN WATER 1000 ML POTASSIUM CHLORIDE 20 MEQ ROUTE: INTRAVENOUS 150 ml/hr Fld by: Chkd by: 3[8] 100115V59 [9] 0100 BCMA 04/19/10 BCMA, ONE HUNDRED-PATIENT 14-C \_\_\_\_\_

DEXTROSE 10% IN WATER 1000 ML POTASSIUM CHLORIDE 20 MEQ

ROUTE: INTRAVENOUS 150 ml/hr Fld by: Chkd by: 4[8]



**Note:** Label 3[8] and 4[8] show only one additive and a solution. The POTASSIUM CHLORIDE 20 MEQ appeared on the label because it supposed to be included in all of the bags. The CALCIUM GLUCONATE 5 GM and MAGNESIUM SULFATE 8 GM were omitted since they were not specified to be added to the third or fourth bag.

```
Labels for Day 2:
```

100115V60 [9] 0100 BCMA 04/19/10 BCMA,ONE HUNDRED-PATIENT 14-C

DEXTROSE 10% IN WATER 1000 ML CALCIUM GLUCONATE 5 GM POTASSIUM CHLORIDE 20 MEQ

```
ROUTE: INTRAVENOUS
150 ml/hr
Fld by: Chkd by:
5[8]
```

```
100115V61
[9] 0100 BCMA 04/19/10
BCMA, ONE HUNDRED-PATIENT 14-C
DEXTROSE 10% IN WATER 1000 ML
MAGNESIUM SULFATE 8 GM
POTASSIUM CHLORIDE 20 MEQ
                      _____
ROUTE: INTRAVENOUS
150 ml/hr
Fld by:____Chkd by:___
6[8]
100115V62
[9] 0100 BCMA 04/19/10
BCMA, ONE HUNDRED-PATIENT 14-C
DEXTROSE 10% IN WATER 1000 ML
POTASSIUM CHLORIDE 20 MEQ
ROUTE: INTRAVENOUS
150 ml/hr
Fld by:____Chkd by:___
7[8]
100115V63
[9] 0100 BCMA 04/19/10
BCMA, ONE HUNDRED-PATIENT 14-C
                      _____
DEXTROSE 10% IN WATER 1000 ML
POTASSIUM CHLORIDE 20 MEQ
ROUTE: INTRAVENOUS
```

150 ml/hr Fld by:\_\_\_Chkd by:\_\_\_ 8[8]

#### Example: IV Individual Labels (Reprint IV Labels)

```
        IV Profile
        Apr 19, 2010@09:30:16
        Page:
        1 of
        1

        BCMA, ONE HUNDRED-PATIENT
        Ward:
        BCMA
        A

        PID:
        666-33-0100
        Room-Bed:
        14-C
        Ht (cm):
        (_____)

        DOB:
        04/07/35 (75)
        Wt (kg):
        (______)

                                                             Admitted: 02/08/02
    Sex: FEMALE
    Dx: SEVERA ANEMIA
                                                         Last transferred: ******
   CrCL: <Not Found>
                                                                     BSA (m2):
   Additive
                                          Last fill
                                                                   Type Start Stop Stat Renew
#
         ----- A c t i v e ---
                                                                         _____
    1 CALCIUM GLUCONATE 5 GM (1) APR 19 09:07 #8 H 04/19 04/22 A
       MAGNESIUM SULFATE 8 GM (2)
       POTASSIUM CHLORIDE 20 MEQ
       in DEXTROSE 10% IN WATER 1000 ML 150
           ml/hr
             Enter ?? for more actions
PI Patient Information SO Select Order
PU Patient Record Update NO (New Order Entry)
Select Action: Quit// 1
```

\_\_\_\_\_ Patient: BCMA, ONE HUNDRED-PATIENT Status: ACTIVE Order number: 9 \*(1) Additives: Type: HYPERAL CALCIUM GLUCONATE 5 GM 1 MAGNESIUM SULFATE 8 GM 2 POTASSIUM CHLORIDE 20 MEQ \*(2) Solutions: DEXTROSE 10% IN WATER 1000 ML Duration: \* (4) Start: 04/19/10 13:30 \*(3) Infusion Rate: 150 ml/hr Med Route: IV \*(6) Stop: 04/22/10 24:00 \*(5) Last Fill: 04/19/10 09:07 \*(7) Schedule: (8) Admin Times: Quantity: 8 \*(9) Provider: PHARMACIST, SEVENTEEN [w] Cum. Doses: 8 (10) Other Print: (11) Remarks : IV Room: ONE BCMA Entry By: PHARMACIST, SEVENTE Entry Date: 04/19/10 07:30 Individual IV Labels Apr 19, 2010@09:30:57 Page: 1 of 3 BCMA, ONE HUNDRED-PATIENT Ward: BCMA Α PID: 666-33-0100 Room-Bed: 14-C Ht(cm): ( DOB: 04/07/35 (75) Wt(kg): CALCIUM GLUCONATE 5 GM (1) C 04/19 04/22 A MAGNESIUM SULFATE 8 GM (2) POTASSIUM CHLORIDE 20 MEQ in DEXTROSE 10% IN WATER 1000 ML 150 ml/ hr ------ Labels available for reprint ------1. 100115V56 CALCIUM GLUCONATE 5 GM (1) POTASSIUM CHLORIDE 20 MEQ DEXTROSE 10% IN WATER 1000 ML 150 ml/hr 1[8] 2. 100115V57 MAGNESIUM SULFATE 8 GM (2) POTASSIUM CHLORIDE 20 MEQ DEXTROSE 10% IN WATER 1000 ML Enter ?? for more actions NL Print New Labels RL Reprint IV Labels Select Item(s): Next Screen// RL Reprint IV Labels Count as daily usage? Yes// NO (No) Select from 1 - 8 or <RETURN> to select by BCMA ID: 1 100115V64 [9] 0100 BCMA 04/19/10 BCMA, ONE HUNDRED-PATIENT 14-C \_\_\_\_\_ DEXTROSE 10% IN WATER 1000 ML CALCIUM GLUCONATE 5 GM POTASSIUM CHLORIDE 20 MEQ \_\_\_\_\_ ROUTE: INTRAVENOUS 150 ml/hr Fld by: Chkd by: 1[8]

**Note:** This label is an exact copy of the one printed in the 'Print New Labels' above for Label 1 with the exception of the barcode ID.

(This page included for two-sided copying.)

196d

# 8.2.1.3. Scheduled Labels (IV) [PSJI LBLS]

The *Scheduled Labels (IV)* option prints labels for a particular scheduled manufacturing time. Usually a Manufacturing List has been run prior to the printing of the labels. If this has been done, the labels will print immediately and in the same order as on the Manufacturing List. The use of this option also causes workload counts in the IV STATS file the first time they are printed. If they are printed a second time (e.g., due to a paper jam), the system knows they have been previously counted and will not count them in workload counts again. However, if the Ward List is re-run, and scheduled labels are printed again, the labels will be counted again in the workload.

This option displays the unique Bar Code ID for each label printed.

#### **Example: IV Scheduled Labels**

 **Example: IV Scheduled Labels (continued)** 



[64] 0001 1 EAST 03/19/02 PSJPATIENT1,ONE B-12

MVI 10 ML 0.9% SODIUM CHLORIDE 1000 ML

Dose due at: 03/19/02 1300 INFUSE OVER 8 HOURS. QDAILY 09-Fld by: Chkd by: 1[4]

\*739V745\*

[64] 0001 1 EAST 03/19/02 PSJPATIENT1,ONE B-12

MVI 10 ML 0.9% SODIUM CHLORIDE 1000 ML

Dose due at: 03/19/02 1700 INFUSE OVER 8 HOURS. QDAILY 09 Fld by: Chkd by: 2[4]



[64] 0001 1 EAST 03/19/02 PSJPATIENT1,ONE B-12

MVI 10 ML 0.9% SODIUM CHLORIDE 1000 ML

Dose due at: 03/19/02 2100 INFUSE OVER 8 HOURS. QDAILY 09 Fld by: Chkd by: 3[4]



[64] 0001 1 EAST 03/19/02 PSJPATIENT1,ONE B-12

MVI 10 ML 0.9% SODIUM CHLORIDE 1000 ML

Dose due at: 03/20/02 0900 INFUSE OVER 8 HOURS. QDAILY 09 Fld by: \_\_\_\_ Chkd by: \_\_\_\_ 4[4]

## 8.2.1.4. Reprint Scheduled Labels (IV) [PSJI LBLR]

The *Reprint Scheduled Labels (IV)* option allows scheduled labels to be reprinted in case of printer problems, or other occurrences, in which a portion of the scheduled labels failed to print. Labels printed with the reprint option will only be counted as usage if they were not counted during the original printing of scheduled labels. Each IV label will contain a unique Bar Code ID printed as the first line of the label.

Once a date has been selected, only manufacturing times for which scheduled labels have been attempted will be displayed for reprinting. The pharmacist is prompted for the patient's name(s) and the order number of the last and next usable labels. If **??** is entered at a prompt for order number, a profile will be displayed showing only orders for that patient which are on the current ward list. If no entry is made for the patient's name and order number on the "NEXT usable label:" prompt, labels will be printed from the "LAST usable label" selected, to the end.

**Note:** The *Ward List (IV)* and *Scheduled Labels (IV)* options <u>MUST</u> be run for the chosen date before the user can use this option.

This option also checks the status of the order. If the order has been documented as Completed or Given by BCMA, the label will not be re-printed.

# 8.2.1.5. Test Control Codes (IV) [PSJI CONTROL CODES]


The *Test Control Codes (IV)* option allows the user to print an IV label for the purpose of verifying the control code definitions. These control code definitions are needed for the Zebra printers and are input by IRM into the TERMINAL TYPE file. An entire label is not printed, just a Bar Code ID and one line of underscores.

#### **Example: Testing Control Codes**

Select Label Menu (IV) Option: TESt Control Codes (IV)
Select IV ROOM NAME: <Enter> TST ISC ROOM
You are signed on under the TST ISC ROOM IV ROOM
Current IV LABEL device is: <Enter> ZEBRA 1
Current IV REPORT device is: <Enter> NT TELNET TERMINAL
 (Please make any initial adjustments before selecting the label device.)
Print labels on DEVICE: ZEBRA 1// <Enter> Zebra Barcode Printer

-----report continues-----

**Example: Testing Control Codes (continued)** 



Is the label alignment correct? Yes//

# 8.2.2. REPorts (IV) [PSJI REPORTS]

The *REPorts (IV)* option leads to the selection of one of the pre-set reports of the IV module. This option contains five sub-options.

#### **Example: IV Reports**

```
Select IV Menu Option: REPorts (IV)
Select REPorts (IV) Option: ?
Active Order List (IV)
INpatient Stop Order Notices
IV Drug Formulary Report (IV)
Patient Profile Report (IV)
Renewal List (IV)
```

# 8.2.2.1. Active Order List (IV) [PSJI ACTIVE]

The Active Order List (IV) creates a report to show all orders that are active at the time that this report is run. This report is similar to the Ward List (IV) option, since the Ward List report also contains all active orders when it is run; however, this report maintains the following attributes:

- Can be run at any time rather than only at a start of coverage time
- Will not affect the calculation of number of labels needed after order entry (Running the *Ward List (IV)* affects the count of labels needed in label prompt, Action (PBS))
- Will contain all types of IV orders (hyperals, admixtures, piggybacks, chemos, and syringes)
- Can be run for specific ward(s)

------

**Note:** At the "Start at WARD:" or "Stop at WARD:" prompts, the user can enter **^OUTPATIENT** to get reports for Outpatient IVs. The user can enter ward location, synonym, or name of service. The IV module prints this report in alphabetical order. Therefore, the user should carefully select the beginning and ending wards to make sure the beginning ward is alphabetically before the ending ward.

#### **Example: IV Active Order List**

#### Example: IV Active Order List (continued)

Active order list Printed on: MAR 19,2001 13:51 Patient name Order Stop date Provider \_\_\_\_\_ \*\*\*\* Ward: 1 EAST \*\*\*\* MVI 10 ML B-12 MAR 20,2001 24:00 PSJPROVIDER,ONE PSJPATIENT1, ONE 0.9% SODIUM CHLORIDE 1000 ML 0001 [64] INFUSE OVER 8 HOURS. QDAILY (09) POTASSIUM CHLORIDE 40 MEQ MAR 26,2001 24:00 PSJPROVIDER,ONE в-12 PSJPATIENT1, ONE 0.9% SODIUM CHLORIDE 100 ML 0001 [65] 100 ml/hr Select REPorts (IV) Option:

## 8.2.2.2. INpatient Stop Order Notices [PSJ EXP]

The *INpatient Stop Order Notices* option produces a list of patients' medication orders that are about to expire. Action must be taken (using VA FORM 10-1158) if these medications are to be re-ordered.

The next prompt allows the pharmacist to select by group (G), ward (W), clinic (C), or patient (P). When group is selected, a prompt to select by ward group (W) or clinic group (C) displays. If the user chooses to print by ward, the selection to sort by administration teams is displayed. ALL teams (default selection), multiple teams, or one administration team may be chosen.

Start and stop dates will be prompted next.

This option will list both Unit Dose orders and IV orders. The user may choose to print All, which is the default, or either the Unit Dose or IV orders.

Special Instructions for Unit Dose orders and Other Print Information for IV orders are listed on the report. IV orders are sorted by the Orderable Item of the first additive or solution in the order. The Orderable Item with each additive and solution is displayed along with the strength/volume specified. The schedule type for all IV orders is assumed to be continuous.

#### **Example: Inpatient Stop Order Notices**

Select Reports Menu Option: INpatient Stop Order Notices Select by GROUP (G), WARD (W), CLINIC (C), or PATIENT (P): PATIENT <Enter> Select PATIENT: **PSJPATIENT2,TWO** 000-00-0002 02/22/42 1 West Enter start date: T (SEP 19, 2000) Enter stop date: **T+7** (SEP 26, 2000) List IV orders, Unit Dose orders, or All orders: ALL// <Enter> Select PRINT DEVICE: 0;80 TELNET ... this may take a few minutes... ... you really should QUEUE this report, if possible... Enter RETURN to continue or '^' to exit: **<Enter>** AS OF: 09/19/00 13:14 Page: 1 THE FOLLOWING MEDICATIONS WILL EXPIRE FROM 09/19/00 00:01 THROUGH 09/26/00 24:00 TO CONTINUE MEDICATIONS, PLEASE REORDER ON VA FORM 10-1158. PSJPATIENT2, TWO Ward: 1 West JPATIENT2,TWO Ward: 1 wes PID: 000-00-0002 Room-Bed: A-6 Ht(cm): 167.64 (04/21/99) DOB: 02/22/42 (58) Wt(kg): 85.00 (04/21/99) Sex: MALE Admitted: 09/16/99 Dx: TEST PATIENT CrCL: <Not Found> BSA (m2): 1.59 Allergies: CARAMEL, CN900, LOMEFLOXACIN, PENTAMIDINE, PENTAZOCINE, CHOCOLATE, NUTS, STRAWBERRIES, DUST NV Aller.: AMOXICILLIN, AMPICILLIN, TAPE, FISH, FLUPHENAZINE DECANOATE ADR: ST Start Stop Medication Status/Info Provider Dosage \_\_\_\_\_ C 09/19 09/22/00 18:00 A AMPICILLIN 1 GM in 0.45% NACL 100 ML QID PSJPROVIDER, ONE IV QID PENTAMIDINE ISETHIONATE 1 MG C 09/19 09/22/00 18:00 A in 0.45% NACL 1000 ML 8 MG/HR PSJPROVIDER, PSJPROVIDER, ONE IV 8 MG/HR@1 ACETAMINOPHEN 300/CODEINE 30 TAB C 09/16 09/22/00 22:00 A Give: 2 TABS PO QDAILY PSJPROVIDER, ONE BENZOYL PEROXIDE GEL, TOP C 09/19 09/22/00 22:00 A Give: APPLY SMALL AMOUNT TOP QDAILY PSJPROVIDER, ONE Special Instructions: TEST RANITIDINE TAB C 09/18 09/22/00 22:00 A Give: 150MG PO BID PSJPROVIDER, ONE THEOPHYLLINE CAP, SA C 09/18 09/22/00 22:00 A Give: 400MG PO QID PSJPROVIDER, ONE Special Instructions: TESTING PSJPATIENT2, TWO 000-00-0002 1 West A-6

## 8.2.2.3. IV Drug Formulary Report (IV) [PSJI DRUG FORM]

The *IV Drug Formulary Report (IV)* option creates a report to allow the user to print out all information on any of the defined IV drugs. It is a VA FileMan report; therefore, the user can choose which fields to print.

#### **Example: IV Drug Formulary Report**

```
Select REPorts (IV) Option: IV Drug Formulary Report (IV)
Are you printing drug information from ...
the IV ADDITIVE file or IV SOLUTION file ? ADDITIVE// <Enter> ADDITIVE
SORT BY: PRINT NAME// <Enter>
START WITH PRINT NAME: FIRST// <Enter>
FIRST PRINT FIELD: ??
   Choose from:
  .01 PRINT .....
GENERIC DRUG
          GENERIC D
DRUG UNIT
  2
  3
              NUMBER OF DAYS FOR IV ORDER
USUAL IV SCHEDULE

USUAL IV SCHEDULE
ADMINISTRATION TIMES
QUICK CODE (multiple)
AVERAGE DRUG COST PER UNIT
ELECTROLYTES (multiple)
SYNONYM (multiple)
DRUG INFORMATION (word-processing)
*STATUS
INFORMATION

              INACTIVATION DATE
  12
  13
              CONCENTRATION
  14
15
               MESSAGE
              PHARMACY ORDERABLE ITEM
               *PRIMARY DRUG
  16
               USED IN IV FLUID ORDER ENTRY
   17
     TYPE '&' IN FRONT OF FIELD NAME TO GET TOTAL FOR THAT FIELD,
        '!' TO GET COUNT, '+' TO GET TOTAL & COUNT, '#' TO GET MAX & MIN,
        ']' TO FORCE SAVING PRINT TEMPLATE
     TYPE '[TEMPLATE NAME]' IN BRACKETS TO USE AN EXISTING PRINT TEMPLATE
    YOU CAN FOLLOW FIELD NAME WITH ';' AND FORMAT SPECIFICATION(S)
FIRST PRINT FIELD: .01 PRINT NAME
THEN PRINT FIELD: DRUG INFORMATION (word-processing)
THEN PRINT FIELD: <Enter>
DEVICE: VIRTUAL Right Margin: 80// <Enter>
IV ADDITIVES LIST
                                              MAR 19,2001 13:54 PAGE 1
                       DRUG INFORMATION
PRINT NAME
_____
10% DEXTROSE
10% DEXTROSE
5% DEXTROSE
5-FLUOURACTL
```

50% DEXTROSE ACETAMINOPHEN

-----report continues-----

#### **Example: IV Drug Formulary Report (continued)**

AMPICILLIN	Trade Name: Polycillin-N Omnipen-N Fluid Compatibility: D5W, NS Stability: In NS 8 hrs. at room temp., 72 hrs. refrigerated In D5W 2 hrs. at room temp., 4 hrs. refrigerated Administration: iGM or less in 50ML over 30 minutes Over iGM in 100ML over 60 minutes
C2TESTDRUG CEFAMANDOLE CEFAZOLIN	
IV ADDITIVES LIST PRINT NAME	MAR 19,2001 13:54 PAGE 2 DRUG INFORMATION
CEFOXITIN CEFTRIAXONE CEPHAPIRIN CIMETIDINE FUROSEMIDE GENTAMICIN GENTAMYCIN HEPARIN KCL MVI OXACILLIN PENICILLIN G POTASSIUM CHLORIDE XXXXXXXXX PROLEUKIN	

## 8.2.2.4. Patient Profile Report (IV) [PSJI PROFILE REPORT]

The *Patient Profile Report (IV)* option will allow a patient profile to be printed. With each profile printed, a view of each order within the profile can also be printed. Additionally, with each view the user can choose to have the activity log and the label log printed.

#### **Example: IV Patient Profile Report**

#### Example: IV Patient Profile Report (continued)

03/19/01 14:35 IV PATIENT PROFILE VAMC: ALBANY (500) \_ \_ \_ \_ \_ \_ \_ \_ \_ \_ \_ \_ \_ \_ \_ \_ \_ \_ \_ \_ \_ \_ \_ \_ \_ \_ \_ \_ \_ \_ \_ \_ \_ \_ \_ \_ \_ . PSJPATIENT1,ONE Ward: 1 EAST PID: 000-00-0001 Room-Bed: B-12 Ht(cm): \_\_\_\_\_ (\_\_\_\_ DOB: 08/18/20 (80) Wt(kg): Admitted: 05/03/00 Sex: MALE Dx: TESTING CrCL: <Not Found> BSA (m2): Pharmacy Narrative: Allergies: No Allergy Assessment ADR: Type Start Stop Stat # Additive Last fill in 0.9% SODIUM CHLORIDE 1000 ML 100 ml/hr 2 MVI 10 ML MAR 19 12:06 #4 P 03/19 03/20 A in 0.9% SODIUM CHLORIDE 1000 ML 125 ml/hr CEFAMANDOLE 1 GM \*\* N/P \*\* #0 A 02/15 02/22 H 3 in 0.9% SODIUM CHLORIDE 100 ML QID ON CALL ------Pending-------4 FLUOROURACIL INJ,SOLN \*\* N/P \*\* #0 \*\*\*\*\* \*\*\*\*\* PR Give: 100MG/2ML PO QDAILY 5 TIMOLOL SOLN, OPH \*\* N/P \*\* #0 P \*\*\*\* \*\*\*\* P Give: OU Q12H -----Not Active ------6 MVI 5 ML MAR 15 12:47 #3 P 03/15 03/16 E in 0.9% SODIUM CHLORIDE 500 ML QDAILY MAR 15 12:40 #1 P 03/15 03/15 D 7 MVI 10 ML in NORMAL SALINE 1000 ML QDAILY \*\* N/P \*\* #0 C 03/02 03/03 E C2TESTDRUG 1 LITER in 0.9% SODIUM CHLORIDE 100 ML QDAILY \_\_\_\_\_ Patient: PSJPATIENT1,ONE Status: ACTIVE \*(1) Additives: Order number: 65 Type: ADMIXTURE <DIN> POTASSIUM CHLORIDE 40 MEQ \*(2) Solutions: 0.9% SODIUM CHLORIDE 1000 ML \*(4) Start: 03/19/01 11:30 Duration: \*(3) Infusion Rate: 100 ml/hr (6) Stop: 03/26/01 24:00 Last Fill: 03/19/01 12:06 \*(6) \*(5) Med Route: IV Schedule: \*(7) (8) Admin Times: \*(9) Provider: Quantity: 20 Provider: PSJPROVIDER,ONE [es] Cum. Doses: 21 (10) Other Print: (11) Remarks : Entry By: PSJPROVIDER, ONE Entry Date: 03/19/01 11:30 ACTIVITY LOG: # DATE TIME REASON USER \_\_\_\_\_ No activity LOG to report.

-----report continues-----

#### **Example: IV Patient Profile Report (continued)**

LABEL LOG:

#	DATE/TIME	ACTION	USER	#LABELS	TRACK	COUNT
1	MAR 19,2001@11		PSJPHARMACIST, ONE	20	ORDER ACTION	
2	MAR 19,2001@11	:47:58 DISPENSED	PSJPHARMACIST, ONE	2	INDIVIDUAL	YES
3	MAR 19,2001011	:50:12 RECYCLED	PSJPHARMACIST, ONE	2		
4	MAR 19,2001@12		PSJPHARMACIST, ONE	1	INDIVIDUAL	YES
5	MAR 19,2001012	:06:28 DISPENSED	PSJPHARMACIST, ONE	20	SCHEDULED	YES
6	MAR 19,2001@13	:45:31 DISPENSED	PSJPHARMACIST, ONE	20	SCHEDULED	NO
Er	nter RETURN to c	ontinue or '	^' to exit: <b>^</b>			
Se	elect REPorts (I	V) Option:				

### 8.2.2.5. Renewal List (IV) [PSJI RNL]

The *Renewal List (IV)* option prints a list of all orders that need to be renewed on the date the user has specified. These orders will expire on the given date if they are not renewed.

The user will enter the beginning date and ending date of the renewal list. For example, if the user wants to know what orders will expire from noon today to noon tomorrow, T@1200 can be entered as the beginning date and T+1@1200 can be entered as the ending date.

Note: At the "Start at WARD:" or "Stop at WARD:" prompts, the user can enter ^OUTPATIENT to get reports for Outpatient IVs.

#### **Example: IV Renewal List**

#### Example: IV Renewal List (continued)

## 8.2.3. SUSpense Functions (IV) [PSJI SUSMENU]

The *SUSpense Functions (IV)* menu option will allow the user to choose from the available suspense options within the IV module. This option contains six sub-options.

#### **Example: IV Suspense Functions Menu**

```
Select IV Menu Option: SUSpense Functions (IV)
Select SUSpense Functions (IV) Option: ?
Delete Labels from Suspense (IV)
Individual Order Suspension (IV)
Labels from Suspense (IV)
Manufacturing Record for Suspense (IV)
Reprint Labels from Suspense (IV)
Suspense List (IV)
```

### 8.2.3.1. Delete Labels from Suspense (IV) [PSJI SUSLBDEL]

The *Delete Labels from Suspense (IV)* option allows the user to delete labels for orders that have been placed on suspense. The order is not affected by this option, only the labels are deleted.

#### **Example: Delete IV Labels from Suspense**

#### Example: Delete IV Labels from Suspense (continued)

Patient Name PSJPATIENT1,ONE Order Number	(1 EAST) Order		Si	uspended
64	4 labels MVI 10 ML 0.9% SODIUM CHLORIDE 1000 ML INFUSE OVER 8 HOURS. QDAILY (09)	MAR	19,2001	11:30:49
65	20 labels POTASSIUM CHLORIDE 40 MEQ 0.9% SODIUM CHLORIDE 1000 ML 100 ml/hr	MAR	19,2001	11:31:21
Select Order Number: 64 Deleted.				
Select SUSpense Functions (IV	) Option:			

## 8.2.3.2. Individual Order Suspension (IV) [PSJI INDIVIDUAL SUSPENSE]

The *Individual Order Suspension (IV)* option allows the user to suspend labels for a specific active order. The user can only suspend ten labels at a time.

These labels will then be available for the IV room to release for doses due within the present coverage interval or for the next coverage interval if the Ward List for that batch has already been run.

#### **Example: IV Individual Order Suspension**

Select SUSpense Functions (IV) Opt	ion: Individual Order Suspension (IV)
Select PATIENT: <b>PSJPATIENT1,ONE</b>	000-00-0001 08/18/20 1 EAST
Patient Information Mar	19, 2001@14:55:29 Page: 1 of 1
	ard: 1 EAST
	Bed: B-12 Ht(cm): ( )
DOB: 08/18/20 (80)	Wt(kg): ()
Sex: MALE	Admitted: 05/03/00
Dx: TESTING	Last transferred: *******
Remote: Adverse Reactions: Inpatient Narrative: Outpatient Narrative:	
Enter ?? for more action	-
PU Patient Record Update DA Detailed Allergy/ADR List VP View Profile	
Select Action: View Profile// <er< td=""><td>ter&gt; View Profile</td></er<>	ter> View Profile
SHORT, LONG, or NO Profile? SHORT	// <b><enter></enter></b> SHORT
	report continues

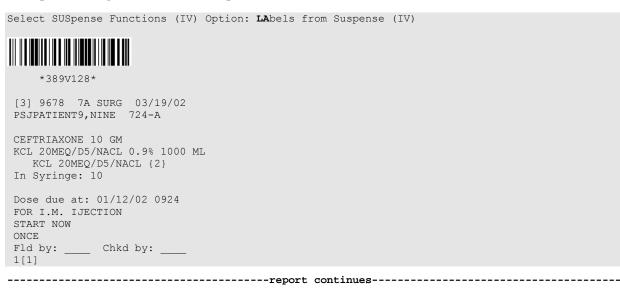
**Example: IV Individual Order Suspension (continued)** 

IV Profile	Mar 19, 2001@14:55:57 Page: 1 of 1
PSJPATIENT1, ONE	Ward: 1 EAST
PID: 000-00-0001	Room-Bed: B-12 Ht (cm): ()
DOB: 08/18/20 (80)	Wt(kg): ()
Sex: MALE	Admitted: 05/03/00
Dx: TESTING	Last transferred: *******
CrCL: <not found=""></not>	BSA (m2):
# Additive	Last fill Type Start Stop Stat
	A c t i v e
1 POTASSIUM CHLORIDE 40 MEQ in 0.9% SODIUM CHLORIDE 1 ml/hr	MAR 19 12:06 #2 A 03/19 03/26 A 000 ML 100
	MAR 19 12:06 #4 P 03/19 03/20 A
in 0.9% SODIUM CHLORIDE 1	
	Pending22
3 FLUOROURACIL INJ,SOLN Give: 100MG/2ML PO ODAI	** N/P ** #0 ***** PR LY
4 TIMOLOL SOLN, OPH	LY ** N/P ** #0 P ***** **** P
Give: OU Q12H	
Enter ?? for more	
PI Patient Information	
-	NO (New Order Entry)
Select Action: Quit// 2	
Number of labels to suspend:	2 2 Labels suspended !

## 8.2.3.3. Labels from Suspense (IV) [PSJI SUSLBLS]

The *Labels from Suspense (IV)* option prints all labels that have been suspended since the last print of labels from suspense. Once labels have been printed, they are erased from this file and may not be printed again using this option. Use the *Reprint Labels from Suspense (IV)* option if the labels need to be reprinted.

#### **Example: Printing IV Labels from Suspense**



Example: Printing IV Labels from Suspense (continued)



MVI 10 ML 0.9% SODIUM CHLORIDE 1000 ML

Dose due at: INFUSE OVER 8 HOURS. QDAILY 09 Fld by: Chkd by: 1[2]



[64] 0001 1 EAST 03/19/02
PSJPATIENT1,ONE B-12
MVI 10 ML
0.9% SODIUM CHLORIDE 1000 ML
Dose due at:

INFUSE OVER 8 HOURS. QDAILY 09- Fld by: Chkd by: 2[2]

## 8.2.3.4. Manufacturing Record for Suspense (IV) [PSJI SUSMAN]

The *Manufacturing Record for Suspense (IV)* option will compile all orders that are on suspense and print a Manufacturing List similar to the list produced by the *Manufacturing List (IV)* option. If the IV room fills a large number of IV orders from suspense, the user might want to use this Manufacturing Record to help organize this workload.

#### **Example: Manufacturing Record for Suspense**

Select SUSpense Functions (IV) Option: MANufacturing Record for Suspense (IV) MANUFACTURING LIST FROM SUSPENSE Printed on : MAR 19,2001 15:01 		
Printed on : MAR 19,2001 15:01 *** PIGGYBACKS *** MVI 100 ML Total: 4 MVI 10 ML Lot#: in 0.9% SODIUM CHLORIDE 1000 ML Lot#: [64] PSJPATIENT1,ONE (0001) (1 EAST) 1	Select SUSpense Functions (IV) Option: 1	MANufacturing Record for Suspense (IV)
*** PIGGYBACKS *** MVI 100 ML Total: 4 MVI 10 ML Lot#: in 0.9% SODIUM CHLORIDE 1000 ML Lot#: [64] PSJPATIENT1,ONE (0001) (1 EAST) 1		
MVI 100 ML Total: 4 MVI 10 ML Lot#: in 0.9% SODIUM CHLORIDE 1000 ML Lot#: [64] PSJPATIENT1,ONE (0001) (1 EAST) 1	Printed on : MAR 19,1	2001 15:01
MVI 10 ML       Lot#:         in       0.9% SODIUM CHLORIDE 1000 ML       Lot#:         [64] PSJPATIENT1,ONE (0001) (1 EAST)       1	*** PIGGYBACKS ***	
in 0.9% SODIUM CHLORIDE 1000 ML [64] PSJPATIENT1,ONE (0001) (1 EAST) 1	MVI 100 ML	Total: 4
[64] PSJPATIENT1,ONE (0001) (1 EAST) 1		Lot#:
	0.9% SODIUM CHLORIDE 10	DO ML Lot#:
Overall Total: 1	[64] PSJPATIENT1,ONE (0001) (1 EA	ST) 1
		Dverall Total: 1

## 8.2.3.5. Reprint Labels from Suspense (IV) [PSJI SUSREP]

The *Reprint Labels from Suspense (IV)* option will allow suspended labels that have been printed to be reprinted (e.g., if IV label printer was off line during initial printing). Each time labels are printed from suspense, they are assigned a batch number. When a batch of labels has to be reprinted, that batch number is entered and the labels reprinted. The default will always be the most recent batch number.

#### **Example: Reprint IV Labels from Suspense**

Select SUSpense Functions (IV) Option: REprint Labels from Suspense (IV) 1) Labels printed on: MAR 19,2002 14:57:26 Reprint batch # 1// Labels printed on MAR 19,2002 14:57:26 \*389V128\* [3] 9678 7A SURG 03/19/02 PSJPATIENT9, NINE 724-A CEFTRIAXONE 10 GM KCL 20MEQ/D5/NACL 0.9% 1000 ML KCL 20MEQ/D5/NACL {2} In Syringe: 10 Dose due at: 01/12/02 0924 FOR I.M. IJECTION START NOW ONCE Fld by: Chkd by: 1[1] \*739V141\* [64] 0001 1 EAST 03/19/02 PSJPATIENT1, ONE в-12 MVI 100 ML 0.9% SODIUM CHLORIDE 1000 ML Dose due at: INFUSE OVER 8 HOURS. QDAILY 09 Fld by: Chkd by: 1[2]

# 8.2.3.6. Suspense List (IV) [PSJI SUSLIST]

The *Suspense List (IV)* option allows the user to view the future workload of orders that have been placed on suspense (to help plan and organize the IV workload). This list can be viewed on the computer screen, or printed on the report printer device. Multiple printings of this list do not affect the suspense Manufacturing Record or suspense labels.

#### **Example: IV Suspense List**

Select SUSpense Functions (IV) Option: SUSpense List (IV) Suspense list for: MAR 19,2002 15:04 Patient name Order Suspended PSJPATIENT1, ONE (1 EAST) 3 labels MAR 19,2002 15:00:35 MVI 10 ML 0001 [64] 0.9% SODIUM CHLORIDE 1000 ML INFUSE OVER 8 HOURS. QDAILY (09) PSJPATIENT1, ONE (1 EAST) MVI 10 ML 1 label MAR 19,2002 15:01:37 0.9% SODIUM CHLORIDE 1000 ML INFUSE OVER 8 HOURS. QDAILY () \*739V142\* [64] 0001 1 EAST 03/19/02 PSJPATIENT1, ONE B-12 MVI 10 ML 0.9% SODIUM CHLORIDE 1000 ML Dose due at: INFUSE OVER 8 HOURS. QDAILY

QDAILY 09 Fld by: Chkd by: 2[2] (This page included for two-sided copying.)

# 9. Inquiries Option

# 9.1. Unit Dose

All of the Inquiries Options are located under the *INQuiries Menu* option on the *Unit Dose Medications* menu.

## 9.1.1. INQuiries Menu [PSJU INQMGR]

The *INQuiries Menu* option allows the user to view information concerning standard schedules and drugs. No information in this option can be edited, so there is no danger of disrupting the Unit Dose Medications module's operation. The *INQuiries Menu* contains the following sub-options:

#### **Example: Inquiries Menu**

```
Select Unit Dose Medications Option: INQuiries Menu
Select INQuiries Menu Option: ?
Dispense Drug Look-Up
Standard Schedules
```

# 9.1.2. Dispense Drug Look-Up [PSJU INQ DRUG]

The *Dispense Drug Look-Up* option allows the pharmacist to see what drugs are in the DRUG file, and any Unit Dose information pertaining to them.

At the "Select DRUG:" prompt, the pharmacist can answer with drug number, quick code, or VA drug class code (for IV, solution print name, or additive print name). Information about the selected drug will be displayed.

#### Example: Dispense Drug Look-Up

```
Select Unit Dose Medications Option: INQuiries Menu
Select INQuiries Menu Option: DIspense Drug Look-Up
Select DRUG: ASP
Select DRUG: ASP

1 ASPIRIN 10 GRAIN SUPPOSITORIES CN103 02-18

2 ASPIRIN 325MG CN103 N/F *90-DAY FILL*

3 ASPIRIN 325MG E.C. CN103 *90-DAY FILL*

4 ASPIRIN 325MG E.C. U/D CN103 N/F TAB

5 ASPIRIN 325MG U/D CN103

Press <RETURN> to see more, '^' to exit this list, OR

CHOOSE 1-5: 5 ASPIRIN 325MG U/D CN103

FORMULARY ITEM
                                                                                                02-18-98
                                                                                                                     INPATIENT
FORMULARY ITEM
 A UNIT DOSE DRUG
   DAY (nD) or DOSE (nL) LIMIT:
               UNIT DOSE MED ROUTE:
         UNIT DOSE SCHEDULE TYPE:
                 UNIT DOSE SCHEDULE:
CORRESPONDING OUTPATIENT DRUG:
                          ATC MNEMONIC:
ATC CANISTER: WEST WING
                                                                                       12
                                                SOUTH WING
                                                                                       12
                                                JUNK ONE
                                                                                       12
                                                TESSS
                                                                                       12
                                                11;PS(57.5,
                                                                                       12
                                                13;PS(57.5,
                                                                                       12
                                                14;PS(57.5,
                                                                                       12
                                                15;PS(57.5,
                                                                                       12
                                                16; PS (57.5,
                                                                                       12
                                                17; PS (57.5,
                                                                                      12
                                                18; PS (57.5,
21; PS (57.5,
                                                                                       12
                                                                                       12
                                                22; PS (57.5,
                                                                                       12
```

Select DRUG:

## 9.1.2.1. Standard Schedules [PSJU INQ STD SCHD]

It is extremely important for all users to know the method of schedule input. When the user enters a standard schedule, the system will echo back the corresponding Administration times.

At the "Select STANDARD SCHEDULE:" prompt, enter an administration schedule abbreviation to view information pertaining to that schedule. An explanation of the selected schedule will be displayed. To view a list of the available administration schedule abbreviations, enter a question mark (?) at the prompt "Select STANDARD SCHEDULE:".

#### **Example: Standard Schedules**

```
Select INQuiries Menu Option: STandard Schedules
Select STANDARD SCHEDULE: q4H 01-05-09-13-17-21
Schedule: Q4H Type: CONTINUOUS
Standard Admin Times: 01-05-09-13-17-21
Select STANDARD SCHEDULE:
```

# 9.2. IV

The Drug Inquiry (IV) option is located under the IV Menu option.

## 9.2.1. Drug Inquiry (IV) [PSJI DRUG INQUIRY]

By means of the *Drug Inquiry (IV)* option, pharmacists and nurses on the wards will have pertinent information concerning IV additives and solutions at their fingertips. At the "Select PRINT NAME:" prompt, the user can enter the print name, synonym, or quick code. If there is no information in the DRUG INFORMATION field of these files, the following message will be displayed:

**Example 1: IV Drug Inquiry with No Information** 

```
Drug information on: 5-FLUOURACIL
Last updated: N/A
*** No information on file. ***
```

If there is information, the system displays the date when the drug information was last updated and the drug information on file for the additive or solution chosen. This information originates from a field called DRUG INFORMATION in both the IV ADDITIVES file and the IV SOLUTIONS file. Data entered may include recommended diluent, concentration, rate of administration, stability, compatibility, precautions, cost, or other current drug information.

#### **Example 2: IV Drug Inquiry with Information**

Select IV ADDITIVES PRINT NAME:



**Note:** Drug Inquiry is allowed during order entry by entering two question marks (??) at the STRENGTH field of the "Select ADDITIVE:" prompt.

(This page included for two-sided copying.)

# **10. CPRS Order Checks – How They Work**

In CPRS, Order Checks occur by evaluating a requested order against existing patient data. Most order checks are processed via the CPRS Expert System. A few are processed within the Pharmacy, Allergy Tracking System, and Order Entry packages. Order Checks are a real-time process that occurs during the ordering session and is driven by responses entered by the ordering provider. Order Check messages are displayed interactively in the ordering session.

Order Checks review existing data and current events to produce a relevant message, which is presented to patient caregivers. Order Checks use the CPRS Expert System (OCX namespace), to define logical expressions for this evaluation and message creation. In addition to the expert system, Order Checks have some hard-coded algorithms. For example, the drug-drug interaction order check is made via an entry point in the pharmacy package whereas Renal Functions for Patients Over 65 is defined as a rule in the CPRS Expert System.

# 10.1. Order Check Data Caching

Data caching was recently added to improve the speed of order checks. Before data caching, order checks could be slow because each order check retrieved data from the other VISTA packages—even if the order checks used the same data. With data caching, the first order check in an ordering session retrieves data from other VISTA packages, uses the data to evaluate whether it should display a warning, and then stores the retrieved data in the ^XTMP("OCXCACHE" global for five minutes. The order checks that occur in the next five minutes can use the cached data, if it is the appropriate data, instead of retrieving data from the other packages. After five minutes, the cached data expires, and order checks must retrieve new data from the VISTA packages.

For example, before data caching was implemented, if an order check took 3 seconds to retrieve data from other VISTA packages, and there were 12 order checks, clinicians might wait 36 seconds to sign orders. With data caching, the first order check might take 3 seconds to retrieve the data, but subsequent order checks could use the cache and might take only .03 seconds each. That would be 3.33 seconds compared to 36 seconds. The numbers in this example are for illustration only and do not reflect real system speed. However, data caching should speed up order checks.

To avoid using all available disk space for storing data from order checks, there are several ways to clear the ^XTMP("OCXCACHE" global. ORMTIME removes data from the global when it runs. The suggested frequency for running ORMTIME is every 30 minutes, but not every site runs it that frequently. Kernel clean up utilities also remove data from the cache when they run, which is usually every 24 hours. If needed, users that have access to the programmer's prompt can manually clear the cache from that prompt by using PURGE^OCXCACHE.

(This page included for two-sided copying.)

# 11. Error Messages

Error Level	Error Message	Reason	Why message is being displayed
System	No Enhanced Order Checks can be performed.	Vendor Database cannot be reached.	The connectivity to the vendor database has gone down. A MailMan message is sent to the G. PSS ORDER CHECKS mail group when the link goes down and when it comes back up.
System	No Enhanced Order Checks can be performed.	The connection to the vendor database has been disabled.	A user has executed the Enable/Disable Vendor Database Link [PSS ENABLE/DISABLE DB LINK] option and disabled the interface.
System	No Enhanced Order Checks can be performed	Vendor database updates are being processed	The vendor database (custom and standard data) is being updated using the DATUP (Data Update) process.
Drug	Enhanced Order Checks cannot be performed for Local or Local Outpatient Drug: <drug name=""></drug>	Drug not matched to NDF	The local drug being ordered/ or on profile has not been matched to NDF. Matching the drug to a VA Product will eliminate this message.
Drug	Order Checks could not be done for Remote Drug: <drug name="">, please complete a manual check for Drug Interactions and Duplicate Therapy. Remote order indicator.</drug>		If this error message is displayed, it means that the VA product that the local or remote drug being ordered/or on the local or remote profile does not have a GCNSEQNO or in rare cases, the GCNSEQNO assigned to the VA Product does not match up with a GCNSEQNO in the vendor database.
Drug	Enhanced Order Checks cannot be performed for Orderable Item: <oi name=""></oi>	No active Dispense Drug found	Highly unlikely that this error would be seen. At the time the order check was being performed the orderable item did not have an active dispense drug associated.
Drug	Enhanced Order Checks cannot be performed for Orderable Item: <oi name=""></oi>	No active, marked for IV Fluid Order Entry IV Additive/Solution found	The orderable item associate with an IV Fluid order did not have an active IV Additive/IV Solution marked for IV fluid order entry use at the time the order check was executed. This is another error the user will probably not see.

# **11.1. Error Information**

The text in the error message and reason column will be displayed to the user. The type of error is displayed in Column 1.

#### There are three levels of error messages:

- System When such an error occurs, no drug interaction or duplicate therapy order checks will be performed. Other order checks that do not use the COTS database (FDB) will still be performed such as allergy/ADRs, duplicate drug (for outpatient only) and new CPRS order checks, etc.
- **Drug** The second error level is for the drug and no drug interaction/duplicate therapy order checks will be performed for a specific drug. When you are processing an order, you may see a drug level error for a drug that is on the profile. This indicates that a drug interaction or duplicate therapy order check will not be performed for the drug in the order you are processing against this profile drug. Profile drug errors will only be shown once per patient session. So if you process several more orders, you will not see the error again. However, if you exit the option and at some later time reselect this patient to process new orders or take action on any existing orders, you will be shown the profile drug error once again.

If a drug level error occurs on the drug in the order you are processing, no profile drug errors will be displayed. No order checks (duplicate therapy or drug interaction) will occur for the processing drug (prospective drug). The only exception to this is when you are processing an IV order with multiple prospective drugs (i.e. multiple additives).

Order There is only one type of order level error for Drug Interactions and Duplicate Therapy Order checks that you will see. However, functionally it is treated as a drug level error and will be displayed with other drug level errors. Most of the order level errors that you will see will be generated when dosage order checks are performed.

# 12. Glossary

## **Action Prompts**

There are three types of Inpatient Medications "Action" prompts that occur during order entry: ListMan, Patient/Order, and Hidden action prompts.

ListMan Action Prompts	+	Next Screen
	-	Previous Screen
	UP	Up a Line
	DN	Down a Line
	>	Shift View to Right
	<	Shift View to Left
	FS	First screen
	LS	Last Screen
	GO	Go to Page
	RD	Re Display Screen
	PS	Print Screen
	PT	Print List
	SL	Search List
	Q	Quit
	ADPL	Auto Display (on/off)
<b>Patient/Order Action Prompts</b>	PU	Patient Record Updates
	DA	Detailed Allergy/ADR List
	VP	View Profile
	NO	New Orders Entry
	NO IN	New Orders Entry Intervention Menu
		•
	IN	Intervention Menu
	IN PI SO	Intervention Menu Patient Information Select Order
	IN PI SO DC	Intervention Menu Patient Information Select Order Discontinue
	IN PI SO DC ED	Intervention Menu Patient Information Select Order Discontinue Edit
	IN PI SO DC ED FL	Intervention Menu Patient Information Select Order Discontinue Edit Flag

### Patient/Order Action Prompts

<b>Patient/Order Action Prompts</b>		
(continued)	RN	Renew
	AL	Activity Logs
	OC	On Call
	NL	Print New IV Labels
	RL	Reprint IV Labels
	RC	Recycled IV
	DT	Destroyed IV
	CA	Cancelled IV
Hidden Action Prompts	LBL	Label Patient/Report
	JP	Jump to a Patient
	OTH	Other Pharmacy Options
	MAR	MAR Menu
	DC	Speed Discontinue
	RN	Speed Renew
	SF	Speed Finish
	SV	Speed Verify
	CO	Сору
	Ν	Mark Not to be Given
	Ι	Mark Incomplete
	DIN	Drug Restr/Guide
	DA	Display Drug Allergies
	OCI	Overrides/Interventions
	СК	Check Interactions
Active Order	•	er which has not expired or been discontinued. rders also include any orders that are on hold or
Activity Reason Log	order. Th	plete list of all activity related to a patient the log contains the action taken, the date of the and the user who took the action.
Activity Ruler	relationsl and order the-floor	vity ruler provides a visual representation of the hip between manufacturing times, doses due, r start times. The intent is to provide the on- user with a means of tracking activity in the and determining when to call for doses before

	the normal delivery. The activity ruler can be enabled or disabled under the <i>SIte Parameters (IV)</i> option.
Additive	A drug that is added to an IV solution for the purpose of parenteral administration. An additive can be an electrolyte, a vitamin or other nutrient, or an antibiotic. Only electrolyte or multivitamin type additives can be entered as IV fluid additives in CPRS.
ADMINISTRATION SCHEDULE file	File #51.1. This file contains administration schedule names and standard dosage administration times. The name is a common abbreviation for an administration schedule type (e.g., QID, Q4H, PRN). The administration time entered is in military time, with each time separated from the next by a dash, and times listed in ascending order.
Administering Teams	Nursing teams used in the administration of medication to the patients. There can be a number of teams assigned to take care of one ward, with specific rooms and beds assigned to each team.
Admixture	An admixture is a type of intravenously administered medication comprised of any number of additives (including zero) in one solution. It is given at a specified flow rate; when one bottle or bag is empty, another is hung.
APSP INTERVENTION file	File #9009032.4. This file is used to enter pharmacy interventions. Interventions in this file are records of occurrences where the pharmacist had to take some sort of action involving a particular prescription or order. A record would record the provider involved, why an intervention was necessary, what action was taken by the pharmacists, etc.
Average Unit Drug Cost	The total drug cost divided by the total number of units of measurement.
ВСМА	A VistA computer software package named Bar Code Medication Administration. This package validates medications against active orders prior to being administered to the patient.

BSA	Body Surface Area. The Dubois formula is used to calculate the Body Surface Area using the following formula:
	BSA (m <sup>2</sup> ) = $0.20247$ x Height (m) <sup>0.725</sup> x Weight (kg) <sup>0.425</sup>
	The equation is performed using the most recent patient height and weight values that are entered into the vitals package.
	The calculation is not intended to be a replacement for independent clinical judgment.
Calc Start Date	Calculated Start Date. This is the date that would have been the default Start Date/Time for an order if no duration was received from CPRS. Due to the existence of a duration, the default Start Date/Time of the order becomes the <u>expected first dose</u> .
Calc Stop Date	Calculated Stop Date. This is the date that would have been the default Stop Date/Time for an order if no duration was received from CPRS. Due to the existence of a duration, the default Stop Date/Time of the order becomes the <u>expected first dose</u> plus the duration.
Chemotherapy	Chemotherapy is the treatment or prevention of cancer with chemical agents. The chemotherapy IV type administration can be a syringe, admixture, or a piggyback. Once the subtype (syringe, piggyback, etc.) is selected, the order entry follows the same procedure as the type that corresponds to the selected subtype (e.g., piggyback type of chemotherapy follows the same entry procedure as regular piggyback IV).
Chemotherapy "Admixture"	The Chemotherapy "Admixture" IV type follows the same order entry procedure as the regular admixture IV type. This type is in use when the level of toxicity of the chemotherapy drug is high and is to be administered continuously over an extended period of time (e.g., seven days).
Chemotherapy "Piggyback"	The Chemotherapy "Piggyback" IV type follows the same order entry procedure as the regular piggyback IV type. This type of chemotherapy is in use when the chemotherapy drug does not have time constraints on how fast it must be infused into the patient. These types are normally administered over a 30 - 60 minute interval.

Chemotherapy "Syringe"	The Chemotherapy "Syringe" IV type follows the same order entry procedure as the regular syringe IV type. Its administration may be continuous or intermittent. The pharmacist selects this type when the level of toxicity of the chemotherapy drug is low and needs to be infused directly into the patient within a short time interval (usually 1-2 minutes).
Child Orders	One or more Inpatient Medication Orders that are associated within a Complex Order and are linked together using the conjunctions AND and OR to create combinations of dosages, medication routes, administration schedules, and order durations.
CLINIC DEFINITION File	File #53.46. This file is used in conjunction with Inpatient Medications for Outpatients (IMO) to give the user the ability to define, by clinic, default stop dates, whether to auto-dc IMO orders, and whether to send IMO orders to BCMA.
Clinic Group	A clinic group is a combination of outpatient clinics that have been defined as a group within Inpatient Medications to facilitate processing of orders.
Complex Order	<ul> <li>An order that is created from CPRS using the Complex Order dialog and consists of one or more associated Inpatient Medication orders, known as "child" orders. Inpatient Medications receives the parent order number from CPRS and links the child orders together. If an action of FN (Finish), VF (Verify), DC (Discontinue), or RN (Renew) is taken on one child order, the action must be taken on all of the associated child orders. For example:</li> <li>If one child order within a Complex Order is made active, all child orders in the Complex Order must be made active.</li> <li>If one child order within a Complex Order is discontinued, all child orders in the Complex Order must be discontinued.</li> <li>If one child order within a Complex Order is renewed, all child orders in the Complex Order is renewed, all child orders in the Complex Order is renewed, all child orders in the Complex Order is must be discontinued.</li> </ul>

Continuous IV Order	Inpatient Medications IV order not having an administration schedule. This includes the following IV types: Hyperals, Admixtures, Non-Intermittent Syringe, and Non-Intermittent Syringe or Admixture Chemotherapy.
Continuous Syringe	A syringe type of IV that is administered continuously to the patient, similar to a hyperal IV type. This type of syringe is commonly used on outpatients and administered automatically by an infusion pump.
Coverage Times	The start and end of coverage period designates administration times covered by a manufacturing run. There must be a coverage period for all IV types: admixtures and primaries, piggybacks, hyperals, syringes, and chemotherapy. For one type, admixtures for example, the user might define two coverage periods; one from 1200 to 0259 and another from 0300 to 1159 (this would mean that the user has two manufacturing times for admixtures).
CPRS	A VistA computer software package called Computerized Patient Record Systems. CPRS is an application in VistA that allows the user to enter all necessary orders for a patient in different packages from a single application. All pending orders that appear in the Unit Dose and IV modules are initially entered through the CPRS package.
CrCL	Creatinine Clearance. The CrCL value which displays in the pharmacy header is identical to the CrCL value calculated in CPRS. The formula approved by the CPRS Clinical Workgroup is the following: Modified Cockcroft-Gault equation using Adjusted
	Body Weight in kg (if $ht > 60$ in) This calculation is not intended to be a replacement for
	independent clinical judgment.
Critical Drug-Drug Interaction	One of two types of drug-drug interactions identified by order checks. The other type is a "significant" drug- drug interaction
Cumulative Doses	The number of IV doses actually administered, which equals the total number of bags dispensed less any Recycled, Destroyed, or Cancelled bags.

DATUP	Data Update (DATUP). Functionality that allows th Pharmacy Enterprise Customization System (PECS) send out VA custom and standard commercial-off-th shelf (COTS) vendor database changes to update the production and pre-production centralized MOCHA databases at Austin and Philadelphia.	) to he- e
Default Answer	The most common answer, predefined by the system save time and keystrokes for the user. The default answer appears before the two slash marks (//) and c be selected by the user by pressing <b><enter< b="">&gt;.</enter<></b>	
Dispense Drug	The Dispense Drug name has the strength attached t (e.g., Acetaminophen 325 mg). The name alone with a strength attached is the Orderable Item name.	
Delivery Times	The time(s) when IV orders are delivered to the war	ds.
Dosage Ordered	After the user has selected the drug during order ent the dosage ordered prompt is displayed.	ry,
DRUG ELECTROLYTES File	File #50.4. This file contains the names of anions/cations, and their concentration units.	
DRUG File	File #50. This file holds the information related to e drug that can be used to fill a prescription.	ach
Duration	The length of time between the Start Date/Time and Stop Date/Time for an Inpatient Medications order. default duration for the order can be specified by an ordering clinician in CPRS by using the Complex D tab in the Inpatient Medications ordering dialog.	The
Electrolyte	An additive that disassociates into ions (charged particles) when placed in solution.	
Entry By	The name of the user who entered the Unit Dose or order into the computer.	IV
Hospital Supplied Self Med	Self med which is to be supplied by the Medical Center's pharmacy. Hospital supplied self med is or prompted for if the user answers Yes to the SELF M prompt during order entry.	•
Hyperalimentation (Hyperal)	Long term feeding of a protein-carbohydrate solutio Electrolytes, fats, trace elements, and vitamins can b	
January 2005	Inpatient Medications V. 5.0	229

Pharmacist's User Manual

	added. Since this solution generally provides all necessary nutrients, it is commonly referred to as Total Parenteral Nutrition (TPN). A hyperal is composed of many additives in two or more solutions. When the labels print, they show the individual electrolytes in the hyperal order.
Infusion Rate	The designated rate of flow of IV fluids into the patient.
INPATIENT USER PARAMETERS file	File #53.45. This file is used to tailor various aspects of the Inpatient Medications package with regards to specific users. This file also contains fields that are used as temporary storage of data during order entry/edit.
INPATIENT WARD PARAMETERS file	File #59.6. This file is used to tailor various aspects of the Inpatient Medications package with regards to specific wards.
Intermittent Syringe	A syringe type of IV that is administered periodically to the patient according to an administration schedule.
Internal Order Number	The number on the top left corner of the label of an IV bag in brackets ([]). This number can be used to speed up the entry of returns and destroyed IV bags.
IV ADDITIVES file	File #52.6. This file contains drugs that are used as additives in the IV room. Data entered includes drug generic name, print name, drug information, synonym(s), dispensing units, cost per unit, days for IV order, usual IV schedule, administration times, electrolytes, and quick code information.
IV CATEGORY file	File #50.2. This file allows the user to create categories of drugs in order to run "tailor-made" IV cost reports for specific user-defined categories of drugs. The user can group drugs into categories.
IV Duration	The duration of an order may be entered in CPRS at the IV DURATION OR TOTAL VOLUME field in the IV Fluids order dialog. The duration may be specified in terms of volume (liters or milliliters), or time (hours or days). Inpatient Medications uses this value to calculate a default stop date/time for the order at the time the order is finished.

IV Label Action	A prompt, requesting action on an IV label, in the form of "Action ()", where the valid codes are shown in the parentheses. The following codes are valid: P – Print a specified number of labels now. B – Bypass any more actions. S – Suspend a specified number of labels for the IV room to print on demand.
IV Room Name	The name identifying an IV distribution area.
IV SOLUTIONS file	File #52.7. This file contains drugs that are used as primary solutions in the IV room. The solution must already exist in the DRUG file (#50) to be selected. Data in this file includes: drug generic name, print name, status, drug information, synonym(s), volume, and electrolytes.
IV STATS file	File #50.8. This file contains information concerning the IV workload of the pharmacy. This file is updated each time the <i>COmpile IV Statistics</i> option is run and the data stored is used as the basis for the AMIS (IV) report.
Label Device	The device, identified by the user, on which computer- generated labels will be printed.
Local Possible Dosages	Free text dosages that are associated with drugs that do not meet all of the criteria for Possible Dosages.
LVP	Large Volume Parenteral — Admixture. A solution intended for continuous parenteral infusion, administered as a vehicle for additive(s) or for the pharmacological effect of the solution itself. It is comprised of any number of additives, including zero, in one solution. An LVP runs continuously, with another bag hung when one bottle or bag is empty.
Manufacturing Times	The time(s) that designate(s) the general time when the manufacturing list will be run and IV orders prepared. This field in the <i>SIte Parameters (IV)</i> option (IV ROOM file, (#59.5)) is for documentation only and does not affect IV processing.
MEDICATION ADMINISTERING TEAM file	File #57.7. This file contains wards, the teams used in the administration of medication to that ward, and the rooms/beds assigned to that team.

January 2005	Inpatient Medications V. 5.0	231
	Pharmacist's User Manual	

MEDICATION INSTRUCTION file	File #51. This file is used by Outpatient Pharmacy and Unit Dose Special Instructions. (Not used by IV Other Print Info.) It contains the medication instruction name, expansion and intended use.
MEDICATION ROUTES file	File #51.2. This file contains medication route names. The user can enter an abbreviation for each route to be used at their site. The abbreviation will most likely be the Latin abbreviation for the term.
Medication Routes/ Abbreviations	Route by which medication is administered (e.g., oral). The MEDICATION ROUTES file (#51.2) contains the routes and abbreviations, which are selected by each VAMC. The abbreviation cannot be longer than five characters to fit on labels and the MAR. The user can add new routes and abbreviations as appropriate.
Non-Formulary Drugs	The medications that are defined as commercially available drug products not included in the VA National Formulary.
Non-VA Meds	Term that encompasses any Over-the-Counter (OTC) medications, Herbal supplements, Veterans Health Administration (VHA) prescribed medications but purchased by the patient at an outside pharmacy, and medications prescribed by providers outside VHA. All Non-VA Meds must be documented in patients' medical records.
Non-Verified Orders	Any order that has been entered in the Unit Dose or IV module that has not been verified (made active) by a nurse and/or pharmacist. Ward staff may not verify a non-verified order.
Orderable Item	An Orderable Item name has no strength attached to it (e.g., Acetaminophen). The name with a strength attached to it is the Dispense Drug name (e.g., Acetaminophen 325mg).
Order Check	Order checks (drug-allergy/ADR interactions, drug- drug, duplicate drug, and duplicate drug class) are performed when a new medication order is placed through either the CPRS or Inpatient Medications applications. They are also performed when medication orders are renewed, when Orderable Items are edited, or

	during the finishing process in Inpatient Medications. This functionality will ensure the user is alerted to possible adverse drug reactions and will reduce the possibility of a medication error.
Order Sets	An Order Set is a set of N pre-written orders. (N indicates the number of orders in an Order Set is variable.) Order Sets are used to expedite order entry for drugs that are dispensed to all patients in certain medical practices and procedures.
Order View	Computer option that allows the user to view detailed information related to one specific order of a patient. The order view provides basic patient information and identification of the order variables.
Parenteral	Introduced by means other than by way of the digestive track.
Patient Profile	A listing of a patient's active and non-active Unit Dose and IV orders. The patient profile also includes basic patient information, including the patient's name, social security number, date of birth, diagnosis, ward location, date of admission, reactions, and any pertinent remarks.
PECS	Pharmacy Enterprise Customization System. A Graphical User Interface (GUI) web-based application used to research, update, maintain, and report VA customizations of the commercial-off-the-shelf (COTS) vendor database used to perform Pharmacy order checks such as drug-drug interactions, duplicate therapy, and dosing.
Pending Order	A pending order is one that has been entered by a provider through CPRS without Pharmacy or Nursing finishing the order. Once Pharmacy or Nursing has finished and verified the order, it will become active.
PEPS	Pharmacy Enterprise Product System. A re-engineering of pharmacy data and its management practices developed to use a commercial off-the-shelf (COTS) drug database, currently First DataBank (FDB) Drug Information Framework (DIF), to provide the latest identification and safety information on medications.

Pharmacist Intervention	A recommendation provided by a pharmacist through the Inpatient Medications system's Intervention process acknowledging the existence of a critical drug-drug interaction and/or allergy/ADR interaction, and providing justification for its existence. There are two ways an intervention can be created, either via the Intervention Menu, or in response to Order Checks.
PHARMACY SYSTEM file	File # 59.7. This file contains data that pertains to the entire Pharmacy system of a medical center, and not to any one site or division.
Piggyback	Small volume parenteral solution for intermittent infusion. A piggyback is comprised of any number of additives, including zero, and one solution; the mixture is made in a small bag. The piggyback is given on a schedule (e.g., Q6H). Once the medication flows in, the piggyback is removed; another is not hung until the administration schedule calls for it.
Possible Dosages	Dosages that have a numeric dosage and numeric dispense units per dose appropriate for administration. For a drug to have possible dosages, it must be a single ingredient product that is matched to the VA PRODUCT file (#50.68). The VA PRODUCT file (#50.68) entry must have a numeric strength and the dosage form/unit combination must be such that a numeric strength combined with the unit can be an appropriate dosage selection.
Pre-Exchange Units	The number of actual units required for this order until the next cart exchange.
Primary Solution	A solution, usually an LVP, administered as a vehicle for additive(s) or for the pharmacological effect of the solution itself. Infusion is generally continuous. An LVP or piggyback has only one solution (primary solution). A hyperal can have one or more solutions.
Print Name	Drug generic name as it is to appear on pertinent IV output, such as labels and reports. Volume or Strength is not part of the print name.
Print Name{2}	Field used to record the additives contained in a commercially purchased premixed solution.

Profile	The patient profile shows a patient's orders. The Long profile includes all the patient's orders, sorted by status: active, non-verified, pending, and non-active. The Short profile will exclude the patient's discontinued and expired orders.
Prompt	A point at which the system questions the user and waits for a response.
Provider	Another term for the physician/clinician involved in the prescription of an IV or Unit Dose order for a patient.
Provider Override Reason	A reason supplied by a provider through the CPRS system, acknowledging a critical drug-drug interaction and/or allergy/ADR interaction and providing justification for its existence.
PSJI MGR	The name of the <i>key</i> that allows access to the supervisor functions necessary to run the IV medications software. Usually given to the Inpatient package coordinator.
PSJI PHARM TECH	The name of the <i>key</i> that must be assigned to pharmacy technicians using the IV module. This key allows the technician to finish IV orders, but not verify them.
PSJI PURGE	The key that must be assigned to individuals allowed to purge expired IV orders. This person will most likely be the IV application coordinator.
PSJI RNFINISH	The name of the <i>key</i> that is given to a user to allow the finishing of IV orders. This user must also be a holder of the PSJ RNURSE key.
PSJI USR1	The primary menu option that may be assigned to nurses.
PSJI USR2	The primary menu option that may be assigned to technicians.
PSJU MGR	The name of the <i>primary menu option</i> and of the <i>key</i> that must be assigned to the pharmacy package coordinators and supervisors using the Unit Dose Medications module.
PSJU PL	The name of the <i>key</i> that must be assigned to anyone using the <i>Pick List Menu</i> options.
January 2005	Inpatient Medications V. 5.0 235 Pharmacist's User Manual

PSJ PHARM TECH	The name of the <i>key</i> that must be assigned to pharmacy technicians using the Unit Dose Medications module.
PSJ RNFINISH	The name of the <i>key</i> that is given to a user to allow the finishing of a Unit Dose order. This user must also be a holder of the PSJ RNURSE key.
PSJ RNURSE	The name of the <i>key</i> that must be assigned to nurses using the Unit Dose Medications module.
PSJ RPHARM	The name of the <i>key</i> that must be assigned to a pharmacist to use the Unit Dose Medications module. If the package coordinator is also a pharmacist he/she must also be given this key.
Quick Code	An abbreviated form of the drug generic name (from one to ten characters) for IV orders. One of the three drug fields on which lookup is done to locate a drug. Print name and synonym are the other two. Use of quick codes will speed up order entry, etc.
Report Device	The device, identified by the user, on which computer- generated reports selected by the user will be printed.
Schedule	The frequency of administration of a medication (e.g., QID, QDAILY, QAM, STAT, Q4H).
Schedule Type	Codes include: <b>O</b> - one time (i.e., STAT - only once), <b>P</b> - PRN (as needed; no set administration times). <b>C</b> - continuous (given continuously for the life of the order; usually with set administration times). <b>R</b> - fill on request (used for items that are not automatically put in the cart - but are filled on the nurse's request. These can be multidose items (e.g., eye wash, kept for use by one patient and is filled on request when the supply is exhausted). And <b>OC</b> - on call (one time with no specific time to be given, e.g., $1/2$ hour before surgery).
Scheduled IV Order	Inpatient Medications IV order having an administration schedule. This includes the following IV Types: IV Piggyback, Intermittent Syringe, IV Piggyback Chemotherapy, and Intermittent Syringe Chemotherapy.

Self Med	Medication that is to be administered by the patient to himself.
Standard Schedule	Standard medication administration schedules stored in the ADMINISTRATION SCHEDULE file (#51.1).
Start Date/Time	The date and time an order is to begin.
Status	A - active, E - expired, R - renewed (or reinstated), D - discontinued, H - on hold, I - incomplete, or N - non-verified, U - unreleased, P - pending, O - on call, DE - discontinued edit, RE - reinstated, DR - discontinued renewal.
Stop Date/Time	The date and time an order is to expire.
Stop Order Notices	A list of patient medications that are about to expire and may require action.
Syringe	Type of IV that uses a syringe rather than a bottle or bag. The method of infusion for a syringe-type IV may be continuous or intermittent.
Syringe Size	The syringe size is the capacity or volume of a particular syringe. The size of a syringe is usually measured in number of cubic centimeters (ccs).
TPN	Total Parenteral Nutrition. The intravenous administration of the total nutrient requirements of the patient. The term TPN is also used to mean the solution compounded to provide those requirements.
Units per Dose	The number of Units (tablets, capsules, etc.) to be dispensed as a Dose for an order. Fractional numbers will be accepted.
VA Drug Class Code	A drug classification system used by VA that separates drugs into different categories based upon their characteristics. IV cost reports can be run for VA Drug Class Codes.
VDL	Virtual Due List. This is a Graphical User Interface (GUI) application used by the nurses when administering medications.

Ward Group	A ward group indicates inpatient nursing units (wards) that have been defined as a group within Inpatient Medications to facilitate processing of orders.
WARD GROUP file	File #57.5. This file contains the name of the ward group, and the wards included in that group. The grouping is necessary for the pick list to be run for specific carts and ward groups.
Ward Group Name	A field in the WARD GROUP file (#57.5) used to assign an arbitrary name to a group of wards for the pick list and medication cart.
WARD LOCATION file	File #42. This file contains all of the facility ward locations and their related data, e.g., Operating beds, Bedsection, etc. The wards are created/edited using the <i>Ward Definition</i> option of the ADT module.

# 13. Index

#### 1

14 Day MAR, 168, 169, 170 14 Day MAR Report Example, 170

## 2

24 Hour MAR, 155, 156, 163 24 Hour MAR Report Example, 157

#### 7

7 Day MAR, 162, 163, 164 7 Day MAR Report Example, 164

## Α

Abbreviated Order Entry, 19, 20 Action Area, 6, 12, 18, 17, 18, 40, 65, 66, 85, 86 Action Profile #1, 174, 176 Action Profile #1 Report Example, 175 Action Profile #2, 176 Action Profile #2 Report Example, 177 Active Order List (IV), 201 Active Order List (IV) Example, 201 Activity Log, 40, 43, 47, 55, 59, 62a, 62b, 87, 98, 104, 113, 118, 119, 121b, 144, 153, 205 Activity Log Example, 55, 104, 105, 106, 150, 151 Activity Ruler, 74, 224 Additive, 68, 69, 93, 98, 111, 112, 115, 116, 117, 118, 119, 123, 146, 186, 202, 215, 217, 225, 229, 231, 233 Administration Schedule, 24, 44, 70, 94 Administration Team, 61, 121, 155, 162, 168, 174, 184, 186, 188, 202 Administration Times, 25, 24, 43, 49, 50, 51, 58, 70, 71, 89, 99, 100, 101, 110, 111, 119, 130, 140, 143, 155, 162, 168, 188, 225, 228, 230, 235 Admixture, 68, 69, 112, 114, 116, 117, 118, 143, 146, 201, 225, 226, 228, 231 Adverse Reaction Tracking (ART) Package, 29, 75 Align Labels (IV), 193 Align Labels (IV) Example, 193 Align Labels (Unit Dose), 192 Align Labels (Unit Dose) Example, 192 Allergy Indicator, 5 Allergy/ADR Example Order Checks, 124i Asterisk, 39, 42, 43, 74, 85, 89, 144, 188 ATC, 131, 134, 136, 140 Authorized Absence, 179 Authorized Absence/Discharge Summary, 179 Authorized Absence/Discharge Summary Report Example, 179 Auto-Verify, 44, 94, 97

### В

Bar Code ID, 148, 152, 193, 197, 199 Barcode ID – Return and Destroy (IV), 152 Barcode ID – Return and Destroy (IV) Example, 152 BCMA, 1, 22, 23, 40, 44, 71, 85, 94, 151, 194, 199 BCMA Units Per Dose, 22 BCMA Virtual Due List (VDL), 44, 94

### С

Change Report/Label Devices (IV), 126 Change to Another IV Room (IV), 127 Check Drug Interactions, 124bb Chemotherapy, 68, 117, 118, 143, 146, 201, 226, 228 Clinic, 13, 14, 153, 155, 162, 168, 186, 192, 202 CLINIC DEFINITION file, 114, 115, 227 Clinic Group, 13, 14, 153, 155, 162, 168, 176, 186, 192, 202, 227 Clinic Location, 72 Clinic Orders, 124f Complex Orders, 52 Active Complex Order, 37 Non-Verified Complex Order, 36, 81, 82 Pending Complex Order, 36, 81, 82 Controlled Substance, 130, 164, 169 Coverage Times, 74 CPRS, 1, 13, 25, 23, 28, 39, 44, 47, 56, 58, 59, 71, 72, 85, 94, 98, 106, 111, 113, 123, 225, 228, 233 CPRS Med Order, 24, 71 CPRS Order Checks - How They Work, 219 CPRS Provider Overrides, 23 Critical Drug-Drug Interaction, 229 CWAD Indicator, 6

## D

Default Start Date Calculation, 24, 71, 111, 114, 115, 116 Default Start Date Calculation = CLOSEST, 24, 71, 114, 115, 116 Default Start Date Calculation = NEXT, 24, 71, 114, 115, 116 Default Start Date Calculation = NOW, 19 Default Start Date Calculation = NOW, 24 Default Start Date Calculation = NOW, 68 Default Start Date Calculation = NOW, 68 Default Start Date Calculation = NOW, 71 Default Start Date Calculation = NOW, 71 Default Start Date Calculation = NOW, 114 Default Start Date Calculation = NOW, 115 Default Start Date Calculation = NOW, 116 Default Start Date Calculation = NOW, 176 Default Start Date/Time, 71 Default Stop Date, 18, 19, 67, 71, 126 Default Stop Date/Time, 71 Delete Labels from Suspense (IV), 208 Delete Labels from Suspense (IV) Example, 208 Detailed Allergy/ADR List, 29, 75, 223 Discharge, 179 Discontinue All of a Patient's Orders, 60 Discontinue an Order, 12, 17, 20, 39, 40, 42, 59, 60, 64, 65, 81, 85, 87, 89, 113, 114, 118, 119, 131, 137, 144, 174, 179, 224, 234, 236 Discontinue an Order Example, 40, 41, 87 Discontinuing a Pending Renewal, 104 Discontinuing Duplicate Inpatient Orders, 124h Dispense Drug, 19, 20, 21, 22, 23, 43, 44, 46, 47, 58, 69, 93, 95, 98, 111, 123, 130, 192a, 192b, 228, 232 Dispense Drug Look-Up, 215 Dispense Drug Look-Up Example, 216 Dispense Log, 55 Dispense Units Per Dose, 22 DONE Order, 24, 71, 96, 97 Dosage Ordered, 19, 21, 22, 23, 24, 25, 43, 130, 228 Drug File, 19, 58, 111, 215 Drug Inquiry (IV), 217 Drug Inquiry (IV) With Information Example, 217

Drug Inquiry (IV) With No Information Example, 217 Drug Name, 130 Drug Prompt, 3, 19, 20, 68, 215 Drug Text Indicator, 20, 69

#### Ε

Edit an Order, 42, 89 Edit an Order and Create a New Order Example, 91 Edit an Order Example, 42, 43, 89, 90 Edit Inpatient User Parameters, 125 Edit Patient's Default Stop Date, 126 Enter Units Dispensed, 134 Enter Units Dispensed Report Example, 135 Enter/Edit Allergy/ADR Data, 29, 75 Entering Barcode ID for Returns and Destroyed Medications Example, 152 Entering Returns and Destroyed Medications Example, 149 Error Information, 222 Error Messages, 221 Exiting the Order Process, 124i Expected First Dose, 58, 111 Extra Units Dispensed, 136 Extra Units Dispensed Report, 184 Extra Units Dispensed Report Example, 136, 184

## F

Finish an Order, 44, 56, 58, 94, 106, 111 Finish an Order Example, 57 Finish an Order With a Duration Example, 109 Finish an Order Without a Duration Example, 107 Flag an Order Example, 59, 113 Free Text Dosage, 185 Free Text Dosage Report, 185 Free Text Dosage Report Example, 185, 186

## G

Glossary, 223

## Η

Header Area, 6
Hidden Actions, 4, 7, 8
History Log, 42, 55, 89, 104
Hold, 3, 12, 17, 29, 47, 48, 60, 61, 64, 65, 98, 106, 118, 130, 134, 144, 179, 224, 236
Hold All of a Patient's Orders, 60
Hold All of a Patient's Orders Example, 60
Hold an Order, 47
Hold an Order Example, 47, 48, 98
Take All of a Patient's Orders Off of Hold Example, 61
Hyperal, 68, 69, 115, 116, 117, 118, 143, 146, 201, 227, 228, 229, 233

## I

Individual Labels (IV), 194 Individual Labels (IV) Example, 194, 196, 196b Individual Order Suspension (IV), 209 Individual Order Suspension (IV) Example, 209 Infusion Rate, 69, 70, 112, 118, 119, 229 Inpatient Duplicate Therapy, 124g

Inpatient Medications V. 5.0 Pharmacist's User Manual Inpatient Medication Orders for Outpatients, 114, 115, 116, 155, 162, 168, 174, 176, 201, 207 Inpatient Order Entry, 11, 12, 17, 19, 20, 58, 63, 64, 65, 68, 81, 111 Inpatient Order Entry Example, 17, 65 Inpatient Profile, 61, 120a, 192 Inpatient Profile Example, 62b, 122 Inpatient Stop Order Notices, 176, 186, 202 Inpatient Stop Order Notices Example, 187, 203 Inpatient User Parameters, 19, 36, 44, 60, 82, 94 Inpatient Ward Parameters, 25, 24, 28, 71, 114, 115, 116, 130 Inquiries Menu, 215 Inquiries Menu Example, 215 Inquiries Option, 215 Intermittent Syringe, 70, 117 Internal Order Number, 148 Intervention, 29, 75, 225 Intervention Menu, 29, 75, 223 Delete an Intervention Example, 32, 78 Edit an Intervention Example, 31, 77 New Intervention Example, 30, 76 Print an Intervention Example, 19, 80 View an Intervention Example, 33, 79 Introduction, 1 **IRMS**, 68 IV Additives, 68, 71, 114, 115, 116, 217, 230 IV Bag, 8, 148, 229 IV Drug Formulary Report (IV), 204 IV Drug Formulary Report (IV) Example, 204 IV Duration, 230 IV Flag, 58, 111 IV Fluid Orders, 112 IV Label Example, 148 IV Label Menu Example, 193 IV Menu, 63, 64, 126, 143, 193, 217 IV Menu Example, 63 IV Order Continuous Type, 71 Intermittent Type, 71 IV Room, 17, 61, 65, 71, 75, 119, 121, 127, 144, 146, 148, 209, 211, 224, 230 IV Solution, 69, 217, 225 IV Stats File, 197 IV Type, 68, 69, 71, 114

## L

Label Log, 104, 119, 205 Label Menu (IV), 193 Label Print/Reprint, 192 Labels from Suspense (IV), 210 Labels from Suspense (IV) Example, 210 Large Volume Parenteral (LVP), 68, 114, 231 List Area, 6 List Manager, 5, 6, 7, 18, 40, 66, 86 Local Possible Dosages, 21, 22, 23, 24, 25, 231 Local Possible Dosages Example, 21

#### Μ

Maintenance Options, 125 Maintenance Options - IV, 126 Maintenance Options – Unit Dose, 125 Manufacturing List, 143, 146, 197, 211 Manufacturing List (IV), 146 Manufacturing List Example, 147 Manufacturing Record for Suspense (IV), 211 Manufacturing Record for Suspense (IV) Example, 211 Medication Administration Records (MARs), 1 Medication Routes, 23, 58, 111, 119, 130, 231 Medications Due Worksheet, 188 Medications Due Worksheet Example, 188 Menu Tree IV Menu Tree, x Unit Dose Menu Tree, ix Message Window, 6

#### Ν

Nature of Order, 20, 28, 72
New Order Entry, 19, 68

New IV Order Entry Example, 73
New Unit Dose Order Entry Example, 27, 56

Non-Formulary Status, 21, 43, 44, 47, 58, 69, 93, 95, 98, 111
Non-Standard Schedules, 126
Non-Verified/Pending Orders, 11, 13, 18, 19, 20, 61, 67, 81
Non-Verified/Pending Orders Example, 13
NUMBER OF DAYS UNTIL STOP, 114, 115, 116

## 0

OCXCACHE, 219 On Call, 113 Order Actions, 40, 86 Order check, 234 data caching, 219 OCXCACHE, 219 XTMP, 219 Order Check, 123, 124 Drug-Allergy Interactions, 123, 124 Drug-Drug Interactions, 123 Duplicate Class, 123 Duplicate Drug, 123 Order Check Data Caching, 219 Order Checks, 19, 123 Drug-Allergy Interactions, 19 Drug-Drug Interactions, 19 Duplicate Class, 19 Overrides/Interventions (OCI), 23 Order Entry, 3, 6, 7, 11, 12, 19, 61, 63, 64 Order Lock, 11, 64 Order Options, 11 Order Set, 19, 20, 232 Orderable Item, 19, 20, 21, 23, 24, 25, 43, 44, 46, 47, 58, 69, 70, 93, 95, 98, 111, 126, 130, 186, 192a, 202, 228, 232 Orientation. 3 Other Print Info, 71

### Ρ

Parenteral, 68, 114, 115, 225, 231, 233 Patient Action, 12, 18, 17, 18, 65, 66 Patient Information, 6, 12, 17, 37, 64, 66, 83, 223 Patient Information Example, 12, 37, 65, 66, 83, 84 Patient Lock, 11, 19, 64, 68 Patient Profile (Extended), 190 Patient Profile (Extended) Report Example, 190 Patient Profile (Unit Dose), 117, 153 Patient Profile (Unit Dose) Example, 153 Patient Profile Report (IV), 117, 205 Patient Profile Report (IV) Example, 205 Patient Profiles, 11, 63 Patient Record Update, 18, 67 Patient Record Update Example, 18, 67 Patients on Specific Drug(s) Report Example, 192a, 192b Pharmacist Intervention, 232 Pick List, 1, 44, 94, 129, 130, 131, 134, 135, 136, 138, 140, 141, 237 Pick List Menu, 3, 129 Pick List Menu Example, 129 Pick List Report, 129 Pick List Report Example, 131 Piggyback, 68, 69, 70, 115, 117, 118, 143, 146, 201, 226, 228, 233 Possible Dosages, 21, 22, 231, 233 Possible Dosages Example, 21 Pre-Exchange Units Report, 46 Production Options, 143 Profile (IV), 64, 117 Profile Report Example, 119, 120, 207 Priority 6, 14, 15a, 36a Provider, 20, 28, 112, 234 Provider Comments, 23, 24, 71 Provider Override Reason, 233 PSJ RNFINISH Key, 59, 113 PSJ RPHARM Key, 18, 29, 75, 106 PSJI PHARM TECH Key, 106 PSJU PL Key, 3, 126, 129

## Q

Quick Code, 68, 116, 117, 215, 217, 230, 235

## R

Regular Order Entry, 19, 20 Renew an Order, 49, 99 Active Orders, 49, 99 Complex Orders, 52 Discontinued Orders, 50, 100 Expired Continuous IV Orders, 51, 101 Expired Scheduled IV Orders, 51, 101 Expired Unit Dose Orders, 50, 100 Viewing Renewed Orders, 54 Viewing Renewed Orders, 53 Viewing Renewed Orders, 103 with CPRS Overrides/Pharmacist Interventions, 50 Renewal List (IV), 207 Renewal List (IV) Example, 207 Report Returns, 137 Reporting Medication Returns Example, 137 Reports (IV), 200 Reports (IV) Example, 200 Reports Menu, 153, 154 Reports Menu Example, 154 Reprint Labels from Suspense (IV), 210, 212 Reprint Labels from Suspense (IV) Example, 212 Reprint Pick List, 138 Reprint Pick List Example, 138 Reprint Scheduled Labels (IV), 199 Requested Start Date/Time, 57, 58, 108, 111

Returns and Destroyed Entry (IV), 148 Revision History, i

#### S

Sample Drug/Drug Interactions, 1240 Sample Therapeutic Order Check Displays, 124s Schedule, 24, 25, 70, 118, 119, 130, 155, 162, 168, 235 Schedule Type, 25, 81, 130, 134, 186, 202, 225, 235 Scheduled Labels (IV), 197, 199 Scheduled Labels (IV) Example, 197 Screen Title, 5, 6 Select Action, 6, 7, 12, 18, 17, 56, 65, 66 Select Allergy, 29, 75 Select Order, 35b, 37, 81, 84, 223 Select Order Example, 38, 39, 84, 85 Self Med, 28 Send Pick List To ATC, 140 Service Connection, 179 Solution, 68, 69, 93, 98, 111, 112, 114, 115, 117, 119, 123, 146, 186, 202, 215, 217, 225, 229, 230, 231, 233, 234, 236 Special Instructions, 23, 24, 186, 202 Speed Actions, 59, 114 Speed Discontinue, 59, 114, 224 Speed Finish, 56, 59, 224 Speed Renew, 59, 224 Speed Verify, 59, 224 Standard Schedule, 216, 236 Standard Schedule Example, 216 Start Date/Time, 24, 40, 43, 71, 87, 114, 115, 116, 129, 130, 131, 192, 236 Stop Date/Time, 18, 24, 40, 42, 43, 55, 56, 67, 71, 72, 87, 89, 114, 115, 116, 126, 129, 130, 236 Strength, 23, 69, 118, 119, 146, 186, 202, 217, 228, 232, 233 Suspense Functions (IV), 208 Suspense Functions (IV) Menu Example, 208 Suspense List (IV), 213 Suspense List (IV) Example, 213 Syringe, 68, 93, 117, 118, 143, 146, 201, 226, 227, 228, 229, 236 Syringe Size, 117

## Т

Table of Contents, v Team, 129 Test Control Codes (IV), 199 Test Control Codes (IV) Example, 199, 200 Three levels of error messages, 222 Topic Oriented Section, ix, x Total Parenteral Nutrition (TPN), 115, 229

## U

Unit Dose Medications, 3, 11, 12, 125, 153, 215 Unit Dose Menu Example, 11 Units Dispensed, 130, 134, 135 Units Needed, 130 Units Per Dose, 22, 23, 24, 25, 130, 131, 140, 233 Update Daily Ward List (IV), 144 Update Daily Ward List Example, 145 Update Pick List, 141

## V

VA Class, 192a VA Drug Class Code, 215 VA FORM 10-1158, 175, 178, 186, 202 VA FORM 10-2970, 163 VA FORM 10-5568d, 163 VDL, 24, 44, 71, 94 Verify a DONE Order (CPRS Med Order) Example, 96, 97 Verify an Order, 44, 94 Verify an Order Example, 45, 46, 95 View Profile, 12, 17, 20, 65, 66, 81, 223 View Profile Example, 20, 81 *VISTA*, 11, 19, 64, 68, 228 Volume, 68, 69, 93, 112, 115, 117, 118, 186, 188, 202, 230, 233, 236 Change the Volume of a Solution Example, 93

### W

Ward, 14, 61, 121, 129, 153, 155, 174, 176, 184, 186, 188, 192, 202 Ward Group, 13, 14, 61, 121, 129, 130, 131, 140, 153, 155, 162, 168, 174, 176, 179, 184, 186, 188, 192, 202, 236, 237 Ward Group File, 237 Ward Group Sort ^OTHER, 13, 14, 15, 174, 176 Ward List, 63, 74, 143, 144, 146, 197, 209 Ward List (IV), 143, 199, 201 Ward List Report Example, 144 Ward Stock, 130, 164, 169

# Χ

XTMP, 219