

Update _2_0_2

Clinical Reminders

VA-Caregiver Eligibility Install Guide

March 2016

Product Development
Office of Information Technology
Department of Veterans Affairs

Table of Contents

Introduction	1
Install Details	4
INSTALL EXAMPLE	5
POST INSTALLATION	
APPENDIX A:	38

Introduction

The first release of templates for the Caregiver Support Program occurred in Spring and Fall 2011 followed by a release of additional templates in Fall of 2015. In response to feedback from Caregiver Support Coordinators, providers and others in the field, adjustments and modifications were made to improve the overall process.

Two new reminder dialogs were created and are being distributed with this update:

VA-CSP CLIN ELIG CHILD NOTE VA-CSP CLIN ELIG FOR PRIMARY FAMILY CG PROGRAM

UPDATE_2_0_2 contains 1 Reminder Exchange entry:

UPDATE_2_0_2 VA - CAREGIVER ELIG

The exchange file contains the following components:

TIU TEMPLATE FIELD

VA*CG WP 4 LINES REQ TEXT 3 SPACES VA*CG PRIMARY CRITERIA MET

HEALTH FACTORS

CAREGIVER SUPERVISION SCORES

CG SUPERVISION SELF REGULATION SCORE 0

CG SUPERVISION SELF REGULATION SCORE 4

CG SUPERVISION SELF REGULATION SCORE 3

CG SUPERVISION SELF REGULATION SCORE 2

CG SUPERVISION SELF REGULATION SCORE 1

CG SUPERVISION MEMORY SCORE 0

CG SUPERVISION MEMORY SCORE 4

CG SUPERVISION MEMORY SCORE 3

CG SUPERVISION MEMORY SCORE 2

CG SUPERVISION MEMORY SCORE 1

CG SUPERVISION DELUSIONS SCORE 0

CG SUPERVISION DELUSIONS SCORE 4

CG SUPERVISION DELUSIONS SCORE 3

CG SUPERVISION DELUSIONS SCORE 2

CG SUPERVISION DELUSIONS SCORE 1

CG SUPERVISION SLEEP SCORE 0

CG SUPERVISION SLEEP SCORE 4

CG SUPERVISION SLEEP SCORE 3

CG SUPERVISION SLEEP SCORE 2

CG SUPERVISION SLEEP SCORE 1

CG SUPERVISION SAFETY SCORE 0

CG SUPERVISION SAFETY SCORE 4

- CG SUPERVISION SAFETY SCORE 3
- CG SUPERVISION SAFETY SCORE 2
- CG SUPERVISION SAFETY SCORE 1
- CG SUPERVISION ORGANIZE SCORE 0
- CG SUPERVISION ORGANIZE SCORE 4
- CG SUPERVISION ORGANIZE SCORE 3
- CG SUPERVISION ORGANIZE SCORE 2
- CG SUPERVISION ORGANIZE SCORE 1
- CG SUPERVISION SEIZURES SCORE 0
- CG SUPERVISION SEIZURES SCORE 4
- CG SUPERVISION SEIZURES SCORE 3
- CG SUPERVISION SEIZURES SCORE 2
- CG SUPERVISION SEIZURES SCORE 1
- **CAREGIVER ADL SCORES**
- CG ADL MOBILITY SCORE 4
- **CG ADL MOBILITY SCORE 3**
- CG ADL MOBILITY SCORE 2
- CG ADL MOBILITY SCORE 1
- CG ADL MOBILITY SCORE 0
- CG ADL DEVICE SCORE 0
- CG ADL DEVICE SCORE 4
- CG ADL DEVICE SCORE 3
- **CG ADL DEVICE SCORE 2**
- CG ADL DEVICE SCORE 1
- CG ADL TOILET SCORE 0
- CG ADL TOILET SCORE 4
- CG ADL TOILET SCORE 3
- CG ADL TOILET SCORE 2
- CG ADL TOILET SCORE 1
- CG ADL DRESSING SCORE 0
- CG ADL DRESSING SCORE 4
- **CG ADL DRESSING SCORE 3**
- CG ADL DRESSING SCORE 2
- CG ADL DRESSING SCORE 1
- CG ADL BATHING SCORE 0
- CG ADL BATHING SCORE 4
- CG ADL BATHING SCORE 3
- CG ADL BATHING SCORE 2
- CC ADL DATHING COORE
- **CG ADL BATHING SCORE 1**
- CG ADL GROOMING SCORE 0
- CG ADL GROOMING SCORE 4
- CG ADL GROOMING SCORE 3
- CG ADL GROOMING SCORE 2
- CG ADL GROOMING SCORE 1
- CG ADL EATING SCORE 1
- CG ADL EATING SCORE 4

CG ADL EATING SCORE 3

CG ADL EATING SCORE 2

CG ADL EATING SCORE 0

CAREGIVER ELIGIBILITY

CG LOW TIER 1

CG MID TIER 2

CG HIGH TIER 3

CG YES CRITERIA MET

REMINDER DIALOG

VA-CSP CLIN ELIG FOR PRIMARY FAMILY CG PROGRAM VA-CSP CLIN ELIG CHILD NOTE

HEALTH SUMMARY COMPONENT

PCE HEALTH FACTORS SELECTED

HEALTH SUMMARY TYPE

CSP CG SUPERVISION SCORE CSP CG ADL SCORE

HEALTH SUMMARY OBJECTS

CG SUPERVISION SCORE (TIU) CG ADL SCORE (TIU)

TIU DOCUMENT DEFINITION

CG SUPERVISION SCORE CG ADL SCORE

Install Details

This update is being distributed as a web host file. The address for the host file is: http://vista.med.va.gov/reminders/UPDATE_2_0_2.PRD

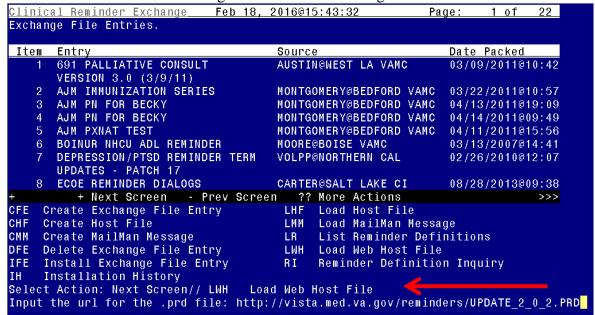
The file will be installed using Reminder Exchange, programmer access is not required.

Installation:

This update can be loaded with users on the system. Installation will take less than five minutes.

Install Example

To Load the Web Host File. Navigate to Reminder exchange in Vista



At the **Select Action:** prompt, enter **LWH** for Load Web Host File

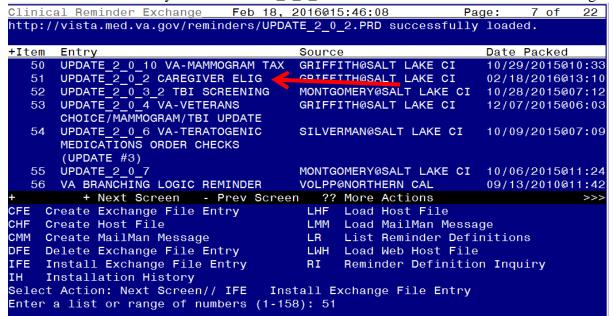
At the **Input the url for the .prd file:** prompt, type the following web address:

http://vista.med.va.gov/reminders/UPDATE_2_0_2.PRD

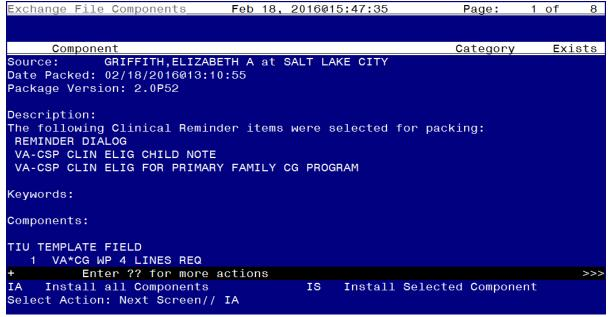


You should see a message at the top of your screen that the file successfully loaded.

Search and locate an entry titled UPDATE_2_0_2 CAREGIVER ELIG in reminder exchange



At the <u>Select Action</u> prompt, enter <u>IFE</u> for Install Exchange File Entry Enter the number that corresponds with your entry titled UPDATE_2_0_2 CAREGIVER ELIG (in this example it is entry 51, it will vary by site)



At the **Select Action** prompt, type **IA** for Install all Components and hit enter.

Here is the detail on the installation including the prompts you could see during installation and how you should answer them:

Select Action: Next Screen// IA Install all Components

TIU TEMPLATE FIELD entry VA*CG WP 4 LINES REQ is NEW, what do you want to do?

Select one of the following:

- C Create a new entry by copying to a new name
- I Install
- Q Quit the install
- S Skip, do not install this entry

Enter response: I// nstall

TIU TEMPLATE FIELD entry TEXT 3 SPACES is NEW, what do you want to do?

Select one of the following:

- C Create a new entry by copying to a new name
- I Install
- Q Quit the install
- S Skip, do not install this entry

Enter response: I// nstall

TIU TEMPLATE FIELD entry VA*CG PRIMARY CRITERIA MET is NEW, what do you want to do?

Select one of the following:

- C Create a new entry by copying to a new name
- I Install
- Q Quit the install
- S Skip, do not install this entry

Enter response: I// nstall

HEALTH FACTORS entry CAREGIVER SUPERVISION SCORES is NEW, what do you want to do?

Select one of the following:

- C Create a new entry by copying to a new name
- I Install
- Q Quit the install
- S Skip, do not install this entry

Enter response: I// nstall

HEALTH FACTORS entry CG SUPERVISION SELF REGULATION SCORE 0 is NEW,

what do you want to do?

Select one of the following:

- C Create a new entry by copying to a new name
- I Install
- Q Quit the install
- S Skip, do not install this entry

Enter response: I// nstall

HEALTH FACTORS entry CG SUPERVISION SELF REGULATION SCORE 4 is NEW, what do you want to do?

Select one of the following:

- C Create a new entry by copying to a new name
- I Install
- Q Quit the install
- S Skip, do not install this entry

Enter response: I// nstall

HEALTH FACTORS entry CG SUPERVISION SELF REGULATION SCORE 3 is NEW, what do you want to do?

Select one of the following:

- C Create a new entry by copying to a new name
- I Install
- Q Quit the install
- S Skip, do not install this entry

Enter response: I// nstall

HEALTH FACTORS entry CG SUPERVISION SELF REGULATION SCORE 2 is NEW, what do you want to do?

Select one of the following:

- C Create a new entry by copying to a new name
- I Install
- Q Quit the install
- S Skip, do not install this entry

Enter response: I// nstall

 $\mbox{\sc HEALTH}$ FACTORS entry CG SUPERVISION SELF REGULATION SCORE 1 is NEW, what do you want to do?

- C Create a new entry by copying to a new name
- I Install

- Q Quit the install
- S Skip, do not install this entry

HEALTH FACTORS entry CG SUPERVISION MEMORY SCORE 0 is NEW, what do you want to do?

Select one of the following:

- C Create a new entry by copying to a new name
- I Install
- Q Quit the install
- S Skip, do not install this entry

Enter response: I// nstall

HEALTH FACTORS entry CG SUPERVISION MEMORY SCORE 4 is NEW, what do you want to do?

Select one of the following:

- C Create a new entry by copying to a new name
- I Install
- Q Quit the install
- S Skip, do not install this entry

Enter response: I// nstall

 $\mbox{\sc HEALTH}$ FACTORS entry CG SUPERVISION MEMORY SCORE 3 is NEW, what do you want to do?

Select one of the following:

- C Create a new entry by copying to a new name
- I Install
- Q Quit the install
- S Skip, do not install this entry

Enter response: I// nstall

 $\mbox{\sc HEALTH}$ FACTORS entry CG SUPERVISION MEMORY SCORE 2 is NEW, what do you want to do?

Select one of the following:

- C Create a new entry by copying to a new name
- I Install
- Q Quit the install
- S Skip, do not install this entry

Enter response: I// nstall

HEALTH FACTORS entry CG SUPERVISION MEMORY SCORE 1 is NEW,

what do you want to do?

Select one of the following:

- C Create a new entry by copying to a new name
- I Install
- Q Quit the install
- S Skip, do not install this entry

Enter response: I// nstall

HEALTH FACTORS entry CG SUPERVISION DELUSIONS SCORE 0 is NEW, what do you want to do?

Select one of the following:

- C Create a new entry by copying to a new name
- I Install
- Q Quit the install
- S Skip, do not install this entry

Enter response: I// nstall

HEALTH FACTORS entry CG SUPERVISION DELUSIONS SCORE 4 is NEW, what do you want to do?

Select one of the following:

- C Create a new entry by copying to a new name
- I Install
- Q Quit the install
- S Skip, do not install this entry

Enter response: I// nstall

HEALTH FACTORS entry CG SUPERVISION DELUSIONS SCORE 3 is NEW, what do you want to do?

Select one of the following:

- C Create a new entry by copying to a new name
- I Install
- Q Quit the install
- S Skip, do not install this entry

Enter response: I// nstall

HEALTH FACTORS entry CG SUPERVISION DELUSIONS SCORE 2 is NEW, what do you want to do?

- C Create a new entry by copying to a new name
- I Install

- Q Quit the install
- S Skip, do not install this entry

HEALTH FACTORS entry CG SUPERVISION DELUSIONS SCORE 1 is NEW, what do you want to do?

Select one of the following:

- C Create a new entry by copying to a new name
- I Install
- Q Quit the install
- S Skip, do not install this entry

Enter response: I// nstall

HEALTH FACTORS entry CG SUPERVISION SLEEP SCORE 0 is NEW, what do you want to do?

Select one of the following:

- C Create a new entry by copying to a new name
- I Install
- Q Quit the install
- S Skip, do not install this entry

Enter response: I// nstall

HEALTH FACTORS entry CG SUPERVISION SLEEP SCORE 4 is NEW, what do you want to do?

Select one of the following:

- C Create a new entry by copying to a new name
- I Install
- Q Quit the install
- S Skip, do not install this entry

Enter response: I// nstall

HEALTH FACTORS entry CG SUPERVISION SLEEP SCORE 3 is NEW, what do you want to do?

Select one of the following:

- C Create a new entry by copying to a new name
- I Install
- Q Quit the install
- S Skip, do not install this entry

Enter response: I// nstall

HEALTH FACTORS entry CG SUPERVISION SLEEP SCORE 2 is NEW,

what do you want to do?

Select one of the following:

- C Create a new entry by copying to a new name
- I Install
- Q Quit the install
- S Skip, do not install this entry

Enter response: I// nstall

HEALTH FACTORS entry CG SUPERVISION SLEEP SCORE 1 is NEW, what do you want to do?

Select one of the following:

- C Create a new entry by copying to a new name
- I Install
- Q Quit the install
- S Skip, do not install this entry

Enter response: I// nstall

HEALTH FACTORS entry CG SUPERVISION SAFETY SCORE 0 is NEW, what do you want to do?

Select one of the following:

- C Create a new entry by copying to a new name
- I Install
- Q Quit the install
- S Skip, do not install this entry

Enter response: I// nstall

HEALTH FACTORS entry CG SUPERVISION SAFETY SCORE 4 is NEW, what do you want to do?

Select one of the following:

- C Create a new entry by copying to a new name
- I Install
- Q Quit the install
- S Skip, do not install this entry

Enter response: I// nstall

 $\mbox{\sc HEALTH}$ FACTORS entry CG SUPERVISION SAFETY SCORE 3 is NEW, what do you want to do?

- C Create a new entry by copying to a new name
- I Install

- Q Quit the install
- S Skip, do not install this entry

HEALTH FACTORS entry CG SUPERVISION SAFETY SCORE 2 is NEW, what do you want to do?

Select one of the following:

- C Create a new entry by copying to a new name
- I Install
- Q Quit the install
- S Skip, do not install this entry

Enter response: I// nstall

HEALTH FACTORS entry CG SUPERVISION SAFETY SCORE 1 is NEW, what do you want to do?

Select one of the following:

- C Create a new entry by copying to a new name
- I Install
- Q Quit the install
- S Skip, do not install this entry

Enter response: I// nstall

HEALTH FACTORS entry CG SUPERVISION ORGANIZE SCORE 0 is NEW, what do you want to do?

Select one of the following:

- C Create a new entry by copying to a new name
- I Install
- Q Quit the install
- S Skip, do not install this entry

Enter response: I// nstall

HEALTH FACTORS entry CG SUPERVISION ORGANIZE SCORE 4 is NEW, what do you want to do?

Select one of the following:

- C Create a new entry by copying to a new name
- I Install
- Q Quit the install
- S Skip, do not install this entry

Enter response: I// nstall

HEALTH FACTORS entry CG SUPERVISION ORGANIZE SCORE 3 is NEW,

what do you want to do?

Select one of the following:

- C Create a new entry by copying to a new name
- I Install
- Q Quit the install
- S Skip, do not install this entry

Enter response: I// nstall

HEALTH FACTORS entry CG SUPERVISION ORGANIZE SCORE 2 is NEW, what do you want to do?

Select one of the following:

- C Create a new entry by copying to a new name
- I Install
- Q Quit the install
- S Skip, do not install this entry

Enter response: I// nstall

HEALTH FACTORS entry CG SUPERVISION ORGANIZE SCORE 1 is NEW, what do you want to do?

Select one of the following:

- C Create a new entry by copying to a new name
- I Install
- Q Quit the install
- S Skip, do not install this entry

Enter response: I// nstall

HEALTH FACTORS entry CG SUPERVISION SEIZURES SCORE 0 is NEW, what do you want to do?

Select one of the following:

- C Create a new entry by copying to a new name
- I Install
- Q Quit the install
- S Skip, do not install this entry

Enter response: I// nstall

HEALTH FACTORS entry CG SUPERVISION SEIZURES SCORE 4 is NEW, what do you want to do?

- C Create a new entry by copying to a new name
- I Install

- Q Quit the install
- S Skip, do not install this entry

HEALTH FACTORS entry CG SUPERVISION SEIZURES SCORE 3 is NEW, what do you want to do?

Select one of the following:

- C Create a new entry by copying to a new name
- I Install
- Q Quit the install
- S Skip, do not install this entry

Enter response: I// nstall

HEALTH FACTORS entry CG SUPERVISION SEIZURES SCORE 2 is NEW, what do you want to do?

Select one of the following:

- C Create a new entry by copying to a new name
- I Install
- Q Quit the install
- S Skip, do not install this entry

Enter response: I// nstall

HEALTH FACTORS entry CG SUPERVISION SEIZURES SCORE 1 is NEW, what do you want to do?

Select one of the following:

- C Create a new entry by copying to a new name
- I Install
- Q Quit the install
- S Skip, do not install this entry

Enter response: I// nstall

 $\ensuremath{\mathsf{HEALTH}}$ FACTORS entry CAREGIVER ADL SCORES is NEW, what do you want to do?

Select one of the following:

- C Create a new entry by copying to a new name
- I Install
- Q Quit the install
- S Skip, do not install this entry

Enter response: I// nstall

HEALTH FACTORS entry CG ADL MOBILITY SCORE 4 is NEW,

```
what do you want to do?
```

Select one of the following:

- C Create a new entry by copying to a new name
- I Install
- Q Quit the install
- S Skip, do not install this entry

Enter response: I// nstall

HEALTH FACTORS entry CG ADL MOBILITY SCORE 3 is NEW, what do you want to do?

Select one of the following:

- C Create a new entry by copying to a new name
- I Install
- Q Quit the install
- S Skip, do not install this entry

Enter response: I// nstall

HEALTH FACTORS entry CG ADL MOBILITY SCORE 2 is NEW, what do you want to do?

Select one of the following:

- C Create a new entry by copying to a new name
- I Install
- Q Quit the install
- S Skip, do not install this entry

Enter response: I// nstall

HEALTH FACTORS entry CG ADL MOBILITY SCORE 1 is NEW, what do you want to do?

Select one of the following:

- C Create a new entry by copying to a new name
- I Install
- Q Quit the install
- S Skip, do not install this entry

Enter response: I// nstall

HEALTH FACTORS entry CG ADL MOBILITY SCORE 0 is NEW, what do you want to do?

- C Create a new entry by copying to a new name
- I Install

- Q Quit the install
- S Skip, do not install this entry

HEALTH FACTORS entry CG ADL DEVICE SCORE 0 is NEW, what do you want to do?

Select one of the following:

- C Create a new entry by copying to a new name
- I Install
- Q Quit the install
- S Skip, do not install this entry

Enter response: I// nstall

HEALTH FACTORS entry CG ADL DEVICE SCORE 4 is NEW, what do you want to do?

Select one of the following:

- C Create a new entry by copying to a new name
- I Install
- Q Quit the install
- S Skip, do not install this entry

Enter response: I// nstall

HEALTH FACTORS entry CG ADL DEVICE SCORE 3 is NEW, what do you want to do?

Select one of the following:

- C Create a new entry by copying to a new name
- I Install
- Q Quit the install
- S Skip, do not install this entry

Enter response: I// nstall

HEALTH FACTORS entry CG ADL DEVICE SCORE 2 is NEW, what do you want to do?

Select one of the following:

- C Create a new entry by copying to a new name
- I Install
- Q Quit the install
- S Skip, do not install this entry

Enter response: I// nstall

HEALTH FACTORS entry CG ADL DEVICE SCORE 1 is NEW,

```
what do you want to do?
```

Select one of the following:

- C Create a new entry by copying to a new name
- I Install
- Q Quit the install
- S Skip, do not install this entry

Enter response: I// nstall

HEALTH FACTORS entry CG ADL TOILET SCORE 0 is NEW, what do you want to do?

Select one of the following:

- C Create a new entry by copying to a new name
- I Install
- Q Quit the install
- S Skip, do not install this entry

Enter response: I// nstall

HEALTH FACTORS entry CG ADL TOILET SCORE 4 is NEW, what do you want to do?

Select one of the following:

- C Create a new entry by copying to a new name
- I Install
- Q Quit the install
- S Skip, do not install this entry

Enter response: I// nstall

HEALTH FACTORS entry CG ADL TOILET SCORE 3 is NEW, what do you want to do?

Select one of the following:

- C Create a new entry by copying to a new name
- I Install
- Q Quit the install
- S Skip, do not install this entry

Enter response: I// nstall

HEALTH FACTORS entry CG ADL TOILET SCORE 2 is NEW, what do you want to do?

- C Create a new entry by copying to a new name
- I Install

- Q Quit the install
- S Skip, do not install this entry

HEALTH FACTORS entry CG ADL TOILET SCORE 1 is NEW, what do you want to do?

Select one of the following:

- C Create a new entry by copying to a new name
- I Install
- Q Quit the install
- S Skip, do not install this entry

Enter response: I// nstall

HEALTH FACTORS entry CG ADL DRESSING SCORE 0 is NEW, what do you want to do?

Select one of the following:

- C Create a new entry by copying to a new name
- I Install
- Q Quit the install
- S Skip, do not install this entry

Enter response: I// nstall

HEALTH FACTORS entry CG ADL DRESSING SCORE 4 is NEW, what do you want to do?

Select one of the following:

- C Create a new entry by copying to a new name
- I Install
- Q Quit the install
- S Skip, do not install this entry

Enter response: I// nstall

HEALTH FACTORS entry CG ADL DRESSING SCORE 3 is NEW, what do you want to do?

Select one of the following:

- C Create a new entry by copying to a new name
- I Install
- Q Quit the install
- S Skip, do not install this entry

Enter response: I// nstall

HEALTH FACTORS entry CG ADL DRESSING SCORE 2 is NEW,

what do you want to do?

Select one of the following:

- C Create a new entry by copying to a new name
- I Install
- Q Quit the install
- S Skip, do not install this entry

Enter response: I// nstall

HEALTH FACTORS entry CG ADL DRESSING SCORE 1 is NEW, what do you want to do?

Select one of the following:

- C Create a new entry by copying to a new name
- I Install
- Q Quit the install
- S Skip, do not install this entry

Enter response: I// nstall

HEALTH FACTORS entry CG ADL BATHING SCORE 0 is NEW, what do you want to do?

Select one of the following:

- C Create a new entry by copying to a new name
- I Install
- Q Quit the install
- S Skip, do not install this entry

Enter response: I// nstall

HEALTH FACTORS entry CG ADL BATHING SCORE 4 is NEW, what do you want to do?

Select one of the following:

- C Create a new entry by copying to a new name
- I Install
- Q Quit the install
- S Skip, do not install this entry

Enter response: I// nstall

HEALTH FACTORS entry CG ADL BATHING SCORE 3 is NEW, what do you want to do?

- C Create a new entry by copying to a new name
- I Install

- Q Quit the install
- S Skip, do not install this entry

HEALTH FACTORS entry CG ADL BATHING SCORE 2 is NEW, what do you want to do?

Select one of the following:

- C Create a new entry by copying to a new name
- I Install
- Q Quit the install
- S Skip, do not install this entry

Enter response: I// nstall

HEALTH FACTORS entry CG ADL BATHING SCORE 1 is NEW, what do you want to do?

Select one of the following:

- C Create a new entry by copying to a new name
- I Install
- Q Quit the install
- S Skip, do not install this entry

Enter response: I// nstall

HEALTH FACTORS entry CG ADL GROOMING SCORE 0 is NEW, what do you want to do?

Select one of the following:

- C Create a new entry by copying to a new name
- I Install
- Q Quit the install
- S Skip, do not install this entry

Enter response: I// nstall

HEALTH FACTORS entry CG ADL GROOMING SCORE 4 is NEW, what do you want to do?

Select one of the following:

- C Create a new entry by copying to a new name
- I Install
- Q Quit the install
- S Skip, do not install this entry

Enter response: I// nstall

HEALTH FACTORS entry CG ADL GROOMING SCORE 3 is NEW,

what do you want to do?

Select one of the following:

- C Create a new entry by copying to a new name
- I Install
- Q Quit the install
- S Skip, do not install this entry

Enter response: I// nstall

HEALTH FACTORS entry CG ADL GROOMING SCORE 2 is NEW, what do you want to do?

Select one of the following:

- C Create a new entry by copying to a new name
- I Install
- Q Quit the install
- S Skip, do not install this entry

Enter response: I// nstall

HEALTH FACTORS entry CG ADL GROOMING SCORE 1 is NEW, what do you want to do?

Select one of the following:

- C Create a new entry by copying to a new name
- I Install
- Q Quit the install
- S Skip, do not install this entry

Enter response: I// nstall

 $\mbox{\sc HEALTH}$ FACTORS entry CG ADL EATING SCORE 1 is NEW, what do you want to do?

Select one of the following:

- C Create a new entry by copying to a new name
- I Install
- Q Quit the install
- S Skip, do not install this entry

Enter response: I// nstall

HEALTH FACTORS entry CG ADL EATING SCORE 4 is NEW, what do you want to do?

- C Create a new entry by copying to a new name
- I Install

- Q Quit the install
- S Skip, do not install this entry

HEALTH FACTORS entry CG ADL EATING SCORE 3 is NEW, what do you want to do?

Select one of the following:

- C Create a new entry by copying to a new name
- I Install
- Q Quit the install
- S Skip, do not install this entry

Enter response: I// nstall

HEALTH FACTORS entry CG ADL EATING SCORE 2 is NEW, what do you want to do?

Select one of the following:

- C Create a new entry by copying to a new name
- I Install
- Q Quit the install
- S Skip, do not install this entry

Enter response: I// nstall

HEALTH FACTORS entry CG ADL EATING SCORE 0 is NEW, what do you want to do?

Select one of the following:

- C Create a new entry by copying to a new name
- I Install
- Q Quit the install
- S Skip, do not install this entry

Enter response: I// nstall

HEALTH FACTORS entry CAREGIVER ELIGIBILITY is NEW, what do you want to do?

Select one of the following:

- C Create a new entry by copying to a new name
- I Install
- Q Quit the install
- S Skip, do not install this entry

Enter response: I// nstall

HEALTH FACTORS entry CG LOW TIER 1 is NEW,

what do you want to do?

Select one of the following:

- C Create a new entry by copying to a new name
- I Install
- Q Quit the install
- S Skip, do not install this entry

Enter response: I// nstall

HEALTH FACTORS entry CG MID TIER 2 is NEW, what do you want to do?

Select one of the following:

- C Create a new entry by copying to a new name
- I Install
- Q Quit the install
- S Skip, do not install this entry

Enter response: I// nstall

HEALTH FACTORS entry CG HIGH TIER 3 is NEW, what do you want to do?

Select one of the following:

- C Create a new entry by copying to a new name
- I Install
- Q Quit the install
- S Skip, do not install this entry

Enter response: I// nstall

HEALTH FACTORS entry CG YES CRITERIA MET is NEW, what do you want to do?

Select one of the following:

- C Create a new entry by copying to a new name
- I Install
- Q Quit the install
- S Skip, do not install this entry

Enter response: I// nstall

Because there are two reminder dialogs in this exchange file, you will be promped two separate times to install the dialog components

Dialo	g Components Feb 18, 2016@15:57:37	Page: 1	of 26
Packe	d reminder dialog: VA-CSP CLIN ELIG FOR PRIMARY FAMILY	CG PROGRAM	[NATIONAL
<u> Item</u>	Seq. Dialog Findings	Туре	Exists
1	VA-CSP CLIN ELIG FOR PRIMARY FAMILY CG PROGRAM	dialog	
2	10 VA-CSP GP ELIGIBILITY CRITERIA REV	group	
	Finding: *NONE*	3	
3	10.10 VA-CSP GP ELIGIBILITY CRITERIA 1 REV	group	
4	Finding: *NONE* 10.10.10 VA-CSP SERIOUS INJURY YES REV	element	
	Finding: *NONE*		
5	10.10.20 VA-CSP SERIOUS INJURY NO REV	element	
0	Finding: *NONE*		
6	10.20 VA-CSP BLANK LINE WITH () REV Finding: *NONE*	element	
7	10.30 VA-CSP GP ELIGIBILITY CRITERIA 2 REV	group	
	Finding: *NONE*	group	
8		group	
+	+ Next Screen - Prev Screen ?? More Actions		
DD	Dialog Details DT Dialog Text IS In	stall Select	ed
DF		it	
DS	Dialog Summary IA <u>Install</u> All		
Selec	t Action: Next Screen// IA		

At the <u>Select Action</u> prompt, type <u>IA</u> to install the dialog – <u>VA-CSP CLIN ELIG FOR PRIMARY CAREGIVER CG PROGRAM</u>

Here is the detail on the installation:

All dialog components for VA-CSP CLIN ELIG FOR PRIMARY FAMILY CG PROGRAM are new

Install reminder dialog and all components with no further changes: Y// ES REMINDER DIALOG entry named VA-CSP SUPERV INFORMATION already exists and the packed component is identical, skipping.

REMINDER DIALOG entry named VA-CSP SUPERV INFORMATION already exists and the packed component is identical, skipping.

REMINDER DIALOG entry named VA-CSP SUPERV INFORMATION already exists and the packed component is identical, skipping.

REMINDER DIALOG entry named PXRM COMMENT already exists and the packed component is identical, skipping.

REMINDER DIALOG entry named VA-CSP SUPERV INFORMATION already exists and the packed component is identical, skipping.

REMINDER DIALOG entry named VA-CSP SUPERV INFORMATION already exists and the packed component is identical, skipping.

REMINDER DIALOG entry named VA-CSP SUPERV INFORMATION already exists and the packed component is identical, skipping.

REMINDER DIALOG entry named VA-CSP SUPERV INFORMATION already exists and the packed component is identical, skipping.

REMINDER DIALOG entry named PXRM COMMENT already exists and the packed component is identical, skipping.

REMINDER DIALOG entry named VA-CSP SUPERV INFORMATION already exists and the packed component is identical, skipping.

REMINDER DIALOG entry named VA-CSP SUPERV INFORMATION already exists and the packed component is identical, skipping.

REMINDER DIALOG entry named VA-CSP SUPERV INFORMATION already exists and the packed component is identical, skipping.

REMINDER DIALOG entry named VA-CSP SUPERV INFORMATION already exists and the packed component is identical, skipping.

REMINDER DIALOG entry named PXRM COMMENT already exists and the packed component is identical, skipping.

REMINDER DIALOG entry named VA-CSP SUPERV INFORMATION already exists and the packed component is identical, skipping.

REMINDER DIALOG entry named VA-CSP SUPERV INFORMATION already exists and the packed component is identical, skipping.

REMINDER DIALOG entry named VA-CSP SUPERV INFORMATION already exists and the packed component is identical, skipping.

REMINDER DIALOG entry named VA-CSP SUPERV INFORMATION already exists and the packed component is identical, skipping.

REMINDER DIALOG entry named PXRM COMMENT already exists and the packed component is identical, skipping.

REMINDER DIALOG entry named VA-CSP SUPERV INFORMATION already exists and the packed component is identical, skipping.

REMINDER DIALOG entry named VA-CSP SUPERV INFORMATION already exists and the packed component is identical, skipping.

REMINDER DIALOG entry named VA-CSP SUPERV INFORMATION already exists and the packed component is identical, skipping.

REMINDER DIALOG entry named VA-CSP SUPERV INFORMATION already exists and the packed component is identical, skipping.

REMINDER DIALOG entry named PXRM COMMENT already exists and the packed component is identical, skipping.

REMINDER DIALOG entry named VA-CSP SUPERV INFORMATION already exists and the packed component is identical, skipping.

REMINDER DIALOG entry named VA-CSP SUPERV INFORMATION already exists and the packed component is identical, skipping.

REMINDER DIALOG entry named VA-CSP SUPERV INFORMATION already exists and the packed component is identical, skipping.

REMINDER DIALOG entry named VA-CSP SUPERV INFORMATION already exists and the packed component is identical, skipping.

REMINDER DIALOG entry named PXRM COMMENT already exists and the packed component is identical, skipping.

REMINDER DIALOG entry named VA-CSP SUPERV INFORMATION already exists and the packed component is identical, skipping.

REMINDER DIALOG entry named VA-CSP SUPERV INFORMATION already exists and the packed component is identical, skipping.

REMINDER DIALOG entry named VA-CSP SUPERV INFORMATION already exists and the packed component is identical, skipping.

REMINDER DIALOG entry named VA-CSP SUPERV INFORMATION already exists and the packed component is identical, skipping.

REMINDER DIALOG entry named PXRM COMMENT already exists and the packed component is identical, skipping.

REMINDER DIALOG entry named VA-CSP ADL SCALE INFORMATION already exists and the packed component is identical, skipping.

REMINDER DIALOG entry named VA-CSP ADL SCALE INFORMATION already exists and the packed component is identical, skipping.

REMINDER DIALOG entry named VA-CSP ADL SCALE INFORMATION already exists and the packed component is identical, skipping.

REMINDER DIALOG entry named PXRM COMMENT already exists and the packed component is identical, skipping.

REMINDER DIALOG entry named VA-CSP ADL SCALE INFORMATION already exists and the packed component is identical, skipping.

REMINDER DIALOG entry named VA-CSP ADL SCALE INFORMATION already exists and the packed component is identical, skipping.

REMINDER DIALOG entry named VA-CSP ADL SCALE INFORMATION already exists and the packed component is identical, skipping.

REMINDER DIALOG entry named VA-CSP ADL SCALE INFORMATION already exists and the packed component is identical, skipping.

REMINDER DIALOG entry named PXRM COMMENT already exists and the packed component is identical, skipping.

REMINDER DIALOG entry named VA-CSP ADL SCALE INFORMATION already exists and the packed component is identical, skipping.

REMINDER DIALOG entry named VA-CSP ADL SCALE INFORMATION already exists and the packed component is identical, skipping.

REMINDER DIALOG entry named VA-CSP ADL SCALE INFORMATION already exists and the packed component is identical, skipping.

REMINDER DIALOG entry named VA-CSP ADL SCALE INFORMATION already exists and the packed component is identical, skipping.

REMINDER DIALOG entry named PXRM COMMENT already exists and the packed component is identical, skipping.

REMINDER DIALOG entry named VA-CSP ADL SCALE INFORMATION already exists and the packed component is identical, skipping.

REMINDER DIALOG entry named VA-CSP ADL SCALE INFORMATION already exists and the packed component is identical, skipping.

REMINDER DIALOG entry named VA-CSP ADL SCALE INFORMATION already exists and the packed component is identical, skipping.

REMINDER DIALOG entry named VA-CSP ADL SCALE INFORMATION already exists and the packed component is identical, skipping.

REMINDER DIALOG entry named PXRM COMMENT already exists and the packed component is identical, skipping.

REMINDER DIALOG entry named VA-CSP ADL SCALE INFORMATION already exists and the packed component is identical, skipping.

REMINDER DIALOG entry named VA-CSP ADL SCALE INFORMATION already exists and the packed component is identical, skipping.

REMINDER DIALOG entry named VA-CSP ADL SCALE INFORMATION already exists and the packed component is identical, skipping.

REMINDER DIALOG entry named VA-CSP ADL SCALE INFORMATION already exists and the packed component is identical, skipping.

REMINDER DIALOG entry named PXRM COMMENT already exists and the packed component is identical, skipping.

REMINDER DIALOG entry named VA-CSP ADL SCALE INFORMATION already exists and the packed component is identical, skipping.

REMINDER DIALOG entry named VA-CSP ADL SCALE INFORMATION already exists and the packed component is identical, skipping.

REMINDER DIALOG entry named VA-CSP ADL SCALE INFORMATION already exists and the packed component is identical, skipping.

REMINDER DIALOG entry named VA-CSP ADL SCALE INFORMATION already exists and the packed component is identical, skipping.

REMINDER DIALOG entry named PXRM COMMENT already exists and the packed component is identical, skipping.

REMINDER DIALOG entry named VA-CSP ADL SCALE INFORMATION already exists and the packed component is identical, skipping.

REMINDER DIALOG entry named VA-CSP ADL SCALE INFORMATION already exists and the packed component is identical, skipping.

REMINDER DIALOG entry named VA-CSP ADL SCALE INFORMATION already exists and the packed component is identical, skipping.

REMINDER DIALOG entry named VA-CSP ADL SCALE INFORMATION already exists and the packed component is identical, skipping.

REMINDER DIALOG entry named PXRM COMMENT already exists and the packed component is identical, skipping.

REMINDER DIALOG entry named PXRM COMMENT already exists and the packed component is identical, skipping.

REMINDER DIALOG entry named VA-CSP BLANK LINE WITH (____) REV already exists and the packed component is identical, skipping.

REMINDER DIALOG entry named VA-CSP BLANK LINE WITH (____) REV already exists and the packed component is identical, skipping.

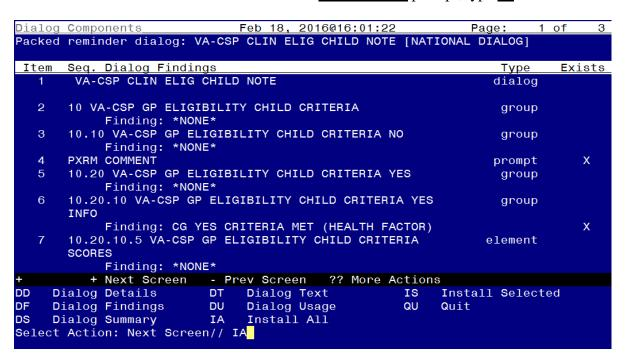
REMINDER DIALOG entry named VA-CSP BLANK LINE WITH (____) REV already exists and the packed component is identical, skipping.

REMINDER DIALOG entry named VA-CSP BLANK LINE WITH (____) REV already exists and the packed component is identical, skipping.

REMINDER DIALOG entry named VA-CSP BLANK LINE WITH (____) REV already exists and the packed component is identical, skipping.

	g Components Feb 18, 2016@16:00:08		of 26
Packe	d reminder dialog: VA-CSP CLIN ELIG FOR PRIMARY FAM:	ILY CG PROGRAM	[NATIONAL
VA-CS	P CLIN ELIG FOR PRIMARY FAMILY CG PROGRAM (reminder	dialog) instal	led from
Item	Seq. Dialog Findings	Type	Exists
1	VA-CSP CLIN ELIG FOR PRIMARY FAMILY CG PROGRAM	dialog	X
2	10 VA-CSP GP ELIGIBILITY CRITERIA REV	group	X
	Finding: *NONE*		
3	10.10 VA-CSP GP ELIGIBILITY CRITERIA 1 REV	group	X
	Finding: *NONE*		
4	10.10.10 VA-CSP SERIOUS INJURY YES REV	element	X
	Finding: *NONE*		
5	10.10.20 VA-CSP SERIOUS INJURY NO REV	element	X
	Finding: *NONE*		
6	10.20 VA-CSP BLANK LINE WITH () REV	element	X
	Finding: *NONE*		
7	10.30 VA-CSP GP ELIGIBILITY CRITERIA 2 REV	group	X
	Finding: *NONE*		
8	10.30.10 VA-CSP GP CRITERIA 2 YES REV	group	Х
+	+ Next Screen - Prev Screen ?? More Actions	S	
	Dialog Details DT Dialog Text IS	Install Select	ed
DF	Dialog Findings DU Dialog Usage QU	Quit	
	Dialog Summary IA Install All		
Selec	t Action: Next Screen// Q		

You will then be returned to this screen. At the **Select Action** prompt, type **Q.**



At the <u>Select Action</u> prompt, type <u>IA</u> to install the second dialog – <u>VA-CSP CLIN ELIG CHILD</u> <u>NOTE</u>

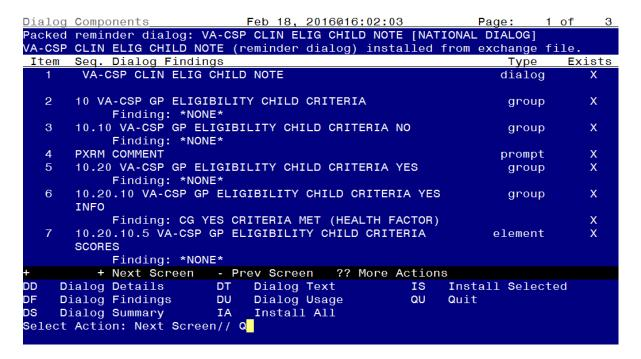
<u>Here is the detail on the installation :</u>

Install reminder dialog and all components with no further changes: Y// ES REMINDER DIALOG entry named PXRM COMMENT already exists and the packed component is identical, skipping.

REMINDER DIALOG entry named PXRM COMMENT already exists and the packed component is identical, skipping.

REMINDER DIALOG entry named PXRM COMMENT already exists and the packed component is identical, skipping.

REMINDER DIALOG entry named PXRM COMMENT already exists and the packed component is identical, skipping.



You will then be returned to this screen. At the **Select Action** prompt, type **Q. You will see the following prompts:**

HEALTH SUMMARY TYPE entry CSP CG SUPERVISION SCORE is NEW, what do you want to do?

Select one of the following:

- C Create a new entry by copying to a new name
- I Install
- Q Quit the install
- S Skip, do not install this entry

Enter response: I// nstall

HEALTH SUMMARY TYPE entry CSP CG ADL SCORE is NEW, what do you want to do?

- C Create a new entry by copying to a new name
- I Install
- Q Quit the install

S Skip, do not install this entry

Enter response: I// nstall

HEALTH SUMMARY OBJECTS entry CG SUPERVISION SCORE (TIU) is NEW, what do you want to do?

Select one of the following:

- C Create a new entry by copying to a new name
- I Install
- Q Quit the install
- S Skip, do not install this entry

Enter response: I// nstall

 $\mbox{\sc HEALTH}$ SUMMARY OBJECTS entry CG ADL SCORE (TIU) is NEW, what do you want to do?

Select one of the following:

- C Create a new entry by copying to a new name
- I Install
- Q Quit the install
- S Skip, do not install this entry

Enter response: I// nstall

HEALTH SUMMARY OBJECTS entry CG SUPERVISION SCORE (TIU) is NEW, what do you want to do?

Select one of the following:

- C Create a new entry by copying to a new name
- I Install
- Q Quit the install
- S Skip, do not install this entry

Enter response: I// nstall

HEALTH SUMMARY OBJECTS entry CG ADL SCORE (TIU) is NEW, what do you want to do?

Select one of the following:

- C Create a new entry by copying to a new name
- I Install
- Q Quit the install
- S Skip, do not install this entry

Enter response: I// nstall

TIU DOCUMENT DEFINITION entry CG SUPERVISION SCORE is NEW, what do you want to do?

Select one of the following:

- C Create a new entry by copying to a new name
- I Install
- Q Quit the install
- S Skip, do not install this entry

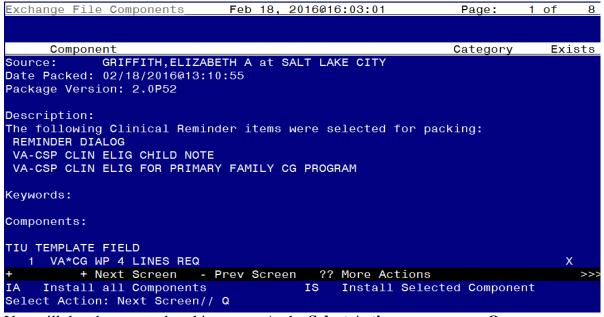
Enter response: I// nstall

TIU DOCUMENT DEFINITION entry CG ADL SCORE is NEW, what do you want to do?

Select one of the following:

- C Create a new entry by copying to a new name
- I Install
- Q Quit the install
- S Skip, do not install this entry

Enter response: I// nstall



You will then be returned to this screen. At the **Select Action** prompt, type **Q.**

Install Completed

1. Make the Dialogs able to be attached to a Personal or Shared template or to be able to attach the dialog to a progress note title.

From the Reminders Manager Menu:

Select Reminder Managers Menu Option: **CP** CPRS Reminder Configuration

- CA Add/Edit Reminder Categories
- CL CPRS Lookup Categories
- CS CPRS Cover Sheet Reminder List
- MH Mental Health Dialogs Active
- PN Progress Note Headers
- RA Reminder GUI Resolution Active
- TIU TIU Template Reminder Dialog Parameter
- DL Default Outside Location
- PT Position Reminder Text at Cursor

Select CPRS Reminder Configuration Option: **TIU** TIU Template Reminder Dialog Parameter

Reminder Dialogs allowed as Templates may be set for the following:

- 1 User USR [choose from NEW PERSON]
- 3 Service SRV [choose from SERVICE/SECTION]
- 4 Division DIV [choose from INSTITUTION]
- 5 System SYS [NATREM.FO-SLC.MED.VA.GOV]

Enter selection: Choose the appropriate number for your site. Your site may do this by System or other levels. The example below uses SYSTEM level

Setting Reminder Dialogs allowed as Templates for System:

Select Display Sequence: ?

- 148 VA-VETERANS CHOICE NOTE
- 149 VA-TBI SCREENING

When you type a question mark above, you will see the list of #'s (with dialogs) that are already taken. Choose a number **NOT** on this list. For this example, looking above I see the number 150 is not present, so I will use 150.

Select Display Sequence: **150**

Are you adding 150 as a new Display Sequence? Yes// Y YES

Display Sequence: 150// <Enter> 150

Clinical Reminder Dialog: type in the name of the dialog

VA-CSP CLIN ELIG FOR PRIMARY FAMILY CG PROGRAM then enter- reminder dialog NATIONAL

OK? Yes// <Enter> (Yes)

Repeat this process for the child note reminder Dialog: VA-CSP CLIN ELIG CHILD NOTE.

2. Setup of Note titles

You will need to create a new note title for each dialog included in this patch.

All note titles are to be mapped to the following VHA Enterprise Standard Title: **CAREGIVER CERTIFICATE**

The new **parent** note title that needs to be created is:

CAREGIVER PROGRAM CLINICAL ELIGIBILITY ASSESSMENT

The new **child** note title that needs to be created is:

 $\underline{\text{CAREGIVER PROGRAM CLINICAL ELIGIBILITY ASSESSMENT CHILD} } \\ \underline{\text{NOTE}}$

Note: The new parent note title <u>CAREGIVER PROGRAM CLINICAL</u> <u>ELIGIBILITY ASSESSMENT</u> will replace the previous note titled <u>Caregiver Program Veteran's Eligibility Assessment</u>. Please coordinate with the Caregiver Support Coordinator at your facility to inactivate the old note title and associated reminder dialog after they have trained providers on the new note.

We understand many sites utilize existing naming conventions for document definitions, including Interdisciplinary notes. Facilities with these guidelines already in place are allowed to continue using local naming conventions.

Although the NAME field for each title must remain as indicated in this document, sites may modify the Print Name of each title to follow local policy. This is done by first inactivating and then editing the note title using the document definitions menu after it has been created.

Comprehensive information on Creating Document Definitions can be found beginning on page 47 of the <u>TIU/ASU Implementation Guide</u>

Associate the reminder dialogs with the note title in CPRS.

To do this, go to Template Editor, then Document Titles, select the appropriate folder (if applicable), and choose New Template (top right-hand corner).

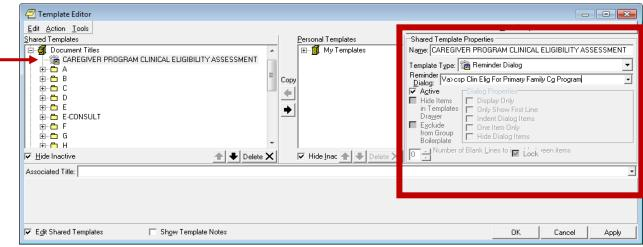
Type in the following information:

Name: CAREGIVER PROGRAM CLINICAL ELIGIBILITY ASSESSMENT

Template Type: Reminder Dialog

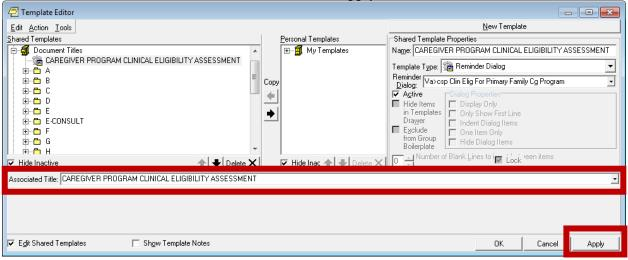
Reminder Dialog: VA-CSP CLIN ELIG FOR PRIMARY FAMILY CG

PROGRAM



Next, type in the Associated Title, which in this case is CAREGIVER PROGRAM

CLINICAL ELIGIBILITY ASSESSMENT, and hit Apply:



Repeat the above steps with the following information:

Name: CAREGIVER PROGRAM CLINICAL ELIGIBILITY ASSESSMENT

CHILD NOTE

Template Type: Reminder Dialog

Reminder Dialog: VA-CSP CLIN ELIG CHILD NOTE

After the above has been completed, you are done setting up the Caregiver Program Clinical Eligibility templates.

Interdisciplinary Notes – Additional Information

Interdisciplinary Notes are a feature of Text Integration Utilities (TIU) for expressing notes from different care givers as a single episode of care. They always start with a single note by the initial contact person (e.g., triage nurse, attending) and continue with separate notes created and signed by other providers and attached to the original note.

The Parent Note

You start any interdisciplinary note with a parent note. A parent is a note title that includes an ASU (Authorization/Subscription Utility) rule allowing attachments. Your facility should have set up these titles with unique names that allow you to easily identify them.

Only certain members of your team should start Interdisciplinary Notes. To establish a parent note for a patient and a specific episode of care, all they do is create a note with the proper title, and sign it.

The Child Note(s)

Continue an interdisciplinary note by attaching one or more child notes to the parent note. The intention is for each child note to be by a different provider involved in this episode of care. Again your facility has established a number of notes with unique titles to act as child notes.

Above information taken from page 42 of the TIU Coordinator & User Manual

SIDE NOTE:

The child note will be entered into CPRS by the Caregiver Support Coordinators (CSCs). If the interdisciplinary process is new to you and/or your facility, you may want to familiarize yourself with the process for attaching a child note to the parent note, in case they have questions related to this.

Information related to entering and maintaining Parent/Child Interdisciplinary Notes can be found on pages 42-48 of the <u>TIU Coordinator & User Manual</u>.

We also are providing the CSCs some guidance for this.

Note: At the time of release, the program office was made aware of an additional letter in the word "participationg " contained within the dialog text for the element VA-CSP GP ELIGIBILITY CRITERIA 4 REV. It does not appear in the progress note. The element will be updated in a future clinical reminder update file.

Appendix A:

Comprehensive list of all caregiver note titles and released templates

Released in **Clinical Reminder Update_2_0_2 VA-CAREGIVER ELIGIBILITY** – March 2016

TITLE	TEMPLATE
CAREGIVER PROGRAM CLINICAL	VA-CSP CLIN ELIG FOR PRIMARY
ELIGIBILITY ASSESSMENT	FAMILY CG PROGRAM
CAREGIVER PROGRAM CLINICAL	VA-CSP CLIN ELIG CHILD NOTE
ELIGIBILITY ASSESSMENT CHILD	
NOTE	

Released in Clinical Reminders Patch PXRM*2.0*37 – October 2015

TITLE	TEMPLATE
CAREGIVER PROGRAM INITIAL IN-	VA-CSP INITIAL IN-HOME ASSESSMENT
HOME ASSESSMENT	REV
CAREGIVER PROGRAM INITIAL IN-	VA-CSP INITIAL IN-HOME ASSESSMENT
HOME ASSESSMENT CHILD NOTE	CHILD NOTE
CAREGIVER PROGRAM ANNUAL IN-	VA-CSP ANNUAL IN-HOME
HOME MONITORING ASSESSMENT	ASSESSMENT REV
CAREGIVER PROGRAM ANNUAL IN-	VA-CSP ANNUAL IN-HOME
HOME ASSESSMENT CHILD NOTE	ASSESSMENT CHILD NOTE
CAREGIVER PROGRAM INTERIM IN-	VA-CSP INTERIM IN-HOME
HOME MONITORING ASSESSMENT	ASSESSMENT REV
CAREGIVER PROGRAM INTERIM IN-	VA-CSP INTERIM IN-HOME
HOME ASSESSMENT CHILD NOTE	ASSESSMENT CHILD NOTE
CAREGIVER PROGRAM 90 DAY	VA-CSP 90 DAY MONITORING
MONITORING ASSESSMENT	ASSESSMENT
CAREGIVER PROGRAM 90 DAY	VA-CSP 90 DAY MONITORING
MONITORING ASSESSMENT CHILD	ASSESSMENT CHILD NOTE
NOTE	

Other template notes that were released through the program office:

TITLE	TEMPLATE
CAREGIVER PROGRAM ASSESSMENT	VA*CG Caregiver Application For
AND APPLICATION PART II	Comprehensive Assistance
CAREGIVER PROGRAM	TXML template
DISCONTINUED FOR CAUSE	-
CAREGIVER PROGRAM MENTAL	VA*CG Caregiver Mental Health In-Home
HEALTH IN-HOME ASSESSMENT	Assessment