

INPATIENT MEDICATIONS

NURSE'S USER MANUAL

Version 5.0 December 1997

(Revised April 2013)

Department of Veterans Affairs _____ Product Development

Revision History

Each time this manual is updated, the Title Page lists the new revised date and this page describes the changes. If the Revised Pages column lists "All," replace the existing manual with the reissued manual. If the Revised Pages column lists individual entries (e.g., 25, 32), either update the existing manual with the Change Pages Document or print the entire new manual.

Data	Derriced Detals		Description	
Date	Revised	Patch	Description	
	Pages	Number		
04/2013	i-x, <u>11</u> ,	PSJ*5*275	Added Clinic Orders functionality	
	<u>12, 13-14,</u>		(R. Singer, PM; B. Thomas, Tech Writer)	
	<u>14a, 16d-</u>			
	$\frac{16f}{74w}$, $\frac{74m}{77}$			
	<u>74x</u> , <u>77</u> , <u>98, 100-</u>			
	<u>101, 140-</u>			
	141			
01/2013	i	PSJ*5*260	Updated Revision History	
	v	PSJ*5*268	Updated Table of Contents	
	5		Fix text wrapping (Page 1 of 1) in screen	
	vii, 9, 11		Added new option Check Drug Interaction & Display Drug	
			Allergies	
	10, 20,		Change label for OCI	
	140			
	16, 16a,		Added Creatinine Clearance (CrCl) and Body Surface Area	
	16c, 26,		(BSA)	
	40, 40a,			
	40c, 41- 42, 52, 57,			
	42, <i>32</i> , <i>37</i> , 67, 71,			
	74a, 74c,			
	74d, 77,			
	99, 104,			
	106, 107,			
	111, 114			
	73a-73d		Added new section for Check Drug Interactions function	
	74f-74f1		Added Clinic Orders information	
	74f2		Drug allergy update	
	124		Added Hidden Action Check Interactions & Display Drug	
	105 100		Allergies, and update OCI	
	125-138		Updated Glossary	
	139-142		Updated Index (D.MaCanag, PM: S. Hairaga, Tagh Writer)	
			(D.McCance, PM; S. Heiress, Tech Writer)	
09/2012	i-iii, 12,	PSJ*5*267	Added No Allergy Assessment logic	
	12a-12b, 14, 14a-			
			Updated Special Instructions/Other Print Info	
	14b, 16d-		Updated Special Instructions/Other Print Info	

Date	Revised Pages	Patch Number	Description
	16f,		
	24b-24d,		(R. Singer, PM; B. Thomas, Tech Writer)
	26-27,		
	27a-27b,		
	30, 30a-		
	30b, 59,		
	59a-59b		
01/2012	131 i-iv	PSJ*5*254	
01/2012	v-vi	F 5J · 5 · 254	Updated Table of Contents
	10		Added Order Checks/Interventions (OCI) to "Hidden Actions"
	10		section
	20		Defined OCI Indicator
	23		Updated Schedule Type text
	35		Updated text under Interventions Menu
	47, 53, 60		Updated Pharmacy Interventions for Edit, Renew, and Finish
			orders
	74d		Added note to Drug-Drug Interactions
	74f-74g		Added note to Drug-Allergy Interactions
	74k		Added "Display Pharmacist Intervention" section
	741		Defined Historical Overrides/Interventions
	124, 127, 131, 133,		Updated Glossary
	131, 133, 134		Updated Index
	137-140		(R. Singer, PM; C. Bernier, Tech Writer)
09/2011	65	PSJ*5*235	Updated 'Note' section regarding Expected First Dose
000		1.50 0 200	Scott PM, G. Werner Tech Writer)
07/2011	Cover	PSJ*5*243	Removed the acronym PD on Cover page
	Page		Update Revision History
			Update Index
	i, 16		Revised the existing display in the Non-Verified/Pending Orders
	1.40		[PSJU VBW] option from a pure alphabetic listing of patient
	140		names, to a categorized listing by priority. Added "priority" to
			Index.
04/2011	i	PSJ*5*181	(N. Goyal, PM; E. Phelps/John Owczarzak, Tech Writers)
04/2011	_	1.55 5.101	Updated Revision History Updated Table of Contents
	v-vi 12		Updated Table of Contents New Example: Patient Information Screen
	12		New Example: Patient Information Screen
	15 15-16d		New Example: Non-Verified/Pending Orders
	13-100		Updated: Example: Short Profile, HOURS OF RECENTLY
			DC/EXPIRED field (#7) and INPATIENT WARD PAPAMETERS file (#59.6) information and Example:
			PARAMETERS file (#59.6) information, and Example:
	10		Profile.
	18		Updated "Select DRUG:" New Example: Dispanse Drug with Possible Decages and
	20		New Example: Dispense Drug with Possible Dosages and
			New Example: Dispense Drug with Local Possible Dosages

Date	Revised	Patch	Description
	Pages	Number	
	26-27		New Example: New Order Entry
	33-34b		New Example: New Order Entry (Clinic Location)
	35-39		New Examples of all the New Interventions
	40-40d		Updated the View Profile and New Example: Profile View
	46		New Medication Profile Discontinue Type Codes
	67		New Example: Flagged Order
	71		New Example: Inpatient Profile
	72-73		Updated Order Checks
	74		New Example: Local Outpatient Order Display and New
			Example: Remote Outpatient Order Display
	74a-74c		Duplicate Therapy
	74d-74f		Drug-Drug Interaction
	74f-74g		CPRS Order Checks
	105		Updated Example: Authorized Absence/Discharge
			Summary (continued)
	119-120		CPRS Order checks: How they work
	121-122		Error Messages
	123-136		Glossary - fix page numbering
	137-140		Index - new entries and fix page numbering
06/2010	i	DCI+5+112	(C.Flegel, S. Heiress, Tech Writer)
06/2010	i-vi, 22- 23, 23a-	PSJ*5*113	Added new Order Validation Requirements.
	23, 23a- 23b, 24,		Removed Duplicate Order Check Enhancement functionality,
	24a-24b,		PSJ*5*175 (removed in a prior patch).
	74a-74b,		
	74e-74f,		
	133, 136-		
	137		Miscellaneous corrections.
	77, 100,		
	103, 108-		(R. Singer, DM, B. Thomas, Tech Writer)
	110, 112,		(
	114		
12/2009	60a, 60b	PSJ*5*222	Added description of warning displayed when finishing a
			Complex Unit Dose Order with overlapping admin times.
	vi		Corrected page numbers in Table of Contents. (E. Wright,
07/2000	40	DOINGHOUS	PM; R. Sutton, Tech Writer)
07/2009	48	PSJ*5*215	When Dispense Drug is edited for an active Unit Dose, an entry
			is added to the activity log.
00/2000	105		(G. Tucker, PM; S. B. Scudder, Tech Writer)
02/2009	125	PSJ*5*196	Update to IV Duration
00/2000	10.07	DOINGHIGH	(A. Scott, PM; G. Werner, Tech Writer)
08/2008	19-37,	PSJ*5*134	Inpatient Medication Route changes added, plus details on IV
	58-59, 65,		type changes for infusion orders from CPRS, pending renewal

Date	Revised Pages	Patch Number	Description	
	134		functions, and expected first dose changes.	
			(S. Templeton, PM; G. O'Connor, Tech Writer)	
10/2007	iv, 74a-	PSJ*5*175	Modified outpatient header text for display of duplicate orders.	
	74d		Added new functionality to Duplicate Drug and Duplicate Class definitions.	
	5, 12, 16- 17, 26, 34-38, 41-42, 72-73	PSJ*5*160	Modifications for remote allergies, to ensure all allergies are included when doing order checks using VA Drug Class; Analgesic order checks match against specific class only; check for remote data interoperability performed when entering patient's chart; and list of remote allergies added to Patient Information screen.	
			(R. Singer, PM; E. Phelps/C. Varney, Tech Writer)	
07/2007	79a-79b, 86a-86b, 92a-92b	PSJ*5*145	On 24-Hour, 7-Day, and 14-Day MAR Reports, added prompt to include Clinic Orders when printing by Ward or Ward Group. Also added prompt to include Ward Orders when printing by Clinic or Clinic Group.	
			(R. Singer, PM; E. Phelps, Tech. Writer)	
05/2007	24	PSJ*5*120		
			(R. Singer, PM; E. Phelps, Tech. Writer)	
12/2005	1, 73-74b	PSJ*5*146		
			(E. Williamson, PM; M. Newman, Tech. Writer)	
01/2005	All	PSJ*5*111	Reissued entire document to include updates for Inpatient Medications Orders for Outpatients and Non-Standard Schedules. (S. Templeton, PM, R. Singer, PM, M. Newman, Tech. Writer)	

Table of Contents

1.	Introduction	1
2.	Orientation	3
3.	List Manager	5
	3.1. Using List Manager	
	3.2. Hidden Actions	7
4.	Order Options	11
	4.1. Order Entry	
	4.2. Non-Verified/Pending Orders	
	4.3. Inpatient Order Entry	
	4.4. Patient Actions	
	4.4.1. Patient Record Update	
	4.4.2. New Order Entry	
	4.4.3. Detailed Allergy/ADR List	
	4.4.4. Intervention Menu	
	4.4.5. View Profile	
	4.4.6. Patient Information	
	4.4.7. Select Order	
	4.5. Order Actions	
	4.5.1. Discontinue	
	4.5.2. Edit	
	4.5.3. Verify	
	4.5.4. Hold	
	4.5.5. Renew	
	4.5.6. Activity Log	59
	4.5.7. Finish	
	4.5.8. Flag	
	4.5.9. Speed Actions	
	4.6. Discontinue All of a Patient's Orders	
	4.7. Hold All of a Patient's Orders	
	4.8. Inpatient Profile	
	4.9. Order Checks	
	4.9a.Check Drug Interactions	73a
	4.9a.1. Clinic Orders	

	4.9.1. Order Validation Checks	74i
	4.9.2. Display of Provider Overrides and Pharmacist Interventions	74k
	4.10. Pharmacy - Edit Clinic Med Orders Start Date/Time	74m
	4.10.1. Search Med Orders Date Entry	74m
	4.10.2. Search by Clinic, Clinic Group or Patient	74n
	4.10.3. Select Patient from Clinic	74n
	4.10.4. View Patient Clinic Order Entry Profile	
	4.10.5. Entering a New Start Date/Time	74s
	4.10.6. Order Entry View with New Start Date	
	4.10.7. New Start Date Update Confirmation	
	4.10.8. Conditional Messages Displaying after New Start Date	
	4.10.9. Conditional Messages Displaying after Selection of Orders	
5.	Maintenance Options	75
	5.1. Edit Inpatient User Parameters	75
	5.2. Edit Patient's Default Stop Date	
6.	Output Options	77
	6.1 PAtient Profile (Unit Dose)	77
	6.2. Reports Menu	
	6.2.1. 24 Hour MAR	
	6.2.2. 7 Day MAR	
	6.2.3. 14 Day MAR	
	6.2.4. Action Profile #1	
	6.2.5. Action Profile #2	100
	6.2.6. AUthorized Absence/Discharge Summary	103
	6.2.7. Extra Units Dispensed Report	108
	6.2.8. Free Text Dosage Report	109
	6.2.9. INpatient Stop Order Notices	
	6.2.10. Medications Due Worksheet	
	6.2.11. Patient Profile (Extended)	
	6.3. Align Labels (Unit Dose)	116
	6.4. Label Print/Reprint	
7.	Inquiries Option	117
	7.1. Dispense Drug Look-Up	
	7.2. Standard Schedules	
8.	CPRS Order Checks: How They Work	119

11.	Index	
10.	. Glossary	
	9.1. Error Information	
9.	Error Messages	
	8.2. Order Check Data Caching	
	8.1. CPRS Order Checks Introduction	

(This page included for two-sided copying.)

Since the documentation is arranged in a topic oriented format and the screen options are not, a menu tree is provided below for the newer users who may need help finding the explanations to the options.

Menu Tree

	Align Labels (Unit Dose)				
	Discontinue All of a Patient's Orders				
EUP	Edit Inpatient User Parameters				
	Hold All of a Patient's Orders				
IOE	Inpatient Order Entry				
IPF	Inpatient Profile				
	Check Drug Interaction				
	INQuiries Menu				
	Dispense Drug Look-Up				
	Standard Schedules				
	Label Print/Reprint				
	Non-Verified/Pending Orders				
	Order Entry				
	PAtient Profile (Unit Dose)				
	Reports Menu				
	24 Hour MAR				
	7 Day MAR				
	14 Day MAR				
	Action Profile #1				
	Action Profile #2				
	AUthorized Absence/Discharge				
	Summary				
	Extra Units Dispensed Report				
	Free Text Dosage Report				
	INpatient Stop Order Notices				
	Medications Due Worksheet				
	Patient Profile (Extended)				
	````				

### **Topic-Oriented Section**

**Output Options Order Options** Maintenance Options **Order Options Order Options Order Options Order Options Inquiries** Option **Inquiries** Option Inquiries Option **Output Options** Order Options **Order Options Output Options** 

Output Options Output Options (This page included for two-sided copying.)

# 1. Introduction

The Inpatient Medications package provides a method of management, dispensing, and administration of inpatient drugs within the hospital. Inpatient Medications combines clinical and patient information that allows each medical center to enter orders for patients, dispense medications by means of Pick Lists, print labels, create Medication Administration Records (MARs), and create Management Reports. Inpatient Medications also interacts with the Computerized Patient Record System (CPRS) and the Bar Code Medication Administration (BCMA) packages to provide more comprehensive patient care.

This user manual is written for the Nursing Staff, the Automated Data Processing Application Coordinator (ADPAC), and other healthcare staff for managing, dispensing, and administering medications to the patients within the hospital. The main text of the manual outlines patients' ordering options for new and existing orders, editing options, output options, and inquiry options.

The Inpatient Medications documentation is comprised of several manuals. These manuals are written as modular components and can be distributed independently and are listed below.

Nurse's User Manual V. 5.0 Pharmacist's User Manual V. 5.0 Supervisor's User Manual V. 5.0 Technical Manual/Security Guide V. 5.0 Pharmacy Ordering Enhancements (POE) Phase 2 Release Notes V. 1.0 Pharmacy Ordering Enhancements (POE) Phase 2 Installation Guide V. 1.0 (This page included for two-sided copying.)

# 2. Orientation

Within this documentation, several notations need to be outlined.

- Menu options will be italicized. Example: *Inpatient Order Entry* indicates a menu option.
- Screen prompts will be denoted with quotation marks around them. **Example:** "Select DRUG:" indicates a screen prompt.
- Responses in bold face indicate what the user is to type in. Example: Printing a MAR report by group (G), by ward (W), clinic (C), or patient (P).
- Text centered between arrows represents a keyboard key that needs to be pressed in order for the system to capture a user response or move the cursor to another field. **<Enter>** indicates that the Enter key (or Return key on some keyboards) must be pressed. **<Tab>** indicates that the Tab key must be pressed.

**Example:** Press **<Tab>** to move the cursor to the next field. Press **<Enter>** to select the default.

• Text depicted with a black background, displayed in a screen capture, designates reverse video or blinking text on the screen.

### **Example:**

- (9) Admin Times: 01-09-15-20
  *(10) Provider: PSJPHARMACIST,ONE
- **Note**: Indicates especially important or helpful information.
- Options are locked with a particular security key. The user must hold the particular security key to be able to perform the menu option.

**Example:** When the nurse holds the PSJ RNURSE key, it will be possible to take any available actions on selected Unit Dose or IV orders and verify non-verified orders.

• Some of the menu options have several letters that are capitalized. By entering in the letters and pressing **<Enter>**, the user can go directly to that menu option (the letters do not have to be entered as capital letters).

**Example:** From the *Unit Dose Medications* option: the user can enter **INQ** and proceed directly into the *INQuiries Menu* option.

- ?, ??, ??? One, two, or three question marks can be entered at any of the prompts for on-line help. One question mark elicits a brief statement of what information is appropriate for the prompt. Two question marks provide more help, plus the hidden actions and three question marks will provide more detailed help, including a list of possible answers, if appropriate.
- ^ Caret (up arrow or a circumflex) and pressing **<Enter>** can be used to exit the current option.

# 3. List Manager

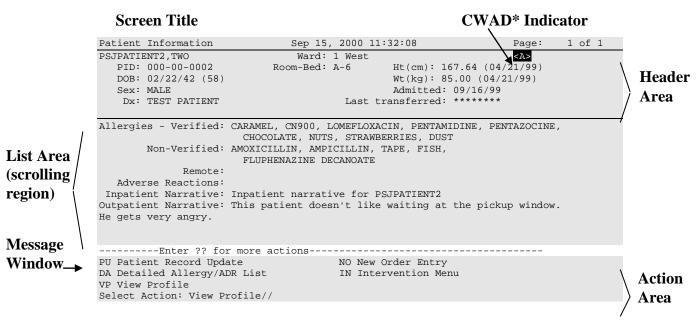
The new screen, which was designed using List Manager, has dramatically changed from the previous version.

This new screen will give the user:

- More pertinent information
- Easier accessibility to vital reports and areas of a patient's chart the user may wish to see.

Please take the time to read over the explanation of the screen and the actions that can now be executed at the touch of a button. This type of preparation before using List Manager is effective in saving time and effort.

### **Inpatient List Manager**



* Crises, Warnings, Allergies, and Directives (CWAD)

**Screen Title:** The screen title changes according to what type of information List Manager is displaying (e.g., Patient Information, Non-Verified Order, Inpatient Order Entry, etc).

**CWAD Indicator:** This indicator will display when the crises, warnings, allergies, and directives information has been entered for the patient. (This information is entered via the Text Integration Utilities (TIU) package.) When the patient has Allergy/Adverse Drug Reaction (ADR) data defined, an "<A>" is displayed to the right of the ward location to alert the user of the existence of this information.

**Note:** This data may be displayed using the Detailed Allergy/ADR List action). Crises, warnings, and directives are displayed respectively, "<C>","<W>","<D>". This data may be displayed using the CWAD hidden action. Any combination of the four indicators can display.

**Header Area:** The header area is a "fixed" (non-scrollable) area that displays the patient's demographic information. This also includes information about the patient's current admission. The status and type of order are displayed in the top left corner of the heading, and will include the priority (if defined) for pending orders.

List Area: (scrolling region): This is the section that will scroll (like the previous version) and display the information that an action can be taken on. The Allergies/Reactions line includes non-verified and verified Allergy/ADR information as defined in the Allergy package. The allergy data is sorted by type (DRUG, OTHER, FOOD). If no data is found for a category, the heading is displayed as "Allergies/Reactions: No Allergy Assessment". The Inpatient and Outpatient Narrative lines may be used by the inpatient pharmacy staff to display information specific to the current admission for the patient.

**Message Window:** This section displays a plus sign (+), if the list is longer than one screen, and informational text (i.e., Enter ?? for more actions). If the plus sign is entered at the action prompt, List Manager will "jump" forward to the next screen. The plus sign is only a valid action if it is displayed in the message window.

Action Area: The list of valid actions available to the user display in this area of the screen. If a double question mark (??) is entered at the "Select Action:" prompt, a "hidden" list of additional actions that are available will be displayed.

### 3.1. Using List Manager

List Manager is a tool designed so that a list of items can be presented to the user for an action.

For Inpatient Medications, the List Manager gives the user the following:

- Capability to browse through a list of orders.
- Capability to take action(s) against those items.
- Capability to print MARs, labels, and profiles from within the *Inpatient Order Entry* option.
- Capability to select a different option than the option being displayed.

### 3.2. Hidden Actions

A double question mark (??) can be entered at the "Select Action:" prompt for a list of all actions available. Typing the name(s) or synonym(s) at the "Select Action:" prompt enters the actions.

The following is a list of generic List Manager actions with a brief description. The synonym for each action is shown, followed by the action name and description.

<u>Synonym</u>	<u>Action</u>	<b>Description</b>
+ -	Next Screen Previous Screen	Moves to the next screen Moves to the previous screen
UP	Up a Line	Moves up one line
DN	Down a line	Moves down one line
FS LS GO RD PS	First Screen Last Screen Go to Page Re Display Screen Print Screen	Moves to the first screen Moves to the last screen Moves to any selected page in the list Redisplays the current screen Prints the header and the portion of the list currently displayed

<u>Synonym</u>	Action	<b>Description</b>
PT	Print List	Prints the list of entries currently displayed
SL	Search List	Finds selected text in list of entries
Q	Quit	Exits the screen
ADPL	Auto Display (On/Off)	Toggles the menu of actions to be displayed/not displayed automatically
>	Shift View to Right	Shifts the view on the screen to the right
<	Shift View to Left	Shifts the view on the screen to the left

The following is a list of Inpatient Medications specific hidden actions with a brief description. The synonym for each action is shown followed by the action name and description.

<u>Synonym</u>	Action	<b>Description</b>
MAR	MAR Menu	Displays the MAR Menu
24	24 Hour MAR	Shows the 24 Hour MAR
7	7 Day MAR	Shows the 7 Day MAR
14	14 Day MAR	Shows the 14 Day MAR
MD	Medications Due Worksheet	Shows the Worksheet
LBL	Label Print/Reprint	Displays the Label Print/Reprint Menu
ALUD	Align Labels (Unit Dose)	Aligns the MAR label stock on a printer
LPUD	Label Print/Reprint	Allows print or reprint of a MAR label
ALIV	Align Labels (IV)	Aligns the IV bag label stock on a printer
ILIV	Individual Labels (IV)	Allows print or reprint of an IV bag label
SLIV	Scheduled Labels (IV)	Allows print of the scheduled IV bag label
RSIV	Reprint Scheduled Labels (IV)	Allows reprint of scheduled IV bag labels
OTH	Other Pharmacy Options	Displays more pharmacy options
PIC	Pick List Menu	Displays the Pick List Menu
EN	Enter Units Dispensed	Allows entry of the units actually dispensed
		for a Unit Dose order
EX	Extra Units Dispensed	Allows entry of extra units dispensed for a
		Unit Dose order
PL	Pick List	Creates the Pick List report
RRS	Report Returns	Allows the entry of units returned for a Unit
		Dose order

<u>Synonym</u>	Action	<b>Description</b>
RPL	Reprint Pick List	Allows reprint of a pick list
SND	Send Pick list to ATC	Allows a pick list to be sent to the ATC
		(Automated Tablet Counter)
UP	Update Pick List	Allows an update to a pick list
RET	Returns/Destroyed Menu	Displays the Returns/Destroyed options
RR	Report Returns	Allows entry of units returned for a Unit
	1	Dose order
RD	Returns/Destroyed Entry (IV)	Allows entry of units returned or destroyed
		for an order
PRO	Patient Profiles	Displays the Patient Profile Menu
IP	Inpatient Medications Profile	Generates an Inpatient Profile for a patient
IV	<b>IV</b> Medications Profile	Generates an IV Profile for a patient
UD	Unit Dose Medications Profile	Generates a Unit Dose Profile for a patient
OP	<b>Outpatient Prescriptions</b>	Generates an Outpatient Profile for a patient
AP1	Action Profile #1	Generates an Action Profile #1
AP2	Action Profile #2	Generates an Action Profile #2
EX	Patient Profile (Extended	Generates an Extended Patient Profile
CWAD	CWAD Information	Displays the crises, warnings, allergies, and
		directives information on a patient
DA	Display Drug Allergies	Displays signs/symptoms of an allergy associated to a med order
СК	Check Interaction	Allows a user to perform order checks
		against the patient's active medication
		profile with or without a prospective drug.

The following actions are available while in the Unit Dose Order Entry Profile.

<u>Synonym</u>	Action	<b>Description</b>
DC	Speed Discontinue	Speed discontinue one or more orders (This is also available in the <i>Inpatient Order Entry</i> and <i>Order Entry</i> ( <i>IV</i> ) options.)
RN	Speed Renew	Speed renewal of one or more orders
SF	Speed Finish	Speed finish one or more orders
SV	Speed Verify	Speed verify one or more orders

The following actions are available while viewing an order.

<u>Synonym</u>	<u>Action</u>	<b>Description</b>
СО	Copy an order	Allows the user to copy an active, discontinued, or expired Unit Dose order
DIN	Drug Restriction/Guideline Information	Displays the Drug Restriction/Guideline Information for both the Orderable Item and Dispense Drug
Ι	Mark Incomplete	Allows the user to mark a Non-Verified Pending order incomplete
JP	Jump to a Patient	Allows the user to begin processing another patient
Ν	Mark Not to be Given	Allows the user to mark a discontinued or expired order as not to be given
OCI	Overrides/Interventions	Indicates there are associated CPRS Overrides and/or Pharmacist Interventions. When the OCI displays on the Order Detail screen, the user can type "OCI" to display associated CPRS Provider Overrides and/or Pharmacist Interventions.

# 4. Order Options

The *Unit Dose Medications* option is used to access the order entry, patient profiles, and various reports, and is the main starting point for the Unit Dose system.

### **Example: Unit Dose Menu**

Select	Unit Dose Medications Option: ?					
	Align Labels (Unit Dose)					
	Discontinue All of a Patient's Orders					
ECO	Edit Clinic Med Orders Start Date/Time					
EUP	Edit Inpatient User Parameters					
ESD	Edit Patient's Default Stop Date					
	Hold All of a Patient's Orders					
IOE	Inpatient Order Entry					
IPF	Inpatient Profile					
RO	Act On Existing Orders					
	Check Drug Interaction					
INQuiries Menu						
	Label Print/Reprint					
	Non-Verified/Pending Orders					
	Order Entry					
	PAtient Profile (Unit Dose)					
	PIck List Menu					
	Reports Menu					
	TOPOLOD HONG					

Within the Inpatient Medications package there are three different paths the nurse can take to enter a new order or take action on an existing order. They are (1) Order Entry, (2) Non-Verified/Pending Orders and (3) Inpatient Order Entry. Each of these paths differs by the prompts that are presented. Once the nurse has reached the point of entering a new order or selecting an existing order, the process becomes the same for each path.



**Note**: When the selected order type (non-verified or pending) does not exist (for that patient) while the user is in the *Non-Verified/Pending Orders* option, the user cannot enter a new order or take action on an existing order for that patient.

Patient locks and order locks are incorporated within the Inpatient Medications package. When a user (User 1) selects a patient through any of the three paths, *Order Entry*, *Non-Verified/Pending Orders*, or *Inpatient Order Entry*, and this patient has already been selected by another user (User 2), the user (User 1) will see a message that another user (User 2) is processing orders for this patient. This will be a lock at the patient level within the Pharmacy packages. When the other user (User 2) is entering a new order for the patient, the user (User 1) will not be able to access the patient due to a patient lock within the VistA packages. A lock at the order level is issued when an order is selected through Inpatient Medications for any action other than new order entry. Any users attempting to access this patient's order will receive a message that another user is working on this order. This order-level lock is within the VistA packages.

The three different paths for entering a new order or taking an action on an existing order are summarized in the following sections.

# 4.1. Order Entry

### [PSJU NE]

The *Order Entry* option allows the nurse to create, edit, renew, hold, and discontinue Unit Dose orders while remaining in the Unit Dose Medications module. The *Order Entry* option functions almost identically to the *Inpatient Order Entry* option, but does not include IV orders on the profile and only Unit Dose orders may be entered or processed.

The *Order Entry* [PSJU NE] option also allows for processing of clinic orders. New clinic orders cannot be created. Clinic orders are displayed separately from non-clinic orders.

After selecting the *Order Entry* option from the *Unit Dose Medications* option, the nurse will be prompted to select the patient. At the "Select PATIENT:" prompt, the user can enter the patient's name or enter the first letter of the patient's last name and the last four digits of the patient's social security number (e.g., P0001).

Before the Patient Information screen displays, if the patient selected has no allergy assessment on file, the following prompt displays to the pharmacist/user:

"NO ALLERGY ASSESSMENT exists for this patient! Would you like to enter one now?"

- If the pharmacist/user enters 'YES,' he/she is prompted to enter the allergy information.
- If the pharmacist/user enters 'NO,' a pharmacist intervention is created, with a type of 'NO ALLERGY ASSESSMENT.' The pharmacist/user is then prompted for Provider and Recommendation information.

**Note:** If the selected patient is Sensitive, Discharged, both Sensitive and Discharged, or Deceased, there are variations in the Order Entry process and in the prompts that display to the pharmacist/user.

### Example: Pharmacist Answers 'Yes' and Enters Allergy Information

```
Select PATIENT: PSJPATIENT1, ONE
NO ALLERGY ASSESSMENT exists for this patient!
Would you like to enter one now? No// YES (Yes)
Does this patient have any known allergies or adverse reactions? : Yes
 This patient has no allergy/adverse reaction data.
Enter Causative Agent: LATEX
Checking existing PATIENT ALLERGIES (#120.8) file for matches...
Now checking GMR ALLERGIES (#120.82) file for matches...
Now checking the National Drug File - Generic Names (#50.6)
Now checking the National Drug File - Trade Names (#50.67)
```

Now checking the INGREDIENTS (#50.416) file for matches...

...OK? Yes// Y (Yes)

LATEX OK? Yes// (Yes)

#### Example: Pharmacist Answers 'No' and Intervention is Created

```
Select PATIENT: PSJPATIENT1, ONE
NO ALLERGY ASSESSMENT exists for this patient!
Would you like to enter one now? No// N (No)
Now creating Pharmacy Intervention
PROVIDER:
Select one of the following:
1 UNABLE TO ASSESS
2 OTHER
RECOMMENDATION: ^
See 'Pharmacy Intervention Menu' if you want to delete this
intervention or for more options.
```

```
Press Return to continue...
```

The Patient Information Screen is displayed:

#### **Example: Patient Information Screen**

```
Patient Information Feb 10, 2011@10:44:55
 Page:
 1 of
 1
TESTYPATNM, TEST
 Ward: GEN MED
 Α
 PID: 666-00-0423
DOB: 01/01/50 (61)
 Room-Bed:
 Ht(cm):
 (
 Wt(kg):
 Sex: MALE
 Admitted: 02/13/07
 Dx: OBSERVATION
 Last transferred: *******
Allergies - Verified: PENICILLIN, ASPIRIN
 Non-Verified:
 Adverse Reactions:
 Inpatient Narrative:
Outpatient Narrative:
 Enter ?? for more actions
 NO New Order Entry
PU Patient Record Update
DA Detailed Allergy/ADR List
 IN Intervention Menu
VP View Profile
Select Action: View Profile//
```

The nurse can now enter a Patient Action at the "Select Action: View Profile//" prompt in the Action Area of the screen.

(This page included for two-sided copying.)

### 4.2. Non-Verified/Pending Orders [PSJU VBW]

The *Non-Verified/Pending Orders* option allows easy identification and processing of nonverified and/or pending orders. This option will also show pending and pending renewal orders, which are orders from CPRS that have not been finished by Pharmacy Service. Unit Dose and IV orders are displayed using this option.

The *Non-Verified/Pending Orders* [PSJU VBW] option also allows for processing of clinic orders. New clinic orders cannot be created. Clinic orders are displayed separately from non-clinic orders.

If this is the first time into this option, the first prompt will be: Select IV ROOM NAME. If not, then the first prompt is "Display an Order Summary? NO//". A **YES** answer will allow the nurse to view an Order Summary of Pending/Non-Verified Order Totals by Ward Group, Clinic Group, and Clinic. The Pending IV, Pending Unit Dose, Non-Verified IV, and Non-Verified Unit Dose totals are then listed by Ward Group, Clinic Group, and Clinic. The nurse can then specify whether to display Non-Verified Orders, Pending Orders or both.

A ward group indicates inpatient nursing units (wards) that have been defined as a group within Inpatient Medications to facilitate processing of orders. A clinic group is a combination of outpatient clinics that have been defined as a group within Inpatient Medications to facilitate processing of orders.

#### **Example: Non-Verified/Pending Orders**

Non-Verified/Pending Orders Select IV ROOM NAME: TST ISC ROOM							
You are signed on under the T	'ST I	SC ROOM IV ROOM					
Enter IV LABEL device: HOME// COMPUTER ROOM							
Enter IV REPORT device: HOME// COMPUTER ROOM							
Display an Order Summary? NO// YES							
Searching for Pending and Non-Verified orders							
Pending/Non-Verified Order Totals by Ward Group/Clinic Location							
		Pending	Non-Veri	fied			
Ward Group/Clinic Location		UD	IV	UD			
Ward Groups							
GEN MED	5	5	0	3			
TST 1 Group	1	3	0	0			
TST 3	0	2	0	0			
^OTHER	5	27	1	5			
Clinics							
45 CLINIC PATTERN	5	0	0	0			

Non-Verified Orders
 Pending Orders

Select Order Type(s) (1-2):

**Note**: The Ward Group of ^OTHER includes all orders from wards that do not belong to a ward group. Use the *Ward Group Sort* option to select ^OTHER.

Next, the nurse can select which packages to display: Unit Dose Orders, IV Orders, or both, provided this user holds the PSJ RNFINISH and the PSJI RNFINISH keys. If the user holds only one of the RNFINISH keys, then either Unit Dose or IV orders will be displayed.

The next prompt allows the nurse to select non-verified and/or pending orders for a group (G), ward (W), clinic (C), patient (P), or priority (PR). When group is selected, a prompt to select by ward group (W) or clinic group (C) displays.

If ward or ward groups is selected, patients will be listed by wards, then by priority, then by teams, and then by patient name. Patients that have one or more STAT pending orders will be listed first, followed by patients with one or more ASAP pending orders, and then all other patients that have only ROUTINE pending orders. Within each priority, the patient listing is sorted alphabetically by team and then by patient name.

When priority is selected, only patients with the selected priority will display, listed by team and then by patient name.

Before the Patient Information screen displays, if the patient selected has no allergy assessment on file, the following prompt displays to the pharmacist/user:

"NO ALLERGY ASSESSMENT exists for this patient! Would you like to enter one now?"

- If the pharmacist/user enters 'YES,' he/she is prompted to enter the allergy information.
- If the pharmacist/user enters 'NO,' a pharmacist intervention is created, with a type of 'NO ALLERGY ASSESSMENT.' The pharmacist/user is then prompted for Provider and Recommendation information.

**Note:** If the selected patient is Sensitive, Discharged, both Sensitive and Discharged, or Deceased, there are variations in the process and in the prompts that display to the pharmacist/user.

Example: Pharmacist Answers 'Yes' and Enters Allergy Information

```
Select PATIENT: PSJPATIENT1, ONE
NO ALLERGY ASSESSMENT exists for this patient!
Would you like to enter one now? No// YES (Yes)
```

```
Does this patient have any known allergies or adverse reactions? : Yes
This patient has no allergy/adverse reaction data.
Enter Causative Agent: LATEX
Checking existing PATIENT ALLERGIES (#120.8) file for matches...
Now checking GMR ALLERGIES (#120.82) file for matches...
Now checking the National Drug File - Generic Names (#50.6)
Now checking the National Drug File - Trade Names (#50.67)
Now checking the INGREDIENTS (#50.416) file for matches...
...OK? Yes// Y (Yes)
LATEX OK? Yes// (Yes)
```

#### Example: Pharmacist Answers 'No' and Intervention is Created

```
Select PATIENT: PSJPATIENT1, ONE
NO ALLERGY ASSESSMENT exists for this patient!
Would you like to enter one now? No// N (No)
Now creating Pharmacy Intervention
PROVIDER:
 Select one of the following:
 UNABLE TO ASSESS
OTHER
 2
RECOMMENDATION: ^
See 'Pharmacy Intervention Menu' if you want to delete this
intervention or for more options.
Press Return to continue...
1) Unit Dose Orders
2) IV Orders
Select Package(s) (1-2): 1-2
Select by GROUP (G), WARD (W), CLINIC (C), PATIENT (P), or PRIORITY (PR): PATIENT <Enter>
Select by WARD GROUP (W) or CLINIC GROUP (C): WARD <Enter>
 000-00-0001 08/18/20 B-12 1 EAST
 PSJPATIENT1, ONE
Select PATIENT:
```

Select PATIENT: <Enter>

A profile prompt is displayed asking the nurse to choose a profile for the patient. The nurse can choose a short, long, or no profile. If **NO** profile is chosen, the orders for the patient selected will be displayed, for finishing or verification, by login date with the earliest date showing first. When a pending Unit Dose order has a STAT priority, this order will always be displayed first in the profile view and will be displayed in blinking reverse video. If a profile is chosen, the orders will be selected from this list for processing (any order may be selected). The following example displays a short profile.

(This page included for two-sided copying)

#### **Example: Short Profile**

Select Unit Dose Medications Option: Non-Verified/Pending Orders Display an Order Summary? NO// y YES

Searching for Pending and Non-Verified orders.....

Pending/Non-Verified Order Totals by Ward Group/Clinic Location Pending Non-Verified Pending No: UD IV Ward Group/Clinic Location IV UD Ward Groups BCMA 56 75 10 30 GEN MED 5 5 0 0 2 18 TEST AGAIN 1 4 1 0 0 TST 1 GROUP 4 0 0 10 TST 2 GROUP 0 TST 3 0 2 0 0 0 ^OTHER 6 32 4 Clinics 45 CLINIC PATTERN 5 0 0 0 1 0 0 BARBARA'S CLINIC 0 BECKY'S CLINIC 1 0 0 0 1) Non-Verified Orders 2) Pending Orders Select Order Type(s) (1-2): 1 1) Unit Dose Orders 2) IV Orders Select Package(s) (1-2): 1 Select by GROUP (G), WARD (W), CLINIC (C), or PATIENT (P): gROUP Select by WARD GROUP (W) or CLINIC GROUP (C): wARD Select WARD GROUP: bcma PHARMACY ...a few moments, please..... ORDERS NOT VERIFIED BY A PHARMACIST - BCMA No. TEAM PATIENT 1Not FoundBCMA, EIGHTY-PATIENT (0080)2Not FoundBCMA, EIGHTYEIGHT-PATIENT (0088)3Not FoundBCMA, EIGHTYFIVE-PATIENT (0085)4Not FoundBCMA, EIGHTYSIX-PATIENT (0086)5Not FoundBCMA, EIGHTYTHREE-PATIENT (0083)6Not FoundBCMA, EIGHTYTHREE-PATIENT (0083)7Not FoundBCMA, FIFTEEN-PATIENT (0015)8Not FoundBCMA, FIFTYTHREE-PATIENT (0053)9Not FoundBCMA, FIFTYTWO-PATIENT (0052)10Not FoundBCMA, FORTYTWO-PATIENT (0042)11Not FoundBCMA, FOUR-PATIENT (0004)12Not FoundBCMA, NINETY-PATIENT (0090)14Not FoundBCMA, ONE HUNDRED-PATIENT (0100) ------_____ ____

16Not FoundBCMA,SEVENTYSEVEN-PATIENT (0077)17Not FoundBCMA,SIXTEEN-PATIENT (0016)18Not FoundBCMA,TEN-PATIENT (0010) Select 1 - 18: 1 Do you want to print a profile for the patient? NO// y  $\ {\tt YES}$ SHORT, LONG, or NO Profile? SHORT// SHORT Select PRINT DEVICE: home;80;9999 COMPUTER ROOM INPATIENT MEDICATIONS 03/16/11 10:32 VAMC: ZZ ALBANY-PRRTP (500PA) BCMA,EIGHTY-PATIENT Ward: BCMA PID: 666-33-0080 Room-Bed: 12-B Ht(cm): 167.64 (03/30/09) DOB: 04/07/35 (75) Wt(kg): 90.00 (03/30/09) Sex: FEMALE Admitted: 02/07/02 Dx: HIGH FEVER CrCL: <Not Found> BSA (m2): 2.05 Allergies: CODEINE, ASPIRIN, CAFFEINE, STRAWBERRIES ADR: - - - - - - - - N O N - V E R I F I E D - -- - - -1 ENOXAPARIN 30MG/0.3ML/SYR INJ Give: XXX SC XXX@09-13 2 MULTIVITAMINS/MINERALS TAB > **** ***** N Give: ONE TABLET PO QAM PREDNISONE TAB ? **** **** N 3 Give: 2000MG PO NOW ----PENDING--? ***** ***** P 4 DOCUSATE NA CAP, ORAL Give: 100MG PO QAM ? **** **** P ACETAMINOPHEN TAB 5 Give: 325MG PO Q6H in CISPLATIN 250MG IN 0.9% NACL 250 ML ? ***** ***** 6 P in CISPLATIN 250MG IN 0.9% NACL 250 ML 10? ***** ***** P 7 **** P in CISPLATIN 250MG IN 0.9% NACL 250 ML 10? ***** 8 **** P in DOPAMINE 400MG/D5W 1600MCG/ML 250 ML ? ***** 9 in DOPAMINE IN 200ML D5W 200 ML 50MCG/KG/? ***** ***** 10 Ρ HEPARIN/SODIUM CHLORIDE INJ,SOLN ? ***** P 11 Give: IV CONTINUOUS DRIP View ORDERS (1-11): 1 _____ _ _ _ _ _ _ _ _ _ _ Patient: BCMA, EIGHTY-PATIENT Status: NON-VERIFIED Orderable Item: ENOXAPARIN 30MG/0.3ML/SYR INJ Instructions: Dosage Ordered: XXX Start: 04/05/10 13:00 Duration: Med Route: SUBCUTANEOUS (SC) Stop: 07/14/10 24:00 Schedule Type: NOT FOUND Schedule: XXX@09-13 (No Admin Times) Provider: PHARMACIST,ONE [w] Units Units Inactive U/D Disp'd Ret'd Date Dispense Drugs _____ _____ ENOXAPARIN 30MG/0.3ML INJ SYRINGE 0.3ML 1 0 0 ORDER NOT VERIFIED Self Med: NO Entry Date: 04/05/10 14:36 Entry By: PHARMACIST, ONE Enter RETURN to continue or '^' to exit: Select profile type for order processing. SHORT, LONG, or NO Profile? SHORT// SHORT

BCMA,EIGHTY-PATIENT Ward: PID: 666-33-0080 Room-Bed: DOB: 04/07/35 (75) Sex: FEMALE	011@10:33:08 Page: 1 of 2 BCMA A 12-B Ht(cm): 167.64 (03/30/09) Wt(kg): 90.00 (03/30/09) Admitted: 02/07/02 Last transferred: ******* BSA (m2): 2.05
N O N - V	 F F T F T F D
1 ENOXAPARIN 30MG/0.3ML/SYR INJ	
Give: XXX SC XXX@09-13	
2 MULTIVITAMINS/MINERALS TAB	C 09/21 12/20 N
Give: ONE TABLET PO OAM	
3 PREDNISONE TAB	O 09/21 10/21 N
Give: 2000MG PO NOW	
PEN	D I N G
4 DOCUSATE NA CAP, ORAL	? ***** **** P
Give: 100MG PO QAM	
5 ACETAMINOPHEN TAB	? **** **** P
Give: 325MG PO Q6H	
+Enter ?? for more actions	
PI Patient Information	SO Select Order
PU Patient Record Update	NO New Order Entry
Select Action: Next Screen//	

The orders on the profile are sorted first by status (ACTIVE, NON-VERIFIED, NON-VERIFIED COMPLEX, PENDING RENEWALS, PENDING COMPLEX, PENDING, RECENTLY DISCONTINUED/EXPIRED), then alphabetically by SCHEDULE TYPE. Pending orders with a priority of STAT are listed first and are displayed in a bold and blinking text for easy identification. After SCHEDULE TYPE, orders are sorted alphabetically by DRUG (the drug name listed on the profile), and then in descending order by START DATE.

#### **Example: Short Profile**

	nt Order Entry	Jun 12, 2006@23:	12:54		Page	:	1 of	1
PSJPATIE	ENT11, ONE	Ward: 2ASM						
	000-55-3421	Room-Bed: 102-1		Ht ( cı	m):	(	(	)
DOB:	12/02/23 (82)			Wt(ke	g): 100	.00 (	(06/24/03	;)
Sex:	MALE		Adr	nitted:	12/11/0	01		
CrCL:	<not found=""></not>		BSA	A (m2):				
Dx:	HE IS A PAIN.	Last	transf	Eerred:	12/11/0	01		
		A C T I V E						-
1	CEFAZOLIN 1 GM		С	06/12	06/22	н		
	in 5% DEXTROSE 50 ML (	)8H						
2	CIMETIDINE TAB		С	06/12	07/12	А		
	Give: 300MG PO BID							
3	FUROSEMIDE TAB		С	06/01	06/15	HP		
	Give: 40MG PO QAM							
	N	ON-VERIF	IED					-
4	CAPTOPRIL TAB		С	06/14	06/28	Ν		
	Give: 25MG PO BID							
	P E N	DING REN	EWA	LS				-
5	HALOPERIDOL TAB		?	* * * * *	* * * * *	P	06/14	
	Give: 5MG PO BID							
		- PENDING						-
6	HEPARIN/DEXTROSE INJ,S	SOLN	?	* * * * *	****	Р		
	Give: IV							
7	LACTULOSE SYRUP		?	* * * * *	****	P NE	F	
	Give: 10GM/15ML PO B	SID PRN						
	RECENTLY	DISCONTINUED/EX	PIRED	(LAST	X HOURS	)		
8	FOLIC ACID TAB	C 06/14 0	6/16	D				
	Give: 1MG PO QAM							
9	GENTAMICIN 80 MG		С	06/12	06/12	D		
	in 5% DEXTROSE 100 ML	08H						
	ISONIAZID TAB	~ -	С	04/03	04/17	DF		

Give: 300MG PO QD						
11 POTASSIUM CHLORIDE 10M	<b>~</b>					
in 5% DEXTROSE 1000 ML						
12 POTASSIUM CHLORIDE 40	~					
in 5% DEXTROSE 250 ML						
13 PROPRANOLOL TAB	C 06/15 06/20 <b>DP</b>					
Give: 40MG PO Q6H						
14 THIAMINE TAB	C 04/03 04/17 E					
Give: 100MG PO BID						
X - Represents the value set in either the ward or system parameter						
Enter ?? for more actio						
PI Patient Information	SO Select Order					
PU Patient Record Update	NO New Order Entry					

The HOURS OF RECENTLY DC/EXPIRED field (#7) has been created in the INPATIENT WARD PARAMETERS file (#59.6). The Inpatient Medications profiles will display the recently discontinued/expired orders that fall within the number of hours specified in this field. The value defined in this field will take precedence over the Inpatient System parameter. The inpatient ward parameter allows for a minimum value of one (1) hour and a maximum value of one hundred twenty (120) hours. The Inpatient Ward Parameters Edit [PSJ IWP EDIT] option allows the user to edit this new ward parameter. If this parameter is not set the software will use the value in the HOURS OF RECENTLY DC/EXPIRED field (#26.8) in the PHARMACY SYSTEM file (#59.7). If neither parameter is set the software will default to twenty-four (24) hours.

The HOURS OF RECENTLY DC/EXPIRED field (#26.8) has been created in the PHARMACY SYSTEM file (#59.7). The Inpatient Medications profiles will display the recently discontinued/expired orders that fall within the number of hours specified in this field. This parameter allows for a minimum value of one (1) hour and a maximum value of one hundred twenty (120) hours. The Systems Parameters Edit [PSJ SYS EDIT] option includes the ability for a user to edit this inpatient site parameter. If neither parameter is set the software will default to twenty-four (24) hours.

On the medication profile in the status column the codes and the action they represent are as follows: Order Status: The current status of the order. These statuses include:

- A Active
- N Non-Verified
- O On Call (IV orders only)
- I Incomplete
- HP Placed on hold by provider through CPRS
- H Placed on hold via backdoor Pharmacy
- E Expired
- DP Discontinued by provider through CPRS
- DE Discontinued due to edit via backdoor Pharmacy (Unit Dose orders only)
- D Discontinued via backdoor Pharmacy (IV & UD); discontinued due to edit via backdoor Pharmacy (IV)

The Status column will also display some additional discontinue type actions performed on the order. The codes and the action they represent are as follows:

- DF Discontinued due to edit by a provider through CPRS
- DD Auto discontinued due to death
- DA Auto discontinued due to patient movements

#### **Example: Profile**

-		Jun 12, 2006@	23:12:54		Page	:	l of	1	
PSJPATI.	ENT11, ONE	Ward: 2ASM							
PID:	000-55-3421	Room-Bed: 102	-1						
DOB:	12/02/23 (82)			Wt(k	g): 100	.00 (	06/24/0	3)	
Sex:	MALE		Adı	mitted:	12/11/	01			
	HE IS A PAIN.	La	st transi						
		Ца				01			
CrCL:	<not found=""></not>		BSI	A (m2):					
			V E						
		ACII			06/22	TT			
T	CEFAZOLIN 1 GM		C	00/12	00/22	п			
	in 5% DEXTROSE 50 ML	78Н							
2	CIMETIDINE TAB		C	06/12	07/12	A			
	Give: 300MG PO BID								
3	FUROSEMIDE TAB		С	06/01	06/15	HP			
	Give: 40MG PO QAM								
	N							_	
4	CAPTOPRIL TAB				06/28				
4			C	00/14	00/20	IN			
	Give: 25MG PO BID								
	P E N	DING RE						-	
5	HALOPERIDOL TAB		?	* * * * *	* * * * *	Ρ	06/14		
	Give: 5MG PO BID								
		- PENDT	NG					_	
6	HEPARIN/DEXTROSE INJ,		2	* * * * *	* * * * *	D			
0	Give: IV		•			1			
-			0	ىلە بىلە بىلە بىلە	* * * * *				
/	LACTULOSE SYRUP		2	~ ~ ~ ~ ~ ~	~ ~ ~ ~ ~ ~	P NF			
	Give: 10GM/15ML PO	BID PRN							
					24 110110	<b>a</b> \			
	RECENTL				24 HOUR	S) -			
8		C 06/14	06/16	D					
	Give: 1MG PO QAM								
9	GENTAMICIN 80 MG		С	06/12	06/12	D			
	in 5% DEXTROSE 100 ML	Q8H							
10	ISONIAZID TAB		С	04/03	04/17	DF			
	Give: 300MG PO OD			,					
11	POTASSIUM CHLORIDE 10		C	06/12	06/12	עם			
ТТ	IN ES DEVEDORE 1000 M		C	00/12	00/12	DA			
	in 5% DEXTROSE 1000 M	ь дан							
12	POTASSIUM CHLORIDE 40	MEQ	C	06/12	06/12	DD			
	in 5% DEXTROSE 250 ML	120 ml/hr							
13	PROPRANOLOL TAB		С	06/15	06/20	DP			
	Give: 40MG PO Q6H								
14			C	04/03	04/17	Е			
	Give: 100MG PO BID		0	-, -0		-			
	SIVE ICONG TO BID								
	Entor 22 for more cati	ond							
	Enter ?? for more acti		<b>G</b> = <b>1</b> =	<b>D</b> ]					
	ient Information		Select (						
PU Pat	ient Record Update	NO	New Orde	er Entr	У				

The nurse can enter a Patient Action at the "Select Action: Quit//" prompt in the Action Area of the screen or choose a specific order or orders.

When the nurse holds the PSJ RNURSE key, it will be possible to take any available actions on selected Unit Dose or IV orders and verify non-verified orders.

The following keys may be assigned if the user already holds the PSJ RNURSE key:

**PSJ RNFINISH** key will allow the nurse to finish Unit Dose orders.

SJI RNFINISH key will allow the nurse to finish IV orders.

### 4.3. Inpatient Order Entry [PSJ OE]

The *Inpatient Order Entry* [PSJ OE]option, if assigned, allows the nurse to create, edit, renew, hold, and discontinue Unit Dose and IV orders, as well as put existing IV orders on call for any patient, while remaining in the Unit Dose Medications module.

The *Inpatient Order Entry* [PSJ OE] option also allows for processing of clinic orders. New clinic orders cannot be created. Clinic orders are displayed separately from non-clinic orders.

When the user accesses the *Inpatient Order Entry* option from the Unit Dose Medications module for the first time within a session, a prompt is displayed to select the IV room in which to enter orders. When only one active IV room exists, the system will automatically select that IV room. The user is then given the label and report devices defined for the IV room chosen. If no devices have been defined, the user will be given the opportunity to choose them. If this option is exited and then re-entered within the same session, the current label and report devices are shown. The following example shows the option re-entered during the same session.

### **Example: Inpatient Order Entry**

```
Select Unit Dose Medications Option: IOE Inpatient Order Entry
You are signed on under the BIRMINGHAM ISC IV ROOM
Current IV LABEL device is: NT TELNET TERMINAL
Current IV REPORT device is: NT TELNET TERMINAL
Select PATIENT: PSJPATIENT1
```

At the "Select PATIENT:" prompt, the user can enter the patient's name or enter the first letter of the patient's last name and the last four digits of the patient's social security number (e.g., P0001).

Before the Patient Information screen displays, if the patient selected has no allergy assessment on file, the following prompt displays to the pharmacist/user:

"NO ALLERGY ASSESSMENT exists for this patient! Would you like to enter one now?"

- If the pharmacist/user enters 'YES,' he/she is prompted to enter the allergy information.
- If the pharmacist/user enters 'NO,' a pharmacist intervention is created, with a type of 'NO ALLERGY ASSESSMENT.' The pharmacist/user is then prompted for Provider and Recommendation information.

**Note:** If the selected patient is Sensitive, Discharged, both Sensitive and Discharged, or Deceased, there are variations in the Order Entry process and in the prompts that display to the pharmacist/user.

#### **Example: Pharmacist Answers 'Yes' and Enters Allergy Information**

Select PATIENT: PSJPATIENT1, ONE NO ALLERGY ASSESSMENT exists for this patient! Would you like to enter one now? No// YES (Yes) Does this patient have any known allergies or adverse reactions? : Yes This patient has no allergy/adverse reaction data. Enter Causative Agent: LATEX Checking existing PATIENT ALLERGIES (#120.8) file for matches... Now checking GMR ALLERGIES (#120.82) file for matches... Now checking the National Drug File - Generic Names (#50.6) Now checking the National Drug File - Trade Names (#50.67) Now checking the INGREDIENTS (#50.416) file for matches... ...OK? Yes// Y (Yes)

LATEX OK? Yes// (Yes)

#### Example: Pharmacist Answers 'No' and Intervention is Created

Select PATIENT: PSJPATIENT1, ONE NO ALLERGY ASSESSMENT exists for this patient! Would you like to enter one now? No// N (No) Now creating Pharmacy Intervention PROVIDER: Select one of the following: 1 UNABLE TO ASSESS 2 OTHER RECOMMENDATION: ^

See 'Pharmacy Intervention  ${\tt Menu'}$  if you want to delete this intervention or for more options.

Press Return to continue...

#### The Patient Information Screen is displayed:

#### **Example: Patient Information Screen**

 Patient Information
 Sep 12, 2000 10:36:38
 Page: 1 of 1

 PSJPATIENT1,ONE
 Ward: 1 EAST

 PID: 000-00-0001
 Room-Bed: B-12
 Ht(cm): _____ (____)

 DOB: 08/18/20 (80)
 Wt(kg): _____ (____)

 Sex: MALE
 Admitted: 05/03/00

 Dx: TESTING
 Last transferred: *******

 Allergies/Reactions: No Allergy Assessment
 Remote:

Adverse Reactions: Inpatient Narrative: INP NARR... Outpatient Narrative:

Enter ?? for more actions PU Patient Record Update NO New Order Entry DA Detailed Allergy/ADR List IN Intervention Menu VP View Profile Select Action: View Profile//

The nurse can now enter a Patient Action at the "Select Action: View Profile//" prompt in the Action Area of the screen.

# 4.4. Patient Actions

The Patient Actions are the actions available in the Action Area of the List Manager Screen. These actions pertain to the patient information and include editing, viewing, and new order entry.

# 4.4.1. Patient Record Update

The Patient Record Update action allows editing of the Inpatient Narrative and the Patient's Default Stop Date and Time for Unit Dose Order entry.

#### **Example: Patient Record Update**

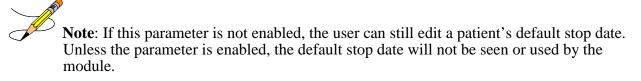
Patient Information	Sen 12 2	000 14:	:39:07	Page:	1 of	1
PSJPATIENT1, ONE		1 EAST		rage	1 01	±
PID: 000-00-0001				,	```	
	Room-Bea.	B-12	Ht(cm):			
DOB: 08/18/20 (80)				(	)	
Sex: MALE			Admitted:			
Dx: TESTING		Last	transferred:	******		
Allergies/Reactions: No	Allergy Assess	ment				
Remote:						
Adverse Reactions:						
Inpatient Narrative: INP	NARR					
Outpatient Narrative:						
Enter ?? for mo	re actions					
PU Patient Record Update		NO Nev	v Order Entry			
DA Detailed Allergy/ADR L	ist	IN Int	ervention Mer	nu		
VP View Profile						
Select Action: View Profile// PU						
INPATIENT NARRATIVE: INP NARR// Narrative for Patient PSJPATIENT1						
UD DEFAULT STOP DATE/TIME: SEP 21,2000@24:00//						
OD DEFINISET STOT DATE/TIME	·	21.00//				

The "INPATIENT NARRATIVE: INP NARR...//" prompt allows the nurse to enter information in a free text format, up to 250 characters.

The "UD DEFAULT STOP DATE/TIME:" prompt is the date and time entry to be used as the default value for the STOP DATE/TIME of the Unit Dose orders during order entry and renewal processes. This value is used only if the corresponding ward parameter is enabled. The order entry and renewal processes will sometimes change this date and time.

**Note**: If the Unit Dose order, being finished by the nurse, is received from CPRS and has a duration assigned, the UD DEFAULT STOP DATE/TIME is displayed as the Calc Stop Date/Time.

When the SAME STOP DATE ON ALL ORDERS parameter is set to Yes, the module will assign the same default stop date for each patient. This date is initially set when the first order is entered for the patient, and can change when an order for the patient is renewed. This date is shown as the default value for the stop date of each of the orders entered for the patient.



Examples of Valid Dates and Times:

- JAN 20 1957 or 20 JAN 57 or 1/20/57 or 012057
- T (for TODAY), T+1 (for TOMORROW), T+2, T+7, etc.
- T-1 (for YESTERDAY), T-3W (for 3 WEEKS AGO), etc.
- If the year is omitted, the computer uses CURRENT YEAR. Two-digit year assumes no more than 20 years in the future, or 80 years in the past.
- If only the time is entered, the current date is assumed.
- Follow the date with a time, such as JAN 20@10, T@10AM, 10:30, etc.
- The nurse may enter a time, such as NOON, MIDNIGHT, or NOW.
- The nurse may enter NOW+3' (for current date and time plus 3 minutes--the apostrophe following the number indicates minutes).
- <u>Time is REQUIRED in this response.</u>

# 4.4.2. New Order Entry

# Unit Dose

The New Order Entry action allows the nurse to enter new Unit Dose and IV orders for the patient depending upon the order option selected (*Order Entry*, *Non-Verified Pending Orders*, or *Inpatient Order Entry*). Only one user is able to enter new orders on a selected patient due to the patient lock within the VistA applications. This minimizes the chance of duplicate orders.

For Unit Dose order entry, a response must be entered at the "Select DRUG:" prompt. The nurse can select a particular drug or enter a pre-defined order set.

Depending on the entry in the "Order Entry Process:" prompt in the *Inpatient User Parameters Edit* option, the nurse will enter a regular or abbreviated order entry process. The abbreviated order entry process requires entry into fewer fields than regular order entry. Beside each of the prompts listed below, in parentheses, will be the word regular, for regular order entry and/or abbreviated, for abbreviated order entry.

# • "Select DRUG:" (Regular and Abbreviated)

Nurses select Unit Dose medications directly from the DRUG file. The Orderable Item for the selected drug will automatically be added to the order, and all Dispense Drugs entered for the order must be linked to that Orderable Item. If the Orderable Item is edited, data in the DOSAGE ORDERED field and the DISPENSE DRUG field will be deleted. If multiple Dispense Drugs are needed in an order, they may be entered by selecting the DISPENSE DRUG field from the edit list before accepting the new order. After each Dispense Drug is selected, it will be checked against the patient's current medications for duplicate therapy, drug-drug/drug-allergy interactions, dangerous meds for patient >64, Aminoglycoside ordered, and Glucophage lab results order checks. (See Section 4.9 Order Checks for more information.)



**Note**: No special order checks are performed for specific drugs (e.g., Clozapine). Orders for Clozapine or similar special meds entered through Inpatient Medications will not yield the same results that currently occur when the same order is entered through Outpatient Pharmacy (including eligibility checks and national rollup to the National Clozapine Coordinating Center (NCCC). Any patients requiring special monitoring should also have an order entered through Outpatient Pharmacy at this time.

The nurse can enter an order set at this prompt. An order set is a group of pre-written orders. The maximum number of orders is unlimited. Order sets are created and edited using the *Order Set Enter/Edit* option found under the *Supervisor's Menu*.

Order sets are used to expedite order entry for drugs that are dispensed to all patients in certain medical practices or for certain procedures. Order sets are designed to be used when a recognized pattern for the administration of drugs can be identified. For example:

- A pre-operative series of drugs administered to all patients undergoing a certain surgical procedure.
- A certain series of drugs to be dispensed to all patients prior to undergoing a particular radiographic procedure.
- A certain group of drugs, prescribed by a provider for all patients, that is used for treatment on a certain medical ailment or emergency.

Order sets allow rapid entering of this repetitive information, expediting the whole order entry process. Experienced users might want to set up most of their common orders as order sets.

Order set entry begins like other types of order entry. At the "Select DRUG:" prompt, **S.NAME** should be entered. The **NAME** represents the name of a predefined order set. The characters **S.** tell the software that this will not be a single new order entry for a single drug, but a set of orders for multiple drugs. The **S.** is a required prefix to the name of the order set. When the user types the characters **S.**?, a list of the names of the order sets that are currently available will be displayed. If **S.** (**<Spacebar**> and **<Enter>**) is typed, the previous order set is entered.

After the entry of the order set, the software will prompt for the Provider's name and Nature of Order. After entry of this information, the first order of the set will automatically be entered. The options available are different depending on the type of order entry process that is enabled–regular, abbreviated, or ward. If regular or abbreviated order entry is enabled, the user will be shown one order at a time, all fields for each order of the order set and then the "Select Item(s): Next Screen //" prompt. The user can then choose to take an action on the order. Once an action is taken or bypassed, the next order of the order set will be entered automatically. After entry of all the orders in the order set, the software will prompt for more orders for the patient. At this point the user can proceed exactly as in new order entry, and respond accordingly.

When a drug is chosen, if an active drug text entry for the Dispense Drug and/or Orderable Item linked to this drug exists, then the prompt, "Restriction/Guideline(s) exist. Display?:" will be

displayed along with the corresponding defaults. The drug text indicator will be **<DIN>** and will be displayed on the right hand corner on the same line as the Orderable Item. This indicator will be highlighted.

If the Dispense Drug or Orderable Item has a non-formulary status, this status will be displayed on the screen as "*N/F*" beside the Dispense Drug or Orderable Item.

# **Overrides/Interventions (OCI):**

When the OCI displays on the Order Detail screen, it indicates there are associated CPRS Provider Overrides and/or Pharmacist Interventions for this order. The Overrides/Interventions **<OCI>** will display on the same line as the Orderable Item field, to the left of the drug text indicator **<DIN>** (if it exists).

*(1)Orderable Item: Instructions:			<oci><din></din></oci>
*(2)Dosage Ordered:	250MG		
Duration:		(3)Start:	07/11/11 15:33
*(4) Med Route:	ORAL	REQUESTED START:	07/11/11 16:00
		(5) Stop:	07/25/11 15:33
(6) Schedule Type:	CONTINUOUS		
*(8) Schedule:	Q36H		
(9) Admin Times:			
*(10) Provider:	PSJPROVIDER,ONE[es]		
(11) Special Instr	uctions:		
· · · -			
(12) Dispense Drug		U/D	Inactive Date
METRONIDAZOLE	250MG TAB	1	
+ Enter ??	for more actions		
+ Enter ??	for more actions		
ED Edit	AC	C ACCEPT	
	t Screen// AC ACCEPT		
Derees reem(b). Her			

If the OCI displays on the Order Detail screen, the user can type "OCI" to display the CPRS Provider Overrides and/or Pharmacist Interventions associated with the order, as well as any historical overrides and interventions, if applicable.

# • "DOSAGE ORDERED:" (Regular and Abbreviated)

To allow pharmacy greater control over the order display shown for Unit Dose orders on profiles, labels, MARs, etc., the DOSAGE ORDERED field is not required if only one Dispense Drug exists in the order. If more than one Dispense Drug exists for the order, then this field is required.

When a Dispense Drug is selected, the selection list/default will be displayed based on the Possible Dosages and Local Possible Dosages.

## Example: Dispense Drug with Possible Dosages

```
Select DRUG: BACLOFEN
Lookup: GENERIC NAME
BACLOFEN 10 MG TAB MS200
...OK? Yes// (Yes)
```

```
Now Processing Enhanced Order Checks! Please wait...

Press Return to continue.....

Available Dosage(s)

1. 5MG

2. 10MG

3. 15MG

4. 20MG

5. 30MG

6. 40MG

Select from list of Available Dosages or Enter Free Text Dose:
```

All Local Possible Dosages will be displayed within the selection list/default.

#### Example: Dispense Drug with Local Possible Dosages

```
Select DRUG: GENTAMICIN SULFATE 0.1% CREAM DE101 DERM CLINIC ONLY
...OK? Yes// (Yes)
Now Processing Enhanced Order Checks! Please wait...
Press Return to continue.....
Available Dosage(s)
1.
2. SMALL AMOUNT
3. THIN FILM
4. MODERATE AMOUNT
5. LIBERAL AMOUNT
```

Select from list of Available Dosages or Enter Free Text Dose:

Note: If an order contains multiple Dispense Drugs, Dosage Ordered should contain the total dosage of the medication to be administered.

The user has the flexibility of how to display the order view on the screen. When the user has chosen the drug and when no Dosage Ordered is defined for an order, the order will be displayed as:

#### Example: Order View Information when Dosage Ordered is not Defined

```
DISPENSE DRUG NAME
Give: UNITS PER DOSE MEDICATION ROUTE SCHEDULE
```

(This page included for two-sided copying.)

When the user has chosen the drug and Dosage Ordered is defined for the order, it will be displayed as:

#### Example: Order View Information when Dosage Ordered is Defined

ORDERABLE ITEM NAME DOSE FORM Give: DOSAGE ORDERED MEDICATION ROUTE SCHEDULE

The DOSAGE ORDERED and the UNITS PER DOSE fields are modified to perform the following functionality:

- Entering a new backdoor order:
  - 1. If the Dosage Ordered entered is selected from the Possible Dosages or the Local Possible Dosages, the user will not be prompted for the Units Per Dose. Either the BCMA Units Per Dose or the Dispense Units Per Dose, defined under the Dispense Drug, will be used as the default for the Units Per Dose.
  - 2. If a free text dose is entered for the Dosage Order, the user will be prompted for the Units Per Dose. A warning message will display when the entered Units Per Dose does not seem to be compatible with the Dosage Ordered. The user will continue with the next prompt
- Finishing pending orders:
  - 1. If the Dosage Ordered entered is selected from the Possible Dosages or the Local Possible Dosages, the user will not be prompted for the Units Per Dose. Either the BCMA Units Per Dose or the Dispense Units Per Dose, defined under the Dispense Drug, will be used as the default for the Units Per Dose.
  - 2. If a free text dose was entered for the pending order, the UNITS PER DOSE field will default to 1. A warning message will display when the Units Per Dose does not seem to be compatible with the Dosage Ordered when the user is finishing/verifying the order.
- Editing order:
  - 1. Any time the DOSAGE ORDERED or the UNITS PER DOSE field is edited, a check will be performed and a warning message will display when the Units Per Dose does not seem to be compatible with the Dosage Ordered. Neither field will be automatically updated.

# Note: There will be no Dosage Ordered check against the Units Per Dose if a Local Possible Dosage is selected.

# • "UNITS PER DOSE:" (Regular)

This is the number of units (tablets, capsules, etc.) of the selected Dispense Drug to be given when the order is administered.

When a selection is made from the dosage list provided at the "DOSAGE ORDERED:" prompt, then this "UNITS PER DOSE:" prompt will not be displayed unless the selection list/default contains Local Possible Dosages. If a numeric dosage is entered at the "DOSAGE ORDERED:" prompt, but not from the selection list, then the default for "UNITS PER DOSE:" will be calculated as follows: DOSAGE ORDERED/STRENGTH = UNITS PER DOSE and will not be displayed.

If free text or no value is entered at the "DOSAGE ORDERED:" prompt, the "UNITS PER DOSE:" prompt will be displayed. When the user presses **<Enter>** past the "UNITS PER DOSE:" prompt, without entering a value, a "1" will be stored. A warning message will be generated when free text is entered at the "DOSAGE ORDERED:" prompt and no value or an incorrect value is entered at the "UNITS PER DOSE:" prompt.

# • "MED ROUTE:" (Regular and Abbreviated)

Inpatient Medications uses the medication route provided by CPRS as the default when finishing an IV order, and transmits any updates to an order's medication route to CPRS.

Inpatient Medications determines the default medication route for a new order entered through Inpatient Medications, and sends the full Medication Route name for display on the BCMA VDL.

This is the administration route to be used for the order. If a Medication Route is identified for the selected Orderable Item, it will be used as the default for the order. Inpatient Medications applies the Medication Route provided by CPRS as the default when finishing an IV order.

- If no medication route is specified, Inpatient Medications will use the Medication Route provided by CPRS as the default when finishing an IV order.
- If updates are made to the medication route, Inpatient Medications will transmit any updates to an order's Medication Route to CPRS.
- Inpatient Medications determines the default Medication Route for a new order.
- Inpatient Medications sends the full Medication Route name for display on the BCMA VDL.

# • Sequence of Schedule Type and Schedule Prompts:

Prior to PSJ*5*113, the order of the prompts in Inpatient Medications order entry was Schedule Type followed by Schedule. The sequence of the prompts was changed so that the Schedule prompt falls before the Schedule Type prompt.

• Schedule Validation Requirement One

When a schedule is selected at the Schedule Field, the system shall default the Schedule Type for the schedule entered from the Administration Schedule File into the order.

• Schedule Validation Requirement Two

If the user changes the schedule, a warning message will be generated stating that the administration times and the schedule type for the order will be changed to reflect the defaults for the new schedule selected. The warning message: "This change in schedule also changes the ADMIN TIMES and SCHEDULE TYPE of this order" shall appear.

• Schedule Validation Check Three

If the schedule type is changed from Continuous to PRN during an edit, the system shall automatically remove any administration times that were associated with the schedule so that the order will not include administration times.

# • "SCHEDULE:" (Regular and Abbreviated)

This defines the frequency the order is to be administered. Schedules must be selected from the ADMINISTRATION SCHEDULE file, with the following exceptions:

- Schedule containing PRN: (Ex. TID PC PRN). If the schedule contains PRN, the base schedule must be in the ADMINISTRATION SCHEDULE file.
- Day of week schedules (Ex. MO-FR or MO-FR@0900)
- Admin time only schedules (Ex. 09-13)

While entering a new order, if a Schedule is defined for the selected Orderable Item, that Schedule is displayed as the default for the order.

# • "SCHEDULE TYPE:" (Regular)

This defines the type of schedule to be used when administering the order. If the Schedule Type entered is one-time, the ward parameter, DAYS UNTIL STOP FOR ONE-TIME, is accessed to determine the stop date. When the ward parameter is not available, the system parameter, DAYS UNTIL STOP FOR ONE-TIME, will be used to determine the stop date. When neither parameter has been set, one-time orders will use the ward parameter, DAYS UNTIL STOP DATE/TIME, to determine the stop date instead of the start and stop date being equal.

When a new order is entered or an order entered through CPRS is finished by pharmacy, the default Schedule Type is determined as described below:

- If no Schedule Type has been found and a Schedule Type is defined for the selected Orderable Item, that Schedule Type is used for the order.
- If no Schedule Type has been found and the schedule contains PRN, the Schedule Type is PRN.
- If no Schedule Type has been found and the schedule is "ON CALL", "ON-CALL" or "ONCALL", the Schedule Type is ON CALL.
- Schedules meant to cause orders to display as ON CALL in BCMA must be defined in the ADMINISTRATION SCHEDULE (#51.1) file with a schedule type equal to "ON CALL."
- For all others, the Schedule Type is CONTINUOUS.



**Note:** During backdoor order entry, the Schedule Type entered is used unless the schedule is considered a ONE-TIME schedule. In that case, the Schedule Type is changed to ONE TIME.

# • ADMINISTRATION TIME:" (Regular)

This defines the time(s) of day the order is to be given. Administration times must be entered in a two or four digit format. If you need to enter multiple administration times, they must be separated by a dash (e.g., 09-13 or 0900-1300). If the schedule for the order contains "PRN", all Administration Times for the order will be ignored. In new order entry, the default Administration Times are determined as described below:

- If Administration Times are defined for the selected Orderable Item, they will be shown as the default for the order.
- If Administration Times are defined in the INPATIENT WARD PARAMETERS file for the patient's ward and the order's schedule, they will be shown as the default for the order.
- If Administration Times are defined for the Schedule, they will be shown as the default for the order.

# • Order Validation Checks:

The following order validation checks will apply to Unit Dose orders and to intermittent IV orders.



 $\stackrel{>}{\rightarrow}$  Note: IV orders do not have Schedule Type.

# • Order Validation Check One

For intermittent IV orders, references to an order's Schedule Type will refer to either the TYPE OF SCHEDULE from the Administration Schedule file (#51.1), or PRN for schedule names in PRN format, or CONTINUOUS for schedule names in Day of Week format.

# • Order Validation Check Two

The system shall use the schedule type of the schedule from the Administration Schedule file independent of the schedule name when processing an order to determine if administration times are required for a particular order.

# • Order Validation Check Three

If an order has the Schedule Type of Continuous, the Schedule entered is NOT in Day of Week(Ex. MO-FR) or PRN (Ex. TID PC PRN) format, and the frequency associated with the schedule is one day (1440 minutes) or less, the system will not allow the number

of administration times associated with the order to be greater than the number of administration times calculated for that frequency. The system will allow for the number of administration times to be LESS than the calculated administration times for that frequency but not less than one administration time. (For example, an order with a schedule of BID is associated with a frequency of 720 minutes. The frequency is divided into 1440 minutes (24 hours) and the resulting calculated administration time is two. For this order, the number of administration times allowed may be no greater than two, but no less than one. Similarly, a schedule frequency of 360 minutes must have at least one administration time but cannot exceed four administration times.)

If an order has the Schedule Type of Continuous, the Schedule entered is NOT in Day of Week (Ex. MO-FR) or PRN (Ex. TID PC PRN) format, and the frequency associated with the schedule is **greater than one day** (1440 minutes) and evenly divisible by 1440, only one administration time is permitted. (For example, an order with a schedule frequency of 2880 minutes must have ONLY one administration time. If the frequency is greater than 1440 minutes and not evenly divisible by 1440, no administration times will be permitted.)

The system shall present warning/error messages to the user if the number of administration times is less than or greater than the maximum admin times calculated for the schedule or if no administration times are entered. If the number of administration times entered is less than the maximum admin times calculated for the schedule, the warning message: "The number of administration times entered is fewer than indicated by the schedule." shall appear. In this case, the user will be allowed to continue after the warning. If the number of administration times entered is greater than the maximum admin times calculated for the schedule, the error message: "The number of administration times entered is greater than the maximum admin times calculated for the schedule, the error message: "The number of administration times entered is greater than the maximum admin times calculated for the schedule, the error message: "The number of administration times entered is greater than indicated by the schedule." shall appear. In this case, the user will not be allowed to continue after the warning. If no administration times are entered, the error message: "This order requires at least one administration time." shall appear. The user will not be allowed to accept the order until at least one administration time is entered.

# Order Validation Check Four

If an order has a Schedule Type of Continuous and is an Odd Schedule {a schedule whose frequency is not evenly divisible by or into 1440 minutes (1 day)}, the system shall prevent the entry of administration times. For example, Q5H, Q17H – these are not evenly divisible by 1440. In these cases, the system shall prevent access to the administration times field. No warning message is presented.

## • Order Validation Check Five

If an order has a Schedule Type of Continuous with a non-odd frequency of greater than one day, (1440 minutes) the system shall prevent more than one administration time, for example, schedules of Q72H, Q3Day, and Q5Day.

If the number of administration times entered exceeds one, the error message: "This order requires one admin time" shall appear. If no administration times are entered, the error

message: "This order requires at least one administration time." shall appear. The user will not be allowed to accept the order until at least one admin time is entered.

# • Order Validation Check Six

If an order has a Schedule Type of One Time, or if an order is entered with a schedule that is defined in the schedule file as One Time, the system shall prevent the user from entering more than one administration time.

If more than one administration time is entered, the error message: "This is a One Time Order - only one administration time is permitted." shall appear. No administration times are required.

# • Order Validation Check Seven

For an order with a Schedule Type of Continuous where no doses/administration times are scheduled between the order's Start Date/Time and the Stop Date/Time, the system shall present a warning message to the user and not allow the order to be accepted or verified until the Start/Stop Date Times, schedule, and/or administration times are adjusted so that at least one dose is scheduled to be given.

If the stop time will result in no administration time between the start time and stop time, the error message: "There must be an admin time that falls between the Start Date/Time and Stop Date/Time." shall appear.

# • "SPECIAL INSTRUCTIONS:" (Regular and Abbreviated)

These are the Special Instructions (using abbreviations whenever possible) needed for the administration of this order. This field allows unlimited characters For new order entry, when Special Instructions are added, the nurse is prompted whether to flag this field for display in a BCMA message box. When finishing orders placed through CPRS, where the Provider Comments are not too long to be placed in this field, the nurse is given the option to copy the comments into this field. Should the nurse choose to copy and flag these comments for display in a BCMA message box on the Virtual Due List (VDL), an exclamation mark "!" will appear in the order next to this field.

The following menu choices regarding copying of provider comments are available:

- Y Yes (copy) This will copy Provider Comments into the Special Instructions field.
- N No (don't copy) This will bypass copying Provider Comments
- Copy and flag for display in a BCMA Message Box This will copy Provider Comments into the Special Instructions field and flag for display in a BCMA Message Box
- E Copy and Edit This will copy Provider Comments into the Special Instructions field and open in a word processing window for editing.

**Example: Special Instructions** 

PROVIDER COMMENTS: This text is Provider Comments. Select one of the following: Y Yes (copy) No (don't copy) N Copy and flag for display in a BCMA Message Box 1 Copy and Edit E Copy the Provider Comments into Special Instructions (Yes/No/!/E): e Copy and Edit SPECIAL INSTRUCTIONS: This text is Provider Comments. EDIT? NO// y YES ==[ WRAP ]==[ INSERT ]======< SPECIAL INSTRUCTIONS >======[ <PF1>H=Help ]==== For Low Magnesium***Magnesium <2.4 give 11gm; Mag <2.2 give 2 gm: mag < 2 give 3 gm; Mag < 1.8 give 2 x 2gm** Then Recheck Magnesium Would you like to flag the Special Instructions field for display in a BCMA Message box? Select one of the following: Y Yes Ν No Flag the Special Instructions (Yes/No):



**Note:** For "DONE" Orders (CPRS Med Order) <u>only</u>, the Provider Comments are automatically placed in the SPECIAL INSTRUCTIONS field. If the Provider Comments are greater than 180 characters, Special Instructions will display "REFERENCE PROVIDER COMMENTS IN CPRS FOR INSTRUCTIONS."

**Note:** The up arrow character "^" is not allowed in Special Instructions. If detected, the following prompts appear:

Example: Prompts when "^" is detected in Special Instructions

# • "START DATE/TIME:" (Regular and Abbreviated)

This is the date and time the order is to begin. For Inpatient Medications orders, the Start Date/Time is initially assigned to the CLOSEST ADMINISTRATION TIME, NEXT ADMINISTRATION TIME or NOW (which is the login date/time of the order), depending on the value of the DEFAULT START DATE CALCULATION field in the INPATIENT WARD PARAMETERS file. Start Date/Time may not be entered prior to 7 days from the order's Login Date.

# • "EXPECTED FIRST DOSE:" (Regular and Abbreviated)

Inpatient Medications no longer displays an expected first dose for orders containing a schedule with a schedule type of One-time. The system also no longer displays an expected first dose for orders containing a schedule with a schedule type of On-call. The Inpatient Medications application performs the following actions.

- Modifies order entry to allow entry of a Day-of-Week schedule in the following format: days@schedule name. For example, MO-WE-FR@BID or TU@Q6H.
- Translates the schedule into the appropriate administration times. For example, MO-WE-FR@BID is translated to MO-WE-FR@10-22.
- Modifies the expected first dose calculation to accept the new format of schedules. For example, MO-WE-FR@BID or MO@Q6H.
- Accepts the new formatted schedules from CPRS. For example, MO-WE-FR@BID or TU@Q6H.

Translates a schedule received in the new format from CPRS into the appropriate schedule and administration times.

# • "STOP DATE/TIME:" (Regular)

This is the date and time the order will automatically expire. The system calculates the default Stop Date/Time for order administration based on the STOP TIME FOR ORDER site parameter. The default date shown is the least of (1) the <IV TYPE> GOOD FOR HOW MANY DAYS site parameter (where <IV TYPE> is LVPs, PBs, etc.), (2) the NUMBER OF DAYS FOR IV ORDER field (found in the IV ADDITIVES file) for all additives in this order, (3) the DAY (nD) or DOSE (nL) LIMIT field (found in the PHARMACY ORDERABLE ITEM file) for the orderable item associated with this order or (4) the duration received from CPRS (if applicable). The Site Manager or Application Coordinator can change any fields. This package initially calculates a default Stop Date/Time, depending on the INPATIENT WARD PARAMETERS file except for one-time orders and Inpatient orders for Outpatients.

For a one-time order, the ward parameter, DAYS UNTIL STOP FOR ONE-TIME, is accessed. When this parameter is not available, the system parameter, DAYS UNTIL STOP FOR ONE-TIME, will be used to determine the stop date. When neither parameter has been set, the ward parameter, DAYS UNTIL STOP DATE/TIME, will be used instead of the start and stop date being equal.

# • "**PROVIDER:**" (Regular and Abbreviated)

This identifies the provider who authorized the order. Only users identified as active Providers, who are authorized to write medication orders, may be selected.

• "SELF MED:" (Regular and Abbreviated)

Identifies the order as one whose medication is to be given for administration by the patient. This prompt is only shown if the 'SELF MED' IN ORDER ENTRY field of the INPATIENT WARD PARAMETERS file is set to On.

# • "NATURE OF ORDER:" (Regular and Abbreviated)

This is the method the provider used to communicate the order to the user who entered or took action on the order. Nature of Order is defined in CPRS. Written will be the default for new orders entered. When a new order is created due to an edit, the default will be Service Correction. The following table shows some Nature of Order examples.

Nature of Order	Description	Prompted for Signature in CPRS	Chart Copy Printed?
Written	The source of the order is a written doctor's order	No	No
Verbal	A doctor verbally requested the order	Yes	Yes
Telephoned	A doctor telephoned the service to request the order	Yes	Yes
Service Correction	The service is discontinuing or adding new orders to carry out the intent of an order already received	No	No

Nature of Order	Description	Prompted for Signature in CPRS	Chart Copy Printed?
Duplicate	This applies to orders that are discontinued because they are a duplicate of another order	No	Yes
Policy	These are orders that are created as a matter of hospital policy	No	Yes

The Nature of Order abbreviation will display on the order next to the Provider's Name. The abbreviations will be in lowercase and enclosed in brackets. Written will display as [w], telephoned as [p], verbal as [v], policy as [i], electronically entered as [e], and service correction as [s]. If the order is electronically signed through the CPRS package <u>AND</u> the CPRS patch OR*3*141 is installed on the user's system, then [es] will appear next to the Provider's Name instead of the Nature of Order abbreviation.

#### **Example: New Order Entry**

```
 tient Information
 Apr 26, 2012@12:34:57
 Page:
 1 of
 1

 JPATIENT1,ONE
 Ward: GENERAL
 A

 PID: 000-00-0202
 Room-Bed: GENMED-2
 Ht(cm):
 (_____)

 DOB: 05/16/70 (41)
 Wt(kg):
 (_____)

Patient Information
PSJPATIENT1,ONE
 Wt(kg).____
Admitted: 10/12/10
 Sex: FEMALE
 Dx: LUNG CANCER
 Last transferred: *******
Allergies - Verified: LATEX
 Non-Verified:
 Adverse Reactions:
 Inpatient Narrative:
Outpatient Narrative:
 Enter ?? for more actions
DA Detailed Allergy/ADR List
 IN Intervention Menu
VP View Profile
Select Action: View Profile// View Profile
SHORT, LONG, or NO Profile? SHORT// NO PROFILE
Page: 1 of
 2
 A
 Wt(kg).
Admitted: 10/12/10
 Sex: FEMALE
 Dx: LUNG CANCER
 Last transferred: *******
 CrCL: <Not Found>
 BSA (m2):
Select from list of Available Dosages or Enter Free Text Dose: 2 SLIDING SCALE
You entered SLIDING SCALE is this correct? Yes// YES
MED ROUTE: SUBCUTANEOUS// SQ
 1SUBCUTANEOUSSQ2SUBCUTANEOUSSC
 SUBCUTANEOUS ABDOMEN
 3
 SUBCUT ABD
CHOOSE 1-3: 1 SUBCUTANEOUS
 SO
SCHEDULE: TID
 1 TID
2 TID
 09-13-17
 01-02-03-04
CHOOSE 1-2: 1 09-13-17
```

#### **Example: New Order Entry (continued)**

SCHEDULE TYPE: CONTINUOUS// CONTINUOUS ADMIN TIMES: 09-13-17// SPECIAL INSTRUCTIONS: No existing text Edit? NO// YES ==[ WRAP ]==[ INSERT ]=====< SPECIAL INSTRUCTIONS >======[ <PF1>H=Help ]==== BELOW. VERY INSULIN SENSITIVE: FOR BG= 159-199 [GIVE 1 UNIT] FOR BG= 200-249 [GIVE 2 UNITS] FOR BG= 250-299 [GIVE 3 UNITS] FOR BG= 300-349 [GIVE 4 UNITS] FOR BG= >349 [GIVE 5 UNITS] AND CONTACT HO NORMAL INSULIN SENSITIVE: FOR BG= 159-199 [GIVE 1 UNIT] FOR BG= 200-249 [GIVE 3 UNITS] FOR BG= 250-299 [GIVE 4 UNITS] FOR BG= 300-349 [GIVE 7 UNITS] FOR BG= >349 [GIVE 8 UNITS] AND CONTACT HO VERY INSULIN RESISTANT: FOR BG= 159-199 [GIVE 2 UNITS] FOR BG= 200-249 [GIVE 4 UNITS] Apr 26, 2012@12:50:48 Would you like to flag the Special Instructions field for display in a BCMA Message box? Select one of the following: Yes Y Ν No Flag the Special Instructions (Yes/No): YES Yes 
 START DATE/TIME: APR 26,2012@12:51//
 APR 26,2012@12:51

 STOP DATE/TIME: MAY 10,2012@12:51//
 MAY 10,2012@12:51
 Expected First Dose: APR 26,2012@13:00 PROVIDER: McCOY, BONES// NON-VERIFIED UNIT DOSE Apr 26, 2012@12:50:48 PSJPATIENT1,ONE Ward: GENERAL Page: 1 of 3 PSJPATIENT1, ONE Ward: GENERAL А Ht(cm): PID: 000-00-0202 Room-Bed: GENMED-2 DOB: 05/16/70 (41) Wt(kg): _ (1)Orderable Item: INSULIN, ASPART, HUMAN 100UNT/ML INJ Instructions: (2)Dosage Ordered: SLIDING SCALE Duration: (3)Start: 04/26/12 12:51 Med Route: SUBCUTANEOUS (4) (5) Stop: 05/10/12 12:51 (6) Schedule Type: CONTINUOUS (8) Schedule: TID
(9) Admin Times: 09-Admin Times: 09-13-17 (10) Provider: McCOY, BONES

#### **Example: New Order Entry (continued)**

(11) Special Instructions!: (see below) CHECK INSULIN SENSITIVITY DESIGNATED BY PROVIDER AND ADMINISTER SCALE AS BELOW. VERY INSULIN SENSITIVE: FOR BG= 159-199 [GIVE 1 UNIT] Enter ?? for more actions ED Edit AC ACCEPT Select Item(s): Next Screen// AC ACCEPT NATURE OF ORDER: WRITTEN// W ...transcribing this non-verified order.... Apr 26, 2012@12:50:54 NON-VERIFIED UNIT DOSE Page: 1 of 4 Ward: GENERAL PSJPATIENT1,ONE А PID: 000-00-0202 Ht(cm): _ Room-Bed: GENMED-2 DOB: 05/16/70 (41) Wt(kg): *(1)Orderable Item: INSULIN, ASPART, HUMAN 100UNT/ML INJ Instructions: *(2)Dosage Ordered: SLIDING SCALE Duration: (3)Start: 04/26/12 12:51 *(4) Med Route: SUBCUTANEOUS (5) Stop: 05/10/12 12:51 (6) Schedule Type: CONTINUOUS *(8) Schedule: TID Admin Times: 09-13-17 (9) *(10) Provider: McCOY, BONES [w] (11) Special Instructions: (see below) CHECK INSULIN SENSITIVITY DESIGNATED BY PROVIDER AND ADMINISTER SCALE AS BELOW. VERY INSULIN SENSITIVE: Enter ?? for more actions DC Discontinue ED Edit AL Activity Logs HD (Hold) RN (Renew) VF Verify FL Flag Select Item(s): Next Screen// VF Verify ...a few moments, please..... Pre-Exchange DOSES: ORDER VERIFIED. Enter RETURN to continue or '^' to exit:

(This page included for two-sided copying.)

For IV order entry, the nurse must bypass the "Select DRUG:" prompt (by pressing **<Enter>**) and then choosing the IV Type at the "Select IV TYPE:" prompt. The following are the prompts that the nurse can expect to encounter while entering a new IV order for the patient.

This option is only available to those nurses who have Inpatient Order Entry access.

# • "Select IV TYPE:"

IV types are admixture, piggyback, hyperal, syringe, and chemotherapy. An admixture is a Large Volume Parenteral (LVP) solution intended for continuous parenteral infusion. A piggyback is a small volume parenteral solution used for intermittent infusion. Hyperalimentation (hyperal) is long-term feeding of a protein-carbohydrate solution. A syringe IV type order uses a syringe rather than a bottle or a bag. Chemotherapy is the treatment and prevention of cancer with chemical agents.

When an order is received from CPRS, Inpatient Medications will accept and send updates to IV Types from CPRS. When an IV type of Continuous is received, Inpatient Medications defaults to an IV type of Admixture. However, when an IV type of Intermittent is received, Inpatient Medications defaults to an IV type of piggyback.

# • "Select ADDITIVE:"

There can be any number of additives for an order, including zero. An additive or additive synonym can be entered. If the Information Resources Management Service (IRMS) Chief/Site Manager or Application Coordinator has defined it in the IV ADDITIVES file, the nurse may enter a quick code for an additive. The quick code allows the user to pre-define certain fields, thus speeding up the order entry process. The <u>entire</u> quick code name must be entered to receive all pre-defined fields in the order.

**Note:** Drug inquiry is allowed during order entry by entering two question marks (??) at the STRENGTH prompt for information on an additive or solution.

When an additive is chosen, if an active drug text entry for the Dispense Drug and/or Orderable Item linked to this additive exists, then the prompt, "Restriction/Guideline(s) exist. Display?:" will be displayed along with the corresponding defaults. The drug text indicator will be **<DIN>** and will be displayed on the right side of the IV Type on the same line. This indicator will be highlighted.

If the Dispense Drug tied to the Additive or the Orderable Item has a non-formulary status, this status will be displayed on the screen as "N/F" beside the Additive or Orderable Item.

# IV

## • "Select SOLUTION:"

There can be any number of solutions in an order, depending on the type. It is even possible to require zero solutions when an additive is pre-mixed with a solution. If no solutions are chosen, the system will display a warning message, in case it is an oversight, and gives the opportunity to add one. The nurse may enter an IV solution or IV solution synonym.

When a solution is chosen, if an active drug text entry for the Dispense Drug and/or Orderable Item linked to this solution exists, then the prompt, "Restriction/Guideline(s) exist. Display?:" will be displayed along with the corresponding defaults. The drug text indicator will be  $\langle DIN \rangle$  and will be displayed on the right side of the IV Type on the same line. This indicator will be highlighted.

If the Dispense Drug tied to the Solution or the Orderable Item has a non-formulary status, this status will be displayed on the screen as "*N/F*" beside the Solution or Orderable Item.

# • "INFUSION RATE:"

The infusion rate is the rate at which the IV is to be administered. This value, in conjunction with the total volume of the hyperal or the admixture type, is used to determine the time covered by one bag; hence, the system can predict the bags needed during a specified time of coverage. This field is free text for piggybacks. For admixtures, a number that will represent the infusion rate must be entered. The nurse can also specify the # of bags per day that will be needed.

**Example:** 125 = 125 ml/hr (IV system will calculate bags needed per day), 125@2 = 125 ml/hr with 2 labels per day, Titrate@1 = Titrate with 1 label per day. The format of this field is either a number only or <FREE TEXT > @ <NUMBER OF LABELS PER DAY > (e.g., Titrate @ 1).

When an order is received from CPRS, Inpatient Medications accepts infusion rates in both ml/hr and as "infuse over time." In the Order View screen, for orders with an IV Type considered Intermittent, the infusion rate will display as "infuse over" followed by the time. For example, infuse over 30 minutes.



**Note:** If an administration time(s) is defined, the number of labels will reflect the administration time(s) for the IVPB type orders. **Example:** one administration time of 12:00 is specified. The infusion rate is entered as 125@3. Only 1 label will print.

# • "MED ROUTE:" (Regular and Abbreviated)

Inpatient Medications uses the medication route provided by CPRS as the default when finishing an IV order, and transmits any updates to an order's medication route to CPRS.

Inpatient Medications determines the default medication route for a new order entered through Inpatient Medications, and sends the full Medication Route name for display on the BCMA VDL.

This is the administration route to be used for the order. If a Medication Route is identified for the selected Orderable Item, it will be used as the default for the order. Inpatient Medications applies the Medication Route provided by CPRS as the default when finishing an IV order.

- If no medication route is specified, Inpatient Medications will use the Medication Route provided by CPRS as the default when finishing an IV order.
- If updates are made to the medication route, Inpatient Medications will transmit any updates to an order's Medication Route to CPRS.
- Inpatient Medications determines the default Medication Route for a new order.
- Inpatient Medications sends the full Medication Route name for display on the BCMA VDL.

# • "SCHEDULE:"

This prompt occurs on piggyback and intermittent syringe orders. Schedules must be selected from the ADMINISTRATION SCHEDULE file, with the following exceptions:

- Schedule containing PRN: (Ex. TID PC PRN). If the schedule contains PRN, the base schedule must be in the ADMINISTRATION SCHEDULE file.
- Day of week schedules (Ex. MO-FR or MO-FR@0900)
- Admin time only schedules (Ex. 09-13)

# • "ADMINISTRATION TIME:"

This is free text. The pharmacist might want to enter the times of dose administration using military time such as 03-09-15-21. Administration times must be entered in a two or four digit format. If multiple administration times are needed, they must be separated by a dash (e.g., 09-13 or 0900-1300). This field must be left blank for odd schedules, (e.g., Q16H).

# • "OTHER PRINT INFO:"

The system allows a word processing entry of unlimited free text. For new order entry, when Other Print Info is added, the nurse is prompted whether to flag this field for display in a BCMA message box. When finishing orders placed through CPRS, where the Provider Comments are not too long to be placed in this field, the nurse is given the option to copy the comments into this field. Should the nurse choose to copy and flag these comments for display in a BCMA message *box on the VDL, an exclamation mark "!" will appear in the order next to this field.* 

The following menu choices regarding copying of provider comments are available:

• Y Yes (copy) – This will copy Provider Comments into the Other Print Info field.

- N No (don't copy) This will bypass copying Provider Comments.
- ! Copy and flag for display in a BCMA Message Box This will copy Provider Comments into the Other Print Info field and flag for display in a BCMA Message Box.
- E Copy and Edit This will copy Provider Comments into the Other Print Info field and open in a word processing window for editing.

The system enables the nurse to review the provider comments received from CPRS during the finishing of an IV order. A maximum of 60 characters of text is printed on the IV label from Other Print Info. When Other Print Info exceeds 60 characters, the message: "Instructions too long. See Order View or BCMA for full text." appears on the IV label.

Before the nurse enters Other Print Info information, the message: "WARNING, IF OTHER PRINT INFO exceeds one line of 60 characters, 'Instructions too long. See Order View or BCMA for full text.' prints on the IV label instead of the full text."

After the nurse enters Other Print Info information, if the entry exceeds one line of 60 characters, the message: "WARNING OTHER PRINT INFO exceeds one line of 60 characters, 'Instructions too long. See Order View or BCMA for full text.' prints on the IV label instead of the full text."

#### **Example: Other Print Info**

OTHER PRINT INFO This text is Other Print Info Would you like to flag the Other Print Info field for display in a BCMA Message box? Select one of the following: Y Yes N No Flag the Other Print Info (Yes/No): y Yes (This page included for two-sided copying.)

Note: For "DONE" Orders (CPRS Med Order) <u>only</u>, the Provider Comments are automatically placed in the OTHER PRINT INFO field. If the Provider Comments are greater than 60 characters, Other Print Info will display "REFERENCE PROVIDER COMMENTS IN CPRS FOR INSTRUCTIONS."

# • "START DATE / TIME:"

The system calculates the default Start Date/Time for order administration based on the DEFAULT START DATE CALCULATION field in the INPATIENT WARD PARAMETERS file. This field allows the site to use the NEXT or CLOSEST administration or delivery time, or NOW, which is the order's login date/time as the default Start Date. When NOW is selected for this parameter, it will <u>always</u> be the default Start Date/Time for IVs. This may be overridden by entering the desired date/time at the prompt.

When NEXT or CLOSEST is used in this parameter and the IV is a continuous-type IV order, the default answer for this prompt is based on the delivery times for the IV room specified for that order entry session. For intermittent type IV orders, if the order has administration times, the start date/time will be the NEXT or CLOSEST administration time depending on the parameter. If the intermittent type IV order does not have administration times, the start date/time will round up or down to the closest hour. The Site Manager or Application Coordinator can change this field.

## • "EXPECTED FIRST DOSE:" (Regular and Abbreviated)

Inpatient Medications no longer displays an expected first dose for orders containing a schedule with a schedule type of One-time. The system also no longer display an expected first dose for orders containing a schedule with a schedule type of On-call. The Inpatient Medications application performs the following actions.

- Modifies order entry to allow entry of a Day-of-Week schedule in the following format: days@schedule name. For example, MO-WE-FR@BID or TU@Q6H.
- Translates the schedule into the appropriate administration times. For example, MO-WE-FR@BID is translated to MO-WE-FR@10-22.
- Modifies the expected first dose calculation to accept the new format of schedules. For example, MO-WE-FR@BID or MO@Q6H.
- Accepts the new formatted schedules from CPRS. For example, MO-WE-FR@BID or TU@Q6H.
- Translates a schedule received in the new format from CPRS into the appropriate schedule and administration times.

## • "STOP DATE / TIME:"

The system calculates the default Stop Date/Time for order administration based on the STOP TIME FOR ORDER site parameter. The default date shown is the least of (1) the <IV TYPE> GOOD FOR HOW MANY DAYS site parameter (where <IV TYPE> is LVPs, PBs, etc.), (2) the NUMBER OF DAYS FOR IV ORDER field (found in the IV ADDITIVES file) for all additives in this order, or (3) the DAY (nD) or DOSE (nL) LIMIT field (found in the

PHARMACY ORDERABLE ITEM file) for the orderable item associated with this order. The Site Manager or Application Coordinator can change these fields.

# • "NATURE OF ORDER:"

This is the method the provider used to communicate the order to the user who entered or took action on the order. Nature of Order is defined in CPRS. "Written" will be the default for new orders entered. When a new order is created due to an edit, the default will be Service Correction. The following table shows some Nature of Order examples.

Nature of Order	Description	Prompted for Signature in CPRS?	Chart Copy Printed?
Written	The source of the order is a written doctor's order	No	No
Verbal	A doctor verbally requested the order	Yes	Yes
Telephoned	A doctor telephoned the service to request the order	Yes	Yes
Service Correction	The service is discontinuing or adding new orders to carry out the intent of an order already received	No	No
Duplicate	This applies to orders that are discontinued because they are a duplicate of another order	No	Yes
Policy	These are orders that are created as a matter of hospital policy	No	Yes

The Nature of Order abbreviation will display on the order next to the Provider's Name. The abbreviations will be in lowercase and enclosed in brackets. Written will display as [w], telephoned as [p], verbal as [v], policy as [i], electronically entered as [e], and service correction as [s]. If the order is electronically signed through the CPRS package <u>AND</u> the CPRS patch OR*3*141 is installed on the user's system, then [es] will appear next to the Provider's Name instead of the Nature of Order abbreviation.

# • "Select CLINIC LOCATION:"

This prompt is only displayed for Outpatient IV orders entered through the Inpatient Medications package. The user will enter the hospital location name when prompted.

Note: While entering an order, the nurse can quickly delete the order by typing a caret (^) at any one of the prompts listed above except at the "STOP DATE/TIME:" prompt. Once the user has passed this prompt, if the order still needs to be deleted, a caret (^) can be entered at the "Is this O.K.:" prompt.

#### **Example: New Order Entry**

Select ADDITIVE: MULT MULTIVITAMIN INJ 1 2 MULTIVITAMINS CHOOSE 1-2: 2 MULTIVITAMINS (The units of strength for this additive are in  $\ensuremath{\operatorname{ML}}\xspace)$ Strength: 2 2 ML Select ADDITIVE: Select SOLUTION: 0.9 1 0.9% SODIUM CHLORIDE 100 ML BCMA 2 0.9% SODIUM CHLORIDE 50 ML BCMA CHOOSE 1-2: 1 0.9% SODIUM CHLORIDE 100 ML BCMA Now Processing Enhanced Order Checks! Please wait... _____ This patient is receiving the following orders(s) that have a Drug Interaction with MULTIVITAMINS 2 ML: WARFARIN INJ C 02/22 03/01 N Give: 5MG/1VIAL PO 3ID ***Significant*** Vitamin E may increase the pharmacologic effects of anticoagulants. Display Professional Interaction Monograph(s)? NO// YES DEVICE: HOME// COMPUTER ROOM Professional Monograph Drug Interaction with WARFARIN and MULTIVITAMINS This information is generalized and not intended as specific medical advice. Consult your healthcare professional before taking or discontinuing any drug or commencing any course of treatment. MONOGRAPH TITLE: Selected Anticoagulants/Alpha Tocopheryl SEVERITY LEVEL: 2-Severe Interaction: Action is required to reduce the risk of severe adverse interaction. MECHANISM OF ACTION: Unknown. CLINICAL EFFECTS: Vitamin E may increase the pharmacologic effects of anticoagulants. PREDISPOSING FACTORS: None determined. PATIENT MANAGEMENT: Coadministration of vitamin E and anticoagulants Press Return to continue... should be avoided. If both drugs are administered, monitor hypoprothrombinemic response to warfarin and adjust the dose of the anticoagulants as indicated. The time of highest risk for a coumarin-type drug interaction is when the precipitant drug is initiated or discontinued. Contact the prescriber before initiating, altering the dose or discontinuing either drug.

DISCUSSION: Vitamin E doses of 800 International Units/day and more have been reported to increase the hypoprothrombinemic effect of warfarin: while doses of 42 International units/day of vitamin E for 30 days have increased the hypoprothrombinemic effect of dicumarol. Agenerase brand of amprenavir capsules and oral solution contain a significant amount of vitamin E. Each 150 mg capsule contains 109 International Units vitamin E, with a total of 1744 International Units of vitamin E in the recommended daily adult dose. Each mL of oral solution contains 46 International Units of vitamin E.

**REFERENCES:** 

1.Corrigan JJ Jr, Marcus FI. Coagulopathy associated with vitamin E ingestion. JAMA 1974 Dec 2:230(9):1300-1.

Press Return to continue...

2.Schrogie JJ. Letter: Coagulopathy and fat-soluble vitamins. JAMA 1976 Apr 7:232(1):19. 3.Corrigan JJ Jr, Ulfers LL. Effect of vitamin E on prothrombin levels in warfarin-induced vitamin K deficiency. Am J Clin Nutr 1981 Sep: 34(9):1701-5. 4.Anonymous. Vitamin K, vitamin E and the coumarin drugs. Nutr Rev 1982 Jun: 40(6):180-2. 5.Agenerase (amprenavir) Capsules US prescribing information. GlaxoSmithKline February, 2004.

Copyright 2010 First DataBank, Inc.

Do you want to Intervene with MULTIVITAMINS 2 ML? NO// INFUSION RATE: 125 INFUSE OF 125 MINUTES MED ROUTE: IV// SCHEDULE: QID ADMINISTRATION TIMES: 09-13-17-21// REMARKS: OTHER PRINT INFO: START DATE/TIME: FEB 26,2010@18:51// (FEB 26, 2010@18:51) STOP DATE/TIME: MAR 27,2010@23:59 PROVIDER: PROVIDER, ONE NEW YORK OP 10BA1/ADP Scholar Extra 1 PROVIDER.ONE ordinaire 2 PROVIDER, ONEHUNDRED TZB 10BA1/ADP Scholar Extraord ordinaire 3 PROVIDER, ONEHUNDREDFIVE 10BA1/ADP Scholar Extraor dordinaire 4 PROVIDER, ONEHUNDREDNINETYONE 10BA1/ADP Schol BM ar Extraordinaire 5 PROVIDER, ONEHUNDREDSIXTYSEVEN 10BA1/ADP Scholar E xtraordinaire Press <RETURN> to see more, '^' to exit this list, OR CHOOSE 1-5: 1 PROVIDER, ONE NEW YORK OP 10BA1/ADP Scholar E xtraordinaire Orderable Item: MULTIVITAMINS INJ Give: IV QID 100716 [1]0808 7A GEN MED 02/25/10 EIGHT, INPATIENT 726-B MULTIVITAMINS 2 ML 0.9% SODIUM CHLORIDE 100 ML INFUSE OVER 125 MINUTES QID 09-13-17-21 1[1] Start date; FEB 25,2010 18:51 Stop date: MAR 27,2010 23:59

Expected First Dose: FEB 25,2010@21:00					
Is this O.K.: YES// YES NATURE OF ORDER: WRITTEN// W transcribing this non-verified order NON-VERIFIED IV Feb 25, 2010@18: EIGHT,INPATIENT Ward: 7A GEN PID: 666-00-0808 Room-Bed: 726-B DOB: 01/01/50 (61)					
<pre>*(1) Additives: Type: PIGGYBACK MULTIVITAMINS 2 ML (2) Solutions: 0.9% SODIUM CHLORIDE 100 ML Duration: (3) Infusion Rate: INFUSE OVER 125 MINUTES *(5) Med Route: IV *(7) Schedule: QID (8) Admin Times: 09-13-17-21 *(9) Provider: PROVIDER,ONE [w] *(10)Orderable item: MULTIVITAMINS INJ Instructions:</pre>	<ul> <li>(4) Start: 02/26/10 18:51</li> <li>(6) Stop: 03/27/10 23:59 Last Fill: ******* Quantify: 0 Cum. Doses: </li> </ul>				
(11) Other Print: +Enter ?? for more actions DC Discontinue RN (Renew) HD (Hold) OC (On Call) ED Edit AL Activity Logs Select Item(s): Next Screen//	VF Verify				

After entering the data for the order, the system will prompt the nurse to confirm that the order is correct. The IV module contains an integrity checker to ensure the necessary fields are answered for each type of order. The nurse must edit the order to make corrections if all of these fields are not answered correctly. If the order contains no errors, but has a warning, the user will be allowed to proceed.

# 4.4.3. Detailed Allergy/ADR List

The Detailed Allergy/ADR List action displays a detailed listing of the selected item from the patient's Allergy/ADR List. Entry to the *Edit Allergy/ADR Data* option is provided with this list also.

# • Enter/Edit Allergy/ADR Data

Provides access to the Adverse Reaction Tracking (ART) package to allow entry and/or edit of allergy adverse reaction data for the patient. See the Allergy package documentation for more information on Allergy/ADR processing.

# • Select Allergy

Allows the user to view a specific allergy.

## 4.4.4. Intervention Menu

500

This option is only available to those users who hold the PSJ RPHARM key. The Intervention Menu action allows entry of new interventions and existing interventions to be edited, deleted, viewed, or printed. Each kind of intervention will be discussed and an example will follow.

**Note:** Interventions can also be dynamically created in response to Order Checks for critical drug-drug interactions and allergy/ADRs. Refer to <u>Section 4.3 Order Checks</u>.

If a change is made to an intervention associated to an inpatient order made in response to critical drug-drug and/or allergy/ADR, the changes are reflected and displayed whenever interventions display.

New interventions entered via the Intervention Menu are at the patient level and are not associated with a particular order. Consequently, new entries made through this menu are not reflected in the OCI listing, the BCMA Display Order detail report, and do not cause highlighting in BCMA.

• New: This option is used to add an entry into the APSP INTERVENTION file. Example: New Intervention

Feb 11, 2011@11:17:44 Page: 1 of 1 Patient Information BCMAPATIENT, FIVE _ (____ Dx: FLUID IN LUNGS Last transferred: ******* Allergies/Reactions: NKA Inpatient Narrative: Outpatient Narrative: Enter ?? for more actions PU Patient Record Update NO New Order Entry DA Detailed Allergy/ADR List IN Intervention Menu VP View Profile Select Action: View Profile// IN Intervention Menu --- Intervention Menu ---DIDelete Pharmacy InterventionPOPrint Pharmacy InterventionEDEdit Pharmacy InterventionVPView Pharmacy InterventionNEEnter Pharmacy InterventionVP ED Edit Pharmacy Intervention NE Enter Pharmacy Intervention Select Item(s): NE Enter Pharmacy Intervention Select APSP INTERVENTION INTERVENTION DATE: T FEB 11, 2011 Are you adding 'FEB 11, 2011' as a new APSP INTERVENTION (the 526TH)? No// Y (Yes) APSP INTERVENTION PATIENT: PRETST, PATTHREE 8-1-61 000009677 NO NSC VETERAN Combat Vet Status: ELIGIBLE End Date: 02/12/2015

APSP INTERVENTION DRUG: CIMETIDINE 200MG TAB GA301 PROVIDER: PHARMACIST,LINDA J LP INSTITUTED BY: PHARMACY// PHARMACY INTERVENTION: ? Answer with APSP INTERVENTION TYPE, or NUMBER Do you want the entire 22-Entry APSP INTERVENTION TYPE List? N  $\,$  (No)  $\,$ INTERVENTION: ALLERGY RECOMMENDATION: NO CHANGE WAS PROVIDER CONTACTED: NO NO RECOMMENDATION ACCEPTED: Y YES FINANCIAL COST: REASON FOR INTERVENTION: No existing text Edit? NO// ACTION TAKEN: No existing text Edit? NO// CLINICAL IMPACT:

(This page included for two-sided copying.)

No existing text Edit? NO// FINANCIAL IMPACT: No existing text Edit? NO// Select APSP INTERVENTION INTERVENTION DATE:

• Edit: This option is used to edit an existing entry in the APSP INTERVENTION file.

**Example: Edit an Intervention** Patient Information Feb 11, 20 PRETST,PATTHREE Ward: PID: 000-00-9677 Room-Bed: DOB: 08/01/61 (49) Feb 11, 2011@11:52:02 Page: 1 of 1 Ht(cm): ____ _ (_ Wt(kg): _____ (____ Sex: MALE Admitted: Last transferred: ******* Dx: Allergies/Reactions: NKA Inpatient Narrative: Outpatient Narrative: Enter ?? for more actions PU Patient Record UpdateNO New Order EntryDA Detailed Allergy/ADR ListIN Intervention Menu VP View Profile Select Action: View Profile// IN Intervention Menu --- Intervention Menu ---DI Delete Pharmacy Intervention ED Edit Pharmacy Intervention PO Print Pharmacy Intervention VP View Pharmacy Intervention NE Enter Pharmacy Intervention Select Item(s): ED Edit Pharmacy Intervention Select INTERVENTION:T SEP 22, 2000 PRETST, PATTHREE WARFARIN 10MG INTERVENTION DATE: SEP 22,2000// <Enter> PATIENT: PRETST, PATTHREE// <Enter> PROVIDER: PSJPROVIDER, ONE // <Enter> PHARMACIST: PSJNURSE, ONE // <Enter> DRUG: WARFARIN 10MG// <Enter> INSTITUTED BY: PHARMACY// <Enter> INTERVENTION: ALLERGY// <Enter> OTHER FOR INTERVENTION: 1> RECOMMENDATION: NO CHANGE// <Enter> OTHER FOR RECOMMENDATION: 1> WAS PROVIDER CONTACTED: NO// <Enter> PROVIDER CONTACTED: RECOMMENDATION ACCEPTED: YES// <Enter> AGREE WITH PROVIDER: <Enter> FINANCIAL COST: REASON FOR INTERVENTION: No existing text Edit? NO// ACTION TAKEN: No existing text Edit? NO// CLINICAL IMPACT: No existing text Edit? NO// FINANCIAL IMPACT: No existing text Edit? NO//

• **Delete**: This option is used to delete an entry from the APSP INTERVENTION file. The nurse may only delete an entry that was entered on the same day.

```
Example: Delete an Intervention

 Patient Information
 Feb 11, 2011@11:52:02
 Page:
 1 of
 1

 PRETST, PATTHREE
 Ward:

 Sex: MALE
 Admitted:
 Last transferred: *******
 Dx:
 Allergies/Reactions: NKA
 Inpatient Narrative:
 Outpatient Narrative:
Enter ?? for more actions

PU Patient Record Update NO New Order Entry

DA Detailed Allergy/ADR List IN Intervention Mer
 IN Intervention Menu
VP View Profile
Select Action: View Profile// IN Intervention Menu
 --- Intervention Menu ---
DIDelete Pharmacy InterventionPOPrint Pharmacy InterventionEDEdit Pharmacy InterventionVPView Pharmacy InterventionNEEnter Pharmacy InterventionVP
NE Enter Pharmacy Intervention
Select Item(s): de Delete Pharmacy Intervention
You may only delete entries entered on the current day.
Select APSP INTERVENTION INTERVENTION DATE: t FEB 11, 2011
 12-11-2011PRETST, PATTHREECIMETIDINE200MGTAB22-11-2011PRETST, PATTHREECIMETIDINE200MGTAB
CHOOSE 1-2: 1 2-11-2011 PRETST, PATTHREE CIMETIDINE 200MG TAB
SURE YOU WANT TO DELETE THE ENTIRE ENTRY? Y YES
Select APSP INTERVENTION INTERVENTION DATE:
```

• View: This option is used to display Pharmacy Interventions in a captioned format.

Example:	View	an Intervention

Patient Information PRETST, PATTHREE	Feb 11, 2 Ward:	011@11:52:02	Page:	1 of	1
PID: 000-00-9677 DOB: 08/01/61 (49) Sex: MALE Dx:	Room-Bed:	H			) )
Allergies/Reactions: NKA Inpatient Narrative: Outpatient Narrative:					
Enter ?? for more PU Patient Record Update DA Detailed Allergy/ADR List VP View Profile Select Action: View Profile/		NO New Order Ent IN Intervention rvention Menu	-		

	Interve	ention	Menu	
DI ED NE	-		Print Pharmacy Intervention View Pharmacy Intervention	
Sele	ect Item(s): VP View Pharmacy Inte	ervent	ion	
Sele	ect APSP INTERVENTION INTERVENTION D	DATE:	T FEB 11, 2011 PRETST,PATT	'HR
ΕE	CIMETIDINE 200MG TAB			
ANOT	THER ONE:			
INTE	RVENTION DATE: FEB 11, 2011	PATI	ENT: PRETST, PATTHREE	
PF	OVIDER: PROVIDER,LINDA J	PHAR	MACIST: PHARMACIST, CHRIS	
DF	RUG: CIMETIDINE 200MG TAB	INST	ITUTED BY: PHARMACY	
IN	TERVENTION: ALLERGY	RECO	MMENDATION: NO CHANGE	
WZ	S PROVIDER CONTACTED: NO	RECO	MMENDATION ACCEPTED: YES	

```
Select APSP INTERVENTION INTERVENTION DATE:
```

• **Print:** This option is used to obtain a captioned printout of Pharmacy Interventions for a certain date range. It will print out on normal width paper and can be queued to print at a later time.

#### **Example: Print an Intervention**

```
Select Unit Dose Medications Option: Inpatient Order Entry
Select PATIENT: BCMA, EIGHTEEN-PATIENT 666-33-0018 04/07/35 7A GEN MED

 Patient Information
 Mar 16, 2011@12:37:20
 Page:
 1 of
 1

 BCMA, EIGHTEEN-PATIENT
 Ward:
 7A GEN
 A

 PID:
 666-33-0018
 Room-Bed:
 Ht(cm):
 175.26
 (12/15/08)

 DOB:
 04/07/35 (75)
 Wt(kg):
 100.00
 (12/15/08)

 Sex:
 FEMALE
 Admitted:
 01/31/02

 Last transferred: 06/04/10
 Dx: UPSET

 . _ _ _ _ _ _ _ _ _ _ _ _ _ _ _ _ _
Allergies - Verified: AMPICILLIN, PENICILLIN, STRAWBERRIES
 Non-Verified:
 Adverse Reactions:
 Inpatient Narrative:
Outpatient Narrative:
-----Enter ?? for more actions-----

PU Patient Record UpdateNO New Order EntryDA Detailed Allergy/ADR ListIN Intervention Menu
VP View Profile
Select Action: View Profile// IN Intervention Menu
 --- Intervention Menu ---
DIDelete Pharmacy InterventionPOPrint Pharmacy InterventionEDEdit Pharmacy InterventionVPView Pharmacy InterventionNEEnter Pharmacy InterventionVPView Pharmacy Intervention
Select Item(s): PO Print Pharmacy Intervention
 * Previous selection: INTERVENTION DATE from Jun 1,2010
 START WITH INTERVENTION DATE: Jun 1,2010// T-1 (MAR 15, 2011)
 GO TO INTERVENTION DATE: LAST// T (MAR 16, 2011)
DEVICE: home;80;9999 COMPUTER ROOM
 MAR 16,2011 12:37 PAGE 1
PHARMACY INTERVENTION LISTING
```

#### INTERVENTION: CRITICAL DRUG INTERACTION

INTERVENTION DATE: MAR 16,2011 PROVIDER: PROVIDER,ONE DRUG: INDINAVIR SULFATE 400MG CAP RECOMMENDATION: NO CHANGE WAS PROVIDER CONTACTED: PROVIDER CONTACTED:	PATIENT: BCMA,EIGHTEEN-PATIENT PHARMACIST: PHARMACIST,TWO INSTITUTED BY: PHARMACY RECOMMENDATION ACCEPTED:
INTERVENTION DATE: MAR 16,2011 PROVIDER: PROVIDER,ONE DRUG: SIMVASTATIN 20MG TAB RECOMMENDATION: NO CHANGE WAS PROVIDER CONTACTED: PROVIDER CONTACTED:	PATIENT: BCMA,EIGHTEEN-PATIENT PHARMACIST: PHARMACIST,TWO INSTITUTED BY: PHARMACY RECOMMENDATION ACCEPTED:
SUBTOTAL SUBCOUNT	0
TOTAL COUNT	0 2
	2011@12:37:57 Page: 1 of 1 : 7A GEN A : Ht(cm): 175.26 (12/15/08) Wt(kg): 100.00 (12/15/08) Admitted: 01/31/02 Last transferred: 06/04/10
Allergies - Verified: AMPICILLIN, PENI Non-Verified: Adverse Reactions: Inpatient Narrative: Outpatient Narrative:	CILLIN, STRAWBERRIES
Enter ?? for more actions PU Patient Record Update DA Detailed Allergy/ADR List VP View Profile Select Action: View Profile//	NO New Order Entry

## 4.4.5. View Profile

The View Profile action allows selection of a Long, Short, or NO profile for the patient. The profile displayed in the *Inpatient Order Entry* and *Non-Verified/Pending Orders* options will include IV and Unit Dose orders. The long profile shows all orders, including discontinued and expired orders. The short profile displays recently discontinued or expired orders based on parameter values found in the System parameter and inpatient ward parameter files.

### **Example: Profile View**

Inpatient Order Entry PSJPATIENT,ELEVEN	Oct 19, 2010@16:41:35 Ward: 7AS	Page: 1 of 3
PID: 666-00-2921	Room-Bed: Ht(cm)	: ()
DOB: 08/09/54 (56)	Wt(kg)	: ()
Sex: MALE	Admitted: 0	6/09/10
Dx: RESPIRATORY DISTRESS	Last transferred: *	* * * * * * *
CrCL: <not found=""></not>	BSA (m2): _	
	A C T I V E	
1 ->AMIODARONE TAB	C 10/19 1	1/18 A
Give: 400MG PO TID		
2 CIMETIDINE TAB	C 10/19 1	1/18 R
Give: 300MG PO QHS		
	ION-VERIFIED	
3 LOVASTATIN TAB	C 10/19 1	1/18 N NF
Give: 20MG PO QPM		
N O N -	VERIFIED COMPLEX	
4 HALOPERIDOL TAB	C 10/19 1	1/18 N
Give: 10MG PO BID		
HALOPERIDOL TAB	C 10/19 1	1/18 N
Give: 15MG PO QHS		
P E	IDING RENEWALS	
5 CIMETIDINE TAB	? ***** *	**** P 10/19
Give: 300MG PO QHS		
	NDING COMPLEX	
6 PREDNISONE TAB	? **** *	**** P
Give: 20MG PO QAM		
PREDNISONE TAB	? **** *	**** p
Give: 10MG PO QOD	> **** *	
PREDNISONE TAB	· · · · · · · · · · · · · · · · · · ·	**** р
Give: 5MG PO QD	DENDING	
	- PENDING ? ***** ****	
7 ACETAMINOPHEN TAB		^ P
Give: 650MG PO Q4H	KN CONTINUED/EXPIRED (LAST 120 HO	
8 ASPIRIN TAB,EC	C 10/19 1	
Give: 325MG PO QHS	C 10/19 1	0/19 D
9 ->NAPROXEN TAB	C 10/19 1	0/19 D
Give: 250MG PO BID	C 10/19 1	0/19 0
+ Enter ?? for more a	tions	
PI Patient Information	SO Select Order	
PU Patient Record Update	NO New Order Entry	
Select Action: Next Screen//	NO NEW OLDER ENERY	
Derect Action. Mere Derecht//		

The orders on the profile are sorted first by status (ACTIVE, NON-VERIFIED, NON-VERIFIED COMPLEX, PENDING RENEWALS, PENDING COMPLEX, PENDING, RECENTLY DISCONTINUED/EXPIRED), then alphabetically by SCHEDULE TYPE. Pending orders with a priority of STAT are listed first and are displayed in a bold and blinking text for easy identification. After SCHEDULE TYPE, orders are sorted alphabetically by DRUG (the drug name listed on the profile), and then in descending order by START DATE.

### **Example: Short Profile**

Inpatient Order Entry PSJPATIENT11, ONE PID: 000-55-3421	Ward: 2ASM				
PID: 000-55-3421	Room-Bed: 102-1	Ht.(cm	n):	( )	
DOB: 12/02/23 (82)		Wt.(ko	(1): 100.00	(06/24/03)	
Sex: MALE	Δ		12/11/01	(00,21,00)	
Dx: HE IS A PAIN.	Last tran				
CrCL: <not found=""></not>			12/11/01		
CICL: «NOU FOUND»	В	SA (IIIZ)·		—	
1 CEFAZOLIN 1 GM	A C T I V E		06/22 H		-
		00/12	00/22 П		
in 5% DEXTROSE 50 ML		06/10	07/10 3		
2 CIMETIDINE TAB		06/12	07/12 A		
Give: 300MG PO BID		0.5.40.5			
3 FUROSEMIDE TAB	C	06/01	06/15 HP		
Give: 40MG PO QAM					
N					
4 CAPTOPRIL TAB	C	06/14	06/28 N		
Give: 25MG PO BID					
P E N					
5 HALOPERIDOL TAB	?	* * * * *	**** P	06/14	
Give: 5MG PO BID					
6 HEPARIN/DEXTROSE INJ,	SOLN ?	* * * * *	**** P		
Give: IV					
7 LACTULOSE SYRUP		* * * * *	**** P 1	νF	
Give: 10GM/15ML PO	BID PRN				
RECENTL			( HOURS) -		
8 FOLIC ACID TAB	C 06/14 06/16	D			
Give: 1MG PO QAM					
9 GENTAMICIN 80 MG		06/12	06/12 <b>D</b>		
in 5% DEXTROSE 100 ML	~				
10 ISONIAZID TAB		04/03	04/17 <b>DF</b>		
Give: 300MG PO QD					
11 POTASSIUM CHLORIDE 10		06/12	06/12 <b>DA</b>		
in 5% DEXTROSE 1000 M					
12 POTASSIUM CHLORIDE 40		06/12	06/12 <b>DD</b>		
in 5% DEXTROSE 250 ML	120 ml/hr				
13 PROPRANOLOL TAB	C	06/15	06/20 <b>DP</b>		
Give: 40MG PO Q6H					
14 THIAMINE TAB	C	04/03	04/17 E		
Give: 100MG PO BID					
X - Represents the value set	in either the ward or	system p	parameter		
Enter ?? for more acti	ons				
PI Patient Information	SO Select	Order			
PU Patient Record Update	NO New Or	der Entry	7		

Sets of Complex Orders with a status of "Pending" or "Non-Verified" will be grouped together in the Profile View. They appear as one numbered list item, as shown in the following examples. Once these orders are made active, they will appear individually in the Profile View, with a status of "Active".

If an order has been verified by pharmacy but has not been verified by nursing, it will be listed under the ACTIVE heading with an arrow (->) to the right of its number. A CPRS Med Order will have a "DONE" priority and will display a "d" to the right of the number on the long profiles. These orders will display under the Non-Active header.

Orders may be selected by choosing the Select Order action, or directly from the profile using the number displayed to the left of the order. Multiple orders may be chosen by entering the numbers of each order to be included separated by commas (e.g., 1,2,3), or a range of numbers using the dash (e.g., 1-3).

The HOURS OF RECENTLY DC/EXPIRED field (#7) has been created in the INPATIENT WARD PARAMETERS file (#59.6). The Inpatient Medications profiles will display the recently discontinued/expired orders that fall within the number of hours specified in this field. The value defined in this field will take precedence over the Inpatient System parameter. The inpatient ward parameter allows for a minimum value of one (1) hour and a maximum value of one hundred twenty (120) hours. The Inpatient Ward Parameters Edit [PSJ IWP EDIT] option allows the user to edit this new ward parameter. If this parameter is not set the software will use the value in the HOURS OF RECENTLY DC/EXPIRED field (#26.8) in the PHARMACY SYSTEM file (#59.7). If neither parameter is set the software will default to twenty-four (24) hours.

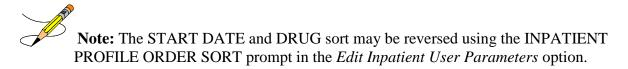
The HOURS OF RECENTLY DC/EXPIRED field (#26.8) has been created in the PHARMACY SYSTEM file (#59.7). The Inpatient Medications profiles will display the recently discontinued/expired orders that fall within the number of hours specified in this field. This parameter allows for a minimum value of one (1) hour and a maximum value of one hundred twenty (120) hours. The Systems Parameters Edit [PSJ SYS EDIT] option includes the ability for a user to edit this inpatient site parameter. If neither parameter is set the software will default to twenty-four (24) hours.

On the medication profile in the status column the codes and the action they represent are as follows: Order Status: The current status of the order. These statuses include:

- A Active
- N Non-Verified
- O On Call (IV orders only)
- I Incomplete
- HP Placed on hold by provider through CPRS
- H Placed on hold via backdoor Pharmacy
- E Expired
- DP Discontinued by provider through CPRS
- DE Discontinued due to edit via backdoor Pharmacy (Unit Dose orders only)
- D Discontinued via backdoor Pharmacy (IV & UD); discontinued due to edit via backdoor Pharmacy (IV)

The Status column will also display some additional discontinue type actions performed on the order. The codes and the action they represent are as follows:

- DF Discontinued due to edit by a provider through CPRS
- DD Auto discontinued due to death
- DA Auto discontinued due to patient movements



#### **Example: Pending Complex Order in Profile View**

Inpatient Order Entry	Mar 07, 2004@13:03:55	Page: 1 of 1
PSJPATIENT1,ONE	Ward: 1 EAST	
PID: 000-00-0001	Room-Bed: B-12 Ht(cm):	:)
DOB: 08/18/20 (81)		: ()
Sex: MALE		: 03/03/04
Dx: TESTING	Last transferred:	
CrCL: 78.1(est.) (CREAT:	1.0mg/dL 4/19/12) BSA (m2)	:
	PENDING COMPLEX -	
1 CAPTOPRIL TAB	•	**** P
Give: 25MG PO QDA		
CAPTOPRIL TAB	•	**** P
Give: 50MG PO BII		
CAPTOPRIL TAB	? ****	**** P
Give: 100MG PO T	ID	
Enter ?? for more		
PI Patient Information	SO Select Order	
PU Patient Record Update		ry
Select Action: Next Screen,	//	

#### Example: Non-Verified Complex Order in Profile View

Inpatient Order Entry	Mar 07, 2004@13:	03:55	Page:	1 of	1
PSJPATIENT1, ONE	Ward: 1 EAST				
PID: 000-00-0001	Room-Bed: B-12	Ht(cm):	(	)	
DOB: 08/18/20 (81)		Wt(kg):	(	)	
Sex: MALE		Admitted:			
Dx: TESTING	Last	transferred:	* * * * * * * *		
CrCL: 78.1(est.) (CREAT:1	.0mg/dL 4/19/12)	BSA (m2):		-	
N	ON-VERIFIE	D C O M P I	L Е X		
1 CAPTOPRIL TAB		C 03/26	03/27 N		
Give: 25MG PO QDA	ILY				
CAPTOPRIL TAB		C 03/28	03/29 N		
Give: 50MG PO BID	1				
CAPTOPRIL TAB		C 03/30	03/31 N		
Give: 100MG PO TI	D				
Enter ?? for more					
PI Patient Information		lect Order			
PU Patient Record Update		w Order Entry	Y		
Select Action: Next Screen/	/				

(This page included for two-sided copying.)

Inpatient Medications V. 5.0

Nurse's User Manual

#### **Example: Active Complex Order in Profile View**

Inpatient Order Entry Ma:	r 07, 2004@15:	:00:05	Page:	1 of	1
PSJPATIENT1, ONE	Ward: 1 EAST				
PID: 000-00-0001 Room	n-Bed: B-12				
DOB: 08/18/20 (81)		Wt(kg):	(	)	
Sex: MALE		Admitted:	03/03/04		
Dx: TESTING	Last	transferred:	*******		
CrCL: 78.1(est.) (CREAT:1.0mg/	dL 4/19/12)	BSA (m2):		_	
	A C T I V	E			
1 CAPTOPRIL TAB		C 03/26	03/27 A		
Give: 25MG PO QDAILY					
2 CAPTOPRIL TAB		C 03/28	03/29 A		
Give: 50MG PO BID					
3 CAPTOPRIL TAB		C 03/30	03/31 A		
Give: 100MG PO TID					
Enter ?? for more actio					
PI Patient Information		elect Order			
PU Patient Record Update	NO Ne	ew Order Entry	ł		
Select Action: Next Screen//					

### 4.4.6. Patient Information

The Patient Information screen is displayed for the selected patient. The header contains the patient's demographic data, while the list area contains Allergy/Adverse Reaction data, including remote data and Pharmacy Narratives. If an outpatient is selected, all future appointments in clinics that allow Inpatient Medications orders will display in the list area, too.

#### **Example: Patient Information**

Patient Information	Sep 13, 2000 15:04:31	Page:	1 of	1
<pre>PSJPATIENT1,ONE PID: 000-00-0001 DOB: 08/18/20 (80) Sex: MALE Dx: TESTING Allergies/Reactions: No Al Remote: Adverse Reactions: Inpatient Narrative: Narra Outpatient Narrative:</pre>	Wt(k Admitt Last transferr			
Enter ?? for more	actions			
PU Patient Record Update DA Detailed Allergy/ADR Lis VP View Profile Select Action: View Profile		-		

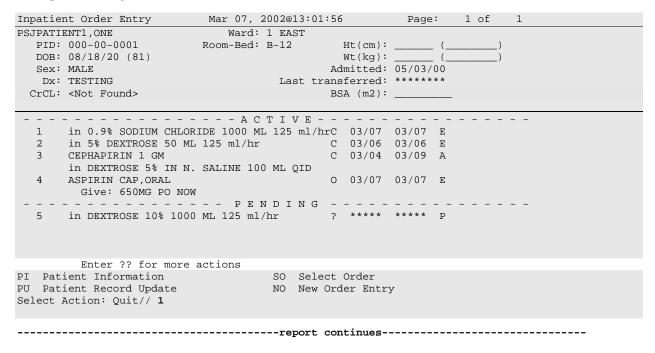
Patient Information	May 12, 20	003 14:27:13	Page:	1 of	1
PSJPATIENT3, THREE	Last Ward: 1	1 West			
PID: 000-00-0003	Last Room-Bed:				
DOB: 02/01/55 (48)		Wt(kg):	(	)	
Sex: FEMALE		Last Admitted:	01/13/98		
Dx: TESTING		Discharged:	01/13/98		
Allergies/Reactions: No	o Allergy Assess	ment			
Remote:					
Adverse Reactions:					
Inpatient Narrative:					
Outpatient Narrative:					
	Date/Time of A				
	May 23, 2003/9				
Flu Time Clinic		0:00 am			
Enter ?? for 1					
PU Patient Record Update		NO New Order Entry			
DA Detailed Allergy/ADR	List	IN Intervention Mer	nu		
VP View Profile					
Select Action: View Pro:	file//				

#### **Example: Patient Information Screen for Outpatient Receiving Inpatient Medications**

### 4.4.7. Select Order

The Select Order action is used to take action on a previously entered order by selecting it from the profile, after the patient is selected and length of profile is chosen (i.e., short or long).

#### **Example: Selecting an Order**



#### **Example: Select an Order (continued)**

ACTIVE UNIT DOSE	Mar 07, 2002@13:10:	46 Pa	age: 1 of 2
PSJPATIENT1, ONE	Ward: 1 EAST		
PID: 000-00-0001	Room-Bed: B-12	Ht(cm):	()
DOB: 08/18/20 (81)		Wt(kg):	()
*(1)Orderable Item: AS	SPIRIN CAP,ORAL		<din></din>
Instructions:			
*(2)Dosage Ordered: 32	25MG		
Duration:		*(3)Start	: 03/07/02 13:10
*(4) Med Route: OF			
	N: 03/07/02 13:09 Given*	*(5) Stop:	: 03/08/02 24:00
(6) Schedule Type: CC			
*(8) Schedule: QI			
(9) Admin Times: 09			
*(10) Provider: PS			
(11) Special Instruct	cions:		
(10) 5' 5		TT / D	
(12) Dispense Drug		U/D	Inactive Date
ASPIRIN BUFFEREI		1	
	r more actions		
	ED Edit	AL Activit	ty Logs
HD Hold	RN Renew		
FL (Flag)	_		
Select Item(s): Next S	Screen//		

The list area displays detailed order information and allows actions to be taken on the selected order. A number displayed to the left of the field name identifies fields that may be edited. If a field, marked with an asterisk (*) next to its number, is edited, it will cause this order to be discontinued and a new one created. If a pending order is selected, the system will determine any default values for fields not entered through CPRS and display them along with the data entered by the provider.

The BCMA ORDER LAST ACTION field will only display when an action has been performed through BCMA on this order. This information includes the date and time of the action and the BCMA action status. If an asterisk (*) appears after the BCMA status, this indicates an action was taken on the prior order that is linked to this order.

Actions, displayed in the Action Area, enclosed in parenthesis are not available to the user. In the example above, the action Verify is not available to the user since it was previously verified.

In the order display for an outpatient with inpatient orders, the clinic location and the appointment date and time will display in the screen header area in the same location that the ward and room-bed information displays for an admitted patient.

Only users with the appropriate keys will be allowed to take any available actions on the Unit Dose or IV order.

### Example: Order View For An Outpatient With Inpatient Orders

ACTIVE UNIT DOSE Nov 28, PSJPATIENT3,THREE Clinic: PID: 000-00-0003 Clinic Date: DOB: 02/01/55 (48)	10/31/03 08:00 H		()
*(1)Orderable Item: CAPTOPRIL TAB Instructions:			<din></din>
*(2)Dosage Ordered: 25MG			
*(4) Med Route: ORAL (BY MOUTH)	* (	3)Start: 10/3	1/03 08:00
(4) Med Rouce: ORAL (BI MOOTH)	* (	5) Stop: 11/2	9/03 12:56
(6) Schedule Type: CONTINUOUS	,	·, ···· <u>·</u> ,	
*(8) Schedule: BID			
<pre>(9) Admin Times: 08-20 *(10) Provider: PSJPROVIDER,ONE [s (11) Special Instructions:</pre>	s] DU	RATION:	
(12) Dispense Drug CAPTOPRIL 25MG TABS	U/ 1	D Inac	tive Date
+ Enter ?? for more actions DC Discontinue ED Edit HD Hold RN Renew FL Flag VF (Verify Select Item(s): Next Screen//		Activity Log	S

# 4.5. Order Actions

The Order Actions are the actions available in the Action Area of the List Manager Screen. These actions pertain to the patient's orders and include editing, discontinuing, verifying, etc.

## 4.5.1. Discontinue

When an order is discontinued, the order's Stop Date/Time is changed to the date/time the action is taken. An entry is placed in the order's Activity Log recording who discontinued the order and when the action was taken. Pending and Non-verified orders are deleted when discontinued and will no longer appear on the patient's profile.



**Note:** Any orders placed through the Med Order Button cannot be discontinued.

### **Example: Discontinue an Order**

ACTIVE IV	Mar 20, 2001@16:37	:49	Page: 1	of	1
PSJPATIENT1,ONE PID: 000-00-0001	Ward: 1 EAST				
PID: 000-00-0001	Room-Bed: B-12	Ht(cm):	(	)	
DOB: 08/18/20 (80)		Wt(kg):	(	)	
*(1) Additives:	Order number: 65	Type:	ADMIXTURE	<di< td=""><td>N&gt;</td></di<>	N>
POTASSIUM CHLORIDE 40	MEQ				
*(2) Solutions:					
0.9% SODIUM CHLORIDE					
	Start: 03/19/01	11:30			
*(3) Infusion Rate: 100 ml/					
*(5) Med Route: IV		5) Stop:			
<pre>*(7) Schedule:   (8) Admin Times:</pre>		Last Fill: Quantity:	03/19/01	14:57	
(8) Admin Times: *(9) Provider: PSJPROV		Quantity:	2		
	IDER, ONE [W]	Cum. Doses:	43		
(10) Other Print:					
(11) Remarks :					
Entry By: PSJPROVIDER	ONE	Entry Date:	03/19/01	11.30	
Enter ?? for more		Enery Date.	05/15/01	11.30	
DC Discontinue RN		FL Flag			
ED Edit OC	On Call				
ED Edit OC HD Hold AL	Activity Logs				
Select Item(s): Quit// DC					
NATURE OF ORDER: WRITTEN//	<enter> W</enter>				
Requesting PROVIDER: PSJPROV	IDER,ONE // <enter:< td=""><td>&gt;</td><td>PROV</td><td></td><td></td></enter:<>	>	PROV		
DERGON DOD ROBITITON. PROFESSO					
REASON FOR ACTIVITY: TESTING					
		- 20	1	- 5	1
		:28	Page: 1	of	1
DISCONTINUED IV	Mar 20, 2001@16:38	:28	Page: 1	of	1
DISCONTINUED IV	Mar 20, 2001@16:38	:28 1 Ht(cm):	Page: 1	of)	1
	Mar 20, 2001@16:38	:28 Ht(cm): Wt(kg):	Page: 1	of)	1
DISCONTINUED IV PSJPATIENT1,ONE PID: 000-00-0001 DOB: 08/18/20 (80)	Mar 20, 2001@16:38 Ward: 1 EAST Room-Bed: B-12	Ht(cm): Wt(kg):	(	) )	
DISCONTINUED IV PSJPATIENT1,ONE PID: 000-00-0001 DOB: 08/18/20 (80) *(1) Additives:	Mar 20, 2001@16:38 Ward: 1 EAST Room-Bed: B-12 Order number: 65	Ht(cm): Wt(kg):	(	) )	
DISCONTINUED IV PSJPATIENT1,ONE PID: 000-00-0001 DOB: 08/18/20 (80) *(1) Additives: POTASSIUM CHLORIDE 40	Mar 20, 2001@16:38 Ward: 1 EAST Room-Bed: B-12 Order number: 65	Ht(cm): Wt(kg):	(	) )	
DISCONTINUED IV PSJPATIENT1,ONE PID: 000-00-0001 DOB: 08/18/20 (80) *(1) Additives: POTASSIUM CHLORIDE 40 *(2) Solutions:	Mar 20, 2001@16:38 Ward: 1 EAST Room-Bed: B-12 Order number: 65 MEQ	Ht(cm): Wt(kg):	(	) )	
DISCONTINUED IV PSJPATIENT1,ONE PID: 000-00-0001 DOB: 08/18/20 (80) *(1) Additives: POTASSIUM CHLORIDE 40 *(2) Solutions: 0.9% SODIUM CHLORIDE	Mar 20, 2001@16:38 Ward: 1 EAST Room-Bed: B-12 Order number: 65 MEQ 1000 ML	Ht(cm): Wt(kg): Type:	(	) )	
DISCONTINUED IV PSJPATIENT1,ONE PID: 000-00-0001 DOB: 08/18/20 (80) *(1) Additives: POTASSIUM CHLORIDE 40 *(2) Solutions: 0.9% SODIUM CHLORIDE Duration: *(4)	Mar 20, 2001@16:38 Ward: 1 EAST Room-Bed: B-12 Order number: 65 MEQ 1000 ML Start: 03/19/01	Ht(cm): Wt(kg): Type:	(	) )	
DISCONTINUED IV PSJPATIENT1,ONE PID: 000-00-0001 DOB: 08/18/20 (80) *(1) Additives: POTASSIUM CHLORIDE 40 *(2) Solutions: 0.9% SODIUM CHLORIDE	Mar 20, 2001@16:38 Ward: 1 EAST Room-Bed: B-12 Order number: 65 MEQ 1000 ML Start: 03/19/01 hr	Ht(cm): Wt(kg): Type: 11:30	(	) ) <di:< td=""><td></td></di:<>	
DISCONTINUED IV PSJPATIENT1,ONE PID: 000-00-0001 DOB: 08/18/20 (80) *(1) Additives: POTASSIUM CHLORIDE 40 *(2) Solutions: 0.9% SODIUM CHLORIDE Duration: *(4) *(3) Infusion Rate: 100 ml/ *(5) Med Route: IV	Mar 20, 2001@16:38 Ward: 1 EAST Room-Bed: B-12 Order number: 65 MEQ 1000 ML Start: 03/19/01 hr	Ht(cm): Wt(kg): Type:	( ADMIXTURE 03/20/01	) ) 	
DISCONTINUED IV PSJPATIENT1,ONE PID: 000-00-0001 DOB: 08/18/20 (80) *(1) Additives: POTASSIUM CHLORIDE 40 *(2) Solutions: 0.9% SODIUM CHLORIDE Duration: *(4) *(3) Infusion Rate: 100 ml/ *(5) Med Route: IV *(7) Schedule: (8) Admin Times:	Mar 20, 2001@16:38 Ward: 1 EAST Room-Bed: B-12 Order number: 65 MEQ 1000 ML Start: 03/19/01 hr *((	Ht(cm): Wt(kg): Type: 11:30 5) Stop: Last Fill: Ouentity:	( ADMIXTURE 03/20/01 03/19/01 2	) ) 	
DISCONTINUED IV PSJPATIENT1,ONE PID: 000-00-0001 DOB: 08/18/20 (80) *(1) Additives: POTASSIUM CHLORIDE 40 *(2) Solutions: 0.9% SODIUM CHLORIDE Duration: *(4) *(3) Infusion Rate: 100 ml/ *(5) Med Route: IV *(7) Schedule: (8) Admin Times: *(9) Provider: PSJPROV	Mar 20, 2001@16:38 Ward: 1 EAST Room-Bed: B-12 Order number: 65 MEQ 1000 ML Start: 03/19/01 hr *((	Ht(cm): Wt(kg): Type: 11:30 5) Stop: Last Fill: Ouentity:	( ADMIXTURE 03/20/01 03/19/01 2	) ) 	
DISCONTINUED IV PSJPATIENT1,ONE PID: 000-00-0001 DOB: 08/18/20 (80) *(1) Additives: POTASSIUM CHLORIDE 40 *(2) Solutions: 0.9% SODIUM CHLORIDE Duration: *(4) *(3) Infusion Rate: 100 ml/ *(5) Med Route: IV *(7) Schedule: (8) Admin Times:	Mar 20, 2001@16:38 Ward: 1 EAST Room-Bed: B-12 Order number: 65 MEQ 1000 ML Start: 03/19/01 hr *((	Ht(cm): Wt(kg): Type: 11:30 5) Stop: Last Fill: Ouentity:	( ADMIXTURE 03/20/01 03/19/01 2	) ) 	
DISCONTINUED IV PSJPATIENT1,ONE PID: 000-00-0001 DOB: 08/18/20 (80) *(1) Additives: POTASSIUM CHLORIDE 40 *(2) Solutions: 0.9% SODIUM CHLORIDE Duration: *(4) *(3) Infusion Rate: 100 ml/ *(5) Med Route: IV *(7) Schedule: (8) Admin Times: *(9) Provider: PSJPROV (10) Other Print:	Mar 20, 2001@16:38 Ward: 1 EAST Room-Bed: B-12 Order number: 65 MEQ 1000 ML Start: 03/19/01 hr *((	Ht(cm): Wt(kg): Type: 11:30 5) Stop: Last Fill: Ouentity:	( ADMIXTURE 03/20/01 03/19/01 2	) ) 	
DISCONTINUED IV PSJPATIENT1,ONE PID: 000-00-0001 DOB: 08/18/20 (80) *(1) Additives: POTASSIUM CHLORIDE 40 *(2) Solutions: 0.9% SODIUM CHLORIDE Duration: *(4) *(3) Infusion Rate: 100 ml/ *(5) Med Route: IV *(7) Schedule: (8) Admin Times: *(9) Provider: PSJPROV (10) Other Print: (11) Remarks :	Mar 20, 2001@16:38 Ward: 1 EAST Room-Bed: B-12 Order number: 65 MEQ 1000 ML Start: 03/19/01 hr *(( IDER,ONE [w]	Ht(cm): Wt(kg): Type: 11:30 5) Stop: Last Fill: Quantity: Cum. Doses:	ADMIXTURE	) <di: 16:38 14:57</di: 	
DISCONTINUED IV PSJPATIENT1,ONE PID: 000-00-0001 DOB: 08/18/20 (80) *(1) Additives: POTASSIUM CHLORIDE 40 *(2) Solutions: 0.9% SODIUM CHLORIDE Duration: *(4) *(3) Infusion Rate: 100 ml/ *(5) Med Route: IV *(7) Schedule: (8) Admin Times: *(9) Provider: PSJPROV (10) Other Print: (11) Remarks : Entry By: PSJPROVIDER	Mar 20, 2001@16:38 Ward: 1 EAST Room-Bed: B-12 Order number: 65 MEQ 1000 ML Start: 03/19/01 hr *(( IDER,ONE [w]	Ht(cm): Wt(kg): Type: 11:30 5) Stop: Last Fill: Quantity: Cum. Doses:	ADMIXTURE	) <di: 16:38 14:57</di: 	
DISCONTINUED IV PSJPATIENT1,ONE PID: 000-00-0001 DOB: 08/18/20 (80) *(1) Additives: POTASSIUM CHLORIDE 40 *(2) Solutions: 0.9% SODIUM CHLORIDE Duration: *(4) *(3) Infusion Rate: 100 ml/ *(5) Med Route: IV *(7) Schedule: (8) Admin Times: *(9) Provider: PSJPROV (10) Other Print: (11) Remarks : Entry By: PSJPROVIDER Enter 22 for more	Mar 20, 2001@16:38 Ward: 1 EAST Room-Bed: B-12 Order number: 65 MEQ 1000 ML Start: 03/19/01 hr *(( IDER,ONE [w] ,ONE actions	Ht(cm): Wt(kg): Type: 11:30 5) Stop: Last Fill: Quantity: Cum. Doses: Entry Date:	( ADMIXTURE 03/20/01 03/19/01 2 43 03/19/01	) <di: 16:38 14:57</di: 	
DISCONTINUED IV PSJPATIENT1,ONE PID: 000-00-0001 DOB: 08/18/20 (80) *(1) Additives: POTASSIUM CHLORIDE 40 *(2) Solutions: 0.9% SODIUM CHLORIDE Duration: *(4) *(3) Infusion Rate: 100 ml/ *(5) Med Route: IV *(7) Schedule: (8) Admin Times: *(9) Provider: PSJPROV (10) Other Print: (11) Remarks : Entry By: PSJPROVIDER Enter 22 for more	Mar 20, 2001@16:38 Ward: 1 EAST Room-Bed: B-12 Order number: 65 MEQ 1000 ML Start: 03/19/01 hr *(( IDER,ONE [w] ,ONE actions	Ht(cm): Wt(kg): Type: 11:30 5) Stop: Last Fill: Quantity: Cum. Doses: Entry Date:	ADMIXTURE	) <di: 16:38 14:57</di: 	
DISCONTINUED IV PSJPATIENT1,ONE PID: 000-00-0001 DOB: 08/18/20 (80) *(1) Additives: POTASSIUM CHLORIDE 40 *(2) Solutions: 0.9% SODIUM CHLORIDE Duration: *(4) *(3) Infusion Rate: 100 ml/ *(5) Med Route: IV *(7) Schedule: (8) Admin Times: *(9) Provider: PSJPROV (10) Other Print: (11) Remarks : Entry By: PSJPROVIDER Enter 22 for more	Mar 20, 2001@16:38 Ward: 1 EAST Room-Bed: B-12 Order number: 65 MEQ 1000 ML Start: 03/19/01 hr *(( IDER,ONE [w] ,ONE actions	Ht(cm): Wt(kg): Type: 11:30 5) Stop: Last Fill: Quantity: Cum. Doses: Entry Date:	( ADMIXTURE 03/20/01 03/19/01 2 43 03/19/01	) <di: 16:38 14:57</di: 	
DISCONTINUED IV PSJPATIENT1,ONE PID: 000-00-0001 DOB: 08/18/20 (80) *(1) Additives: POTASSIUM CHLORIDE 40 *(2) Solutions: 0.9% SODIUM CHLORIDE Duration: *(4) *(3) Infusion Rate: 100 ml/ *(5) Med Route: IV *(7) Schedule: (8) Admin Times: *(9) Provider: PSJPROV (10) Other Print: (11) Remarks : Entry By: PSJPROVIDER	Mar 20, 2001@16:38 Ward: 1 EAST Room-Bed: B-12 Order number: 65 MEQ 1000 ML Start: 03/19/01 hr *(( IDER,ONE [w] ,ONE actions RN (Renew) OC (On Call) AL Activity Logs	Ht(cm): Wt(kg): Type: 11:30 5) Stop: Last Fill: Quantity: Cum. Doses: Entry Date:	( ADMIXTURE 03/20/01 03/19/01 2 43 03/19/01	) <di: 16:38 14:57</di: 	

When an action of DC (Discontinue) is taken on one child order that is part of a Complex Order, a message will display informing the user that the order is part of a Complex Order, and the user is prompted to confirm that the action will be taken on all of the associated child orders.

### **Example: Discontinue a Complex Order**

ACTIVE UNIT DOSE Feb 25, 2004@2	21:25:50 Page: 1 of 2
PSJPATIENT1, ONE Ward: 1 EAS	JT
PID: 000-00-0001 Room-Bed: B-12	Ht(cm): ()
DOB: 08/18/20 (80)	Wt(kg): ()
*(1)Orderable Item: ASPIRIN TAB	<din></din>
Instructions:	
*(2)Dosage Ordered: 650MG	
Duration:	*(3)Start: 03/26/01 14:40
*(4) Med Route: ORAL	*/F) c:
	*(5) Stop: 03/28/01 24:00
<pre>(6) Schedule Type: CONTINUOUS *(8) Schedule: ODAILY</pre>	
(9) Admin Times: 1440	
*(10) Provider: PSJPROVIDER,ONE [es]	
(11) Special Instructions:	
(II) Special inscructions.	
(12) Dispense Drug	U/D Inactive Date
ASPIRIN BUFFERED 325MG TAB	2
+ Enter ?? for more actions	
DC Discontinue ED (Edit)	AL Activity Logs
HD Hold RN Renew	
FL Flag VF (Verify)	
Select Item(s): Next Screen// <enter></enter>	
Select Item(s): Next Screen// DC Discontir	iue
This order is part of a complex order. If yo	
following orders will be discontinued too (u been reached).	inless the stop date has already
been reached).	
Press Return to continue <enter></enter>	
CAPTOPRIL TAB	C 03/26 03/27 N
Give: 25MG PO ODAILY	
~	
CAPTOPRIL TAB	C 03/26 03/29 N
Give: 100MG PO TID	
Press Return to continue <enter></enter>	
Do you want to discontinue this series of co	mplex orders? Yes//

## 4.5.2. Edit

This action allows modification of any field shown on the order view that is preceded by a number in parenthesis (#).

### **Example: Edit an Order**

ACTIVE UNIT DOSE	Sep 13, 2000 15:20:4	2 Pag	ge: 1 of 2
PSJPATIENT1,ONE	Ward: 1 EAST		
PID: 000-00-0001	Room-Bed: B-12	Ht(cm):	()
DOB: 08/18/20 (80)		Wt(kg):	()
*(1)Orderable Item: AMPICII	LIN CAP		
Instructions:			
*(2)Dosage Ordered: 500MG			
Duration:		*(3)Start:	09/07/00 15:00
*(4) Med Route: ORAL			
		*(5) Stop:	09/21/00 24:00
(6) Schedule Type: CONTINU	JOUS		
*(8) Schedule: QID			
(9) Admin Times: 01-09-1	5-20		
*(10) Provider: PSJPROV	/IDER,ONE [es]		
(11) Special Instructions:			
(12) Dispense Drug		U/D	Inactive Date
AMPICILLIN 500MG CAP		1	
+ Enter ?? for more	actions		
DC Discontinue EI	) Edit	AL Activity	/ Logs
HD Hold RM	I Renew		
FL (Flag) VE	7 Verify		
Select Item(s): Next Screen/	1		

If a field marked with an asterisk (*) to the left of the number is changed, the original order will be discontinued, and a new order containing the edited data will be created. The Stop Date/Time of the original order will be changed to the date/time the new edit order is accepted. The old and new orders are linked and may be viewed using the History Log function. When the screen is refreshed, the field(s) that was changed will now be shown in **blinking reverse video** and "This change will cause a new order to be created" will be displayed in the message window.

If the Dispense Drug or Orderable Item has a non-formulary status, this status will be displayed on the screen as "*N/F*" beside the Dispense Drug or Orderable Item.

**Note:** The first time a field marked with an asterisk (*) is selected for editing, if CPRS Provider Overrides and/or Pharmacist Interventions exist for the order, entering Y (Yes) at the prompt: "Order Check Overrides/Interventions exist for this order. Display? (Y/N)? Y//" displays the following:

Heading information first, followed by a summary of the Current CPRS Order Checks overridden by the Provider, as well as the Overriding Provider, plus title, Override Entered By, plus title, Date/Time Entered, and the Override Reason.

Example: Edit an Order with Provider Overrides/Interventions

```

 ** Current Provider Overrides for this order **
Overriding Provider: PSJPROVIDER, ONE (PROVIDER)
Override Entered By: PSJPROVIDER, ONE (PROVIDER)
 Date/Time Entered: 07/11/11 09:45
 Override Reason: testing functionality of PO & PI
 CRITICAL drug-drug interaction: TAMOXIFEN CITRATE 10MG TAB and WARFARIN NA
 (GOLDEN STATE) 1MG TAB [ACTIVE] - The concurrent use of tamoxifen or
 toremifene may increase the effects of anticoagulants. - Monograph Available
 SIGNIFICANT drug-drug interaction: TAMOXIFEN CITRATE 10MG TAB and
 THIORIDAZINE HCL 10MG TAB [UNRELEASED] - Concurrent use of inhibitors of CYP
 P-450-2D6 may decrease the effectiveness of tamoxifen in preventing breast
 cancer recurrence. Concurrent use of amiodarone or thioridazine may increase
 the risk of potentially life-threatening cardiac arrhythmias, including
 torsades de pointes. - Monograph Available
Press RETURN to Continue or '^' to Exit :

 ** Current Pharmacist Interventions for this order **
Intervention Date/Time: 07/11/11 09:50
Pharmacist: PSJPHARMACIST, ONE
 Drug: TAMOXIFEN CITRATE 10MG TAB
Instituted By: PHARMACY
Intervention: CRITICAL DRUG INTERACTION
Originating Package: INPATIENT
```

Once a Complex Order is made active, the following fields may not be edited:

- ADMINISTRATION TIME
- Any field where an edit would cause a new order to be created. These fields are denoted with an asterisk in the Detailed View of a Complex Order.

If a change to one of these fields is necessary, the Complex Order must be discontinued and a new Complex Order must be created.

(This page included for two-sided copying.)

### Example: Edit an Order (continued)

NON-VERIFIED UNIT DOSE	Sep 13, 2000 15:26:46	5 Pag	ge: 1 of 2	2
PSJPATIENT1,ONE	Ward: 1 EAST			
PID: 000-00-0001 Rc	oom-Bed: B-12	Ht(cm):	()	
DOB: 08/18/20 (80)		Wt(kg):	()	
*(1)Orderable Item: AMPICILLIN	N CAP			
Instructions:				
*(2)Dosage Ordered: 500MG				
Duration:		*(3)Start:	09/13/00 20:	
*(4) Med Route: ORAL				
		*(5) Stop:	09/27/00 24:00	
(6) Schedule Type: CONTINUOUS	S			
*(8) Schedule: QID				
(9) Admin Times: 01-09-15-2	20			
*(10) Provider: PSJPROVIDE	ER , ONE			
(11) Special Instructions:				
(12) Dispense Drug		U/D	Inactive Date	
AMPICILLIN 500MG CAP		1		
+ This change will caus	se a new order to be	created.		
ED Edit	AC ACCEPT			
Select Item(s): Next Screen//				

If the ORDERABLE ITEM or DOSAGE ORDERED fields are edited, the Dispense Drug data will not be transferred to the new order. If the Orderable Item is changed, data in the DOSAGE ORDERED field will not be transferred. New Start Date/Time, Stop Date/Time, Login Date/Time, and Entry Code will be determined for the new order. Changes to other fields (those without the asterisk) will be recorded in the order's activity log.

If the DISPENSE DRUG is edited, an entry in the order's activity log is made to record the change.

## 4.5.3. Verify

Orders must be accepted and verified before they can become active and are included on the pick list, BCMA VDL, etc. If AUTO-VERIFY is enabled for the nurse, new orders immediately become active after entry or finish (pending orders entered through CPRS). Orders verified by nursing prior to pharmacy verification are displayed on the profile under the active header marked with an arrow (->) to the right of the order number. When verify is selected and when the order has not been verified by the pharmacist, the nurse must enter any missing data and correct any invalid data before the verification is accepted.

When an action of VF (Verify) is taken on one child order that is part of a Complex Order, a message will display informing the user that the order is part of a Complex Order, and the user is prompted to confirm that the action will be taken on all of the associated child orders.

**Note:** Orders that have been accepted by the pharmacist will appear on the BCMA VDL if verified by a nurse.

**Note:** The ALLOW AUTO-VERIFY FOR USER field in the INPATIENT USER PARAMETERS file controls AUTO-VERIFY.

**Note:** The user will not be allowed to finish an order that contains a schedule that is considered to be non-standard. Schedules must be selected from the ADMINISTRATION SCHEDULE file, with the following exceptions:

- a. Schedule containing PRN: (Ex. TID PC PRN). If the schedule contains PRN, the base schedule must be in the ADMINISTRATION SCHEDULE file.
- b. Day of week schedules (Ex. MO-FR or MO-FR@0900)
- c. Admin time only schedules (Ex. 09-13)

If the Dispense Drug or Orderable Item has a non-formulary status, this status will be displayed on the screen as "*N/F*" beside the Dispense Drug or Orderable Item.

### **Example: Verify an Order**

1 0			
NON-VERIFIED UNIT DOSE	Sep 07, 2000 13:57:0	)3 Pa	nge: 1 of 2
PSJPATIENT1, ONE	Ward: 1 EAST		
PID: 000-00-0001	Room-Bed: B-12	Ht(cm):	()
DOB: 08/18/20 (80)		Wt(kg):	()
*(1)Orderable Item: PROPRAN	OLOL TAB		
Instructions:			
*(2)Dosage Ordered:			
Duration:		(3)Start:	09/07/00 17:00
*(4) Med Route: ORAL			
		(5) Stop:	09/21/00 24:00
(6) Schedule Type: CONTINU	OUS		
*(8) Schedule: QD			
(9) Admin Times: 17			
*(10) Provider: PSJPROVI	DER,ONE [es]		
(11) Special Instructions:			
(12) Dispense Drug		U/D	Inactive Date
PROPRANOLOL 10MG U/D		1	
+ Enter ?? for more	actions		
DC Discontinue ED	Edit	AL Activit	y Logs
HD (Hold) RN	(Renew)		
FL (Flag) VF	Verify		
Select Item(s): Next Screen/	/ VF		
a few moments, please	•		
Pre-Exchange DOSES:			
ORDER VERIFIED.			
Enter RETURN to continue or	'^' to exit:		

## 4.5.4. Hold

Only active orders may be placed on hold. Orders placed on hold will continue to show under the ACTIVE heading on the profiles until removed from hold. Any orders placed on hold through the pharmacy options cannot be released from hold using any of the CPRS options. An entry is placed in the order's Activity Log recording the user who placed/removed the order from hold and when the action was taken.

If the Dispense Drug or Orderable Item has a non-formulary status, this status will be displayed on the screen as "*N/F*" beside the Dispense Drug or Orderable Item.

Example: Place an Order on Hold

ACTIVE UNIT DOSE Feb 25, 2001@21:	25:50 Page: 1 of 2
PSJPATIENT1,ONE Ward: 1 EAST	
PID: 000-00-0001 Room-Bed: B-12	Ht(cm): ()
DOB: 08/18/20 (80)	Wt(kg): ()
*(1)Orderable Item: ASPIRIN TAB	<din></din>
Instructions:	
*(2)Dosage Ordered: 650MG	
Duration:	*(3)Start: 02/26/01 14:
*(4) Med Route: ORAL	
	*(5) Stop: 02/28/01 24:00
(6) Schedule Type: CONTINUOUS	
*(8) Schedule: QDAILY	
(9) Admin Times: 1440	
*(10) Provider: PSJPROVIDER,ONE [es]	
(11) Special Instructions:	
(10) Dimmer Dung	U/D Treating Date
(12) Dispense Drug	U/D Inactive Date
ASPIRIN BUFFERED 325MG TAB	U/DInactive Date2
ASPIRIN BUFFERED 325MG TAB + Enter ?? for more actions	2
ASPIRIN BUFFERED 325MG TAB + Enter ?? for more actions DC Discontinue ED Edit	
ASPIRIN BUFFERED 325MG TAB + Enter ?? for more actions DC Discontinue ED Edit HD Hold RN Renew	2
ASPIRIN BUFFERED 325MG TAB + Enter ?? for more actions DC Discontinue ED Edit HD Hold RN Renew FL Flag VF (Verify)	2
ASPIRIN BUFFERED 325MG TAB + Enter ?? for more actions DC Discontinue ED Edit HD Hold RN Renew	2
ASPIRIN BUFFERED 325MG TAB + Enter ?? for more actions DC Discontinue ED Edit HD Hold RN Renew FL Flag VF (Verify) Select Item(s): Next Screen// HD Hold	2 AL Activity Logs
ASPIRIN BUFFERED 325MG TAB + Enter ?? for more actions DC Discontinue ED Edit HD Hold RN Renew FL Flag VF (Verify) Select Item(s): Next Screen// HD Hold Do you wish to place this order 'ON HOLD'? Yes	2 AL Activity Logs
ASPIRIN BUFFERED 325MG TAB + Enter ?? for more actions DC Discontinue ED Edit HD Hold RN Renew FL Flag VF (Verify) Select Item(s): Next Screen// HD Hold Do you wish to place this order 'ON HOLD'? Yes NATURE OF ORDER: WRITTEN// <b><enter></enter></b> W	2 AL Activity Logs
ASPIRIN BUFFERED 325MG TAB + Enter ?? for more actions DC Discontinue ED Edit HD Hold RN Renew FL Flag VF (Verify) Select Item(s): Next Screen// HD Hold Do you wish to place this order 'ON HOLD'? Yes	2 AL Activity Logs
ASPIRIN BUFFERED 325MG TAB + Enter ?? for more actions DC Discontinue ED Edit HD Hold RN Renew FL Flag VF (Verify) Select Item(s): Next Screen// HD Hold Do you wish to place this order 'ON HOLD'? Yes NATURE OF ORDER: WRITTEN// <b><enter></enter></b> W COMMENTS:	2 AL Activity Logs
ASPIRIN BUFFERED 325MG TAB + Enter ?? for more actions DC Discontinue ED Edit HD Hold RN Renew FL Flag VF (Verify) Select Item(s): Next Screen// HD Hold Do you wish to place this order 'ON HOLD'? Yes NATURE OF ORDER: WRITTEN// <enter> W COMMENTS: 1&gt;TESTING</enter>	2 AL Activity Logs
ASPIRIN BUFFERED 325MG TAB + Enter ?? for more actions DC Discontinue ED Edit HD Hold RN Renew FL Flag VF (Verify) Select Item(s): Next Screen// HD Hold Do you wish to place this order 'ON HOLD'? Yes NATURE OF ORDER: WRITTEN// <b><enter></enter></b> W COMMENTS: 1>TESTING 2>	2 AL Activity Logs
ASPIRIN BUFFERED 325MG TAB + Enter ?? for more actions DC Discontinue ED Edit HD Hold RN Renew FL Flag VF (Verify) Select Item(s): Next Screen// HD Hold Do you wish to place this order 'ON HOLD'? Yes NATURE OF ORDER: WRITTEN// <enter> W COMMENTS: 1&gt;TESTING 2&gt; EDIT Option: . <enter></enter></enter>	2 AL Activity Logs // <enter> (Yes)</enter>

Notice that the order shows a status of "H" for hold in the right side of the Aspirin Tablet order below.

### Example: Place an Order on Hold (continued)

HOLD UNIT DOSE	Feb 25, 2001@21:27:	57 Da	re: 1 of	2
PSJPATIENT1, ONE	Ward: 1 EAST		90. 101	2
PID: 000-00-0001	Room-Bed: B-12	Ht(cm):		)
DOB: 08/18/20 (80)		Wt(kg):	(	)
*(1)Orderable Item: ASPIRIN	TAB		<	DIN>
Instructions:				
*(2)Dosage Ordered: 650MG Duration:		*(3)Start:	02/26/01 1	4:40
*(4) Med Route: ORAL		( - ,		
(6) Cabadula Trma: CONTINT	10110	*(5) Stop:	02/28/01 2	4:00
<pre>(6) Schedule Type: CONTINU *(8) Schedule: ODAILY</pre>	005			
(9) Admin Times: 1440				
*(10) Provider: PSJPROV (11) Special Instructions:	IDER,ONE [es]			
(11) special instructions.				
(12) Dispense Drug		U/D	Inactive Da	te
+ Enter ?? for more		2		
	(Edit)	AL Activit	y Logs	
HD Hold RN	(Renew)			
FL Flag Select Item(s): Next Screen/	VF (Verify) / <b><enter></enter></b>			
HOLD UNIT DOSE	Eab 25 2001021.20.	20 Da	~~· ) ~f	2
PSJPATIENT1, ONE	Feb 25, 2001@21:28: Ward: 1 EAST	20 Pa	ge: 2 of	2
PID: 000-00-0001	Room-Bed: B-12		(	)
DOB: 08/18/20 (80)		Wt(kg):	(	)
(7)Self Med: NO				
Entry By: PSJPROVIDER, ONE	En	try Date: 02/2	5/01 21:25	
(13) Comments:				
TESTING				
Datas 22 fair mana				
Enter ?? for more DC Discontinue ED		AL Activit	y Loqs	
HD Hold RN	(Renew)			
<pre>FL Flag Select Item(s): Quit// <ent< pre=""></ent<></pre>	VF (Verify)			
	017			
	Feb 25, 2001@21:30:	15 Pa	ge: 1 of	1
PSJPATIENT1,ONE PID: 000-00-0001	Ward: 1 EAST Room-Bed: B-12	Ht(cm):	(	)
DOB: 08/18/20 (80)		Wt(kg):		)
Sex: MALE		Admitted: 05/0	3/00	
Dx: TESTING CrCL: <not found=""></not>		nsferred: **** BSA (m2):		
	A C T I V E -			
1 ASPIRIN TAB Give: 650MG ORAL Q		C 02/26 02/2	8 Н	
<u></u>				
Enter ?? for more	actions			
PI Patient Information	SO Selec			
PU Patient Record Update Select Action: Quit//	NO NEW O	rder Entry		

### 4.5.5. Renew

Medication orders (referred to in this section as orders) that may be renewed include the following:

- All non-complex active Unit Dose and IV orders.
- Orders that have been discontinued due to ward transfer or treating specialty change.
- Expired orders containing an administration schedule (Unit Dose and scheduled IV orders) that have not had a scheduled administration time since the last BCMA action was taken.
- Expired orders not containing an administration schedule (continuous IV orders) that have had an expired status less than the time limit defined in the EXPIRED IV TIME LIMIT field in the PHARMACY SYSTEM file.

**Note**: Complex Orders may only be renewed if all associated child orders are renewable.

### **Renewing Orders with CPRS Overrides/Pharmacist Interventions**

When renewing an order, if CPRS Provider Overrides and/or Pharmacy Interventions exist for the order, entering Y (Yes) at the prompt: "Order Check Overrides/Interventions exist for this order. Display? (Y/N)? Y//" displays the heading information first, followed by a summary of the Current CPRS Order Checks overridden by the Provider.

If current Pharmacist Interventions exist, they will display with the following fields (if populated), Heading, Intervention Date/Time, Provider, Pharmacist, Drug, Instituted By, Intervention, Recommendation, and Originating Package.

Example: Renew an Order with Provider Overrides/Interventions

** Current Provider Overrides for this order **
Overriding Provider: PSJPROVIDER,ONE (PROVIDER)
Override Entered By: PSJPROVIDER,ONE (PROVIDER)
Date/Time Entered: 07/11/11 09:45
Override Reason: testing functionality of PO & PI
CRITICAL drug-drug interaction: TAMOXIFEN CITRATE 10MG TAB and WARFARIN NA
(GOLDEN STATE) 1MG TAB [ACTIVE] - The concurrent use of tamoxifen or
toremifene may increase the effects of anticoagulants. - Monograph Available
SIGNIFICANT drug-drug interaction: TAMOXIFEN CITRATE 10MG TAB and
THIORIDAZINE HCL 10MG TAB [UNRELEASED] - Concurrent use of inhibitors of CYP
P-450-2D6 may decrease the effectiveness of tamoxifen in preventing breast
cancer recurrence. Concurrent use of amiodarone or thioridazine may increase
the risk of potentially life-threatening cardiac arrhythmias, including

```
torsades de pointes. - Monograph Available

Press RETURN to Continue or '^' to Exit :

** Current Pharmacist Interventions for this order **

Intervention Date/Time: 07/11/11 09:50

Pharmacist: PSJPHARMACIST,ONE Drug: TAMOXIFEN CITRATE 10MG TAB

Instituted By: PHARMACY

Intervention: CRITICAL DRUG INTERACTION

Originating Package: INPATIENT
```

**Note:** When Renewing an Order in Inpatient Medications, if Current CPRS Provider Overrides do not exist and Pharmacist Interventions do exist for the order, the following displays:

```
** Current Provider Overrides for this order **
```

-----

No Provider Overrides to display

```
** Current Pharmacist Interventions for this order **
Intervention Date: 07/11/11 14:55
Provider: PSJPROVIDER,ONE Pharmacist: PSJPHARMACIST,ONE
Drug: WARFARIN NA (GOLDEN STATE) 1MG TAB
Instituted By: PHARMACY
Intervention: CRITICAL DRUG INTERACTION
Recommendation: OTHER Originating Package: INPATIENT
Other For Recommendation:
TEST INTERVENTION FOR CRITICAL DRUG-DRUG
```

## **Renewing Active Orders**

The following applies when the RN (Renew) action is taken on any order with a status of "Active":

- A new Default Stop Date/Time is calculated for the order using the same calculation applied to new orders. The starting point of the Default Stop Date/Time calculation is the date and time that the order was signed in CPRS or the date and time that the RN (Renew) action was taken in Inpatient Medications.
- The RN (Renew) action does not create a new order.
- The Start Date/Time is not available for editing when an order is renewed.

**Note**: Orders having a schedule type of One-Time or On Call must have a status of "Active" in order to be renewed.

(This page included for two-sided copying.)

## **Renewing Discontinued Orders**

IV and Unit Dose orders that have been discontinued, either through the (DC) Discontinue action or discontinued due to edit, cannot be renewed.

IV and Unit Dose medication orders that have been discontinued due to ward transfer or treating specialty change will allow the (RN) Renew action.

## **Renewing Expired Unit Dose Orders**

The following applies to expired Unit Dose orders having a schedule type of Continuous or PRN.

- 1. The RN (Renew) action will not be available on an order with a status of "Expired" if either of the following two conditions exist:
  - a. If the difference between the current system date and time and the last scheduled administration time is greater than the frequency of the schedule. This logic will be used for schedules with standard intervals (for example, Q7H).
  - b. If the current system date and time is greater than the time that the next dose is due. This logic is used for schedules with non-standard intervals (for example, Q6H 0600-1200-1800-2400).
- 2. A new Default Stop Date/Time is calculated for the order using the same calculation applied to new orders. The starting point of the Default Stop Date/Time calculation is the date and time that the order was signed in CPRS or the date and time that the RN (Renew) action was taken in Inpatient Medications.
- 3. The (RN) Renew action does not create a new order.
- 4. The Start Date/Time is not available for editing when an order is renewed.
- 5. The renewed order has a status of "Active."

## **Renewing Expired Scheduled IV Orders**

The following applies to only IV orders that have a scheduled administration time.

- 1. The RN (Renew) action is not available on a scheduled IV order with a status of "Expired" if either of the following two conditions exist:
  - a. If the difference between the current system date and time and the last scheduled administration time is greater than the frequency of the schedule. This logic is used for schedules with standard intervals (for example, Q7H).
  - b. If the current system date and time is greater than the time that the next dose is due. This logic is used for schedules with non-standard intervals (for example, Q6H 0600-1200-1800).
- 2. A new Default Stop Date/Time is calculated for the order using the same calculation applied to new orders. The starting point of the Default Stop Date/Time calculation is the date and time that the order was signed in CPRS or the date and time that the RN (Renew) action was taken in Inpatient Medications.
- 3. The RN (Renew) action does not create a new order.
- 4. The Start Date/Time is not available for editing when an order is renewed.
- 5. The renewed order has a status of "Active."

## **Renewing Expired Continuous IV Orders**

The following applies to IV orders that do not have a scheduled administration time.

- 1. For Continuous IV orders having a status of "Expired," the "Expired IV Time Limit" system parameter controls whether or not the RN (Renew) action is available. If the number of hours between the expiration date/time and the current system date and time is less than this parameter, the RN (Renew) action is allowed. This parameter has a range of 0 to 24 hours, and may be changed using the *PARameters Edit Menu* option.
- 2. If the RN (Renew) action is taken on a renewable continuous IV order, a new Default Stop Date/Time is calculated using existing Default Stop Date/Time calculations. The starting point of the Default Stop Date/Time calculation is the date and time that the order was signed in CPRS or the date and time that the RN (Renew) action was taken in Inpatient Medications.
- 3. The RN (Renew) action does not create a new order.
- 4. The Start Date/Time is not available for editing when an order is renewed.
- 5. The renewed order has a status of "Active."

## **Renewing Complex Orders**

When an action of RN (Renew) is taken on one child order that is part of a Complex Order, a message will display informing the user that the order is part of a Complex Order, and the user is prompted to confirm that the action will be taken on all of the associated child orders.



Only Complex Orders created with the conjunction AND will be available for renewal. Orders created by checking the "Give additional dose now" box in CPRS, when ordered in conjunction with a Complex Order, will not be available for renewal.

#### **Example: Renew a Complex Order**

ACTIVE UNIT DOSE	Feb 25, 2004@21:2	5:50 F	Page: 1 of 2
PSJPATIENT1, ONE	Ward: 1 EAST		
PID: 000-00-0001	Room-Bed: B-12	Ht(cm):	( )
DOB: 08/18/20 (80)	10000 200 2 12	Wt(kg):	
			,
*(1)Orderable Item: ASPIRIN	I TAB		<din></din>
Instructions:			
*(2)Dosage Ordered: 650MG			
Duration:		*(3)Start	2: 03/26/01 14:40
*(4) Med Route: ORAL			
		*(5) Stop	b: 03/28/01 24:00
(6) Schedule Type: CONTIN			
*(8) Schedule: QDAILS	2		
<pre>(9) Admin Times: 1440 *(10) Provider: PSJPRC</pre>	NUTLED ONE [ og]		
(11) Special Instructions			
(II) Special Inscructions			
(12) Dispense Drug		U/D	Inactive Date
ASPIRIN BUFFERED 325M	1G TAB	2	
+ Enter ?? for more			
DC Discontinue H	ED (Edit)	AL Acti	lvity Logs
	RN Renew		
FL Flag VF (Verify			
Select Item(s): Next Screen	n// <b>RN</b> Renew		
This order is part of a con	mlow order If you P	ENEW this order	the
following orders will be RE		ENEW CITES OFGET	che
for towing of delib will be ki			
Press Return to continue	<enter></enter>		
DIGOXIN TAB		C 03/26 03	3/29 A
Give: 200MG PO BID			
DIGOXIN TAB		C 03/26 03	V / DQ J
Give: 100MG PO TID		C 03/20 03	5/20 A
GIVE: IOUNG PO IID			
Press Return to continue	<enter></enter>		
RENEW THIS COMPLEX ORDER SE	CRIES? YES//		

### **Viewing Renewed Orders**

The following outlines what the user may expect following the renewal process:

- 1. The patient profile will contain the most recent renewal date in the Renewed field.
- 2. The patient detail will contain the most recent renewal date and time in the Renewed field.
- 3. The Activity Log will display the following:
  - ORDER EDITED activity, including the previous Stop Date/Time and the previous Provider (if a new Provider is entered at the time the order is renewed).
  - ORDER RENEWED BY PHARMACIST activity, including the pharmacist that renewed the order and the date and time that the RN (Renew) action was taken.

### Example: Renewed Order in Profile View

Inpatient Order Entry	Feb 25, 2004@21:25:50	Page: 1 of 1
PSJPATIENT1, ONE	Ward: 1 EAST	
PID: 000-00-0001	Room-Bed: B-12 Ht(cm):	
DOB: 08/18/20 (83)	Wt(kg):	()
Sex: MALE	Admitted:	05/03/00
Dx: TESTING	Last transferred:	* * * * * * *
CrCL: <not found=""></not>	BSA (m2):	
	A C T I V E	
1 ASPIRIN TAB 650 Give: 650MG PO QD		03/28 A 03/27
Enter ?? for more	actions	
PI Patient Information PU Patient Record Update Select Action: Quit// <b>1</b>	SO Select Order NO New Order Entry	У

<b>Example:</b>	Renewed	Order in	Detailed	Order	View
-----------------	---------	----------	----------	-------	------

ACTIVE UNIT DOSE	Feb 25, 2004@21:25	5:50 Page	e: 1 of 2
PSJPATIENT1,ONE	Ward: 1 EAST		
PID: 000-00-0001	Room-Bed: B-12	Ht(cm):	( )
DOB: 08/18/20 (80)		Wt(kg):	()
2021 00/10/20 (00/		ne(ng) ·	_ (/
*(1)Orderable Item: ASPIRIN	TAB		<din></din>
Instructions:			
*(2)Dosage Ordered: 650MG			
Duration:		*(3)Start: (	03/26/04 14:40
*(4) Med Route: ORAL		Renewed: (	03/27/04 11:00
		*(5) Stop: (	03/28/04 24:00
(6) Schedule Type: CONTINU	JOUS		
*(8) Schedule: QDAILY			
(9) Admin Times: 1440			
*(10) Provider: PSJPROV	VIDER ONE [eg]		
(11) Special Instructions:	(IDER, ONE [CS]		
(11) special instructions.			
(12) Dispense Drug		U/D	Inactive Date
ASPIRIN BUFFERED 325M	g tab	2	
+ Enter ?? for more	actions		
DC Discontinue EI	) (Edit)	AL Activit	ty Logs
	N Renew		
	F (Verify)		
	//		
Select Item(s): Next Screen,	//		
	//		
Select Item(s): Next Screen,		28.20 5	age: 2 of 2
Select Item(s): Next Screen, ACTIVE UNIT DOSE	Feb 25, 2004@21:	28:20 Pa	age: 2 of 2
Select Item(s): Next Screen, ACTIVE UNIT DOSE PSJPATIENT1,ONE	Feb 25, 2004@21: Ward: 1 EAST		-
Select Item(s): Next Screen, ACTIVE UNIT DOSE PSJPATIENT1,ONE PID: 000-00-0001	Feb 25, 2004@21:		-
Select Item(s): Next Screen, ACTIVE UNIT DOSE PSJPATIENT1,ONE	Feb 25, 2004@21: Ward: 1 EAST	28:20 Pa Ht(cm): Wt(kg):	-
Select Item(s): Next Screen, ACTIVE UNIT DOSE PSJPATIENT1,ONE PID: 000-00-0001 DOB: 08/18/20 (80) +	Feb 25, 2004@21: Ward: 1 EAST		-
Select Item(s): Next Screen, ACTIVE UNIT DOSE PSJPATIENT1,ONE PID: 000-00-0001	Feb 25, 2004@21: Ward: 1 EAST		-
Select Item(s): Next Screen, ACTIVE UNIT DOSE PSJPATIENT1,ONE PID: 000-00-0001 DOB: 08/18/20 (80) + (7)Self Med: NO	Feb 25, 2004@21: Ward: 1 EAST	Ht(cm): Wt(kg):	_ () _ ()
Select Item(s): Next Screen, ACTIVE UNIT DOSE PSJPATIENT1,ONE PID: 000-00-0001 DOB: 08/18/20 (80) +	Feb 25, 2004@21: Ward: 1 EAST		_ () _ ()
<pre>Select Item(s): Next Screen, ACTIVE UNIT DOSE PSJPATIENT1,ONE PID: 000-00-0001 DOB: 08/18/20 (80) + (7)Self Med: NO Entry By: PSJPROVIDER,ONE Renewed By: PSJPROVIDER,ONE</pre>	Feb 25, 2004@21: Ward: 1 EAST	Ht(cm): Wt(kg):	_ () _ ()
Select Item(s): Next Screen, ACTIVE UNIT DOSE PSJPATIENT1,ONE PID: 000-00-0001 DOB: 08/18/20 (80) + (7)Self Med: NO Entry By: PSJPROVIDER,ONE	Feb 25, 2004@21: Ward: 1 EAST	Ht(cm): Wt(kg):	_ () _ ()
<pre>Select Item(s): Next Screen, ACTIVE UNIT DOSE PSJPATIENT1,ONE PID: 000-00-0001 DOB: 08/18/20 (80) + (7)Self Med: NO Entry By: PSJPROVIDER,ONE Renewed By: PSJPROVIDER,ONE</pre>	Feb 25, 2004@21: Ward: 1 EAST	Ht(cm): Wt(kg):	_ () _ ()
<pre>Select Item(s): Next Screen, ACTIVE UNIT DOSE PSJPATIENT1,ONE PID: 000-00-0001 DOB: 08/18/20 (80) + (7)Self Med: NO Entry By: PSJPROVIDER,ONE Renewed By: PSJPROVIDER,ONE (13) Comments:</pre>	Feb 25, 2004@21: Ward: 1 EAST	Ht(cm): Wt(kg):	_ () _ ()
<pre>Select Item(s): Next Screen, ACTIVE UNIT DOSE PSJPATIENT1,ONE PID: 000-00-0001 DOB: 08/18/20 (80) + (7)Self Med: NO Entry By: PSJPROVIDER,ONE Renewed By: PSJPROVIDER,ONE (13) Comments:</pre>	Feb 25, 2004@21: Ward: 1 EAST	Ht(cm): Wt(kg):	_ () _ ()
<pre>Select Item(s): Next Screen, ACTIVE UNIT DOSE PSJPATIENT1,ONE PID: 000-00-0001 DOB: 08/18/20 (80) + (7)Self Med: NO Entry By: PSJPROVIDER,ONE Renewed By: PSJPROVIDER,ONE (13) Comments:</pre>	Feb 25, 2004@21: Ward: 1 EAST	Ht(cm): Wt(kg):	_ () _ ()
<pre>Select Item(s): Next Screen, ACTIVE UNIT DOSE PSJPATIENT1,ONE PID: 000-00-0001 DOB: 08/18/20 (80) + (7)Self Med: NO Entry By: PSJPROVIDER,ONE Renewed By: PSJPROVIDER,ONE (13) Comments:</pre>	Feb 25, 2004@21: Ward: 1 EAST Room-Bed: B-12	Ht(cm): Wt(kg):	_ () _ ()
Select Item(s): Next Screen, ACTIVE UNIT DOSE PSJPATIENT1,ONE PID: 000-00-0001 DOB: 08/18/20 (80) + (7)Self Med: NO Entry By: PSJPROVIDER,ONE Renewed By: PSJPROVIDER,ONE (13) Comments: TESTING Enter ?? for more	Feb 25, 2004@21: Ward: 1 EAST Room-Bed: B-12	Ht(cm): Wt(kg):	) () /25/04 21:25
Select Item(s): Next Screen, ACTIVE UNIT DOSE PSJPATIENT1,ONE PID: 000-00-0001 DOB: 08/18/20 (80) + (7)Self Med: NO Entry By: PSJPROVIDER,ONE Renewed By: PSJPROVIDER,ONE (13) Comments: TESTING Enter ?? for more DC Discontinue EI	Feb 25, 2004@21: Ward: 1 EAST Room-Bed: B-12	Ht(cm): Wt(kg): Entry Date: 03,	) () /25/04 21:25
Select Item(s): Next Screen, ACTIVE UNIT DOSE PSJPATIENT1,ONE PID: 000-00-0001 DOB: 08/18/20 (80) + (7)Self Med: NO Entry By: PSJPROVIDER,ONE Renewed By: PSJPROVIDER,ONE (13) Comments: TESTING Enter ?? for more DC Discontinue EI	Feb 25, 2004@21: Ward: 1 EAST Room-Bed: B-12	Ht(cm): Wt(kg): Entry Date: 03,	) () /25/04 21:25
Select Item(s): Next Screen, ACTIVE UNIT DOSE PSJPATIENT1,ONE PID: 000-00-0001 DOB: 08/18/20 (80) + (7)Self Med: NO Entry By: PSJPROVIDER,ONE Renewed By: PSJPROVIDER,ONE (13) Comments: TESTING Enter ?? for more DC Discontinue EI	Feb 25, 2004@21: Ward: 1 EAST Room-Bed: B-12	Ht(cm): Wt(kg): Entry Date: 03,	) () /25/04 21:25

## **Discontinuing a Pending Renewal**

When a pharmacist attempts to discontinue a pending renewal, the following message displays.

This order is in a pending status. If this pending order is discontinued, the original order will still be active.

If this occurs, a pharmacist may discontinue a pending order, both orders, or exit the discontinue function. When a pending renewal is discontinued, the order will return to its previous status.

### **Orders That Change Status During Process of Renew**

Orders that are active during the renewal process but become expired during the pharmacy finishing process follow the logic described in Renewing Expired Unit Dose Orders, Renewing Expired Scheduled IV Orders, and Renewing Expired Continuous IV Orders.

### 4.5.6. Activity Log

This action allows viewing of a long or short activity log, dispense log, history log, or instructions history of the order. A short activity log only shows actions taken on orders and does not include field changes. The long activity log shows actions taken on orders and does include the requested Start and Stop Date/Time values. If a history log is selected, it will find the first order, linked to the order where the history log was invoked. Then the log will display an order view of each order associated with it, in the order that they were created. If an instructions history log is selected, it will find the first order linked to the order where the history log was invoked from, then show each incremental change to the instructions in the order they were created. When a dispense log is selected, it shows the dispensing information for the order.

### **Example: Activity Log**

ACTIVE UNIT DOSE Sep 21, 2000 12:44:25 Page: 1 of 2 PSJPATIENT1, ONE Ward: 1 EAST Ht(cm): _ PID: 000-00-0001 Room-Bed: B-12 DOB: 08/18/20 (80) Wt(kg): *(1)Orderable Item: AMPICILLIN CAP Instructions: *(2)Dosage Ordered: 500MG Duration: *(3)Start: 09/07/00 15:00 *(4) Med Route: ORAL *(5) Stop: 09/21/00 24:00 (6) Schedule Type: CONTINUOUS *(8) Schedule: QID (9) Admin Times: 01-09-15-20 *(10) Provider: PSJPROVIDER,ONE [es] (11) Special Instructions: (12) Dispense Drug U/D Inactive Date AMPICILLIN 500MG CAP 1 Enter ?? for more actions 
 Provide the second s AL Activity Logs Select Item(s): Next Screen// AL Activity Logs 1 - Short Activity Log 2 - Long Activity Log 3 - Dispense Log 4 - History Log 5 - Instructions History Select LOG to display: 2 Long Activity Log Date: 09/07/00 14:07 User: PSJPHARMACIST, ONE Activity: ORDER VERIFIED BY PHARMACIST Date: 09/07/00 14:07 User: PSJPHARMACIST, ONE Activity: ORDER VERIFIED Field: Requested Start Date Old Data: 09/07/00 09:00 Date: 09/07/00 14:07 User: PSJPHARMACIST.ONE Activity: ORDER VERIFIED

Field: Requested Stop Date Old Data: 09/07/00 24:00

Enter RETURN to continue or '^' to exit:

(This page included for two-sided copying.)

# 4.5.7. Finish

Nurses who hold the PSJ RNFINISH key will have the ability to finish and verify Unit Dose orders placed through CPRS.

Nurses who hold the PSJI RNFINISH key will have the ability to finish and verify IV orders placed through CPRS.

When an order is placed or renewed by a provider through CPRS, the nurse or pharmacist needs to finish and/or verify this order. The same procedures are followed to finish the renewed order as to finish a new order with the following exceptions:

The PENDING RENEWAL orders may be speed finished from within the Unit Dose *Order Entry* option. The user may enter an **SF**, for speed finish, at the "Select ACTION:" prompt and then select the pending renewals to be finished. A prompt is issued for the Stop Date/Time. This value is used as the Stop Date/Time for the pending renewals selected. All other fields will retain the values from the renewed order.

**Note:** Order Checks happen during the finish process – refer to the <u>Notes and Screen</u> <u>Example</u> below.

When an action of FN (Finish) is taken on one child order that is part of a Complex Order, a message will display informing the user that the order is part of a Complex Order, and the user is prompted to confirm that the action will be taken on all of the associated child orders.



**Note:** Complex orders cannot be speed finished because it may not be appropriate to assign the same stop date to all components of a complex order.

### Example: Complex Unit Dose Orders with Overlapping Administration Times

When finishing (FN) a complex unit dose drug order with overlapping admin times, after you select the order, a warning message is displayed with the warning and the overlapping admin times.

```
WARNING
The highlighted admin times for these portions of this complex order overlap.
Part 1 has a schedule of BID and admin time(s) of 10-22.
AND
Part 2 has a schedule of QDAY and admin time(s) of 10.
Please ensure the schedules and administration times are appropriate.
Press Return to continue...
Enter ?? for more actions
PI Patient Information SO Select Order
PU Patient Record Update NO New Order Entry
```

To finish the order, you must correct the order so that there are no overlapping admin times.

**Note:** When finishing an order, if CPRS Order Checks/Provider Overrides and Pharmacist Interventions exist, they will display during the finish process. Heading information displays first, followed by a summary of the Current CPRS Order Checks overridden by the Provider, as well as the Overriding Provider, plus title, Override Entered By, plus title, Date/Time Entered, and the Override Reason.

Example: Finish an Order with Provider Overrides/Interventions

Select Action: Next Screen//

```
** Current Provider Overrides for this order **
Overriding Provider: PSJPROVIDER,ONE (PROVIDER)
Override Entered By: PSJPROVIDER,ONE (PROVIDER)
Date/Time Entered: 07/11/11 17:40
 Override Reason: Provider gave permission to administer

CRITICAL drug-drug interaction: METRONIDAZOLE 250MG TAB and WARFARIN NA
(GOLDEN STATE) 1MG TAB [ACTIVE] - Concurrent use of anticoagulants with
metronidazole or tinidazole may result in reduced prothrombin activity and/or
increased risk of bleeding. - Monograph Available
```



**Note:** If no Current CPRS Provider Overrides were entered at the time the order was created in CPRS, they will NOT display during finishing, and no heading or messages will display when finishing the Pending order in Inpatient Medications.

(This page included for two-sided copying.)

### Example: Finish an Order Without a Duration

PENDING IV (ROUTINE)	Sep 07, 2000 16:11:42	Page: 1 of	2
PSJPATIENT1, ONE	Ward: 1 EAST		
PID: 000-00-0001	Room-Bed: B-12 Ht(cm	n): ()	
DOB: 08/18/20 (80)	Wt(kg	1): ()	
(1) Additives:		Type:	
(2) Solutions:		туре.	
Duration:	(4)	Start: *******	
(3) Infusion Rate:			
*(5) Med Route: IVPB		START: 09/07/00 09:00 Stop: *******	
*(7) Schedule: QID		Fill: ******	
(8) Admin Times: 01-09-15		tity: 0	
<pre>*(9) Provider: PSJPROVI *(10)Orderable Item: AMPICILL</pre>		oses:	
Instructions:			
(11) Other Print:			
Provider Comments: THIS IS			
+ Enter ?? for more a DC Discontinue FL	(Flag)		
ED Edit FN	Finish		
Select Item(s): Next Screen//			
COMPLETE THIS ORDER AS IV OR		1170	
Copy the Provider Comments in IV TYPE: <b>PB</b>	to other print into? ies//	YES	
CHOOSE FROM:			
A ADMIXTURE			
C CHEMOTHERA H HYPERAL	22		
P PIGGYBACK			
S SYRINGE			
Enter a code from the list ab Select one of the follow			
A ADMIXTURE	ing.		
C CHEMOTHER	APY		
H HYPERAL P PIGGYBACK			
	TYPE: <b>P</b> IGGYBACK		
**AUTO STOP 7D			
This patient is already recei	ving an order for the follo	wing drug in the same	
class as AMPICILLIN INJ 2GM:			
AMPICILLIN CAP	C 09/07	09/21 A	
Give: 500MG PO QID			
Do you wish to continue enter	ing this order? $NO// \mathbf{v}$		
Select ADDITIVE: AMPICILLIN//	-		
ADDITIVE: AMPICILLIN// <ente< td=""><td></td><td>_</td><td></td></ente<>		_	
Restriction/Guideline(s) exis Dispense Drug Text:	C. DISPIAY? : (N/D): No//	ע	
Refer to PBM/MAP PUD tre	atment guidelines		
RESTRICTED TO NEUROLOGY			
(The units of strength for th Strength: 1 GM	is additive are in GM)		
Select ADDITIVE: <enter></enter>			
Select SOLUTION: 0.9			
1 0.9% NACL	500 ML		
2 0.9% NACL	100 ML		
3 0.9% NACL	50 ML		
4 0.9% NaCl	250 ML		
BT			
CHOOSE 1-4: 2 0.9% NACL INFUSION RATE: <b><enter></enter></b>	100 ML		
	report cont:	inues	

- B

**Note**: When the CPRS patch, OR*3*141, is installed on the user's system <u>AND</u> the order is electronically signed through the CPRS package, the electronically signed abbreviation, [es], will appear next to the Provider's Name on the order.

### **Example: Finish an Order Without a Duration (continued)**

PENDING IV (ROUTINE) Sep 07, 2000 16:23:46 Page: 1 of 2 Ward: 1 EAST PSJPATIENT1, ONE PID: 000-00-0001 Room-Bed: B-12 Ht(cm): DOB: 08/18/20 (80) Wt(kg): _ (1) Additives: Type: PIGGYBACK <DIN> AMPICILLIN 1 GM (2) Solutions: 0.9% NACL 100 ML Start: 09/07/00 15:00 Duration: (4) (3) Infusion Rate: REQUESTED START: 09/07/00 09:00 Med Route: IVPB *(5) (6) Stop: 09/14/00 16:54 Last Fill: ******* *(7) Schedule: OID (8) Admin Times: 01-09-15-20 Quantity: 0 Cum. Doses: *(9) Provider: PSJPROVIDER,ONE [es] *(10)Orderable Item: AMPICILLIN INJ Instructions: (11) Other Print: THIS IS AN INPATIENT IV EXAMPLE. Enter ?? for more actions AC Accept ED Edit Select Item(s): Next Screen// AC Orderable Item: AMPICILLIN INJ Give: IVPB QID 0001 1 EAST 09/07/00 PSJPATIENT1, ONE B-12 AMPICILLIN 1 GM 0.9% NACL 100 ML Dose due at: _ THIS IS AN INPATIENT IV EXAMPLE QID 01-09-15-20 M2*** Fld by: ____ Chkd by: _ 1[1] Start date: SEP 7,2000 15:00 Stop date: SEP 14,2000 16:54 Is this O.K.? YES// <Enter>

The Requested Start date/time value is added to the order view to indicate the date/time requested by the provider to start the order. This date/time is the CPRS expected first dose when no duration is received from CPRS.

### Example: Finish an Order With a Duration

PAJATINNTI,ONE     Ward: 1 EAST       PDI: 00:0-0001     Room-Bed: B-12     Ht(cm):()       (1) Additives:     Type:       (2) Solutions:     Duration: 10 DAYS     (4) Start: *******       (3) Infinition Rate:     (6) Stop: ********       *(5) Med Rote: DDP (15:0)     Quantity: 0       *(7) Schedule: OD (20:0)     Quantity: 0       *(9) Provide: DENEROVIDER.ONE [ce]     Cum. Doces:       *(10) Ordership: ExtENDUCILIN INN     Cum. Doces:       *(11) Other Prin::     Provide: DENEROVIDER.ONE [ce]       Provide: Comments: THIS IS AN INPATIENT IV EXAMPLE.     *       * For ther? for more actions     Cum. Doces:       CD Discontinue     FL [Flag]       Select Item(s): Hext Screen// FN Finish       Select Tem(s): NEXT SCREWERS IV OR UNT DOSE: IV// TV       Complete Trins:     Complete Print:       Provide: Comments Into Other Print Info? Yes// YES       UT TYPE: PROVIDE: A ADMIXTURE       C CHEMPONIERAPY       H HYDERAL       S STRINGE       Enter a code from the list above.       Select one of the following:       A ADMIXTURE       C CHEMPONIERAPY       H HYDERAL       S STRINGE       IV TYPE: PIOGYBACK       *ANDIXTORE       MAPICILLIN CAP       Give: SOMM FO QID       C OSYOT 0	PENDING IV (ROUTINE) Sep 07, 2000 16:11:42 Page: 1 of 2
DOR: 08/18/20 (80) Wt(kg):	PSJPATIENT1,ONE Ward: 1 EAST
DOR: 08/18/20 (80) Wt(kg):	
<pre>(1) Additives: Type: (2) Solutions: Duration: 10 DAYS (4) Start: ************************************</pre>	
<pre>(2) Solutions: Duration: 10 DAYS (4) Start: ************************************</pre>	
<pre>(2) Solutions: Duration: 10 DAYS (4) Start: ************************************</pre>	(1) Additives: Type:
Duration: 10 DAYS (4) Start: ******* (3) Infusion Rate: *(5) Med Route: IVPB (6) Stop: ******* *(7) Schedule: QD Last Fill: ******* (8) Admin Times: 01-09-15-20 Quantity: 0 (8) Admin Times: 01-09-15-20 Quantity: 0 (9) Provider: SPUROVIDER.OWE [es] Cum. Doses: *(10)Orderable Item: AMPICILLIN IN Instructions: (11) Other Print: Provider Comments: THIS IS AN INPATIENT IV EXAMPLE. * Enter ?? for more actions DC Discontinue FL (Flag) ED Edit FN Finish Sclect Item(s): Next Serven// FN Finish Sclect Item(s): Next Serven// FN Finish COMPLETE THIS ORDER AS IV OR UNIT DOSE? TV// TV Copy the Provider Comments into Other Print Info? Yes// YES IV TYPE: PB CROSE FROM:	
<pre>(3) Influsion Rate: (5) Med Route: IVPB (6) Stop: ******** *(7) Schedule: QID Last Fill: ******** *(7) Schedule: QID Quantity: 0 *(8) Admin Times: 0.10-0.15-20 Quantity: 0 *(9) Provider: PSJREVUDER, ONE (eg] Cum. Doses: *(10) Order Print: Provider Comments: THIS IS AN INPATIENT IV EXAMPLE. * Enter ?? for more actions DC Discontinue FL (Flag) ED Rdit FN Finish Select ADDITUKE: MATTING TO SE? TV// TV Copy the Provider Comments into Other Print Info? Yes// YES IV YTPE: PB CHOOSE FROM: A ADMIXTURE C CHEMOTHERAPY H HYPERAL P FIGGYBACK S SYRINGE Enter a code from the list above. Select one of the following: A ADMIXTURE C CHEMOTHERAPY H HYPERAL P FIGGYBACK **AUTO STOP 7D** This patient is already receiving an order for the following drug in the same class as AMPICILLIN NJ ZGM: AMPICILLIN CAP C 09/07 09/21 A Give: 500MG PO GID P you wish to continue entering this order? NO// Y Select ADDITIVE: MPICILLIN// <shter> Refer to PBM/MAP FUD treatment guidelines RESTRICTED TO NUROLOGY (The units of strength for this additive are in GM) Strength: I GM Select ADDITIVE: (Shter&gt; </shter></pre>	
<pre>*(5) Med Route: IVPB (6) Stop: ******** (7) Schedule: QD Last Fill: ******** (8) Admin Times: 01-09-15-20 Quantity: 0 (8) Admin Times: 01-09-15-20 Quantity: 0 (9) Provide: CSUPROVIDER, NONE [es] Cum. Doses: *(10)Orderable Item: AMPICILLIN INN Instructions: (11) Other Print: Provide: Comments: THIS IS AN INPATIENT IV EXAMPLE. * Enter ?? for more actions DC Discontinue FL [71ag) ED Rdit FN Finish Select Item(s): Next Screent/FRM Finish COMPLETE THIS ORDER AS IV OR UNIT DOS? IV// IV Copy the Provide: Comments into Other Print Info? Yes// YES IV TYPE: PB CHOOSE FROM:</pre>	
<pre>*(7) Schedule: QID Last Fill: ***********************************</pre>	
<pre>(8) Admin Times: 01-09-15-20 Quantity: 0 *(9) Frovide: FOSTREOUTER.ONE [es] Cum. Doses: *(10)Orderable Item: AMPICILLIN INT Instructions: (11) Other Print: Provide: Comments: THIS IS AN INPATIENT IV EXAMPLE. * Enter ?? for more actions DC Discontinue FL (Flag) ED Ed ati FN Finish Select Item(s): Next Screen// FW Finish COMPLETE THIS ORDER AS IV OR UNIT DOSE? IV// IV Copy the Provide: Comments into Other Print Info? Yes// YES IV TYPE: PB CHOOSE FROM:</pre>	
*(9) Provide: PSOTECOTDER.ONE [es] Cum. Doses: *(10)orderable them: AWPICILLIN INT Instructions: (11) Other Print: Provider Comments: THIS IS AN INPATIENT IV EXAMPLE. * Enter ?? for more actions DC Discontinue FL (Flag) DE Balt FN Printsh Select Item(s): Next Screen// FN Pinish COMPLETE THIS ORDER AS IV OR UNIT DOSE? IV// TV Copy the Provider Comments into Other Print Info? Yes// YES IV TYPE: PI CODY the Provider Comments into Other Print Info? Yes// YES IV TYPE: PIGETBACK S STRINGE Enter a code from the list above. Select one of the following: A ADMIXTURE C CHEMOTHERAPY H HYPERAL P PIGETBACK S SYRINGE IV TYPE: PIGGYBACK S SYRINGE IV TYPE: PIGGYBACK **AUTO STOP 7D** This patient is already receiving an order for the following drug in the same class as AMPICILLIN CAP C 09/07 09/21 A Give: 5500MS FO QID Do you wish to continue entering this order? NO// Y Select ADDITIVE: AMPICILLIN/ <chter> Refer to PEM/MAP PUD treatment guidelines RESTRICED TO NEWLONDONG (The units of strength for this additive are in GM) Strength: I GM Select ADDITIVE: <smter></smter></chter>	
*(10)Orderable Item: AMDICILIN INT Instructions: (11) Other Print: Provider Comments: THIS IS AN INPATIENT IV EXAMPLE. + Enter ?? for more actions ED Biscontinue FL (Flag) ED Biscontinue FL (Flag) ED Biscontinue FL (Flag) ED Bisconter FN Finish Select Item(s): Next Screen//FN Finish Select Item(s): Next Screen//FN FOSE? IV// IV COPy the Provider Comments into Other Print Info? Yes// YES IV TYPE: PB CROOSE FROM: A ADMIXTURE C CHEMOTHERAPY H HYPERAL P PIGYBACK S SYRINGE Enter a code from the list above. Select one of the following: A ADMIXTURE C CHEMOTHERAPY H HYPERAL P PIGYBACK S SYRINGE IV TYPE: PIGYBACK **AUTO STOP 7D** This patient is already receiving an order for the following drug in the same class as AMPICILLIN INJ ZGM: AMPICILLIN CAP C 09/07 09/21 A Give: SOUME FO QID Do you wish to continue entering this order? NO// Y Select ADDITIVE: AMPICILLIN/ KENter> ADDITIVE: XMPICILLIN/ KENter> Refer to PEM/MAP PUD treatment guidelines RESTRICED TO NEUROLOGY (The units of strength for this additive are in GM) Strength: I GM Select ADDITIVE: <snter></snter>	
Instructions: Provider Comments: THIS IS AN INPATIENT IV EXAMPLE. Provider Comments: THIS IS AN INPATIENT IV EXAMPLE. There ?? for more actions DC Discontinue FL (Flag) ED Edit FN Finish Select Item(s): Next Screen//FN Finish COMPLETE THIS ORDER AS IV OR UNIT DOSS? IV// TV Copy the Provider Comments into Other Print Info? Yes// YES IV TYPE: PB CHOOSE FROM: A ADMIXTURE C CHEMOTHERAPY H HYPERAL P PIGGYBACK S SYRINGE Enter a code from the list above. Select one of the following: A ADMIXTURE C CHEMOTHERAPY H HYPERAL P PIGGYBACK S SYRINGE IV TYPE: PIGGYBACK S SYRINGE IV TYPE: PIGGYBACK **AUTO STOP 7D** This patient is already receiving an order for the following drug in the same class as AMPICILLIN INJ 2CM: AMPICILLIN CAP C 09/07 09/21 A Give: 500M6 PO QID Do you wish to continue entering this order? NO// Y Select ADDITIVE: MMICILLIN// CENter> Refer to PEM/MAP PUD treatment guidelines RESTRUCTED TO NEWROLOGY (The units of strength for this additive are in GM) Strength: 1 GM	
<pre>(11) Other Print: Provider Comments: INIESISM INPATIENT IV EXAMPLE. * Enter ?? for more actions DC Discontinue FL (Flag) ED Edit FN Finish Select Ltem(s): Next Screen// TN Finish COMPLETE THIS ORDER AS IV OR UNIT DOSE? IV// IV Copy the Provider Comments into Other Print Info? Yes// YES IV TYPE: PB CROOSE FROM: A ADMIXTURE C CHEMOTHERAPY H HYPERAL P PIGGYBACK S SYRINGE Enter a code from the list above. Select one of the following: A ADMIXTURE C CHEMOTHERAPY H HYPERAL P PIGGYBACK S SYRINGE IV TYPE: PIGGYBACK **AUTO STOP 7D** This patient is already receiving an order for the following drug in the same class as AMPICILLIN IN J 2GN: A AMPICILLIN / CENter&gt; Do you wish to continue entering this order? NO// Y Select ADDITIVE: AMPICILLIN// CENter&gt; Restriction/Guideline(s) exist. Display? : (N/D): No// D Dispense Drug Text: Refer to PEM/MAP PUD treatment guidelines RESTRICTED TO NEWLOADS (The units of strength for this additive are in GM) Strength: 1 GM Select ADDITIVE: CENter&gt;</pre>	
<pre>provider Comments: THIS IS AN INPATIENT IV EXAMPLE.</pre>	
<pre>+ Enter ?? for more actions DC Discontinue FL (Plag) ED Edit FN Finish Select item(s): Next Screen// FN Finish COMPLETE THIS ORDER AS IV OR UNIT DOSE? IV// IV COpy the Provider Comments into Other Print Info? Yes// YES IV TYPE: PB CHOOSE FROM:</pre>	
DC Discontinue FL (Plag) ED Edit FN Finish Select Item(s): Next Screen// FN Finish COMPLETE THIS ORDER AS IV OR UNIT DOSE? IV// IV COpy the Provider Comments into Other Print Info? Yes// YES IV TYPE: PB CROSE FROM: A ADMIXITURE C CHEMOTHERAPY H HYPERAL P FIGGYBACK S STRINGE Enter a code from the list above. Select one of the following: A ADMIXITURE C CHEMOTHERAPY H HYPERAL P FIGGYBACK S STRINGE IV TYPE: PIGGYBACK **AUTO STOP TD** This patient is already receiving an order for the following drug in the same class as AMFICILLIN INJ 20M: AMFICILLIN CAP C 09/07 09/21 A Give: 500MG PO QID Do you wish to continue entering this order? NO// Y Select ADDITIVE: AMFICILLIN// <enter> ADDITIVE: AMFICILLIN// <enter> ADDITIVE: AMFICILLIN// <enter> ADDITIVE: AMFICILLIN// <enter> ADDITIVE: AMFICILLIN// <enter> Refer to PBM/MAP PUD treatment guidelines RESTRICTED TO NEUROLOGY (The units of strength for this additive are in GM) Strength: 1 GM Select ADDITIVE: <enter></enter></enter></enter></enter></enter></enter>	
ED Edit FN Finish Select item(s): Next Screen// FN Finish COMPLETE THIS ORDER AS IV OR UNIT DOSE? IV// IV Copy the Provider Comments into Other Print Info? Yes// YES VI TYPE: PB CHOOSE FROM: A ADMIXITURE C CHEMOTHERAPY H HYPERAL P FIGGYBACK S SYRINGE Enter a code from the list above. Select one of the following: A ADMIXITURE C CHEMOTHERAPY H HYPERAL P FIGGYBACK S SYRINGE IV TYPE: PIGGYBACK **AUTO STOP 7D** This patient is already receiving an order for the following drug in the same class as AMPICILLIN INJ 20M: AMPICILLIN CAP C 09/07 09/21 A Give: 500MG PO QID Do you wish to continue entering this order? NO// Y Select ADDITIVE: AMPICILLIN// <anter> ADDITIVE: MPICILLIN// <anter> ADDITIVE: MPICILLIN// <anter> ADDITIVE: MPICILLIN// <anter> Restriction/Guideline(s) exist. Display? : (N/D): No// D Dispense Drug Text: Refer to PBM/MAP PUD treatment guidelines RESTRICTED TO NEUROLOGY (The units of strength for this additive are in GM) Strength: 1 GM Select ADDITIVE: <enter></enter></anter></anter></anter></anter>	
Select ltem(s): Next Screen// FN Finish COMPLETE THIS ORDER AS IV OR UNIT DOSE? IV// IV COpy the Provider Comments into Other Print Info? Yes// YES IV TYPE: PB CHOOSE FROM: A ADMIXTURE C CHEMOTHERAPY H HYPERAL P PIGGYBACK S SYRINCE Enter a code from the list above. Select one of the following: A ADMIXTURE C CHEMOTHERAPY H HYPERAL P PIGGYBACK S SYRINGE IV TYPE: PIGGYBACK S SYRINGE IV TYPE: PIGGYBACK **AUTO STOP 7D** This patient is already receiving an order for the following drug in the same class as AMPICILLIN INJ 2GM: MPICILLIN CAP C 09/07 09/21 A Give: 500MG PO QID Do you wish to continue entering this order? NO// Y Select ADDITIVE: AMPICILLIN// CEnter> ADDITIVE: MPICILLIN// CEnter> ADDITIVE: MPICILLIN// CEnter> Restriction/Guideline(s) exist. Display? : (N/D): No// D Dispense Drug Text: Refer to PEM/MAP PUD treatment guidelines RESTRICTED TO NEUROLOGY (The units of strength for this additive are in GM) Strength: 1 GM Select ADDITIVE: <enter></enter>	
COMPLETE THIS ORDER AS IV OR UNIT DOSE? IV// IV Copy the Provider Comments into Other Print Info? Yes// YES IV TYPE: PB CROOSE FROM: A ADMIXTURE C CHEMOTHERAPY H HYPERAL P PIGGYBACK S SYRINGE Enter a code from the list above. Select one of the following: A ADMIXTURE C CHEMOTHERAPY H HYPERAL P PIGGYBACK S SYRINGE IV TYPE: PIGGYBACK S SYRINGE IV TYPE: PIGGYBACK M HYPERAL P PIGGYBACK C CHEMOTHERAPY H HYPERAL P PIGGYBACK S SYRINGE IV TYPE: OUTO STOP 7D** This patient is already receiving an order for the following drug in the same class as AMPICILLIN INJ 2GM: AMPICILLIN CAP C 09/07 09/21 A Give: 500MG PO QID Do you wish to continue entering this order? NO// Y Select ADDITIVE: AMPICILLIN// CEnter> ADDITIVE: AMPICILLIN// CEnter> Restriction/Guideline(s) exist. Display? : (N/D): No// D Dispense Drug Text: Refer to PEM/MAP PUD treatment guidelines RESTRICTED TO NEUROLOGY (The units of strength for this additive are in GM) Strength: 1 CM Select ADDITIVE: <enter></enter>	
Copy the Provider Comments into Other Print Info? Yes// YES IV TYPE: PB CHOOSE FROM: A ADMIXTURE C CHEMOTHERAPY H HYPERAL P PIGGYBACK S SYNINGE Enter a code from the list above. Select one of the following: A ADMIXTURE C CHEMOTHERAPY H HYPERAL P PIGGYBACK S SYRINGE IV TYPE: PIGGYBACK S SYRINGE IV TYPE: PIGGYBACK **AUTO STOP 7D** This patient is already receiving an order for the following drug in the same class as AMPICILLIN INJ 2GM: AMPICILLIN CAP Give: 500MG PO QID C 09/07 09/21 A Give: 500MG PO QID Do you wish to continue entering this order? NO// Y Select ADDITIVE: AMPICILLIN// <enter> ADDITIVE: AMPICILLIN// <enter> ADDITIVE: AMPICILLIN// <enter> ADDITIVE: AMPICILLIN// <enter> ADDITIVE: AMPICILLIN// <enter> ADDITIVE: AMPICILLIN// <enter> C 09/07 09/21 A Give: 500MG PO QID Dispense Drug Text: Refer to PEM/MAP PUD treatment guidelines RESTRICTED TO NEUROLOGY (The units of strength for this additive are in GM) Strength: 1 GM Select ADDITIVE: <enter></enter></enter></enter></enter></enter></enter></enter>	
IV TYPE: PB CHOOSE FROM: A ADMIXITURE C CHEMOTHERAPY H HYPERAL P FIGGYBACK Select one of the following: A ADMIXITURE C CHEMOTHERAPY H HYPERAL P PIGGYBACK S SYRINGE IV TYPE: PIGGYBACK **AUTO STOP 7D** This patient is already receiving an order for the following drug in the same class as AMPICILLIN INJ ZGM: AMPICILLIN CAP Give: 500MG PO QID Do you wish to continue entering this order? NO// Y Select ADDITIVE: AMPICILLIN// <enter> ADDITIVE: AMPICILLIN// <enter> Refer to PBM/MAP PUD treatment guidelines RESTRICTED TO NEUROLOGY (The units of strength for this additive are in GM) Strength: 1 GM Select ADDITIVE: <enter></enter></enter></enter>	
CHOOSE FROM: A ADMIXTURE C CHEMOTHERAPY H HYPERAL P DIGGYBACK S SYRINGE Enter a code from the list above. Select one of the following: A ADMIXTURE C CHEMOTHERAPY H HYPERAL P DIGGYBACK S SYRINGE IV TYPE: PIGGYBACK **AUTO STOP 7D** This patient is already receiving an order for the following drug in the same class as AMPICILLIN INJ 2GM: AMPICILLIN CAP Give: 500MG PO QID Do you wish to continue entering this order? NO// Y Select ADDITIVE: AMPICILLIN/ <enter> Restriction/Guideline(s) exist. Display? : (N/D): No// D Dispense Drug Text: Refer to PEM/MAP PUD treatment guidelines RESTRICTED TO NEUROLOGY (The units of strength for this additive are in GM) Strength: 1 GM Select ADDITIVE: <enter></enter></enter>	
A ADMITURE C CHEMOTHERAPY H HYPERAL P PIGGYBACK S SYRINGE Enter a code from the list above. Select one of the following: A ADMITURE C CHEMOTHERAPY H HYPERAL P PIGGYBACK S SYRINGE IV TYPE: PIGGYBACK S SYRINGE IV TYPE: PIGGYBACK **AUTO STOP 7D** This patient is already receiving an order for the following drug in the same class as AMPICILLIN CAP C 09/07 09/21 A Give: 500MG PO QID Do you wish to continue entering this order? NO// Y Select ADDITIVE: AMPICILLIN// <enter> ADDITIVE: AMPICILLIN// <enter> Refer to PEM/MAP PUD treatment guidelines RESTRICTED TO NEUROLOGY (The units of strength for this additive are in GM) Strength: 1 GM Select ADDITIVE: <enter></enter></enter></enter>	
C CHEMOTHERAPY H HYPERAL P PIGGYBACK S SYRINGE Enter a code from the list above. Select one of the following: A ADMIXITURE C CHEMOTHERAPY H HYPERAL P PIGGYBACK S SYRINGE IV TYPE: PIGGYBACK S SYRINGE IV TYPE: PIGGYBACK **AUTO STOP 7D** This patient is already receiving an order for the following drug in the same class as AMPICILLIN INJ 2GM: AMPICILLIN INJ 2GM: AMPICILLIN CAP Give: 500MG PO QID Do you wish to continue entering this order? NO// Y Select ADDITIVE: AMPICILLIN// CANter> ADDITIVE: MMPICILLIN// CANter> Restriction/Guideline(s) exist. Display? : (N/D): No// D Dispense Drug Text: Refer to PBM/MAP PUD treatment guidelines RESTRICTED TO NEUROLOGY (The units of strength for this additive are in GM) Strength: 1 GM Select ADDITIVE: <knter></knter>	
<pre>H HYPERAL P PIGGYBACK S SYRINGE Enter a code from the list above. Select one of the following: A ADMIXTURE C CHEMOTHERAPY H HYPERAL P PIGGYBACK S SYRINGE IV TYPE: PIGGYBACK **AUTO STOP 7D** This patient is already receiving an order for the following drug in the same class as AMPICILLIN INJ 2GM: AMPICILLIN CAP C 09/07 09/21 A Give: 500MG P0 QID C 09/07 09/21 A Give: 500MG P0 QID Do you wish to continue entering this order? NO// Y Select ADDITIVE: AMPICILLIN// <enter> Restriction/Guideline(s) exist. Display? : (N/D): No// D Dispense Drug Text: Refer to PBM/MAP PUD treatment guidelines RESTRICTED TO NEUROLOGY (The units of strength for this additive are in GM) Strength: 1 GM Select ADDITIVE: <enter></enter></enter></pre>	
<pre>P PIGGYBACK S SYRINGE Enter a code from the list above. Select one of the following: A ADMIXTURE C CHEMOTHERARY H HYPERAL P PIGGYBACK S SYRINGE IV TYPE: PIGGYBACK S SYRINGE IV TYPE: PIGGYBACK This patient is already receiving an order for the following drug in the same class as AMPICILLIN INJ 2GM: AMPICILLIN CAP C 09/07 09/21 A Give: 500MG PO QID Do you wish to continue entering this order? NO// Y Select ADDITIVE: AMPICILLIN// <enter> ADDITIVE: AMPICILLIN// <enter> Restriction/Guideline(s) exist. Display? : (N/D): No// D Dispense Drug Text: Refer to PEM/MAP PUD treatment guidelines RESTRICTED TO NEUROLOGY (The units of strength for this additive are in GM) Strength: 1 GM Select ADDITIVE: <enter></enter></enter></enter></pre>	
S SYRINGE Enter a code from the list above. Select one of the following: A ADMIXTURE C CHEMOTHERAPY H HYPERAL P PIGGYBACK S SYRINGE IV TYPE: PIGGYBACK **AUTO STOP 7D** This patient is already receiving an order for the following drug in the same class as AMPICILLIN INJ 2GM: AMPICILLIN CAP C 09/07 09/21 A Give: 500MG PO QID Do you wish to continue entering this order? NO// Y Select ADDITIVE: AMPICILLIN// <enter> Restriction/Guideline(s) exist. Display? : (N/D): No// D Dispense Drug Text: Refer to PEM/MAP PUD treatment guidelines RESTRICTED TO NEUROLOGY (The units of strength for this additive are in GM) Strength: 1 GM Select ADDITIVE: <enter></enter></enter>	
Enter a code from the list above. Select one of the following: A ADMIXTURE C CHEMOTHERAPY H HYPERAL P PIGGYBACK S SYRINGE IV TYPE: PIGGYBACK **AUTO STOP 7D** This patient is already receiving an order for the following drug in the same class as AMPICILLIN INJ 2GM: AMPICILLIN CAP C 09/07 09/21 A Give: 500MG PO QID Do you wish to continue entering this order? NO// Y Select ADDITIVE: AMPICILLIN// <enter> Restriction/Guideline(s) exist. Display? : (N/D): No// D Dispense Drug Text: Refer to PBM/MAP PUD treatment guidelines RESTRICTED TO NEUROLOGY CThe units of strength for this additive are in GM) Strength: 1 GM Select ADDITIVE: <enter></enter></enter>	
Select one of the following: A ADMIXTURE C CHEMOTHERAPY H HYPERAL P PIGGYBACK **AUTO STOP 7D** This patient is already receiving an order for the following drug in the same class as AMPICILLIN INJ 2GM: AMPICILLIN CAP C 09/07 09/21 A Give: 500MG PO QID Do you wish to continue entering this order? NO// Y Select ADDITIVE: AMPICILLIN// <enter> ADDITIVE: AMPICILLIN// <enter> Restriction/Guideline(s) exist. Display? : (N/D): No// D Dispense Drug Text: Refer to PBM/MAP PUD treatment guidelines RESTRICTED TO NEUROLOGY CThe units of strength for this additive are in GM) Strength: 1 GM Select ADDITIVE: <enter></enter></enter></enter>	
A ADMIXTURE C CHEMOTHERAPY H HYPERAL P PIGGYBACK S SYRINGE IV TYPE: PIGGYBACK **AUTO STOP 7D** This patient is already receiving an order for the following drug in the same class as AMPICILLIN INJ 2GM: AMPICILLIN CAP C 09/07 09/21 A Give: 500MG PO QID Do you wish to continue entering this order? NO// Y Select ADDITIVE: AMPICILLIN// <enter> ADDITIVE: AMPICILLIN// <enter> Restriction/Guideline(s) exist. Display? : (N/D): No// D Dispense Drug Text: Refer to PBM/MAP PUD treatment guidelines RESTRICTED TO NEUROLOGY (The units of strength for this additive are in GM) Strength: 1 GM Select ADDITIVE: <enter></enter></enter></enter>	Litter a code from the fist above.
A ADMIXTURE C CHEMOTHERAPY H HYPERAL P PIGGYBACK S SYRINGE IV TYPE: PIGGYBACK **AUTO STOP 7D** This patient is already receiving an order for the following drug in the same class as AMPICILLIN INJ 2GM: AMPICILLIN CAP C 09/07 09/21 A Give: 500MG PO QID Do you wish to continue entering this order? NO// Y Select ADDITIVE: AMPICILLIN// <enter> ADDITIVE: AMPICILLIN// <enter> Restriction/Guideline(s) exist. Display? : (N/D): No// D Dispense Drug Text: Refer to PBM/MAP PUD treatment guidelines RESTRICTED TO NEUROLOGY (The units of strength for this additive are in GM) Strength: 1 GM Select ADDITIVE: <enter></enter></enter></enter>	Select one of the following:
C CHEMOTHERAPY H HYPERAL P PIGGYBACK S SYRINGE IV TYPE: PIGGYBACK **AUTO STOP 7D** This patient is already receiving an order for the following drug in the same class as AMPICILLIN INJ 2GM: MMPICILLIN CAP C 09/07 09/21 A Give: 500MG PO QID Do you wish to continue entering this order? NO// Y Select ADDITIVE: AMPICILLIN// <enter> ADDITIVE: AMPICILLIN// <enter> Restriction/Guideline(s) exist. Display? : (N/D): No// D Dispense Drug Text: Refer to PBM/MAP PUD treatment guidelines RESTRICTED TO NEUROLOGY (The units of strength for this additive are in GM) Strength: 1 GM Select ADDITIVE: <enter></enter></enter></enter>	-
H HYPERAL P PIGGYBACK S SYRINGE IV TYPE: PIGGYBACK **AUTO STOP 7D** This patient is already receiving an order for the following drug in the same class as AMPICILLIN INJ 2GM: AMPICILLIN CAP C 09/07 09/21 A Give: 500MG PO QID Do you wish to continue entering this order? NO// Y Select ADDITIVE: AMPICILLIN// <enter> ADDITIVE: AMPICILLIN// <enter> Restriction/Guideline(s) exist. Display? : (N/D): No// D Dispense Drug Text: Refer to PBM/MAP PUD treatment guidelines RESTRICTED TO NEUROLOGY (The units of strength for this additive are in GM) Strength: 1 GM Select ADDITIVE: <enter></enter></enter></enter>	
<pre>P PIGGYBACK S SYRINGE IV TYPE: PIGGYBACK **AUTO STOP 7D** This patient is already receiving an order for the following drug in the same class as AMPICILLIN INJ 2GM: AMPICILLIN CAP C 09/07 09/21 A Give: 500MG PO QID Do you wish to continue entering this order? NO// Y Select ADDITIVE: AMPICILLIN// <enter> ADDITIVE: AMPICILLIN// <enter> Restriction/Guideline(s) exist. Display? : (N/D): No// D Dispense Drug Text: Refer to PEM/MAP PUD treatment guidelines RESTRICTED TO NEUROLOGY (The units of strength for this additive are in GM) Strength: 1 GM Select ADDITIVE: <enter></enter></enter></enter></pre>	· · · · · · · · · · · · · · · · · · ·
S SYRINGE IV TYPE: PIGGYBACK **AUTO STOP 7D** This patient is already receiving an order for the following drug in the same class as AMPICILLIN INJ 2GM: AMPICILLIN CAP C 09/07 09/21 A Give: 500MG PO QID Do you wish to continue entering this order? NO// Y Select ADDITIVE: AMPICILLIN// <enter> ADDITIVE: AMPICILLIN// <enter> Restriction/Guideline(s) exist. Display? : (N/D): No// D Dispense Drug Text: Refer to PBM/MAP PUD treatment guidelines RESTRICTED TO NEUROLOGY (The units of strength for this additive are in GM) Strength: 1 GM Select ADDITIVE: <enter></enter></enter></enter>	
<pre>IV TYPE: PIGGYBACK</pre>	
<pre>**AUTO STOP 7D** This patient is already receiving an order for the following drug in the same class as AMPICILLIN INJ 2GM:</pre>	5 DIAINGE
<pre>**AUTO STOP 7D** This patient is already receiving an order for the following drug in the same class as AMPICILLIN INJ 2GM:</pre>	TV TVDF: DICCVBACK
This patient is already receiving an order for the following drug in the same class as AMPICILLIN INJ 2GM: AMPICILLIN CAP C 09/07 09/21 A Give: 500MG PO QID Do you wish to continue entering this order? NO// Y Select ADDITIVE: AMPICILLIN// <enter> ADDITIVE: AMPICILLIN// <enter> Restriction/Guideline(s) exist. Display? : (N/D): No// D Dispense Drug Text: Refer to PBM/MAP PUD treatment guidelines RESTRICTED TO NEUROLOGY (The units of strength for this additive are in GM) Strength: 1 GM Select ADDITIVE: <enter></enter></enter></enter>	
<pre>class as AMPICILLIN INJ 2GM:</pre>	AUTO STOP 7D
<pre>class as AMPICILLIN INJ 2GM:</pre>	This patient is already receiving an order for the following drug in the same
AMPICILLIN CAP C 09/07 09/21 A Give: 500MG PO QID Do you wish to continue entering this order? NO// Y Select ADDITIVE: AMPICILLIN// <enter> ADDITIVE: AMPICILLIN// <enter> Restriction/Guideline(s) exist. Display? : (N/D): No// D Dispense Drug Text: Refer to PEM/MAP PUD treatment guidelines RESTRICTED TO NEUROLOGY (The units of strength for this additive are in GM) Strength: 1 GM Select ADDITIVE: <enter></enter></enter></enter>	
Give: 500MG PO QID Do you wish to continue entering this order? NO// Y Select ADDITIVE: AMPICILLIN// <enter> ADDITIVE: AMPICILLIN// <enter> Restriction/Guideline(s) exist. Display? : (N/D): No// D Dispense Drug Text: Refer to PBM/MAP PUD treatment guidelines RESTRICTED TO NEUROLOGY (The units of strength for this additive are in GM) Strength: 1 GM Select ADDITIVE: <enter></enter></enter></enter>	
Give: 500MG PO QID Do you wish to continue entering this order? NO// Y Select ADDITIVE: AMPICILLIN// <enter> ADDITIVE: AMPICILLIN// <enter> Restriction/Guideline(s) exist. Display? : (N/D): No// D Dispense Drug Text: Refer to PBM/MAP PUD treatment guidelines RESTRICTED TO NEUROLOGY (The units of strength for this additive are in GM) Strength: 1 GM Select ADDITIVE: <enter></enter></enter></enter>	
Do you wish to continue entering this order? NO// Y Select ADDITIVE: AMPICILLIN// <enter> ADDITIVE: AMPICILLIN// <enter> Restriction/Guideline(s) exist. Display? : (N/D): No// D Dispense Drug Text: Refer to PBM/MAP PUD treatment guidelines RESTRICTED TO NEUROLOGY (The units of strength for this additive are in GM) Strength: 1 GM Select ADDITIVE: <enter></enter></enter></enter>	
<pre>Select ADDITIVE: AMPICILLIN// <enter> ADDITIVE: AMPICILLIN// <enter> Restriction/Guideline(s) exist. Display? : (N/D): No// D Dispense Drug Text:     Refer to PBM/MAP PUD treatment guidelines     RESTRICTED TO NEUROLOGY (The units of strength for this additive are in GM) Strength: 1 GM Select ADDITIVE: <enter></enter></enter></enter></pre>	
<pre>Select ADDITIVE: AMPICILLIN// <enter> ADDITIVE: AMPICILLIN// <enter> Restriction/Guideline(s) exist. Display? : (N/D): No// D Dispense Drug Text:     Refer to PBM/MAP PUD treatment guidelines     RESTRICTED TO NEUROLOGY (The units of strength for this additive are in GM) Strength: 1 GM Select ADDITIVE: <enter></enter></enter></enter></pre>	Do you wish to continue entering this order? $NO//\mathbf{v}$
ADDITIVE: AMPICILLIN// <enter> Restriction/Guideline(s) exist. Display? : (N/D): No// D Dispense Drug Text: Refer to PEM/MAP PUD treatment guidelines RESTRICTED TO NEUROLOGY (The units of strength for this additive are in GM) Strength: 1 GM Select ADDITIVE: <enter></enter></enter>	•
<pre>Restriction/Guideline(s) exist. Display? : (N/D): No// D Dispense Drug Text:</pre>	
Dispense Drug Text: Refer to PBM/MAP PUD treatment guidelines RESTRICTED TO NEUROLOGY (The units of strength for this additive are in GM) Strength: 1 GM Select ADDITIVE: <enter></enter>	
Refer to PBM/MAP PUD treatment guidelines RESTRICTED TO NEUROLOGY (The units of strength for this additive are in GM) Strength: 1 GM Select ADDITIVE: <enter></enter>	Restriction/dutdetine(s) exist. Display: • (N/D)• NO// D
Refer to PBM/MAP PUD treatment guidelines RESTRICTED TO NEUROLOGY (The units of strength for this additive are in GM) Strength: 1 GM Select ADDITIVE: <enter></enter>	Dispense Drug Text:
RESTRICTED TO NEUROLOGY (The units of strength for this additive are in GM) Strength: <b>1 GM</b> Select ADDITIVE: <b><enter></enter></b>	Dispende Ding Icat.
RESTRICTED TO NEUROLOGY (The units of strength for this additive are in GM) Strength: <b>1 GM</b> Select ADDITIVE: <b><enter></enter></b>	Pefer to DBM/MAD DID treatment quidelines
(The units of strength for this additive are in GM) Strength: <b>1 GM</b> Select ADDITIVE: <b><enter></enter></b>	
Strength: 1 GM Select ADDITIVE: <enter></enter>	
Select ADDITIVE: <enter></enter>	
report continues	
10polo concincos	report continues

#### **Example: Finish an Order With a Duration (continued)**

Select SOLUTION: 0.9	
1 0.9% NACL	500 ML
2 0.9% NACL	100 ML
3 0.9% NACL	50 ML
4 0.9% NaCl	250 ML
BT	
	100 ML
INFUSION RATE: <enter></enter>	
PENDING IV (ROUTINE)	Sep 07, 2000 16:23:46 Page: 1 of 2
PSJPATIENT1,ONE	Ward: 1 EAST
PID: 000-00-0001	Room-Bed: B-12 Ht(cm):()
DOB: 08/18/20 (80)	Wt(kg):)
(1) Additives:	Type: PIGGYBACK <din></din>
(1) Additives: AMPICILLIN 1 GM	Type: PIGGYBACK <din></din>
	Type: PIGGYBACK <din></din>
AMPICILLIN 1 GM	Type: PIGGYBACK <din></din>
AMPICILLIN 1 GM (2) Solutions:	Type: PIGGYBACK <din> (4) Start: 09/07/00 09:00</din>
AMPICILLIN 1 GM (2) Solutions: 0.9% NACL 100 ML	
AMPICILLIN 1 GM (2) Solutions: 0.9% NACL 100 ML Duration: 10 DAYS	(4) Start: 09/07/00 09:00
AMPICILLIN 1 GM (2) Solutions: 0.9% NACL 100 ML Duration: 10 DAYS (3) Infusion Rate:	(4) Start: 09/07/00 09:00 Calc Start: 09/07/00 08:13
AMPICILLIN 1 GM (2) Solutions: 0.9% NACL 100 ML Duration: 10 DAYS (3) Infusion Rate:	(4) Start: 09/07/00 09:00 Calc Start: 09/07/00 08:13 (6) Stop: 09/17/00 09:00
AMPICILLIN 1 GM (2) Solutions: 0.9% NACL 100 ML Duration: 10 DAYS (3) Infusion Rate: *(5) Med Route: IVPB	<pre>(4) Start: 09/07/00 09:00 Calc Start: 09/07/00 08:13 (6) Stop: 09/17/00 09:00 Calc Stop: 09/22/00 24:00 Last Fill: *******</pre>
AMPICILLIN 1 GM (2) Solutions: 0.9% NACL 100 ML Duration: 10 DAYS (3) Infusion Rate: *(5) Med Route: IVPB *(7) Schedule: QID (8) Admin Times: 01-09-1	<pre>(4) Start: 09/07/00 09:00 Calc Start: 09/07/00 08:13 (6) Stop: 09/17/00 09:00 Calc Stop: 09/22/00 24:00 Last Fill: *******</pre>
AMPICILLIN 1 GM (2) Solutions: 0.9% NACL 100 ML Duration: 10 DAYS (3) Infusion Rate: *(5) Med Route: IVPB *(7) Schedule: QID (8) Admin Times: 01-09-1	(4) Start: 09/07/00 09:00 Calc Start: 09/07/00 08:13 (6) Stop: 09/17/00 09:00 Calc Stop: 09/22/00 24:00 Last Fill: ******* 5-20 Quantity: 0 IDER,ONE [es] Cum. Doses:
AMPICILLIN 1 GM (2) Solutions: 0.9% NACL 100 ML Duration: 10 DAYS (3) Infusion Rate: *(5) Med Route: IVPB *(7) Schedule: QID (8) Admin Times: 01-09-1 *(9) Provider: PSJPROV	(4) Start: 09/07/00 09:00 Calc Start: 09/07/00 08:13 (6) Stop: 09/17/00 09:00 Calc Stop: 09/22/00 24:00 Last Fill: ******* 5-20 Quantity: 0 IDER,ONE [es] Cum. Doses:
AMPICILLIN 1 GM (2) Solutions: 0.9% NACL 100 ML Duration: 10 DAYS (3) Infusion Rate: *(5) Med Route: IVPB *(7) Schedule: QID (8) Admin Times: 01-09-1 *(9) Provider: PSJPROV *(10)Orderable Item: AMPICIL	(4) Start: 09/07/00 09:00 Calc Start: 09/07/00 08:13 (6) Stop: 09/17/00 09:00 Calc Stop: 09/22/00 24:00 Last Fill: ******* 5-20 Quantity: 0 IDER,ONE [es] Cum. Doses: LIN INJ
AMPICILLIN 1 GM (2) Solutions: 0.9% NACL 100 ML Duration: 10 DAYS (3) Infusion Rate: *(5) Med Route: IVPB *(7) Schedule: QID (8) Admin Times: 01-09-1 *(9) Provider: PSJPROV *(10)Orderable Item: AMPICIL Instructions:	(4) Start: 09/07/00 09:00 Calc Start: 09/07/00 08:13 (6) Stop: 09/17/00 09:00 Calc Stop: 09/22/00 24:00 Last Fill: ******* 5-20 Quantity: 0 IDER,ONE [es] Cum. Doses: LIN INJ AN INPATIENT IV EXAMPLE.
AMPICILLIN 1 GM (2) Solutions: 0.9% NACL 100 ML Duration: 10 DAYS (3) Infusion Rate: *(5) Med Route: IVPB *(7) Schedule: QID (8) Admin Times: 01-09-1 *(9) Provider: PSJPROV *(10)Orderable Item: AMPICIL Instructions: (11) Other Print: THIS IS	(4) Start: 09/07/00 09:00 Calc Start: 09/07/00 08:13 (6) Stop: 09/17/00 09:00 Calc Stop: 09/22/00 24:00 Last Fill: ******* 5-20 Quantity: 0 IDER,ONE [es] Cum. Doses: LIN INJ AN INPATIENT IV EXAMPLE. actions

# B

**Note**: When the CPRS patch, OR*3*141, is installed on the user's system <u>AND</u> the order is electronically signed through the CPRS package, the electronically signed abbreviation, [es], will appear next to the Provider's Name on the order.

------report continues-----

### **Example: Finish an Order With a Duration (continued)**

```
Orderable Item: AMPICILLIN INJ

Give: IVPB QID

0001 1 EAST 09/07/00

PSJPATIENT1,ONE B-12

AMPICILLIN 1 GM

0.9% NACL 100 ML

Dose due at: ______

THIS IS AN INPATIENT IV EXAMPLE

QID

01-09-15-20

M2***

Fld by: _____ Chkd by: _____

1[1]

Start date: SEP 7,2000 09:00 Stop date: SEP 17,2000 09:00

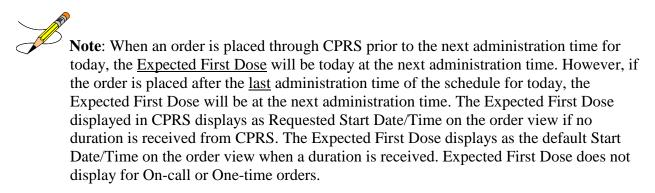
Is this O.K.? YES// <Enter>
```

The calculated Start Date/Time (Calc Start) and the Stop Date/Time (Calc Stop) will display according to how the following Inpatient Ward Parameters settings are configured:

DAYS UNTIL STOP DATE/TIME: DAYS UNTIL STOP FOR ONE-TIME: SAME STOP DATE ON ALL ORDERS: TIME OF DAY THAT ORDERS STOP: DEFAULT START DATE CALCULATION:

The CPRS Expected First Dose will display as the default Start Date/Time when a duration is received from CPRS.

The default Stop Date/Time is derived from the CPRS Expected First Dose and the duration, when the duration is available from CPRS.



If the Dispense Drug or Orderable Item has a non-formulary status, this status will be displayed on the screen as "*N/F*" beside the Dispense Drug or Orderable Item.

When more than one IV Additive/Solution is tied to the same Orderable Item, the user shall be presented with a list of selectable Additives and Solutions to choose from for that order.

A prompt is added to the finishing process, "COMPLETE THIS ORDER AS IV OR UNIT DOSE?" to determine if the user should complete the order as either an IV or Unit Dose order. The prompt will be displayed only if the user selected the *Inpatient Order Entry* option to finish the order. Also, the prompt will appear only if the correct combination of the entry in the IV FLAG in the MEDICATION ROUTES file and the entry in the APPLICATION PACKAGES' USE field in the DRUG file for the order's Dispense Drug are found.

IV FLAG in the MEDICATION ROUTES file	Dispense Drug's Application Use	Which Order View screen will be displayed to the user	Special Processing
	11.7	1 0	N
IV	IV	IV	None
IV	Unit Dose	Unit Dose	Prompt user to finish order
			as IV or Unit Dose
IV	IV and	IV	Prompt user to finish order
	Unit Dose		as IV or Unit Dose
Non-IV	IV	IV	Prompt user to finish order
			as IV or Unit Dose
Non-IV	Unit Dose	Unit Dose	None
Non-IV	IV and	Unit Dose	Prompt user to finish order
	Unit Dose		as IV or Unit Dose

The following table will help explain the different scenarios:

# 4.5.8. Flag

This option is only available to those users who hold the PSJ RPHARM key.

The flag action is available to alert the users that the order is incomplete or needs clarification. Flagging is applied to any orders that need more information or corrections from the clinician. When the user flags the order, an alert is sent to the specified user defining the information that is needed to process the medication order. The specified user can send a return alert with the needed information. The Activity Log will record the flagging activities including acknowledgement that the alert was viewed. The flag action can be performed in either CPRS or in Inpatient Medications.

When a flagged order appears on the order view, the order number on the right hand side will be highlighted using reverse video. The nurse, or any user without the PSJ RPHARM key, does not have the ability to flag or un-flag orders; however, they can view the flagged or un-flagged comments via the Activity Log.

### **Example: Flagged Order**

Inpatient Order Entry	Feb 11, 2011@13:05:49	Page: 1 of 1
ZZZRETFIVEEIGHTYSIX,PATIENT PID: 000-00-1234 DOB: 04/07/70 (40) Sex: MALE Dx: SICK CrCL: <not found=""></not>	Room-Bed: Ht( Wt(	
	PENDING	
1 ACETAZOLAMIDE INJ Give: 500MG/1VIAL 1	•	* ***** P
2 ACETAZOLAMIDE INJ Give: 500MG/1VIAL J	? *****	* **** P
3 VINCRISTINE INJ Give: 3MG/3ML IVP F	•	* **** P
Enter ?? for more a PI Patient Information PU Patient Record Update Select Action: Quit// SO Se	SO Select Order NO New Order Ent	ry

### 4.5.9. Speed Actions

From the list of orders in the patient's profile, the nurse can select one or more of the orders on which to take action. The nurse can quickly discontinue this patient's orders by selecting Speed Discontinue, or quickly renewing an order by selecting Speed Renew. Other "quick" selections include Speed Finish and Speed Verify.

**Note:** Any orders placed through the Med Order Button cannot be Speed Discontinued.

**Note:** Complex orders cannot be speed finished because it may not be appropriate to assign the same stop date to all components of a complex order.

# 4.6. Discontinue All of a Patient's Orders [PSJU CA]

The *Discontinue All of a Patient's Orders* option allows a nurse to discontinue all of a patient's orders. Also, it allows a ward clerk to mark all of a patient's orders for discontinuation. If the ALLOW USER TO D/C ORDERS parameter is turned on to take action on active orders, then the ward clerk will also be able to discontinue orders. This ALLOW USER TO D/C ORDERS parameter is set using the *Inpatient User Parameter's Edit* option under the *PARameter's Edit Menu* option, which is under the *Supervisor's Menu* option.

This option is then used to discontinue the selected orders. If a non-verified or pending order is discontinued, it is deleted completely from the system.

# 4.7. Hold All of a Patient's Orders [PSJU HOLD ALL]

The *Hold All of a Patient's Orders* option allows a nurse to place all of a patient's active orders on hold in order to temporarily stop the medication from being dispensed, or take all of the patient's orders off of hold to restart the dispensing of the medication.

The option will take no action on individual orders that it finds already on hold. When this option is used to put all orders on hold, the system will print labels for each medication order newly put on hold, indicating on the label that the medication is on hold. Also, the profile will notify the user that the patient's orders have been placed on hold; the letter  $\mathbf{H}$  will be placed in the Status/Info column on the profile for each formerly active order.

When the option is used to take all orders off of hold, the system will reprint labels for the medication orders that were taken off hold and indicate on the label that the medication is off hold. Again, this option will take no action on individual orders that it finds were not on hold. The profile will display to the user that the patient's orders have been taken off hold.

### Example 1: Hold All of a Patient's Orders

Select Unit Dose Medications Option: Hold All of a Patient's Orders Select PATIENT: PSJPATIENT2,TWO 000-00-0002 02/22/42 A-6 DO YOU WANT TO PLACE THIS PATIENT'S ORDERS ON HOLD? Yes// <Enter> (Yes) HOLD REASON: SURGERY SCHEDULED FOR 9:00AM ...a few moments, please......DONE! To take the orders off of hold, choose this same option and the following will be displayed:

### Example 2: Take All of a Patient's Orders Off of Hold

Ð

Select Unit Dose Medications Option: HOld All of a Patient's Orders Select PATIENT: PSJPATIENT2,TWO 000-00-0002 02/22/42 A-6 THIS PATIENT'S ORDERS ARE ON HOLD. DO YOU WANT TO TAKE THIS PATIENT'S ORDERS OFF OF HOLD? Yes// <Enter> (Yes)...... .....DONE! .....DONE!

**Note**: Individual orders can be placed on hold or taken off of hold through the *Order Entry* and *Non–Verified/Pending Orders* options.

# 4.8. Inpatient Profile [PSJ PR]

The *Inpatient Profile* option allows the user to view the Unit Dose and IV orders of a patient simultaneously. The user can conduct the Inpatient Profile search by ward group, ward, or patient. If the selection to sort is by ward, the administration teams may be specified. The default for the administration team is ALL and multiple teams may be entered. If selecting by ward or ward group, the profile may be sorted by patient name or room-bed. To print Outpatients, the user should select the ward group ^OTHER or print by Patient.

When the user accesses this option from the Unit Dose Medications module for the first time within a session, a prompt is displayed to select the IV room. When only one active IV room exists, it will be selected automatically. The user is then given the label and report devices defined for the IV room chosen. If no devices have been defined, the user will be given the opportunity to choose them. If this option is exited and then re-entered within the same session, the current label and report devices are shown.

In the following description, viewing a profile by patient is discussed; however, ward and ward group are handled similarly.

After the user selects the patient for whom a profile view is needed, the length of profile is chosen. The user can choose to view a long or short profile or, if the user decides not to view a profile for the chosen patient, "NO Profile" can be selected. When **NO Profile** is chosen, the system will return to the "Select PATIENT:" prompt and the user may choose a new patient.

Once the length of profile is chosen, the user can print the patient profile (by accepting the default or typing **P** at the "SHOW PROFILE only, EXPANDED VIEWS only, or BOTH: Profile//" prompt), an expanded view of the patient profile (by typing **E**), or both (by typing **B**). The expanded view lists the details of each order for the patient. The activity logs of the orders can also be printed when the expanded view or both, the expanded view and profile, are chosen.

The advantage of this option is that by viewing the combined Unit Dose/IV profile of a patient, the user can quickly determine if any corrections or modifications need to be made for existing or future orders based on Unit Dose or IV medications already being received by the patient. Sometimes the nurse must revise a prospective order for a patient based on the Unit Dose or IV medications already prescribed for the patient.

**Note:** For Unit Dose orders, the long activity log shows all activities of an order, while the short activity log excludes the field changes, and shows only the major activities. For IV orders, the short and long activity logs give the user the same results.

#### **Example: Inpatient Profile**

 Select Unit Dose Medications Option: IPF Inpatient Profile

 Select by WARD GROUP (G), WARD (W), or PATIENT (P): Patient <Enter>

 Select PATIENT: PSJPATIENT11,ONE
 000-55-3421
 08/18/20
 1 EAST

 Select another PATIENT: <Enter>
 Storm
 Select another PATIENT: <Enter>

 SHORT, LONG, or NO Profile?
 SHORT// <Enter>
 SHORT

 Show PROFILE only, EXPANDED VIEWS only, or BOTH: PROFILE// BOTH

 Show SHORT, LONG, or NO activity log?
 NO// SHORT

 Select PRINT DEVICE: 0;80
 NT/Cache virtual TELNET terminal

 Inpatient Order Entry
 Jun 12, 2006@23:12:54
 Page: 1 of 1

 PSJPATIENT1, ONE
 Ward: 2ASM

 PID: 000-55-3421
 Room-Bed: 102-1
 Ht(cm): (())

 DOB: 12/02/23 (82)
 Wt(kg): 100.00 (06/24/03)

 Sex: MALE
 Admitted: 12/11/01

 Dx: Breathing Difficulty
 Last transferred: 12/11/01

Dx:	Breathing Difficulty	Last tr	ansf	erred:	12/11/	01
	<not found=""></not>					
	A C T CEFAZOLIN 1 GM	IVE-			06/22	
	in 5% DEXTROSE 50 ML Q8H		C	00/12	00/22	п
	CIMETIDINE TAB		С	06/12	07/12	A
	Give: 300MG PO BID		-			
3	FUROSEMIDE TAB		С	06/01	06/15	HP
	Give: 40MG PO QAM					
	NON-VEH					
4	CAPTOPRIL TAB Give: 25MG PO BID		Ċ	06/14	06/28	N
	GIVE: ZOMG PO BID					
	PENDING H	RENE	WΑ	L S		
5	HALOPERIDOL TAB		?	* * * * *	****	P 06/14
	Give: 5MG PO BID					
	PEND					
6	HEPARIN/DEXTROSE INJ,SOLN Give: IV		?	*****	****	P
7	LACTULOSE SYRUP		2	* * * * *	* * * * *	PNF
	Give: 10GM/15ML PO BID PRN		•			
	RECENTLY DISCONTINU			•	24 HOUR	S)
8	FOLIC ACID TAB C 06,	/14 06/	16	D		
9	Give: 1MG PO QAM GENTAMICIN 80 MG		C	06/12	06/12	D
9	in 5% DEXTROSE 100 ML Q8H		C	00/12	00/12	D
10			С	04/03	04/17	DF
	Give: 300MG PO QD					
11	POTASSIUM CHLORIDE 10MEQ		С	06/12	06/12	DA
	in 5% DEXTROSE 1000 ML Q8H		~			
12	POTASSIUM CHLORIDE 40 MEQ in 5% DEXTROSE 250 ML 120 ml/hr		C	06/12	06/12	DD
13	PROPRANOLOL TAB		C	06/15	06/20	סת
	Give: 40MG PO Q6H		C	00/15	00/20	
	THIAMINE TAB		С	04/03	04/17	Е
	Give: 100MG PO BID					
Enter ?? for more actions PI Patient Information SO Select Order						
PI Pat: DI Dat:		SO Sele NO New			7	
FU Pal.	Entry Date: (				Ŷ	
	Ditty Date: (			55		

# 4.9. Order Checks

Order checks (allergy/adverse drug reactions, drug-drug interactions, duplicate therapy, dangerous medications for patient over 64 years of age, Glucophage lab results, and Aminoglycosides ordered) are performed when a new medication order is placed through Inpatient Medications or when various actions are taken on medication orders through the Inpatient Medications application. This functionality will ensure the user is alerted to possible adverse drug reactions and will reduce the possibility of a medication error due to the omission of an order check when a non-active medication order is acted upon.

**Note**: The check for remote data availability is performed when entering a patient's chart, rather than on each order.

The following actions will initiate an order check:

- Action taken through Inpatient Medications to enter a medication order will initiate order checks (allergy, drug-drug interaction, and duplicate therapy) against existing medication orders.
- Action taken through Inpatient Medications to finish a medication order placed through CPRS will initiate order checks (allergy, drug-drug interaction, and duplicate therapy) against existing medication orders.
- Action taken through IV Menu to finish a medication order placed through CPRS will initiate order checks (allergy, drug-drug interaction, and duplicate therapy) against existing medication orders.
- Action taken through Inpatient Medications to renew a medication order will initiate order checks (allergy, drug-drug interaction, and duplicate therapy) against existing medication orders.
- Action taken through IV Menu to renew a medication order will initiate order checks (allergy, drug-drug interaction, and duplicate therapy) against existing medication orders.
- Action taken through IV Menu to copy a medication order, thereby creating a new order.

The following are the different items used for the order checks:

- Checks each Dispense Drug within the Unit Dose order for allergy/adverse drug reactions.
- Checks each Dispense Drug within the Unit Dose order against existing orders for drugdrug interaction, and duplicate therapy.
- Checks each additive within an IV order for drug-drug interaction, and duplicate therapy against solutions or other additives within the order.
- Checks each IV order solution for allergy/adverse reactions.
- Checks each IV order solution for drug-drug interaction against other solutions or additives within the order if they are defined as a PreMix.
- Checks each IV order additive for allergy/adverse reaction.
- Checks each IV order additive for drug-drug interaction, and duplicate therapy against existing orders for the patient.
- Checks each IV order solution for drug-drug interaction against existing orders for the patient.

Override capabilities are provided based on the severity of the order check, if appropriate.

Order Checks will be displayed/processed in the following order:

- System Errors
- Allergy/ADR (local & remote)
- CPRS checks generated backdoor (3 new checks)
- Drug Level Errors
- Inpatient Critical Drug Interaction
- Local & Remote Outpatient Critical Drug Interactions
- Inpatient Significant Drug Interactions
- Local & Remote Outpatient Significant Drug Interactions
- Order Level Error Messages Drug Interactions
- Duplicate Therapy –Inpatient, Local & Remote Outpatient
- Order Level Error Messages Duplicate Therapy

These checks will be performed at the Dispense Drug level. Order checks for IV orders will use Dispense Drugs linked to each additive/solution in the IV order. All pending, non-verified, active and renewed Inpatient orders, active Outpatient orders, and active Non-Veterans Affairs (VA) Meds documented in CPRS will be included in the check. In addition, with the release of OR*3*238, order checks will be available using data from the Health Data Repository Historical (HDR-Hx) and the Health Data Repository Interim Messaging Solution (HDR-IMS). This will contain both Outpatient orders from other VAMCs as well as from Department of Defense (DoD) facilities, if available. Any remote Outpatient order that has been expired for 30 days or less will be included in the list of medications to be checked.

# 4.9a. Check Drug Interactions [PSJ CHECK DRUG INTERACTION]

The Check Drug Interaction option allows a user to check for a drug interaction and Therapeutic Duplications between two or more drugs. This option shall be placed on the Unit Dose Medications [PSJU MGR] Menu, and the IV [PSJI MGR] Menu.

Example: Checking for drug interactions

Select IV Menu Option: Check Drug Interaction Drug 1: CIMETIDINE 300MG TAB GA301 ...OK? Yes// (Yes) Drug 2: WARFARIN 5MG TAB Lookup: GENERIC NAME WARFARIN 5MG TAB BL ...OK? Yes// (Yes) BL110 Drug 3: Now Processing Enhanced Order Checks! Please wait... *** DRUG INTERACTION(S) *** _____ ***Critical*** with WARFARIN 5MG TAB and CIMETIDINE 300MG TAB CLINICAL EFFECTS: The pharmacologic effects of warfarin may be increased resulting in severe bleeding. _____ Press Return to Continue...: Display Professional Interaction monograph? N// YES DEVICE: HOME// SSH VIRTUAL TERMINAL Right Margin: 80// _____ Professional Monograph Drug Interaction with WARFARIN 5MG TAB and CIMETIDINE 300MG TAB This information is generalized and not intended as specific medical advice. Consult your healthcare professional before taking or discontinuing any drug or commencing any course of treatment. MONOGRAPH TITLE: Anticoagulants/Cimetidine SEVERITY LEVEL: 2-Severe Interaction: Action is required to reduce the risk of severe adverse interaction.

MECHANISM OF ACTION: Inhibition of warfarin hepatic metabolism. The effect appears to be greater on the less active R-warfarin than on the S-warfarin.

CLINICAL EFFECTS: The pharmacologic effects of warfarin may be increased resulting in severe bleeding.

Press Return to Continue or "^" to Exit:

Professional Monograph Drug Interaction with WARFARIN 5MG TAB and CIMETIDINE 300MG TAB

PREDISPOSING FACTORS: None determined.

PATIENT MANAGEMENT: Coadministration of cimetidine and warfarin should be avoided. If they are administered concurrently, monitor anticoagulant activity and adjust the dose of warfarin indicated. The H-2 antagonists famotidine and nizatidine are unlikely to interact with warfarin.The time of highest risk for a coumarin-type drug interaction is when the precipitant drug is initiated or discontinued. Contact the prescriber before initiating, altering the dose or discontinuing either drug.

DISCUSSION: The majority of drug interaction reports involving H-2 antagonists and warfarin have occurred with cimetidine. Reports of a possibly significant interaction between ranitidine and warfarin have been equivocal. Famotidine and nizatidine do not appear to affect prothrombin time.

Press Return to Continue or "^" to Exit:

Professional Monograph

Drug Interaction with WARFARIN 5MG TAB and CIMETIDINE 300MG TAB

REFERENCES: 1. Silver BA, Bell WR. Cimetidine potentiation of the hypoprothrombinemic effect of warfarin. Ann Intern Med 1979 Mar;90(3):348-9. 2.Wallin BA, Jacknowitz A, Raich PC. Cimetidine and effect of warfarin. Ann Intern Med 1979 Jun;90(6):993. 3.Serlin MJ, Sibeon RG, Breckenridge AM. Lack of effect of ranitidine on warfarin action. Br J Clin Pharmacol 1981 Dec;12(6):791-4. 4.Kerley B, Ali M. Cimetidine potentiation of warfarin action. Can Med Assoc J 1982 Jan 15;126(2):116. 5.Desmond PV, Mashford ML, Harman PJ, Morphett BJ, Breen KJ, Wang YM. Decreased oral warfarin clearance after ranitidine and cimetidine. Clin Pharmacol Ther 1984 Mar; 35(3): 338-41. 6.Toon S, Hopkins KJ, Garstang FM, Rowland M. Comparative effects of ranitidine and cimetidine on the pharmacokinetics and pharmacodynamics of warfarin in man. Eur J Clin Pharmacol 1987;32(2):165-72.

Press Return to Continue or "^" to Exit:

Professional Monograph Drug Interaction with WARFARIN 5MG TAB and CIMETIDINE 300MG TAB 7.Cournot A, Berlin I, Sallord JC, Singlas E. Lack of interaction between nizatidine and warfarin during chronic administration. J Clin Pharmacol 1988 Dec;28(12):1120-2. 8.Hussey EK, Dukes GE. Do all histamine2-antagonists cause a warfarin drug interaction?. DICP 1989 Sep;23(9):675-9. 9.Hunt BA, Sax MJ, Chretien SD, Gray DR, Frank WO, Lalonde RL. Stereoselective alterations in the pharmacokinetics of warfarin enantiomers with two cimetidine dose regimens. Pharmacotherapy 1989; 9(3):184. 10.Baciewicz AM, Morgan PJ. Ranitidine-warfarin interaction. Ann Intern Med 1990 Jan 1;112(1):76-7. Copyright 2012 First DataBank, Inc.

-----

Enter RETURN to continue or '^' to exit:

Display Professional Interaction monograph? N// O

(This page included for two-sided copying.)

There is a slight difference in the display of local Outpatient orders compared with remote Outpatient orders. Below are examples of the two displays:

### **Example: Local Outpatient Order Display**

```
Duplicate Drug in Local Rx:

Rx #: 2608

Drug: ASPIRIN 81MG EC TAB

SIG: TAKE ONE TABLET BY MOUTH EVERY MORNING

QTY: 30

Provider: PSOPROVIDER,TEN

Status: Active

Processing Status: Released locally on 3/24/08@08:55:32 (Window)

Days Supply: 30
```

### **Example: Remote Outpatient Order Display**

```
Duplicate Drug in Remote Rx:

LOCATION NAME: <NAME OF FACILITY>

Rx #: 2608

Drug: ASPIRIN 81MG EC TAB

SIG: TAKE ONE TABLET BY MOUTH EVERY MORNING

QTY: 30

Provider: PSOPROVIDER,TEN Issued: 03/24/08

Status: Active Last filled on: 03/24/08

Days Supply: 30
```

In the Remote Outpatient Order Display example above, notice the name of the remote location has been added. In addition, the number of refills is not available.

If the order is entered by the Orderable Item only, these checks will be performed at the time the Dispense Drug(s) is specified. The checks performed include:

• **Duplicate Therapy** - If the patient is already receiving orders containing a Dispense Drug in the same class as one of the Dispense Drugs in the new order, the orders containing the drug in that class are displayed. Inpatient duplicate orders of this kind are displayed in a numbered list. The user is first asked whether or not to continue the current order. If the user selects to continue the order then the user is prompted with which, if any, numbered Inpatient duplicate orders to discontinue. The user may enter a range of numbers from the numbered list of duplicate orders or bypass the prompt by selecting **<Enter>** and continue with the order. Entry of orders with duplicate drugs of the same class will be allowed.

Inpatient	Order Entry	Mar 16, 2011@1: Ward: 7A G			Page:	l of A	2
DCMA, EIGH	TEEN-PATIENT 66-33-0018	Room-Bed:		Ht (cm):	175 26	(12/15/0	18.)
	4/07/35 (75)	Room Dea.				(12/15/0	
Sex: F			۸dmi	tted: 01		(12/13/0	0)
Dx: U		Las	Adiiii t tranafo	rrod: 06	/04/10		
	78.1(est.) (CREAT:1.0r	ma/dI. 4/19/12)	L LIANSIE RSA	(m2): 2	21		
				( mz ) • z .			
	NON-V	'ERIFIED					· _
	ITHIUM TAB, SA		C 1	0/13 10	/15 N		
	Give: 450MG PO QID						
	ITHIUM TAB,SA		C 1	.0/13 10	/15 N		
	Give: 10000MG PO Q4H	Ι					
2 R	ILUZOLE TAB		C 1	0/13 10	/15 N		
	Give: 50MG PO BID						
+	-Enter ?? for more ac	tions					
PI Patie	nt Information nt Record Update	SO	Select Or	der			
PU Patie	nt Record Update	NO 1	New Order	Entry			
Select Ac	tion: Next Screen// r	10 New Order 1	Entry				
Select DR							
	p: DRUG GENERIC NAME						
1	SIMETHICONE 40MG CHEW	I TAB	GA900				
2	SIMETHICONE 40MG/0.6M	IL DROPS	GA900				
3	SIMETHICONE 40MG/0.6M SIMETHICONE 80MG CHEW	I TAB	GA900				
4	SIMVASTATIN 10MG TAB	CV35	0				
5	SIMVASTATIN 20MG TAB	CV35	0				
	TURN> to see more, '^			' to ex	it all 1	lists, OR	2
CHOOSE 1-5: 5 SIMVASTATIN 20MG TAB CV350							
Now Processing Enhanced Order Checks! Please wait							
	ssing Ennanced Order						===
This patient is receiving the following order(s) that have a CRITICAL Drug							
Interaction with SIMVASTATIN 20MG TAB:							
INDINAVIR	CAP, ORAL	C	03/16 03	/17 A			
Give: 400MG PO QDAY							
	t administration may					ау	
increase	the risk of myopathy,	including rha	bdomyolys	is. (1-1	6)		
This patient is receiving the following order(s) that have a SIGNIFICANT Drug							
Interaction with SIMVASTATIN 20MG TAB:							
Local Rx #501932A (ACTIVE) for RISPERIDONE 0.5MG TAB							
SIG: TAKE ONE TABLET BY MOUTH TWICE A DAY							
Processing Status: Not released locally (Window)							
	TO MONOGRAPH FOR SIG						
				=======	=======		===

Display Professional Interaction Monograph(s)? NO// Do you want to Continue with SIMVASTATIN 20MG TAB? NO// y YES Now creating Pharmacy Intervention For SIMVASTATIN 20MG TAB PROVIDER: PSJPROVIDER, ONE TΡ RECOMMENDATION: 8 NO CHANGE See 'Pharmacy Intervention Menu' if you want to delete this intervention or for more options. Would you like to edit this intervention?  $\ensuremath{\,\mathrm{N}/\mathrm{/}}$  no _____ This patient is already receiving the following INPATIENT and/or OUTPATIENT order(s) for a drug in the same therapeutic class(es) as SIMVASTATIN 20MG TAB: Local Rx #501820A (ACTIVE) for SIMVASTATIN 10MG TAB SIG: TAKE ONE TABLET BY MOUTH EVERY EVENING Processing Status: Not released locally (Window) Class(es) Involved in Therapeutic Duplication(s): HMGCo-A Reductase Inhibitors _____ Press Return to continue ... Available Dosage(s) 1. 20MG 2 40MG 3. 60MG Select from list of Available Dosages or Enter Free Text Dose: 2 40MG You entered 40MG is this correct? Yes// YES MED ROUTE: ORAL (BY MOUTH)// PO SCHEDULE: QPM// 2100 SCHEDULE TYPE: CONTINUOUS// CONTINUOUS ADMIN TIMES: 2100// SPECIAL INSTRUCTIONS: 
 START DATE/TIME:
 MAR 16,2011@12:10//
 MAR 16,2011@12:10

 STOP DATE/TIME:
 MAR 18,2011@24:00//
 MAR 18,2011@24:00
 Expected First Dose: MAR 16,2011@21:00 PROVIDER: PHARMACIST, SEVENTEEN// 145 NON-VERIFIED UNIT DOSE Mar 16, 2011@12:10:15 BCMA,EIGHTEEN-PATIENT Ward: 7A GEN Page: 1 of 2 А PID: 666-33-0018 Ht(cm): 175.26 (12/15/08) Room-Bed: DOB: 04/07/35 (75) Wt(kg): 100.00 (12/15/08) _____ (1)Orderable Item: SIMVASTATIN TAB Instructions: (2)Dosage Ordered: 40MG (3)Start: 03/16/11 12:10 Duration: (4) Med Route: ORAL (BY MOUTH) (5) Stop: 03/18/11 24:00 (6) Schedule Type: CONTINUOUS (8) Schedule: OPM (9) Admin Times: 2100 Provider: PHARMACIST, SEVENTEEN (10) (11) Special Instructions: (12) Dispense Drug U/D Inactive Date SIMVASTATIN 20MG TAB 2

```
+-----Enter ?? for more actions-----
 AC ACCEPT
ED Edit
Select Item(s): Next Screen// ac ACCEPT
NATURE OF ORDER: WRITTEN//
 W
... transcribing this non-verified order....

 NON-VERIFIED UNIT DOSE
 Mar 16, 2011@12:10:24
 Page:
 1 of
 2

 BCMA,EIGHTEEN-PATIENT
 Ward: 7A GEN
 A

 PID: 666-33-0018
 Room-Bed:
 Ht(cm): 175.26 (12/15/08)

 DOB: 04/07/35 (75)
 Wt(kg): 100.00 (12/15/08)

*(1)Orderable Item: SIMVASTATIN TAB
 Instructions:
*(2)Dosage Ordered: 40MG
 Duration:
 (3)Start: 03/16/11 12:10
Duration:
*(4) Med Route: ORAL (BY MOUTH)
 (5) Stop: 03/18/11 24:00
 (6) Schedule Type: CONTINUOUS
*(8) Schedule: QPM
(9) Admin Times: 2100
 SIMVASTATIN 20MG TAB
 2
+-----Enter ?? for more actions-----

DC Discontinue ED Edit
HD (Hold) RN (Renew)
FL Flag VF Verify
 AL Activity Logs
FL Flag VF Verify
Select Item(s): Next Screen// vf Verify
...a few moments, please.....
Pre-Exchange DOSES:
ORDER VERIFIED.
Enter RETURN to continue or '^' to exit:
Select DRUG:
Select IV TYPE:
Inpatient Order Entry Mar 16, 2011@12:10:42 Page: 1 of 2
BCMA,EIGHTEEN-PATIENT Ward: 7A GFN

 Ward:
 7A GEN
 A

 Room-Bed:
 Ht(cm):
 175.26 (12/15/08)

 Wt (kg):
 100.00 (12/15/08)

BCMA, EIGHTEEN-PATIENT
 PID: 666-33-0018 Room-Bed:
DOB: 04/07/35 (75)
 Sex: FEMALE
 Admitted: 01/31/02
 Last transferred: 06/04/10
 Dx: UPSET
 CrCL: 78.1(est.) (CREAT:1.0mg/dL 4/19/12) BSA (m2): 2.21
 1 INDINAVIR CAP, ORAL
 C 03/16 03/17 A
 Give: 400MG PO QDAY
 SIMVASTATIN TAB
 2
 C 03/16 03/18 A
 Give: 40MG PO QPM
 ---- NON-VERIFIED COMPLEX-------
 3 LITHIUM TAB, SA
 C 10/13 10/15 N
 Give: 450MG PO QID
 LITHIUM TAB,SA
 C 10/13 10/15 N
 Give: 10000MG PO Q4H
 C 10/13 10/15 N
 4
 RILUZOLE TAB
 Give: 50MG PO BID
+-----Enter ?? for more actions-----
PIPatient InformationSOSelect OrderPUPatient Record UpdateNONew Order Entry
Select Action: Next Screen//
```

• **Drug-Drug Interactions** - Drug-drug interactions will be either critical or significant. If the Dispense Drug selected is identified as having an interaction with one of the drugs the patient is already receiving, the order the new drug interacts with will be displayed.

**Note**: For a Significant Interaction, the user who holds the PSJ RPHARM key is allowed to enter an intervention, but one is not required. For a Critical Interaction, the user who holds the PSJ RPHARM key <u>must</u> enter an intervention before continuing.

**Note**: If the user (who holds the PSJ RPHARM key), is prompted for an intervention and enters 9, which is OTHER, "OTHER FOR RECOMMENDATION" displays. This allows the user to enter unlimited free text as a response to the order check(s).

#### **Example: Drug-Drug Interactions Display**

Inpatient Order Entry Mar 16, 2011@12:04:33 Page: 1 of 2 
 BCMA, EIGHTEEN-PATIENT
 Ward: 7A GEN
 A

 PID: 666-33-0018
 Room-Bed:
 Ht(cm): 175.26 (12/15/08)

 DOB: 04/07/35 (75)
 Wt(kg): 100.00 (12/15/08)
 Admitted: 01/31/02 Sex: FEMALE Last transferred: 06/04/10 Dx: UPSET CrCL: 78.1(est.) (CREAT:1.0mg/dL 4/19/12) BSA (m2): 2.21 ----NON-VERIFIED COMPLEX------1 LITHIUM TAB, SA C 10/13 10/15 N Give: 450MG PO QID C 10/13 10/15 N LITHIUM TAB, SA Give: 10000MG PO Q4H RILUZOLE TAB C 10/13 10/15 N 2 Give: 50MG PO BID RILUZOLE TAB C 10/15 10/16 N Give: 10000MG PO Q4H ----PENDING COMPLEX----? **** **** P 3 HALOPERIDOL TAB Give: 40MG PO BID -----Enter ?? for more actions-----PI Patient Information SO Select Order PU Patient Record Update NO New Order Ent NO New Order Entry Select Action: Quit// no New Order Entry Select DRUG: indinavi Lookup: DRUG GENERIC NAME ...OK? Yes// (Yes) INDINAVIR SULFATE 400MG CAP AM800 Now Processing Enhanced Order Checks! Please wait... Press Return to continue... _____ This patient is receiving the following order(s) that have a CRITICAL Drug Interaction with INDINAVIR SULFATE 400MG CAP: Local Rx #501820A (ACTIVE) for SIMVASTATIN 10MG TAB SIG: TAKE ONE TABLET BY MOUTH EVERY EVENING Processing Status: Not released locally (Window) Concurrent administration may result in elevated HMG levels, which may increase the risk of myopathy, including rhabdomyolysis. (1-16) Display Professional Interaction Monograph(s)? NO//

```
Do you want to Continue with INDINAVIR SULFATE 400MG CAP? NO// y YES
Now creating Pharmacy Intervention
For INDINAVIR SULFATE 400MG CAP
PROVIDER: PSJPROVIDER, ONE
 TΡ
RECOMMENDATION: ?
 Answer with APSP INTERVENTION RECOMMENDATION, or NUMBER
 Choose from:
 1
 CHANGE DRUG
 2
 CHANGE FORM OR ROUTE OF ADMINISTRATION
 3
 ORDER LAB TEST
 ORDER SERUM DRUG LEVEL
 4
 5
 CHANGE DOSE
 6
 START OR DISCONTINUE A DRUG
 7
 CHANGE DOSING INTERVAL
 NO CHANGE
 8
 9
 OTHER
RECOMMENDATION: 8 NO CHANGE
See 'Pharmacy Intervention Menu' if you want to delete this
intervention or for more options.
Would you like to edit this intervention? N// O
Available Dosage(s)
 400MG
 1.
 800MG
 2.
Select from list of Available Dosages or Enter Free Text Dose: 1 400MG
You entered 400MG is this correct? Yes// YES
MED ROUTE: ORAL (BY MOUTH)// PO
SCHEDULE: QDAY//
 1 ODAY 0900
 2 QDAY-DIG 1300
 3 QDAY-WARF
 1300
CHOOSE 1-3: 1 0900
SCHEDULE TYPE: CONTINUOUS// CONTINUOUS
ADMIN TIMES: 0900//
SPECIAL INSTRUCTIONS:

 START DATE/TIME:
 MAR 16,2011@12:08//
 MAR 16,2011@12:08

 STOP DATE/TIME:
 MAR 17,2011@24:00//
 MAR 17,2011@24:00

Expected First Dose: MAR 17,2011@09:00
PROVIDER: PHARMACIST, SEVENTEEN//
 145
NON-VERIFIED UNIT DOSEMar 16, 2011@12:07:46Page: 1 ofBCMA,EIGHTEEN-PATIENTWard: 7A GENAPID: 666-33-0018Boom-Bed:Ht (cm): 175 26 (12/15)
 2
 Ht(cm): 175.26 (12/15/08)
 Room-Bed:
 PID: 666-33-0018
 DOB: 04/07/35 (75)
 Wt(kg): 100.00 (12/15/08)
 (1)Orderable Item: INDINAVIR CAP, ORAL
 Instructions:
 (2)Dosage Ordered: 400MG
 Duration:
 (3)Start: 03/16/11 12:08
 Med Route: ORAL (BY MOUTH)
 (4)
 (5) Stop: 03/17/11 24:00
 (6) Schedule Type: CONTINUOUS
 (8) Schedule: QDAY
 (9) Admin Times: 0900
 (10) Provider: PHARMACIST, SEVENTEEN
 (11) Special Instructions:
 (12) Dispense Drug
 U/D
 Inactive Date
 INDINAVIR SULFATE 400MG CAP
 1
+-----Enter ?? for more actions-----

```

ED Edit AC ACCEPT Select Item(s): Next Screen// ac ACCEPT Press Return to continue... NATURE OF ORDER: WRITTEN// W ...transcribing this non-verified order.... NON-VERIFIED UNIT DOSE Mar 16, 2011@12:08:04 BCMA,EIGHTEEN-PATIENT Ward: 7A GEN PID: 666-33-0018 Room-Bed: Ht(cm) Page: 1 of 2 Ward: 7A GEN A Room-Bed: Ht(cm): 175.26 (12/15/08) Wt(kg): 100.00 (12/15/08) DOB: 04/07/35 (75) Wt(kg): 100.00 (12/15/08) *(1)Orderable Item: INDINAVIR CAP,ORAL Instructions: *(2)Dosage Ordered: 400MG Duration: (3)Start: 03/16/11 12:08 *(4) Med Route: ORAL (BY MOUTH) (5) Stop: 03/17/11 24:00 (6) Schedule Type: CONTINUOUS *(8) Schedule: QDAY (9) Admin Times: 0900 *(10) Provider: PHARMACIST, SEVENTEEN [w] (11) Special Instructions: (12) Dispense Drug U/D Inactive Date INDINAVIR SULFATE 400MG CAP 1 +-----Enter ?? for more actions------_____ DCDiscontinueEDEditHD(Hold)RN(Renew)FLFlagVFVerify AL Activity Logs Select Item(s): Next Screen// NEXT SCREEN

# 4.9a.1. Clinic Orders

Clinic orders are created via CPRS generally using the Meds Inpatient tab or the IV Fluids tab. Drug orders that have a clinic and an appointment date and time are considered clinic orders. The clinic must be defined with 'ADMINISTER INPATIENT MEDS?' prompt answered YES under the SETUP A CLINIC [SDBUILD] option in the Scheduling package. Defining the clinic in this manner ensures that an appointment date and time are defined. Orders placed via backdoor inpatient medications are not considered clinic orders.

MOCHA v1.0 Enhancements 1 adds drug interaction and therapeutic duplication order checks for clinic orders to Outpatient Pharmacy. Previously Inpatient Medications package performed order checks on active, pending and non-verified clinic orders. With the MOCHA v1.0 Enhancements 1, Inpatient medications will perform enhanced order checks for recently discontinued and expired inpatient medications clinic orders.

For both packages, the system will display clinic orders in a standard format to differentiate them from Inpatient Medications and Outpatient Pharmacy order checks.

Discontinued/expired orders must have a stop date within the last 90 days to be evaluated during enhanced order checks. For pending clinic orders, a variety of start and stop dates are available based on the information that the provider enters during initial order entry. The following are the scenarios that drive which dates will be displayed for the clinic order:

- If there are start/stop dates defined, they are displayed.
- If there are no stop/start dates defined, the 'requested start/stop dates' will be displayed with the word "Requested" prior to the start/stop date header.
- If there are no requested start/stop dates defined, the order date will be displayed and the start/stop date headers will be displayed with "*******" for the date.
- If there is either a requested start date or a requested stop date, the available date will be displayed and "*******" will be displayed for the undefined date.

### **Unit Dose Clinic Order Check example:**

```
Now Processing Enhanced Order Checks! Please wait...

This patient is receiving the following order(s) that have a CRITICAL Drug

Interaction with CIMETIDINE 300 MG:

Clinic Order: PHENYTOIN 100MG CAP (DISCONTINUED)

Schedule: Q8H

Dosage: 100MG

Start Date: FEB 27, 2012@13:00

Stop Date: FEB 28, 2012@15:22:27

Concurrent use of cimetidine or ranitidine may result in elevated levels
```

of and toxicity from the hydantoin.Neutropenia and thrombocytopenia have been reported with concurrent cimetidine and phenytoin.

#### IV Clinic Order Check example:

```
This patient is receiving the following order(s) that have a CRITICAL Drug
Interaction with WARFARIN 2MG TAB:
Clinic Order: POTASSIUM CHLORIDE 20 MEQ (ACTIVE)
Other Additive(s): MAGNESIUM SULFATE 1 GM (1), CALCIUM GLUCONATE 1 GM (2),
HEPARIN 1000 UNITS, CIMETIDINE 300 MG
Solution(s): DEXTROSE 20% 500 ML 125 ml/hr
AMINO ACID SOLUTION 8.5% 500 ML 125 ml/hr
Start Date: APR 05, 2012@15:00
Stop Date: APR 27, 2012@24:00
The pharmacologic effects of warfarin may be increased resulting in severe
bleeding.
```

Therapeutic Duplication - IV and Unit Dose clinic order therapeutic duplications display in the same format as drug interactions.

#### Unit Dose Clinic Order Check example:

```
This patient is already receiving the following INPATIENT and/or OUTPATIENT
order(s) for a drug in the same therapeutic class(es):
Drug(s) Ordered:
POTASSIUM CHLORIDE 30 MEQ
Clinic Order: POTASSIUM CHLORIDE 10MEQ TAB (PENDING)
Schedule: BID
Dosage: 20MEQ
Requested Start Date: NOV 20, 2012@17:00
Stop Date: *******
Class(es) Involved in Therapeutic Duplication(s): Potassium
```

### **IV Order Check example:**

This patient is already receiving the following INPATIENT and/or OUTPATIENT order(s) for a drug in the same therapeutic class(es):

```
Drug(s) Ordered:
 CEFAZOLIN 1 GM
 Clinic Order: CEFAZOLIN 2 GM (PENDING)
 Solution(s): 5% DEXTROSE 50 ML
 Order Date: NOV 20, 2012@11:01
 Start Date: *******
 Stop Date: *******
 Clinic Order: CEFAZOLIN SOD 1GM INJ (EXPIRED)
 Solution(s): 5% DEXTROSE 50 ML
 Start Date: OCT 24, 2012@16:44
 Stop Date: OCT 25, 2012@24:00
Class(es) Involved in Therapeutic Duplication(s): Beta-Lactams,
 Cephalosporins, Cephalosporins - 1st Generation
```

• **Drug-Allergy Interactions** – Drug allergy interactions will be either critical or significant. If the Dispense Drug selected is identified as having an interaction with one of the patient's allergies, the allergy the drug interacts with will be displayed.

**Note:** If the user (who holds the PSJ RPHARM key), is prompted for an intervention and enters 9, which is OTHER, "OTHER FOR RECOMMENDATION" displays. This allows the user to enter unlimited free text as a response to the order check(s).

Example: Remote Allergy/ADR – New Order Entry Backdoor – Both Ingredient and Drug Class Defined

```
Select Action: View Profile// NO New Order Entry
Select DRUG: DILTIAZEM
 Lookup: GENERIC NAME
 CV200
 1 DILTIAZEM (INWOOD) 120MG SA CAP
 2
 DILTIAZEM (INWOOD) 180MG SA CAP
 CV200
 3 DILTIAZEM (INWOOD) 240MG SA CAP
 CV200
 4 DILTIAZEM (INWOOD) 300MG SA CAP
 CV200
 5 DILTIAZEM (INWOOD) 360MG SA CAP
 CV200
Press <RETURN> to see more, '^' to exit this list, '^^' to exit all lists, OR
CHOOSE 1-5: 1 DILTIAZEM (INWOOD) 120MG SA CAP
 CV200
A Drug-Allergy Reaction exists for this medication and/or class!
 Prospective Drug: DILTIAZEM 120MG SA CAP
 Causative Agent: DILTIAZEM
 Historical/Observed: OBSERVED
 Severity: MODERATE
 Ingredients: DILTIAZEM (LOCAL),
 Signs/Symptoms: ITCHING, WATERING EYES, ANOREXIA, NAUSEA, VOMITING,
 ANXIETY, DROWSINESS, DRY MOUTH, DRY NOSE, RASH,
 Drug Class: CV200 CALCIUM CHANNEL BLOCKERS (LOCAL),
 Provider Override Reason: N/A - Order Entered Through VistA
Do you want to Intervene NO// YES
```

Æ

Now creating Pharmacy Intervention For DILTIAZEM (INWOOD) 120MG SA CAP				
PROVIDER: PSJPROVIDER,ONE RECOMMENDATION: 9 OTHER OTHER FOR RECOMMENDATION: No existing text Edit? NO// YES	OP	PROVIDER		
==[ WRAP ]==[ INSERT ]=====< OTHER FOR RECOMMENDATION >====[ <pf1>H=Help ]==== Discussed with doctor and okay to administer.</pf1>				

**Note:** The "OTHER FOR RECOMMENDATION" text field is best used for the Pharmacist reason for overriding the order check(s). For critical drug-drug and allergy/ADR interactions, this information will display when the OCI 'Hidden Action' is used in Inpatient Medications. It will also be available for the nurse to view in the BCMA Display Order detail report

### • CPRS Order Check: Aminoglycoside Ordered

```
Ordering session completion.
Trigger:
Mechanism: For each medication order placed during this ordering session,
the CPRS Expert System requests the pharmacy package to determine if the
medication belongs to the VA Drug Class 'Aminoglycosides'. If so, the
patient's most recent BUN results are used to calculate the creatinine
clearance then OERR is notified and the warning message is displayed.
[Note: The creatinine clearance value displayed in some order check
messages is an estimate based on adjusted body weight if patient height is
> 60 inches. Approved by the CPRS Clinical Workgroup 8/11/04, it is based
on a modified Cockcroft-Gault formula and was installed with patch
OR*3*221.
For more information:
http://www.ascp.com/public/pubs/tcp/1999/jan/cockcroft.shtml
CrCl (male) = (140 - age) x (adj body weight* in kg)
(serum creatinine) x 72
 * If patient height is not greater than 60 inches, actual body weight
is used.
CrCl (female) = 0.85 x CrCl (male)
To calculate adjusted body weight, the following equations are used:
Ideal body weight (IBW) = 50 kg x (for men) or 45 kg x (for women) + 2.3 x
(height in inches - 60)
Adjusted body weight (Adj. BW) if the ratio of actual BW/IBW > 1.3 = (0.3 x)
(Actual BW - IBW)) + IBW
Adjusted body weight if the ratio of actual BW/IBW is not > 1.3 = IBW or
Actual BW (whichever is less)]
Message:
 Aminoglycoside - est. CrCl: <value calculated from most recent
serum creatinine>. (CREAT: <result> BUN: <result>).
Danger Lvl: This order check is exported with a High clinical danger level.
```

### • CPRS Order Check: Dangerous Meds for Patients >64

DANGEROUS MEDS FOR PT > 64 - Yes This is based on the BEERS list. This order check only checks for three drugs: Amitriptyline, Chlorpropamide and Dipyridamole. The workgroup felt that the list of drugs should be expanded. A request can be sent to CPRS for this.

Trigger: Acceptance of pharmacy orderable items amitriptyline, chlorpropamide or dipyridamole.

Mechanism: The CPRS Expert System determines if the patient is greater than 64 years old. It then checks the orderable item of the medication ordered to determine if it is mapped as a local term to the national term DANGEROUS MEDS FOR PTS > 64.

Message: If the orderable item text contains AMITRIPTYLINE this message is displayed:

Patient is <age>. Amitriptyline can cause cognitive impairment and loss of balance in older patients. Consider other antidepressant medications on formulary.

If the orderable item text contains CHLORPROPAMIDE this message is displayed:

Patient is <age>. Older patients may experience hypoglycemia with Chlorpropamide due do its long duration and variable renal secretion. They may also be at increased risk for Chlorpropamide-induced SIADH.

If the orderable item text contains DIPYRIDAMOLE this message is displayed:

Patient is <age>. Older patients can experience adverse reactions at high doses of Dipyridamole (e.g., headache, dizziness, syncope, GI intolerance.) There is also questionable efficacy at lower doses. Danger Lvl: This order check is exported with a High clinical danger level.

### CPRS Order Check: Glucophage Lab Results

Glucophage-Lab Results Interactions

Trigger: Selection of a Pharmacy orderable item.

Mechanism: The CPRS Expert System checks the pharmacy orderable item's local text (from the Dispense Drug file [#50]) to determine if it contains "glucophage" or "metformin". The expert system next searches for a serum creatinine result within the past x number of days as determined by parameter ORK GLUCOPHAGE CREATININE. If the patient's creatinine result was greater than 1.5 or does not exist, OE/RR is notified and the warning message is displayed.

Message: Metformin- no serum creatinine within past <x> days. else: Metformin - Creatinine results: <creatinine greater than 1.5 w/in past <x> days>

Danger Lvl: This order check is exported with a High clinical danger level.

# 4.9.1. Order Validation Checks

The following order validation checks will apply to Unit Dose orders and to intermittent IV orders.

**Note:** IV orders do not have Schedule Type.

# • Order Validation Check One

For intermittent IV orders, references to an order's Schedule Type will refer to either the TYPE OF SCHEDULE from the Administration Schedule file (#51.1), or PRN for schedule names in PRN format, or CONTINUOUS for schedule names in Day of Week format.

# • Order Validation Check Two

The system shall use the schedule type of the schedule from the Administration Schedule file independent of the schedule name when processing an order to determine if administration times are required for a particular order.

# • Order Validation Check Three

If an order has the Schedule Type of Continuous, the Schedule entered is NOT in Day of Week (Ex. MO-FR) or PRN (Ex. TID PC PRN) format, and the frequency associated with the schedule is one day (1440 minutes) or less, the system will not allow the number of administration times associated with the order to be greater than the number of administration times calculated for that frequency. The system will allow for the number of administration times to be LESS than the calculated administration times for that frequency but not less than one administration time. (For example, an order with a schedule of BID is associated with a frequency of 720 minutes. The frequency is divided into 1440 minutes (24 hours) and the resulting calculated administration time is two. For this order, the number of administration times allowed may be no greater than two, but no less than one. Similarly, a schedule frequency of 360 minutes must have at least one administration times.)

If an order has the Schedule Type of Continuous, the Schedule entered is NOT in Day of Week (Ex. MO-FR) or PRN (Ex. TID PC PRN) format, and the frequency associated with the schedule is **greater than one day** (1440 minutes) and evenly divisible by 1440, only one administration time is permitted. (For example, an order with a schedule frequency of 2880 minutes must have ONLY one administration time. If the frequency is greater than 1440 minutes and not evenly divisible by 1440, no administration times will be permitted.)

The system shall present warning/error messages to the user if the number of administration times is less than or greater than the maximum admin times calculated for the schedule or if no administration times are entered. If the number of administration times entered is less than the maximum admin times calculated for the schedule, the warning message: "The number of admin times entered is fewer than indicated by the schedule." shall appear. In this case, the user will be allowed to continue after the

warning. If the number of administration times entered is greater than the maximum admin times calculated for the schedule, the error message: "The number of admin times entered is greater than indicated by the schedule." shall appear. In this case, the user will not be allowed to continue after the warning. If no admin times are entered, the error message: "This order requires at least one administration time." shall appear. The user will not be allowed to accept the order until at least one admin time is entered.

# • Order Validation Check Four

If an order has a Schedule Type of Continuous and is an Odd Schedule {a schedule whose frequency is not evenly divisible by or into 1440 minutes (1 day)}, the system shall prevent the entry of administration times. For example, Q5H, Q17H – these are not evenly divisible by 1440. In these cases, the system shall prevent access to the administration times field. No warning message is presented.

## • Order Validation Check Five

If an order has a Schedule Type of Continuous with a non-odd frequency of greater than one day, (1440 minutes) the system shall prevent more than one administration time, for example, schedules of Q72H, Q3Day, and Q5Day.

If the number of administration times entered exceeds one, the error message: "This order requires one admin time" shall appear. If no administration times are entered, the error message: "This order requires at least one administration time." shall appear. The user will not be allowed to accept the order until at least one admin time is entered.

## • Order Validation Check Six

If an order has a Schedule Type of One Time, or if an order is entered with a schedule that is defined in the schedule file as One Time, the system shall prevent the user from entering more than one administration time.

If more than one administration time is entered, the error message: "This is a One Time Order - only one administration time is permitted." shall appear. No administration times are required.

## Order Validation Check Seven

For an order with a Schedule Type of Continuous where no doses/administration times are scheduled between the order's Start Date/Time and the Stop Date/Time, the system shall present a warning message to the user and not allow the order to be accepted or verified until the Start/Stop Date Times, schedule, and/or administration times are adjusted so that at least one dose is scheduled to be given.

If the stop time will result in no administration time between the start time and stop time, the error message: "There must be an admin time that falls between the Start Date/Time and Stop Date/Time." shall appear.

# 4.9.2. Display of Provider Overrides and Pharmacist Interventions

In Inpatient Medications, the first time a field preceded by an asterisk (*) is selected for editing and when renewing an order, if Current Pharmacist Interventions exist for the order, entering Y (Yes) at the prompt, "Order Check Overrides/Interventions exist for this order. Display? (Y/N)? Y//," will display the following information when the fields are populated with data:

- Heading: **Current Pharmacist Interventions for this order**
- Intervention Date/Time
- Provider
- Pharmacist
- Drug,
- Instituted By
- Intervention
- Other For Recommendation
- Originating Package
- Was Provider Contacted
- Provider Contacted
- Recommendation Accepted
- Agree With Provider
- Rx #
- Division
- Financial Cost
- Other For Intervention
- Reason For Intervention
- Action Taken
- Clinical Impact
- Financial Impact

```

 ** Current Provider Overrides for this order **
Overriding Provider: PSJPROVIDER, ONE (PROVIDER)
Override Entered By: PSJPROVIDER, ONE (PROVIDER)
 Date/Time Entered: 7/12/11 09:13
 Override Reason: Testing 9 OTHER
 CRITICAL drug-drug interaction: METRONIDAZOLE 250MG TAB and WARFARIN NA
 (GOLDEN STATE) 2MG TAB [ACTIVE] - Concurrent use of anticoagulants with
 metronidazole or tinidazole may result in reduced prothrombin activity and/or
 increased risk of bleeding. - Monograph Available
 CRITICAL drug-drug interaction: METRONIDAZOLE 250MG TAB and WARFARIN(GOLDEN
 ST) 0.5MG(1/2X1MG) TAB [UNRELEASED] - Concurrent use of anticoagulants with
 metronidazole or tinidazole may result in reduced prothrombin activity and/or
 increased risk of bleeding. - Monograph Available
Press RETURN to Continue or '^' to Exit :
** Current Pharmacist Interventions for this order **

Intervention Date: 7/12/11 09:14
Provider: PSJPROVIDER, ONE
 Pharmacist: PSJPHARMACIST, ONE
```

Drug: METRONIDAZOLE 250MG TAB	Instituted By: PHARMACY
Intervention: CRITICAL DRUG INTERACTION	
Recommendation: OTHER	Originating Package: INPATIENT
Other For Recommendation:	
INTERVENTION FOR CRITICAL DRUG-DRUG	
Press RETURN to Continue or '^' to Exit :	

Intervention TIME displays to the right of the date (e.g., 01/18/11 09:04)

If Historical Overrides/Interventions exist for an order, entering Y (Yes) at the prompt: "View Historical Overrides/Interventions for this order (Y/N)? Y//," displays the Historical Pharmacist Intervention information:

```

 ** Historical Pharmacist Interventions for this order **
Intervention Date: 07/12/11 09:14
Provider: PSJPROVIDER, ONE
 Pharmacist: PSJPHARMACIST, ONE

 Provider:
 PSJPROVIDER,ONE
 Pharmacist:
 PSJPHARMACI

 Drug:
 METRONIDAZOLE
 250MG
 TAB
 Instituted
 By:
 PHARMACY

Intervention: CRITICAL DRUG INTERACTION
Recommendation: OTHER
 Originating Package: INPATIENT
Other For Recommendation:
 Testing 9 OTHER
Press RETURN to Continue or '^' to Exit :

 ** Historical Provider Overrides for this order **

Overriding Provider: PSJPROVIDER, ONE (PROVIDER)
Override Entered By: PSJPROVIDER, ONE (PROVIDER)
 Date/Time Entered: 07/12/11 09:13
 Override Reason: Testing 9 OTHER
 CRITICAL drug-drug interaction: METRONIDAZOLE 250MG TAB and WARFARIN NA
 (GOLDEN STATE) 2MG TAB [ACTIVE] - Concurrent use of anticoagulants with
 metronidazole or tinidazole may result in reduced prothrombin activity and/or
 increased risk of bleeding. - Monograph Available
 CRITICAL drug-drug interaction: METRONIDAZOLE 250MG TAB and WARFARIN(GOLDEN
 ST) 0.5MG(1/2X1MG) TAB [UNRELEASED] - Concurrent use of anticoagulants with
 metronidazole or tinidazole may result in reduced prothrombin activity and/or
 increased risk of bleeding. - Monograph Available
```

Intervention TIME displays to the right of the date (e.g., 01/18/11 09:04. Current Pharmacist Intervention fields and labels also display, when the fields are populated.

**Note:** In Inpatient Medications, if no Current Pharmacist Interventions exist when editing a field preceded by an asterisk (*),the following displays:

```
** Current Pharmacist Interventions for this order **
```

No Pharmacist Interventions to display

# 4.10. Pharmacy - Edit Clinic Med Orders Start Date/Time [PSJ ECO]

The *Edit Clinic Med Orders Start Date/Time* [PSJ ECO] option allows the user to change the selected date/range of all active or non-verified clinic orders (Unit Dose, IV, IVP/IVPB) to a new single START DATE/TIME for a patient(s) within a selected clinic. This option provides:

- Menu options that allow the pharmacist to edit the Start Date/Time of a patient clinic order
- Workflow user entry prompts for selection by clinic, patient or medication start date
- A patient profile display of active or non-verified clinic orders for date/time change selected
- Automatic retrieval, one patient at a time, based on previous work flow selection, when editing a medication Start Date/Time for one or multiple patient clinic med orders. Entered Date/Time changes are confirmed for each patient.
- Select actions and views for the clinic order entry profile
- Various message prompts to the user when certain med order conditions occur, allowing the user to view, exit, or proceed with the edit process

# 4.10.1. Search Med Orders Date Entry

A search med orders date entry prompt is the first prompt from the *Edit Clinic Med Orders Start Date/Time* [PSJ ECO] menu option:

- The Begin Search Date defaults to "TODAY//" (current date).
- The End Search Date defaults to the entered Begin Search Date. The End Search Date shall not precede the Begin Search Date.

## Example: Prompt that End Search Date Shall Not Precede Begin Search Date

```
Begin Search Date: TODAY//06/01 (JUN 01, 2012)
End Search Date: Jun 01, 2012// 05/15 (MAY 15, 2012)
Response must not precede 6/1/2012.
End Search Date: Jun 01, 2012//
```

- Time entry with the date is optional.
- The search must include all active or non-verified clinic orders within the selected date range, not just those with med start date within the range. Current business rules apply for date/time validation entry.

#### **Example: Prompt to Search Begin and End Dates**

```
Search for Active and Non-Verified CLINIC Medication Orders
that fall within the date range selected below:
Begin Search Date: TODAY// (default to current date)
```

End Search Date: (default to the entered Begin Search Date:)

# 4.10.2. Search by Clinic, Clinic Group or Patient

The entry prompt "Search by CLINIC (C), CLINIC GROUP (G), or PATIENT (P):" allows the user to search by clinic, clinic group or patient, with no default, from the *Edit Clinic Med Orders Start Date/Time* [PSJ ECO] menu option.

## Example: Prompt to Select Clinic, Clinic Group or Patient

Search by CLINIC (C), CLINIC GROUP (G) or PATIENT (P):

The appropriate entry prompt "C," "G," or "P" is provided and allows the user to enter a Clinic, Clinic Group or Patient name. Current business rules apply to the entry of clinic name, clinic group or patient name.

## Table: Prompt Entry for Clinic, Clinic Group or Patient

Entry Result	System Prompt	User Entry
C	"SELECT CLINIC:"	Clinic name – case inclusive
		(display clinics that are
		marked allow clinic orders)
G	"SELECT CLINIC GROUP"	Clinic group name
Р	"SELECT PATIENT:"	Patient name

The entry prompt, "SELECT CLINIC:" or "SELECT PATIENT:" is repeated allowing the user to select multiple clinics or multiple patients by entering individual names for the search. A blank return stops the search, and the process continues.

# 4.10.3. Select Patient from Clinic

If the user selects "Clinic," the numbered list of active patients' full names displays in alphabetical order by last name for all active or non-verified clinic orders (Unit Dose, IV, IVP, IVPB) from the med orders date/time range entered.

## **Example: Display Patient List**

```
CLINIC ORDERS - PATIENT CLINIC

No. PATIENT

1 CPRSPATIENT, ONE (0091)

2 CPRSPATIENT, TWO (5555)

3 CPRSPATIENT, THREE (0038)

Select 1 - 3:
```

If the user selects "Clinic," an entry prompt of "Select N - N:" displays. N - N represents the begin/end number of displayed patients. The user may select one or multiple patients. Current business rules apply to numbered entry list selection.

**Example: Prompt to Select Patient** 

Select 1 - 1:

# 4.10.4. View Patient Clinic Order Entry Profile

A Clinic Order Entry Patient profile view of active followed by non-verified orders, is provided based on the filter selection choices previously made.

**Example: Display Clinic Order Entry Patient Profile** 

```
 May U6, 2011@09:46:50
 Page: 1 of

 RSPATIENT,ONE
 Ward: 3 North

 PID: 666-01-0123
 Room-Bed: 123-A
 Ht(cm): ____ (____

 DOB: 10/10/58 (52)
 Wt(kg): ____ (_____

Clinic Order Entry
 Page: 1 of 2
CPRSPATIENT.ONE
 Sex: MALE
 Last Admitted: 03/28/11
 Discharged: 03/28/11
 Dx: SICK
 CLINIC ORDERS: May 10, 2013 to May 12, 2013@24:00
 - - - - - - - - - - PATIENT CLINIC - - - -
 1 FLUOROURACIL INJ,SOLN
Give: IV ONCE
2 ABACAVIR/LAMIVUDINE TAB
 C 05/12 05/17 A
 C 05/10 05/17 N
 Give: 1 TABLET PO BID
 Enter ?? for more actions
 Edit Start Date VP View Profile
View Order Detail CD Change Date Range
ES
VD
Select Action:Quit//
 Æ
```

**Note:** If the user selects "by Patient" orders for all clinics for that patient are displayed rather than orders from a single clinic. This is the alternate path re-entry point when selecting by patient.

The following user actions are provided in the Clinic Order Entry Patient profile:

- ES Edit Start Date
- VD View Order Detail
- VP View Profile
- CD Change Date Range
- Quit

## 4.10.4.1. ES Edit Start Date

The "ES" (Edit Start Date) action allows the user to select medication orders to edit. The system provides an entry prompt "Select Orders: (N-N):" when ES is entered. (N - N) represents the begin/end number from the displayed number list in the Clinic Order Entry profile. The system proceeds to entry prompt "NEW START DATE/TIME:"

# 4.10.4.2. VD View Order Detail

The "VD" (View Order Detail) action allows the user to select the medication orders to view. The following attributes are provided:

- View Only
- No Patient Demographics
- Order Details Only
- Allowed Action of QUIT

Example: Display VD View Order Detail

Patient: CPRSPATIENT, THREE	Status: ACTIVE
*(1) Additives: Order number: 1 5-FLUOURACIL 11 MG	Type: ADMIXTURE
*(2) Solutions:	
DEXTROSE 20% DEXTROSE TEST 500 ML	
Duration:	*(4) Start: 04/12/12 09:39
*(3) Infusion Rate: 11 ml/hr	
*(5) Med Route: IM	*(6) Stop: 04/13/12 24:00
*(7) Schedule:	Last Fill: 04/12/12 09:44
(8) Admin Times:	Quantity: 1
*(9) Provider: MACOY, BONES [es]	Cum. Doses: 1
(10) Other Print: (11) Remarks :	
IV Room: TST ISC ROOM	
Entry By: PROVIDER, ONE	Entry Date: 04/12/12 09:44
Enter RETURN to continue or '^' to exit: Se	lect Action: Ouit// Ouit

# 4.10.4.3. VP View Profile

The "VP" (View Profile) action allows the user to view the order profile for all medication orders. The following attributes are provided:

- Entire Patient Profile Non-Clinic and Clinic medication orders are displayed.
- This is a display only action.
- The Quit action is allowed.

Medication orders display in the following sequence:

- a. Non-clinic inpatient medication orders display in the usual manner.
- b. Clinic medication orders display by clinic name in alphabetical order as follows:.
  - Pending
  - Non-verified
  - Active
  - Discontinued/expired
- c. Non-active, non-clinic medication orders display at the bottom of the profile list.

#### **Example: Display VP View Profile**

INPATIENT MEDICATIONS 03/06/13 10:17 VAMC: ALBANY (500) _ _ _ _ _ _ _ _ _ _ _ _ _ _ _ _ _ DOB: 07/07/67 (45) Wt(kg): Admitted: 10/31/94 Last transferred: 05/07/03 RSA (m2): Wt(kg): Sex: FEMALE Dx: SICK CrCL: <Not Found> BSA (m2): _ Allergies: CEFAZOLIN, PENICILLIN, VALIUM, WARFARIN, ASPIRIN, BISMUTH SUBSALICYLATE, EGGS, LACTOSE, MILK, BACON ( FREE TEXT ), ICE CREAM, STRAWBERRIES NV Aller.: CIMETIDINE ADR: AMPICILLIN - - - - - - - - - - - A C T I V E - - - - - · BACLOFEN TAB 1 Give: 10MG PO Q4H R 03/04 03/15 A 2 CEFAMANDOLE INJ C 02/13 03/17 N Give: 10 GM IVP Q3D@0900 5-FLUOURACIL 100 MG 3 C 02/15 03/17 N in DEXTROSE 10% 1000 ML 200 ml/hr BACLOFEN TAB C **** **** P 4 Give: 20MG PO BID C **** ***** P 5 CAPTOPRIL TAB Give: 25MG PO BID C **** ***** P FLUOROURACIL INJ, SOLN Give: 100MG/2ML IV BID BACLOFEN TAB C 02/25 03/27 A 7 Give: 10MG ORALSL Q4H Instructions too long. See Order View or BCMA for full text. View ORDERS (1-7):

## 4.10.4.4. CD Change Date Range

The "CD" (Change Date Range) action in the Clinic Order Entry view allows the user to change the search date range for the current patient's clinic orders. The user may begin a new search by entering a new Begin Search Date and End Search Date for the current patient and continue with the ECO process. The original date range entry remains unchanged for other patients after completing the CD action for the current patient. To assist the user in selecting clinics and patients, clinics are displayed alphabetically along with the associated patients, within the selected date range and clinic group. The Clinic Order Entry profile displays after the completion of the patient selection for all the selected clinics.

#### **Example: Clinic and Patient Display**

Search by CLINIC (C), CLINIC GROUP (G), or PATIENT (P) : gROUP Select CLINIC GROUP: gROUP ONE CLINIC ORDERS - BECKY'S CLINIC No. PATIENT 1 CPRSPATIENT, ONE (0091) 2 CPRSPATIENT, TWO (5555) 3 CPRSPATIENT, THREE (0038) 4 CPRSPATIENT, FOUR (0237) Select 1 - 4: 3 CLINIC ORDERS - CLINIC (45) No. PATIENT 1 CPRSPATIENT, TWO (5555) 2 CPRSPATIENT, THREE (0038) Select 1 - 2: 1

If the user selects by "Patient," and no active/non-verified orders exist within the entered date range, the below message displays.

#### Example: No Active/Non-Verified Clinic Orders by Patient Message

```
No ACTIVE AND/OR NON-VERIFIED Clinic Orders found for this patient
```

If the user selects by "Clinic," and no active/non-verified orders exist within the entered date range, the below message displays.

#### Example: No Active/Non-Verified Clinic Orders by Clinic Message

```
NO ACTIVE AND/OR NON-VERIFIED ORDERS FOR SELECTED CLINIC
```

### 4.10.4.5. Quit

The entry prompt "Select Action: Quit//" displays on the Clinic Order Entry Patient profile after the Inpatient Medications profile display for the selected patient(s). The number entered forces the use of the VD action with a "Enter RETURN to continue or '^' to exit" prompt.

### Example: Entering a Number Response to "Select Action: Quit//" Prompt

```
Select Action: Quit// 1

Action: Quit// 1

Action: Dosage Ordered: 100MG
Duration: Duration: Start: 06/18/12 11:00
Med Route: ORAL (PO)
Stop: 06/22/12 11:00
Schedule Type: CONTINUOUS
Schedule: BID
Admin Times: 09-17
```

Provider: PROVIDER, ONE [s] Dispense Drugs	U/D	Units Disp'd		Inactive Date
ATENOLOL 100MG TAB	1	0	0	
Self Med: NO				
Entry By: MCCOY, BONES Enter RETURN to continue or '^' to exit:		En	try Date	2: 05/31/12 12:28>

# 4.10.5. Entering a New Start Date/Time

The entry prompt "NEW START DATE/TIME:" displays allowing the user to enter a new Start Date/Time. After the user enters a new Start Date/Time, a prompt displays giving the user the ability to change the calculated Stop Date/Time.

#### **Example: Prompt Entry for New Start Date/Time**

NEW START DATE/TIME: 05/16/2011@1100

# 4.10.6. Order Entry View with New Start Date

The Clinic Order Entry view, based on Begin search date and the NEW end date, if greater than the original entered end date of the search, re-displays after the user enters "YES" to the "CHANGE ALL START DATES/TIME TO" prompt.

#### Example: Display Clinic Order Entry with New Start Date

Clinic Order Entry BCMAPATIENT,FIVE	Apr 13, 2012@14: Last Ward: 3 NORT		Page:	1 of	1
	Last Room-Bed: 1-2		(cm):	(	)
DOB: 09/16/60 (51)			(kg):		;
Sex: MALE	La		d: 12/05/08	·	
Dx: FLUID IN LUNGS			d: 04/10/12		
	Apr 20, 2013 to Apr 2	5			
CHINIC ORDERS:	API 20, 2013 CO API 2	.1, 2013@24	••••		
	BECKY'S CLIN	IIC			
1 DIPHENHYDRAMINE	INJ, SOLN	C 04/2	1 04/26 N		
Give: 10MG IM	WEEKLY				
2 ACETAMINOPHEN TA	В	R 04/2	0 04/25 N		
Give: 10 MG PO	04H				
	CLINIC (45)				
3 RANITIDINE TAB	( ,		0 04/23 N		
Give: 300 MG P	O BID-AM				
	CLINIC PATTERN	1 45			
4 HEPARIN 11 ML (1			0 04/21 N		
in 5% DEXTROSE 5	,	: 01/2	0 0H/ZI N		
Enter ?? for m					
ES Edit Start Date	VD VIEW Order Deta	ITT VP	view Profile	е	
Select Action:Quit//					

# 4.10.7. New Start Date Update Confirmation

After the user answers "YES" to the "Are you sure?" confirmation of the new Start Date/Time change, the prompt "**NATURE OF ORDER: SERVICE CORRECTION**//" displays for an ACTIVE Clinic Order, with a default of SERVICE CORRECTION.

#### **Example: Nature of Order Prompt**

NATURE OF ORDER: SERVICE CORRECTION//

The selected record(s), along with the applicable message for each order, is updated, using current business functionality.

## **Example: Update Message**

```
Now working on order:
 BACLOFEN
 07/01/12 11:11
 Give: 10 MG PO OID
NATURE OF ORDER: SERVICE CORRECTION// S
...discontinuing original order...
 ... creating new order....
Pre-Exchange DOSES:

Now working on order:
 CEFAMANDOLE
 05/22/12 08:00
 Give: 44 GM IV
...updating order.....
...updating OE/RR...
 Now working on order:
 DAPSONE
 04/23/12 12:00
 Give: 50 MG PO QAM
...updating order.....
...updating OE/RR...

Now working on order:
 05/20/12 12:00
 FLUOROURACIL
 Give: 11 MG IM
...updating order.....
...updating OE/RR...
```

After the user enters "QUIT" or when editing by clinic with multiple patients, the system mimics the *Non-Verified/Pending Orders* [PSJU VBW] option when cycling through the remaining selected patient(s).

Note: The Nature of Order prompt does not display for edits made to orders that are not active, e.g., orders with a status of non-verified.

# 4.10.8. Conditional Messages Displaying after New Start Date

Individual message prompts may or may not be presented after the new start date/time is entered for the patient. These depend on various validations that are being checked which the user may need to review or act upon. None, one, or more messages may display depending upon the entry.

# 4.10.8.1. New Start Date No Earlier than Now

A change to a new start date, earlier than "NOW" is not allowed. If the new start date entered is earlier than "NOW" the following prompt displays: "Start Date/Time earlier than NOW is not allowed. Re-enter start date. Enter new Start Date/Time:".

# 4.10.8.2. New Start Date beyond 365 Days

A change to a new Start DATE beyond 365 days is not allowed.

#### **Example: Message Start Date Beyond 365 Days**

```
Start Date cannot be more than 365 days from today. Re-enter Start Date.
Enter new Start Date/Time:
Note: The system cycles back to the enter new start/date prompt entry until the new start/date time is less than 365 days.
```

## 4.10.8.3. Other Orders Exist

The message below displays when orders exist for the date entered at the "new Start Date/Time:" prompt. The existing active orders also display.

#### **Example: Message Other Orders Exist**

```
* This patient has active order(s) on Jun 04, 2012. *
 PROCHLORPERAZINE 06/01/12 11:11
 Give: 5 MG/1 ML IV WEEKLY
Do you want to view the profile?
```

• If the user answers "YES," a Profile View for the selected orders for the Start Date/Time edit for the new date displays followed by the prompt to continue.

**Example: Display View Profile for Selected Order** 

```
<begin profile display>
 VP view
 <end profile display>
The following orders have been selected for Start Date/Time edit:
 <selected orders listed>
 The Start Date/Time for the selected orders will be changed to <May 16,
2012@11:00>. Do you want to continue? //
```

• If the user answers "NO," the "new Start Date/Time:" prompt to re-enter a new Start Date/Time displays.

#### 4.10.8.4. New Start Date After One or More Stop Dates

The message below and prompt display, with no default, when the new start date is after one or more stop date(s).

#### **Example: Display Start Date After Stop Date**

```
* The new start date is after one or more stop date(s). *
The stop date(s) will be automatically changed to reflect the new start date.
```

Do you want to view the profile?

- If the user answers "YES," the process continues.
- If the user answers "NO," the "new Start Date/Time:" prompt to re-enter a new Start Date/Time displays.

The selected changed med orders display followed by the message: "The Start Date/Time for the selected orders will now be changed to mm/dd/yy hh:mm (user entered Start Date/Time.) Are you sure?"

**Example: Prompt to Confirm Changed Start Date** 

```
Selected Orders:

Current Start Date/Time

Current Start Date/Time
Current Start Date/Time
Current Start Date/Time
Current Start Date/Time
Current Start Date/Time
Current Start Date/Time
Current Start Date/Time
Current Start Date/Time
Current Start Date/Time
Current Start Date/Time
Current Start Date/Time
Current Start Date/Time
Current Start Date/Time
Current Start Date/Time
Current Start Date/Time
Current Start Date/Time
Current Start Date/Time
Current Start Date/Time
Current Start Date/Time
Current Start Date/Time
Current Start Date/Time
Current Start Date/Time
Current Start Date/Time
Current Start Date/Time
Current Start Date/Time
Current Start Date/Time
Current Start Date/Time
Current Start Date/Time
Current Start Date/Time
Current Start Date/Time
Current Start Date/Time
Current Start Date/Time
Current Start Date/Time
Current Start Date/Time
Current Start Date/Time
Current Start Date/Time
Current Start Date/Time
Current Start Date/Time
Current Start Date/Time
Current Start Date/Time
Current Start Date/Time
Current Start Date/Time
Current Start Date/Time
Current Start Date/Time
Current Start Date/Time
Current Start Date/Time
Current Start Date/Time
Current Start Date/Time
Current Start Date/Time
Current Start Date/Time
Current Start Date/Time
Current Start Date/Time
Current Start Date/Time
Current Start Date/Time
Current Start Date/Time
Current Start Date/Time
Current Start Date/Time
Current Start Date/Time
Current Start Date/Time
Current Start Date/Time
Current Start Date/Time
Current Start Date/Time
Current Start Date/Time
Current Start Date/Time
Current Start Date/Time
Current Start Date/Time
Current Start Date/Time
Current Start Date/Time
Current Start Date/Time
Current Start Date/Time
Current Start Date/Time
Current Start Date/Time
Current Start Date/Time
Current Start Date/Time
Current Start Date/Time
Current Start Date/Time
Current Start Date/Time
Current Start Date/Time
Current Start Date/Time
Current Start Date/Time
Current Start Date/Time
Current Start Date/Time
Current Start Date/Time
Curre
```

The process returns to the "Enter a new Start Date/Time:" prompt. The existing business rule for a new order is used to calculate the med order stop date from the med start date.

# 4.10.9. Conditional Messages Displaying after Selection of Orders

The following individual message prompts may or may not be presented after the ES selection when selecting the clinic med order(s). These depend on various validations that are being checked which the user may need to review or act upon. None, one, or more messages may display depending upon the entry.

## 4.10.9.1. ON CALL Orders

ON CALL (OC) status can only be set for IV orders. If the user selects a Clinic IV order with an ON CALL status, the message: "Orders with ON CALL Status cannot be edited....." displays. ES action changes to orders with ON CALL status are not allowed.

## **Example: Selecting ON CALL Orders**

Press Return to continue...

# 4.10.9.2. ON HOLD Orders

If the user selects ON HOLD orders, the message: "ON HOLD orders cannot be edited...."displays. ES action changes to orders ON HOLD are not allowed.

#### **Example: Selecting ON HOLD Orders**

Press Return to continue...

## 4.10.9.3. Complex Orders

If the user selects complex orders, the message: "Complex Orders cannot be edited – no changes will be applied to any of the following Complex order components:....." displays. ES action changes to complex orders are not allowed.

#### **Example: Selecting Complex Orders**

# 4.10.9.4. Orders for More than One Clinic

If the user selects orders for more than one clinic, the message: "You have selected orders from different clinics do you want to continue?" displays:

- If the user answers "NO," the Clinic Order Entry profile view of order(s) for the selected patient(s) re-displays.
- If the user answers "YES," the process continues.

# 4.10.9.5. Orders with different Start Date/Times

If the user selects orders for more than one Start Date/Time, the message: "You have selected orders with different Start Date/Time, do you want to proceed?" displays:

- If the user answers "NO," the Clinic Order Entry profile view of order(s) for the selected patient(s) re-displays.
- If the user answers "YES," the process continues.

## 4.10.9.6. Orders for More than one Clinic with Different Start Date/Times

If the user selects orders for more than one clinic with different Start Date/Times, the message below displays:

## Example: Orders for More than One Clinic with Different Start Date/Times

```
You have selected orders from different clinics
and with different Start Date/Times.
Do you want to continue?
You have selected orders from different clinics
and with different Start Date/Times.
```

- If the user answers "NO," the Clinic Order Entry profile view of order(s) for the selected patient(s) re-displays.
- If the user answers "YES," the process continues.

# 5. Maintenance Options

All of these maintenance options are located on the Unit Dose Medications menu.

# 5.1. Edit Inpatient User Parameters

# [PSJ UEUP]

The *Edit Inpatient User Parameters* option allows users to edit various Inpatient User parameters. The prompts that will be encountered are as follows:

• "PRINT PROFILE IN ORDER ENTRY:"

Enter **YES** for the opportunity to print a profile after entering Unit Dose orders for a patient.

• "INPATIENT PROFILE ORDER SORT:"

This is the sort order in which the Inpatient Profile will show inpatient orders. The options will be sorted either by medication or by start date of order. Entering the words "**Medication Name**" (or the number **0**) will show the orders within schedule type (continuous, one-time, and then PRN) and then alphabetically by drug name. Entering the words "**Start Date of Order**" (or the number **1**) will show the order chronologically by start date, with the most recent dates showing first and then by schedule type (continuous, one-time, and then PRN).

**Note**: The Profile first shows orders by status (active, non-verified, and then non-active).

• "LABEL PRINTER:"

Enter the device on which labels are to be printed.

• "USE WARD LABEL SETTINGS:"

Enter **YES** to have the labels print on the printer designated for the <u>ward</u> instead of the printer designated for the <u>pharmacy</u>.

# 5.2. Edit Patient's Default Stop Date [PSJU CPDD]

This option is locked with the PSJU PL key.

The "UD DEFAULT STOP DATE/TIME:" prompt accepts the date and time entry to be used as the default value for the STOP DATE/TIME of the Unit Dose orders during order entry and renewal processes. This value is used only if the corresponding ward parameter is enabled. The order entry and renewal processes will sometimes change this date and time.

**Note**: If the Unit Dose order, being finished by the user, is received from CPRS and has a duration assigned, the UD DEFAULT STOP DATE/TIME is displayed as the Calc Stop date/time.

When the SAME STOP DATE ON ALL ORDERS parameter is set to yes, the module will assign a default stop date for each patient. This date is initially set when the first order is entered for the patient, and can change when an order for the patient is renewed. This date is shown as the default value for the stop date of each order entered for the patient. However, if a day or dose limit exists for the selected Orderable Item, and the limit is less than the default stop date, the earlier stop date and time will be displayed.

# 6. Output Options

Most of the Output Options are located under the *Reports Menu* option on the *Unit Dose Medications* menu. The other reports are located directly on the *Unit Dose Medications* menu.

# 6.1 PAtient Profile (Unit Dose)

# [PSJU PR]

The *PAtient Profile (Unit Dose)* [PSJU PR] option allows a user to print a profile (list) of a patient's orders for the patient's current or last (if patient has been discharged) admission, by group (G), ward (W), clinic (C), or patient (P). When group is selected, a prompt to select by ward group (W) or clinic group (C) displays. If the user's terminal is selected as the printing device, this option will allow the user to select any of the printed orders to be shown in complete detail, including the activity logs, if any.

The *PAtient Profile (Unit Dose)* [PSJU PR] option also allows for viewing a list of clinic orders. New clinic orders cannot be created. Clinic orders are displayed separately from non-clinic orders.

## **Example: Patient Profile**

Select Unit Dose Medications Option: PAtient Profile (Unit Dose) Select by GROUP (G), WARD (W), CLINIC (C), or PATIENT (P): P Patient <Enter> Select PATIENT: PSJPATIENT1,ONE 000-00-0001 08/18/20 1 EAST Select another PATIENT: <Enter> SHORT, LONG, or NO Profile? SHORT// <Enter> SHORT Show PROFILE only, EXPANDED VIEWS only, or BOTH: PROFILE// <Enter> Select PRINT DEVICE: <Enter> NT/Cache virtual TELNET terminal

UNIT DOSE PROFILE 09/13/00 16:20 SAMPLE HEALTHCARE SYSTEM Ward: 1 EAST PSJPATIENT1,ONE Ward: 1 EAST PID: 000-00-0001 Room-Bed: B-12 Ht(cm): _____ (_____ DOB: 08/18/20 (80) Sex: MALE Dx: TESTING CrCL: <Not Found> BSA (m2): ____ Allergies: No Allergy Assessment ADR: - - - - - - - - - - - - - A C T I V E - - -Give: 500MG PO QID 1 -> AMPICILLIN CAP C 09/07 09/21 A NF 2 -> HYDROCORTISONE CREAM, TOP C 09/07 09/21 A NF Give: 1% TOP QDAILY C 09/07 09/21 A NF -> PROPRANOLOL 10MG U/D Give: PO QDAILY View ORDERS (1-3): 1

-----report continues-----

#### **Example: Patient Profile (continued)**

						-	
Patient: PSJPATIENT1,ONE			Status:	ACTIVE			
Orderable Item: AMPICILLIN CAP							
Instructions:							
Dosage Ordered: 500MG							
Duration:			Start:	09/07/00	15:00		
Med Route: ORAL (PO)			Stop:	09/21/00	24:00		
Schedule Type: CONTINUOUS							
Schedule: QID							
Admin Times: 01-09-15-20							
Provider: PSJPROVIDER,ONE	[w]						
					Inactive		
Dispense Drugs		U/D	Disp'd	Ret'd	Date		
		·					
AMPICILLIN 500MG CAP		1	0	0			
ORDER NOT VERIFIED							
Self Med: NO						12.27	
Entry By: PSJPROVIDER, ONE			EI	itry Date	: 09/07/00	13:37	

# 6.2. Reports Menu [PSJU REPORTS]

The Reports Menu option contains various reports generated by the Unit Dose package.

**Note**: All of these reports are <u>QUEUABLE</u>, and it is <u>strongly suggested</u> that these reports be queued when run.

#### **Example: Reports Menu**

```
Select Reports Menu Option: ?

7 7 Day MAR

14 14 Day MAR

24 24 Hour MAR

AP1 Action Profile #1

AP2 Action Profile #2

AUthorized Absence/Discharge Summary

Extra Units Dispensed Report

Free Text Dosage Report

INpatient Stop Order Notices

Medications Due Worksheet

Patient Profile (Extended)
```

# 6.2.1. 24 Hour MAR [PSJU 24H MAR]

The 24 Hour MAR option creates a report that can be used to track the administration of a patient's medications over a 24-hour period. The 24 Hour MAR report includes:

- Date/time range covered by the MAR using a four-digit year format
- Institution Name
- Ward/Clinic*
- Patient demographic data
- Time line
- Information about each order

*For Outpatients receiving Inpatient Medication orders in an appropriate clinic.

The order information consists of:

- Order date
- Start date
- Stop date
- Schedule type (a letter code next to the administration times)
- Administration times (will be blank if an IV order does not have a schedule)
- Drug name
- Strength (if different from that indicated in drug name)
- Medication route abbreviation
- Schedule
- Verifying pharmacist's and nurse's initials

The MAR is printed by group (G), ward (W), clinic (C), or patient (P). When group is selected, a prompt to select by ward group (W) or clinic group (C) displays. If the user chooses to print by patient, the opportunity to select more than one patient will be given. The system will keep prompting, "Select another PATIENT:". If a caret (^) is entered, the user will return to the report menu. When all patients are entered, press **<Enter>** at this prompt to continue.



**Note:** If the user chooses to select by ward, administration teams may be specified and the MAR may be sorted by administration team, and then by room-bed or patient name. The default for the administration team is ALL and multiple administration teams may be entered. If selecting by ward group, the MAR may be sorted by room-bed or patient name. When the report is printed by clinic or clinic group, and the order is for an outpatient, the report leaves Room/Bed blank.

When selecting by Ward, Ward Group, Clinic, or Clinic Group, the following prompts are included. All orders for a patient are grouped together by the patient's name, regardless of location.

#### Select by Ward:

Select by GROUP (G), WARD (W), CLINIC (C), or PATIENT (P): WARD

Include Clinic Orders?

Entering **YES** for Clinic Orders prints both ward and clinic orders for patients on a ward. Entering **NO** for Clinic Orders prints only the ward orders.

-----

## Select by Ward Group:

Select by GROUP (G), WARD (W), CLINIC (C), or PATIENT (P): **GROUP** Select by WARD GROUP (W) or CLINIC GROUP (C): **WARD** 

Include Clinic Orders?

Entering **YES** for Clinic Orders prints both ward and clinic orders for patients in a Ward Group. Entering **NO** for Clinic Orders prints only the ward orders for patients in a Ward Group.

#### **Select by Clinic:**

Select by GROUP (G), WARD (W), CLINIC (C), or PATIENT (P): CLINIC

Include Ward Orders?

Entering **YES** for Ward Orders prints both clinic and ward orders for patients in a clinic. Entering **NO** for Ward Orders prints only the clinic orders.

-----

#### Select by Clinic Group:

Select by GROUP (G), WARD (W), CLINIC (C), or PATIENT (P): **GROUP** Select by WARD GROUP (W) or CLINIC GROUP (C): **CLINIC** 

Include Ward Orders?

Entering **YES** for Ward Orders prints both clinic and ward orders for patients in a Clinic Group. Entering **NO** for Ward Orders prints only the clinic orders for patients in a Clinic Group.

_____

(This page included for two-sided copying)

There are six medication choices. The user may select multiple choices of medications to be printed on the 24 Hour MAR. Since the first choice is ALL Medications, the user will not be allowed to combine this with any other choices. The default choice is "Non-IV Medications only" if:

- 1. The MAR ORDER SELECTION DEFAULT parameter was not defined.
- 2. Selection by Ward group.
- 3. Selected by patients and patients are from different wards.

The MAR is separated into two sheets. The first sheet is for continuous medications and the second sheet is for one-time and PRN medications. When the 24 Hour MAR with orders is run, both sheets will print for each patient, even though the patient might only have one type of order. The user can also print blank MARs and designate which sheets to print. The user can print continuous medication sheets only, PRN sheets only, or both. The blank MARs contain patient demographics, but no order data. Order information can be added manually or with labels.

Each sheet of the 24 Hour MAR consists of three parts:

- 1. The top part of each sheet contains the patient demographics.
- 2. The main body of the MAR contains the order information and an area to record the medication administration.
  - a. The order information prints on the left side of the main body, and is printed in the same format as on labels. Labels can be used to add new orders to this area of the MAR (Labels should <u>never</u> be placed over order information already on the MAR). Renewal dates can be recorded on the top line of each order.
  - b. The right side of the main body is where the actual administration is to be recorded. It is marked in one-hour increments for simplicity.
- 3. The bottom of the form allows space for signatures/titles, initials for injections, allergies, injection sites, omitted doses, reason for omitted doses, and initials for omitted doses.

At the "Enter START DATE/TIME for 24 Hour MAR:" prompt, indicate the date and the time of day, in military time, the 24 Hour MAR is to start, including leading and trailing zeros. The time that is entered into this field will print on the 24 Hour MAR as the earliest time on the time line. If the time is not entered at this prompt, the time will default to the time specified in the ward parameter, "START TIME OF DAY FOR 24 HOUR MAR:". If the ward parameter is blank, then the time will default to 0:01 a.m. system time.

Please keep in mind that the MAR is designed to print on stock 8 ¹/₂" by 11" paper at 16 pitch (6 lines per inch).

**Note:** It is strongly recommended that this report be queued to print at a later time.

#### **Example: 24 Hour MAR**

Select Reports Menu Option: 24 24 Hour MAR Select the MAR forms: 3// ? Select one of the following: 1 Print Blank MARs only 2 Print Non-Blank MARs only 3 Print both Blank and Non-Blank MARs Select the MAR forms: 3// <Enter> Print both Blank and Non-Blank MARs Enter START DATE/TIME for 24 hour MAR: 090700@1200 (SEP 07, 2000@12:00) Select by GROUP (G), WARD (W), CLINIC (C), or PATIENT (P): PATIENT <Enter> Select PATIENT: PSJPATIENT1, ONE 000-00-0001 08/18/20 1 EAST Select another PATIENT: <Enter> Enter medication type(s): 2,3,6// ? 1. All medications 2. Non-IV medications only 3. IVPB (Includes IV syringe orders with a med route of IV or IVPB. All other IV syringe orders are included with non-IV medications). 4. LVPs 5. TPNs 6. Chemotherapy medications (IV) A combination of choices can be entered here except for option 1. e.g. Enter 1 or 2-4,5 or 2. Enter medication type(s): 2,3,6// 1 Select PRINT DEVICE: 0;132 NT/Cache virtual TELNET terminal -----report continues-----

NTINUOU	JS SHE	ET ARE SYSTEM	T		24 H	OUR	MAR		09/0	07/200							
															09/20,		
Name	e: PS	JPATIENT	L,ONE DOB: 08/18	(1000	(00)		Weight	(kg):		(		)			Ward: m-Bed:	1 EAS	Т
			DOB: U8/18 Dx: TESTI		(80)		Height	(Cm):		(					т-веа: : 05/03		
			ssessment										Adilit	LLEU	• 05/0.	5/2000	13
dor C+	ort	Stop	Admin		12 14	15	16 17 18	2 1 9 20	21	<u></u>	24 0	1 0 2	02 0	1 05	06 07	00 00	10
			11mes							22 23 							
1		1															
1		1															
1		1															
SIGNAT	FURE/T	ITLE	INIT	ALLEI			INJECTIO			MEI	D/DOS	E OM	ITTED		REAS	I MC	INI
						-	Indicate										
									(10)								
							1. DELTO										
							2. ABDON							-			
							3. ILIAC							-			
							4. GLUTH							-			
							5. THIGH RN:E=Eff										
			_					E Effec									
								- BITEC									
										I 							


-----report continues-----

	IENT1,ONE 0001 DOB: 08/1 Dx: TEST ergy Assessment Adm top Tim	ING ADR: lin	Weight (kg) Height (cm): 4 15 16 17 18 19 2	: (	) Roc Admitted:	Ward: 1 EAS om-Bed: B-12 : 05/03/2000	т 13:2
			4 15 16 17 18 19 2	20 21 22 23 24	01 02 03 04 05	5 06 07 08 09	10 1
· · ·							
SIGNATURE/TITL	E   INIT	ALLERGIES	INJECTION SITE		SE OMITTED	REASON	INIT
			<pre>- Indicate RIGHT  or LEFT (L)  1. DELTOID  2. ABDOMEN  3. ILIAC CREST  4. GLUTEAL  5. THIGH  PRN: E=Effective  N=Not Effect</pre>	(R)           			

-----report continues-----

CONTINUOUS SHEET SAMPLE HEALTHCARE SYSTEM Name: PSJPATIENT1,ONE PID: 000-0001 DOB: 08/ Sex: MALE Dx: TES	FING	D )	24 H	IOUR M	Wei				_ (		000 _) _)	Pr	inted Roo	on Ward om-Bed	09/20 d: 1 H d: B-1	0/2000 EAST L2	11:59 16:15 13:29
Allergies: No Allergy Assessment Order Start Stop		Admin Times	12 13	8 14 1	5 16	17 18	19 2	20 21	22 23	24 03	L 02	03 04	05 00	5070	08 09	10 11	
 09/07  09/07 15:00 09/21/00 24:00 AMPICILLIN CAP Give: 500MG PO QID	D(A9111) C	01 09 15 20		1	5		2	20		0:	L				09		
RPH: PI	RN:																_
09/07 09/07 15:00 09/14/00 16: AMPICILLIN 1 GM in 0.9% NACL 100 ML IVPB QID See next label for continuation		01 09 15 20		1	5		2	20		0:	L				09		
THIS IS AN INPATIENT IV EXAMPLE																	-
RPH: PI	RN:																
09/07 09/07 17:00 09/07/00 12:0 HYDROCORTISONE CREAM,TOP Give: 1% TOP QDAILY RPH: PI	С	  17 															
09/07 09/07 17:00 09/07/00 12: METHYLPREDNISOLNE INJ Give: 500MG IV Q12H THIS IS AN INPATIENT IV EXAMPLE RPH: MLV	(	 09  21 	  ****  ****	    ****  ****	   <u>****</u>   ****	     ****   ****	   ****   **** 	     ***** *   **** 	     ****   ****	     **** 	   ****   ****	   <u></u>   ****   ****	 **** ****				
09/07 09/07 17:00 09/07/00 12: METHYLPREDNISOLNE INJ Give: 1000MG IV QDAILY THIS IS AN INPATIENT IV EXAMPLE RPH: ML ¹	(		  ****   	-   -   -   -	    **** 	  _****   	     ****   	-  -  + ****   -	  _****   	  _****   	   **** 	  _****   	  _****   	    _**** 	    _**** 	**** 	
SIGNATURE/TITLE	INIT   AL	LERGIES	·	INJEC	TION	SITES		 ME:	D/DOSI	E OMI	 PTED	 	RI	EASON		   INIT	-
			I   c   1	indica or LEF DEL 2. ABD	te RI T (L) TOID	GHT (1	r)  -					-  -  -				     	·   ·   ·   ·
				8. ILI 8. GLU		EST	-					-   -					·   .
				5. THI 2N: E=	Effec		-					-					
				N=	Not E	ffect:	ive -					-					-
PSJPATIENT1, ONE	00	0-00-000	)1 Rc	om-Be	d: B-	12						PAGE:	1		VA FO	ORM 10-	2970

------report continues-----



# 6.2.2. 7 Day MAR [PSJU 7D MAR]

The 7 Day MAR option creates a report form that can be used to track the administration of patients' medications.

The 7 Day MAR report includes:

- Date/time range covered by the MAR using a four-digit year format
- Institution Name
- Ward/Clinic*
- Patient demographic data
- Time line
- Information about each order

*For Outpatients receiving Inpatient Medication orders in an appropriate clinic.

The order information consists of:

- Order date
- Start date
- Stop date
- Schedule type (a letter code next to the administration times)
- Administration times (will be blank if an IV order does not have a schedule)
- Drug name
- Strength (if different from that indicated in drug name)
- Medication route abbreviation
- Schedule
- Verifying pharmacist's and nurse's initials

The MAR is printed by group (G), ward (W), clinic (C), or patient (P). When group is selected, a prompt to select by ward group (W) or clinic group (C) displays. If the user chooses to print by patient, the opportunity to select more than one patient will be given. The system will keep prompting, "Select another PATIENT:". If a caret (^) is entered, the user will return to the report menu. When all patients are entered, press **<Enter>** at this prompt to continue.



**Note:** If the user chooses to select by ward, administration teams may be specified and the MAR may be sorted by administration team, and then by room-bed or patient name. The default for the administration team is ALL and multiple administration teams may be entered. If selecting by ward group, the MAR may be sorted by room-bed or patient name. When the report is printed by clinic or clinic group, and the order is for an outpatient, the report leaves Room/Bed blank.

When selecting by Ward, Ward Group, Clinic, or Clinic Group, the following prompts are included. All orders for a patient are grouped together by the patient's name, regardless of location.

#### Select by Ward:

Select by GROUP (G), WARD (W), CLINIC (C), or PATIENT (P): WARD

Include Clinic Orders?

Entering **YES** for Clinic Orders prints both ward and clinic orders for patients on a ward. Entering **NO** for Clinic Orders prints only the ward orders.

-----

### Select by Ward Group:

Select by GROUP (G), WARD (W), CLINIC (C), or PATIENT (P): **GROUP** Select by WARD GROUP (W) or CLINIC GROUP (C): **WARD** 

Include Clinic Orders?

Entering **YES** for Clinic Orders prints both ward and clinic orders for patients in a Ward Group. Entering **NO** for Clinic Orders prints only the ward orders for patients in a Ward Group.

_____

#### **Select by Clinic:**

Select by GROUP (G), WARD (W), CLINIC (C), or PATIENT (P): CLINIC

Include Ward Orders?

Entering **YES** for Ward Orders prints both clinic and ward orders for patients in a clinic. Entering **NO** for Ward Orders prints only the clinic orders.

-----

#### **Select by Clinic Group:**

Select by GROUP (G), WARD (W), CLINIC (C), or PATIENT (P): **GROUP** Select by WARD GROUP (W) or CLINIC GROUP (C): **CLINIC** 

Include Ward Orders?

Entering **YES** for Ward Orders prints both clinic and ward orders for patients in a Clinic Group. Entering **NO** for Ward Orders prints only the clinic orders for patients in a Clinic Group.

_____

(This page included for two-sided copying.)

There are six medication choices. The user may select multiple choices of medications to be printed on the 7 Day MAR. Since the first choice is ALL Medications, the user will not be allowed to combine this with any other choices. The default choice is "Non-IV Medications only" if:

- 1. The MAR ORDER SELECTION DEFAULT parameter was not defined.
- 2. Selection by Ward group.
- 3. Selected by patients and patients are from different wards.

The 7 *Day MAR* option also allows the nurse to choose whether to print one of the two sheets, continuous, PRN, or both. The MAR is separated into two sheets. The first sheet is for continuous medications and the second sheet is for one-time and PRN medications. When the 7 Day MAR with orders is run, both sheets will print for each patient, even though the patient might only have one type of order. The user can also print blank MARs and designate which sheets to print. The user can print continuous medication sheets only, PRN sheets only, or both. The blank MARs contain patient demographics, but no order data. Order information can be added manually or with labels.

Each sheet of the 7 Day MAR consists of three parts:

- 1. The top part of each sheet contains the patient demographics.
- 2. The main body of the MAR contains the order information and an area to record the medication administration.
  - a. The order information prints on the left side of the main body, printed in the same format as on labels. Labels can be used to add new orders to this area of the MAR (Labels should <u>never</u> be placed over order information already on the MAR). Renewal dates can be recorded on the top line of each order.
  - b. The right side of the main body is where the actual administration is to be recorded. On the continuous medication sheet, the right side will be divided into seven columns, one for each day of the range of the MAR. Asterisks will print at the bottom of the columns corresponding to the days on which the medication is not to be given (e.g., Orders with a schedule of Q3D would only be given every three days, so asterisks would appear on days the medication should not be given).
- 3. The bottom of the form is designed to duplicate the bottom of the current CMR (VA FORM 10-2970), the back of the current PRN and ONE TIME MED RECORD CMR (VA FORM 10-5568d). The MAR is provided to record other information about the patient and his or her medication(s). It is similar to the bottom of the 24 Hour MAR, but lists more injection sites and does not allow space to list allergies.

For IV orders that have no schedule, ****** will print on the bottom of the column corresponding to the day the order is to expire. On the continuous medication sheet only, there might be additional information about each order under the column marked notes. On the first line, SM will print if the order has been marked as a self-med order. The letters HSM will print if the order is marked as a hospital supplied self-med. On the second line, WS will print if the order is found to be a ward stock item, CS will print if the item is a Controlled Substance and/or NF will print if the order is a non-formulary. If the order is printed in more than one block, the RPH and RN initial line will print on the last block.

The answer to the prompt, "Enter START DATE/TIME for 7 Day MAR:" determines the date range covered by the 7 Day MAR. The stop date is automatically calculated. Entry of <u>time</u> is not required, but if a time is entered with the date, only those orders that expire after the date and time selected will print. If no time is entered, all orders that expire on or after the date selected will print.

Please keep in mind that the MAR is designed to print on stock 8 ¹/₂" by 11" paper at 16 pitch (6 lines per inch).

**Note:** It is strongly recommended that this report be queued to print at a later time.

## Example: 7 Day MAR (continued)

CONTINUOUS SHEET SAMPLE HEALTHCARE SYSTEM Name: PSJPATIENT1,ONE PID: 000-00-0001 DOB: 08, Sex: MALE Dx: TES Allergies: No Allergy Assessment Adm:	ADR:		09/07/2000 through 09 Printed on 09/20/200 Loc: 1 EAST Room-Bed: B-12 Admitted: 05/03/200	00 16:14
Order Start Stop Time		09/10 09/11	09/12 09/13	notes
 I I				
	Indicate RIGHT (R) or LEFT	(L)	OMITTED         REASON	INIT               
PSJPATIENT1,ONE 0	00-00-0001 Room-Bed: B-12		VA FORM 10	-2970

-----report continues-----

## Example: 7 Day MAR (continued)

SAMPI Name PID: Sex:	e: PSJPAT 000-00- MALE	-0001 DOB: 08/18 Dx: TESTI	/1920 (80)		(kg): : (cm):	(	) Room-Be	09/20/200 1 EAST	0 16:1
rder St	art	Stop			Or	der	Start Stop		
 I	 				   		 I		
DATE	TIME	MEDICATION/DOS	E/ROUTE	INIT	REASON	1 	RESULTS	   TIME	INIT
			,					1	!
							-	-	
							-	-	
							-	-	
							-	-	
i			i				- İ	-i	j
							-	-	
							-	-	
							-	-	
							-	-	
							-	-	
							-	-	
								-	
							-	-	
							-	-	
							-	-	
i				İ			-	-	
							-	-	
							-	-	
							-		
i			i	i			-	-	i
	ATURE/TITI		11 	JECTION			SIGNATURE/TITL		INIT
			1		R) or LEFT (	1			
			(IM)		(SUB				
			1. DELTOID		6. UPPER				
			2. VENTRAL C	FDTUS	7. ABDON				
			4. MID(ANTER	RIOR) TH	8. THIGH HIGH 9. BUTTO	DCK			
			5. VASTUS LA	TERALIS	10. UPPEF	BACK			1
					N=Not Effec	ctive			
	LENT1,ONE		0-00-0001 Rc					/A FORM 10-	

### Example: 7 Day MAR (continued)

CONTINUOUS SHEET SAMPLE HEALTHCARE SYSTEM	7 DAY MAR		07/2000 through 09/13/2000 Printed on 09/20/2000
16:14 Name: PSJPATIENT1,ONE PID: 000-00-0001 DOB: 08/18/1920 (80) Sex: MALE Dx: TESTING 13:29	Weight (kg): Height (cm):	_ () _ ()	Loc: 1 EAST Room-Bed: B-12 Admitted: 05/03/2000
Allergies: No Allergy Assessment ADR: Admin			
Order Start Stop Times	09/07 09/08 09	/09 09/10 09/11	09/12 09/13 notes
-   01 09/07 09/07 15:00 09/21/00 24:00(A9111) 09 AMPICILLIN CAP C 15 Give: 500MG PO QID 20	********		
RPH: PI RN:			
-   01 09/07 09/07 15:00 09/14/00 16:54(A9111) 09 AMPICILIN 1 GM C 15 in 0.9% NACL 100 ML 20 IVPB QID 20 See next label for continuation			
THIS IS AN INPATIENT IV EXAMPLE			
RPH: PI RN:			
09/07 09/07 17:00 09/07/00 12:34(A9111) HYDROCORTISONE CREAM,TOP C 17 Give: 1% 0 QDAILY	   *********   ********   ***** 	······   ······   ······   ······   ······	······
RPH: MLV RN:			
- 09/07 09/07 17:00 09/07/00 12:50 (A9111) METHYLPREDNISOLNE INJ C 09 Give: 500MG IV Q12H 21 THIS IS AN INPATIENT IV EXAMPLE RPH: MLV RN:			
-   09/07 17:00   09/07/00 12:50 (A9111) METHYLPREDNISOLNE INJ C 17 Give: 1000MG IV QDAILY THIS IS AN INPATIENT IV EXAMPLE RPH: MLV RN:			
-   SIGNATURE/TITLE   INIT   	INJECTION SITES	MED/DOSE OMITTED	REASON   INIT
      Indica 			
(IM)   1. DELTOI	(SUB Q) D 6. UPPER ARI		·
2. VENTRA	L GLUTEAL 7. ABDOMEN		·
3. GLUTEU   4. MID(AN		1	·
5. VASTUS    PRN: E=E			
	m-Bed: B-12	LAST PAGE: 1	VA FORM 10-2970

### 6.2.3. 14 Day MAR [PSJU 14D MAR]

The *14 Day MAR* option creates a report form that can be used to track the administration of patients' medications.

- Date/time range covered by the MAR using a four-digit year format
- Institution Name
- Ward/Clinic*
- Patient demographic data
- Time line
- Information about each order

*For Outpatients receiving Inpatient Medication orders in an appropriate clinic.

The order information consists of:

- Order date
- Start date
- Stop date
- Schedule type (a letter code next to the administration times)
- Administration times (will be blank if an IV order does not have a schedule)
- Drug name
- Strength (if different from that indicated in drug name)
- Medication route abbreviation
- Schedule
- Verifying pharmacist's and nurse's initials

The MAR is printed by group (G), ward (W), clinic (C), or patient (P). When group is selected, a prompt to select by ward group (W) or clinic group (C) displays. If the user chooses to print by patient, the opportunity to select more than one patient will be given. The system will keep prompting, "Select another PATIENT:". If a caret (^) is entered, the user will return to the report menu. When all patients are entered, press **<Enter>** at this prompt to continue.



**Note:** If the user chooses to select by ward, administration teams may be specified and the MAR may be sorted by administration team, and then by room-bed or patient name. The default for the administration team is ALL and multiple administration teams may be entered. If selecting by ward group, the MAR may be sorted by room-bed or patient name. When the report is printed by clinic or clinic group, and the order is for an outpatient, the report leaves Room/Bed blank.

When selecting by Ward, Ward Group, Clinic, or Clinic Group, the following prompts are included. All orders for a patient are grouped together by the patient's name, regardless of location.

#### Select by Ward:

Select by GROUP (G), WARD (W), CLINIC (C), or PATIENT (P): WARD

Include Clinic Orders?

Entering **YES** for Clinic Orders prints both ward and clinic orders for patients on a ward. Entering **NO** for Clinic Orders prints only the ward orders.

-----

### Select by Ward Group:

Select by GROUP (G), WARD (W), CLINIC (C), or PATIENT (P): **GROUP** Select by WARD GROUP (W) or CLINIC GROUP (C): **WARD** 

Include Clinic Orders?

Entering **YES** for Clinic Orders prints both ward and clinic orders for patients in a Ward Group. Entering **NO** for Clinic Orders prints only the ward orders for patients in a Ward Group.

_____

#### **Select by Clinic:**

Select by GROUP (G), WARD (W), CLINIC (C), or PATIENT (P): CLINIC

Include Ward Orders?

Entering **YES** for Ward Orders prints both clinic and ward orders for patients in a clinic. Entering **NO** for Ward Orders prints only the clinic orders.

-----

#### Select by Clinic Group:

Select by GROUP (G), WARD (W), CLINIC (C), or PATIENT (P): **GROUP** Select by WARD GROUP (W) or CLINIC GROUP (C): **CLINIC** 

Include Ward Orders?

Entering **YES** for Ward Orders prints both clinic and ward orders for patients in a Clinic Group. Entering **NO** for Ward Orders prints only the clinic orders for patients in a Clinic Group.

_____

(This page included for two-sided copying.)

There are six medication choices. The user may select multiple choices of medications to be printed on the 14 Day MAR. Since the first choice is ALL Medications, the user will not be allowed to combine this with any other choices. The default choice is "Non-IV Medications only" if:

- 1. The MAR ORDER SELECTION DEFAULT parameter was not defined.
- 2. Selection by Ward group.
- 3. Selected by patients and patients are from different wards.

The *14 Day MAR* option allows the nurse to choose whether to print continuous, PRN, or both. The MAR is separated into two sheets. The first sheet is for continuous medications and the second sheet is for one-time and PRN medications. When the 14 Day MAR with orders is run, both sheets will print for each patient, even though the patient might only have one type of order. The user can also print blank MARs and designate which sheets to print. The user can print continuous medication sheets only, PRN sheets only, or both. The blank MARs contain patient demographics, but no order data. Order information can be added manually or with labels. Each sheet of the MAR consists of three parts:

- 1. The top part of each sheet contains the patient demographics.
- 2. The main body of the MAR contains the order information and an area to record the medication administration.
  - a. The order information prints on the left side of the main body, printed in the same format as on labels. Labels can be used to add new orders to this area of the MAR (Labels should <u>never</u> be placed over order information already on the MAR). Renewal dates can be recorded on the top line of each order.
  - b. The right side of the main body is where the actual administration is to be recorded. On the continuous medication sheet, the right side will be divided into 14 columns, one for each day of the range of the MAR. Asterisks will print at the bottom of the columns corresponding to the days on which the medication is not to be given (e.g., Orders with a schedule of Q3D would only be given every three days, so asterisks would appear on two days out of three).
- 3. The bottom of the MAR is provided to record other information about the patient and his or her medication(s). It is similar to the bottom of the 24-hour MAR, but lists more injection sites.

For IV orders that have no schedule, **** will print on the bottom of the column corresponding to the day the order is to expire. On the continuous medication sheet only, there might be additional information about each order under the column marked notes. On the first line, SM will print if the order has been marked as a self-med order. The letters HSM will print if the order is marked as a hospital supplied self-med. On the second line, WS will print if the order is found to be a ward stock item, CS will print if the item is a Controlled Substance and/or NF will print if the order is a non-formulary. If the order is printed in more than one block, the RPH and RN initial line will print on the last block.

The answer to the prompt, "Enter START DATE/TIME for 14 Day MAR:" determines the date range covered by the 14 Day MAR. The stop date is automatically calculated. Entry of time is <u>not</u> required, but if a time is entered with the date, only those orders that expire after the date and time selected will print. If no time is entered, all orders that will expire on or after the date selected will print.

Please keep in mind that the MAR is designed to print on stock 8 ¹/₂" by 11" paper at 16 pitch (6 lines per inch).

**Note:** It is strongly recommended that this report be queued to print at a later time.

#### Example: 14 Day MAR

### Example: 14 Day MAR Report (continued)

CONTINUOUS SHEET SAMPLE HEALTHCARE SYS Name: PSJPATIENT1,ON PID: 000-00-0001 D Sex: MALE Allergies: No Allergy Ass	E DB: 08/18/19 Dx: TESTING	20 (80 DR:		Weigh	t (ko				ř	P	rinte	d on	09/2	0/200	/20/2000 0 16:11 0 13:29
Order Start Stop	Times 07	08	09	10	11	12	13	14	15	16	17	18	19	20	notes
		-     -     -     -	    	   		   	       			   	   	   	   		       
		-     -     -     -	         	   		     	         		     		   	   	   		     
		-     -     -     -	    	   		   	       		   	   	   	   	   		     
1 1		-     -     -     -	    	   		     	         		   	 	     	   	     		       
		ndicate IM) ELTOID ENTRAL LUTEUS ID(ANTE ASTUS I : E=Eff	GLUTE GLUTE MEDIU ERIOR) LATERA fectiv	IT (R) IT (R) JS THIG ALIS 70 N	or 1 6. 7. 8. H 9. 10. I=Not	LEFT (SUB UPPE) ABDO THIG BUTT UPPE	(L) Q) R ARM MEN H DCK R BACK		ED/DOS	SE OM	ITTED	                 	REAS	ON	INIT                  

-----report continues-----

### Example: 14 Day MAR (continued)

	TT1,ONE 01 DOB: 08/18/1920 Dx: TESTING TY Assessment ADR:		kg): (	) Room-Bed Admitted: (	09/20/2000 : 1 EAST : B-12	16:11
TIME	MEDICATION/DOSE/R	INIT	1	RESULTS		INIT
		   	 	 	-     -     -     -	   
					-     -     -     -     -	   
             		     	 	 	-     -     -     -	   
 		     	  		-     -     -     -     -	   
      		    INJECTION		SIGNATURE/TI	-   -   - rle	     INIT
	I. D I. D 		) or LEFT (L) (SUB Q) 6. UPPER ARM 7. ABDOMEN 8. THIGH GH 9. BUTTOCK 10. UPPER BACK			
PSJPATIENT1,ONE	000-00-0001	l Room-Bed: B-12	2	VA FC	0RM 10-5568	d

------ continues-----

### Example: 14 Day MAR (continued)

CONTINUOUS SHEET SAMPLE HEALTHCARE SYSTEM		-	14 DAY	MAR												20/2000 ) 16:11
Name: PSJPATIENT1,ONE PID: 000-00-0001 DOB: 08/18/1920 (8	0)					n):		(	)	)			Ward om-Bed	1: 1 E	AST	
Sex: MALE Dx: TESTING	.,							`		,						13:29
	Admin															
Order Start Stop	Times	07	08	09	10	11	12	13	14 	15	16 	17	18	19 	20	notes
-	01	* * * *	I		I			I	I	1	I	I	I	I		
09/07 09/07 15:00 09/21/00 24:00 (A9111)		****														1
	20		_। 		 	- I 	-	 	 	- I 	 	_!	 	 		-1
RPH: PI RN:																
 09/07  09/07 15:00  09/14/00 16:54 (A9111)	01	* * * *   * * * *								**** ****	* * * *   * * * *	**** ****	****	****	****	
AMPICILLIN 1 GM C	15								   ****	****	****	****	****	****	****	
IVPB QID	20															
See next label for continuation	 	 	 		 			 	 	 	 	 	 	 		
- THIS IS AN INPATIENT IV EXAMPLE	1	1	I		I			I	I	1	1	I	I	I		
RPH: PI RN:																
09/07 09/07 17:00 09/07/00 12:34 (A9111)																
HYDROCORTISONE CREAM, TOP C		****	****	****	****	****	****	****	****	****	****	****	****	****	****	
Give: 1% 0 QDAILY					 	 		 	 				 			
RPH: MLV RN:	 	 	 	 	 			 	 		 	 	 	 		
-	1	1	I		I			I	I		1	I	I	I		
09/07  09/07 17:00  09/07/00 12:50 (A9111) METHYLPREDNISOLNE INJ C		   * * * *	   * * * *	****	   * * * *	****	****	   * * * *	   * * * *	   * * * *	   * * * *	   * * * *	   * * * *	   * * * *	****	
Give: 500MG IV Q12H	21	****	****	****	****	****	****	****	****	****	****	****	****	****	****	
THIS IS AN INPATIENT IV EXAMPLE RPH: MLV RN:																
09/07 09/07 17:00 09/07/00 12:50 (A9111)																
METHYLPREDNISOLNE INJ C Give: 1000MG IV QDAILY		****	****	****	****	****	****	****	****	****	****	****	****	****	****	
THIS IS AN INPATIENT IV EXAMPLE																
RPH: MLV RN:	 	 	 		 			 	 		 	 	 	 		
-   SIGNATURE/TITLE   INIT		INJE	CTION	SITES	S			MED,	/DOSE	OMIT	TED		REA	ASON	I	INIT
 															-	
 			ידער (ז	a) or	דדידי	( T )	' 								' l-	
	indica	LE KI	3111 (1	() 01	DEPT	(1)	1								1-	
 							1								-	
	(IM)				(SUI	3 Q)									-	
1.	DELTOI	D		6	. UPPI	ER ARM	4								-	
2.	VENTRA	L GLU	FEAL	7	. ABDO	OMEN									-	
3.	GLUTEU	S MED	IUS	8	. THIC	ЗH									-	
4.	MID(AN	TERIO	R) TH	IGH 9	. BUT	FOCK									-	
5.																
P																
				14-1401		200176	- 1								-1-	
-																
PSJPATIENT1, ONE 000-00-00	01 Roo	m-Bed	: B-1	2				L	AST P	AGE:	1		VA	FORM	10-29	70

## 6.2.4. Action Profile #1 [PSJU AP-1]

The Action Profile #1 [PSJU AP-1] option creates a report form that contains all of the active inpatient medication orders for one or more patients. These patients may be selected by ward group (G), ward (W), or patient (P). If selection by ward is chosen, the administration teams may be specified. The default for the administration team is ALL and multiple administration teams may be entered. If selecting by ward or ward group, the profile may be sorted by patient name or room-bed. Entering a Ward Group of ^OTHER will automatically sort by patient and print a report for Outpatients that are receiving Inpatient Medications and that meet the report parameters. If the user chooses to run this option by patient, the opportunity is given to select as many patients as needed, but only those that have active orders will print.

The *Action Profile #1* [PSJU AP-1] option also allows for viewing a list of clinic orders. New clinic orders cannot be created. Clinic orders are displayed separately from non-clinic orders.

Start and stop dates will be prompted next. If the user chooses to enter a start and stop date, only patients with active orders occurring between those dates will print. The start and stop dates must be in the future (**NOW** is acceptable). Time is required only if the current date of **TODAY** or **T** is entered.

There are six medication choices. The user may select multiple choices of medications to be printed on the Action Profile #1 report. Since the first choice is ALL Medications, the user will not be allowed to combine this with any other choices. The default choice is "Non-IV Medications only" if:

- 1. The MAR ORDER SELECTION DEFAULT parameter was not defined.
- 2. Selection by Ward group.
- 3. Selected by patients and patients are from different wards.

The form is printed so the attending provider will have a method of periodically reviewing these active medication orders. If the user chooses to run this option by patient, the opportunity is given to select as many patients as needed, but only those that have <u>active</u> orders will print.

Also on this profile, the provider can renew, discontinue, or not take any action regarding the active orders for each patient. A new order will be required for any new medication prescribed or for any changes in the dosage or directions of an existing order. If no action is taken, a new order is not required.

If the user chooses to enter a start and stop date, only patients with active orders occurring between those dates will print (for the ward or wards chosen). The start and stop dates must be in the future (**NOW** is acceptable). Time is required only if the current date of **TODAY** or **T** is entered.

It is recommended that the action profiles be printed on two-part paper, if possible. Using twopart paper allows a copy to stay on the ward and the other copy to be sent to the pharmacy.

Note: This report uses a four-digit year format.

#### **Example:** Action Profile #1

Select Reports Menu Option: AP1 Action Profile #1 Select by WARD GROUP (G), WARD (W), or PATIENT (P): Patient <Enter> Select PATIENT: **PSJPATIENT1,ONE** 000-00-0001 08/18/20 1 EAST Select another PATIENT: <Enter> Enter medication type(s): 2,3,6// 1 ... this may take a few minutes... (you should QUEUE this report)... Select PRINT DEVICE: **<Enter>** NT/Cache virtual TELNET terminal Enter RETURN to continue or '^' to exit: <Enter> UNIT DOSE ACTION PROFILE #1 09/11/2000 11:01 SAMPLE HEALTHCARE SYSTEM (Continuation of VA FORM 10-1158) Page: 1 This form is to be used to REVIEW/RENEW/CANCEL existing active medication orders for inpatients. Review the active orders listed and beside each order circle one of the following: R - to RENEW the order D - to DISCONTINUE the order  $\ensuremath{\mathtt{N}}$  - to take NO ACTION (the order will remain active until the stop date indicated) A new order must be written for any new medication or to make any changes in dosage or directions on an existing order. -----PSJPATIENT1,ONE Ward: 1 EAST PID: 000-00-0001 Room-Bed: B-12 Ht(cm): ____ (____ DOB: 08/18/1920 (80) Wt(kg): Sex: MALE Admitted: 05/03/2000 Dx: TESTING CrCL: <Not Found> BSA (m2): ____ Allergies: No Allergy Assessment ADR: _____ No. Action Drug _____ ST . ST Start Stop Status/Info 1 R D N AMPICILLIN 1 GM C 09/07 09/14 A in 0.9% NACL 100 ML QID Special Instructions: THIS IS AN INPATIENT IV EXAMPLE 2 R D N AMPICILLIN CAP C 09/07 09/21 A Give: 500MG PO QID 3 R D N HYDROCORTISONE CREAM, TOP C 09/07 09/21 A Give: 1% TOP QDAILY 4 R D N MULTIVITAMINS 5 ML C 09/07 09/12 A in 0.9% NACL 1000 ML 20 ml/hr 5 R D N PROPRANOLOL 10MG U/D C 09/07 09/21 A Give: PO QDAILY Date AND Time PHYSICIAN'S SIGNATURE MULTIDISCIPLINARY REVIEW (WHEN APPROPRIATE) PHARMACIST'S SIGNATURE NURSE'S SIGNATURE -----report continues-----

#### Example: Action Profile #1 Report (continued)

ADDITIONAL M	EDICATION	ORDERS:					
	Date AND	Time	-	PHYSICIAN'S	SIGNATURE		
PSJPATIENT1,C	NE		000-00	0-0001		08/18/1920	

## 6.2.5. Action Profile #2 [PSJU AP-2]

The Action Profile #2 [PSJU AP-2] option is similar to the Action Profile #1 option (see previous report) with the added feature that the nurse can show only expiring orders, giving in effect, stop order notices (see INpatient Stop Order Notices).

The *Action Profile #2* [PSJU AP-2] option also allows for viewing a list of clinic orders. New clinic orders cannot be created. Clinic orders are displayed separately from non-clinic orders.

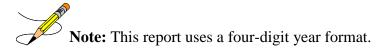
The user can run the *Action Profile* #2 [PSJU AP-2] option by group (G), ward (W), clinic (C), or patient (P). When group is selected, a prompt to select by ward group (W) or clinic group (C) displays. If this option is run by patient, the opportunity to select as many patients as desired is given, but the user will not get a report if the patient has no <u>active</u> orders.

If the option for a ward or a ward group is chosen, a prompt to choose the ward or ward group for which the user wants to run the option is displayed. The user will then be asked to sort (print) Action Profiles by team ( $\mathbf{T}$ ) or treating provider ( $\mathbf{P}$ ). If Ward Group of ^OTHER is entered, the user will not be given a sort (print) option; it will automatically sort by treating provider and print a report of Outpatients that are receiving Inpatient Medications and that meet the report parameters.

At the "Print (A)ll active orders, or (E)xpiring orders only? A//" prompt, the user can choose to print all active orders for the patient(s) selected, or print only orders that will expire within the date range selected for the patient(s) selected.

There are six medication choices. The user may select multiple choices of medications to be printed on the Action Profile #2 report. Since the first choice is ALL Medications, the user will not be allowed to combine this with any other choices.

It is recommended that the action profiles be printed on two-part paper, if possible. Using twopart paper allows a copy to stay on the ward and the other copy to be sent to the pharmacy.



#### **Example:** Action Profile #2

### Example: Action Profile #2 (continued)

	:	NIT DOSE ACT: SAMPLE HEALTI tinuation of	ICARE SYSTE	M -1158)	09/11/2000 I	11:03 Page: 1
i	A new order must be writ n dosage or directions on	ten for any i	new medicat:		ake any char	iges
	SJPATIENT1,ONE PID: 000-00-0001 DOB: 08/18/1920 (80) Sex: MALE Dx: TESTING llergies: No Allergy Asse: ADR:	Ward: 1 Room-Bed: B		Ht(cm): Wt(kg): Admitted: (	( ( 05/03/2000	) )
	. Action Drug	A C 1		-	Status/Info	
	AMPICILLIN 1 GM in 0.9% NACL 100 ML QI Special Instructions:	D	C 09	9/07 09/14 2		
	TAKE NO ACTION	_DISCONTINUE	RENE	N COST/DO	SE: 1.32	
2	AMPICILLIN CAP Give: 500MG PO QID		C 09	9/07 09/21 2	A	
	TAKE NO ACTION	_DISCONTINUE	RENE	COST/DO	SE: 0.731	
3	HYDROCORTISONE CREAM, TOP Give: 1% TOP QDAILY		C 09	9/07 09/21 2	A	
	TAKE NO ACTION	_DISCONTINUE	RENE	COST/DO	SE: 0.86	
4	MULTIVITAMINS 5 ML in 0.9% NACL 1000 ML 24	0 ml/hr	C 09	9/07 09/12 2	Ą	
	TAKE NO ACTION	_DISCONTINUE	RENE	N COST/DO	SE: 468.795	
	Date AND Tim	ne	PHYSICIAN'S	S SIGNATURE		
	MULTIDISCIPLINARY (WHEN APPRO)		PHARMACIST	'S SIGNATURI	E	
			NURSE'S SIG	GNATURE		
	ADDITIONAL MEDICATION OR	DERS:				
	Date AND Tim			5 SIGNATURE		
	PSJPATIENT1,ONE	000-00	-0001		08/18/1920	

## 6.2.6. AUthorized Absence/Discharge Summary [PSJU DS]

The *AUthorized Absence/Discharge Summary* option creates a report to allow the user to determine what action to take on a patient's Unit Dose orders if the patient is discharged from the hospital or will leave the hospital for a designated period of time (authorized absence). The form is printed so that the provider can place the active orders of a patient on hold, not take any action on the order, or continue the order upon discharge or absence. If the provider wishes to continue the order upon discharge, then he or she can identify the number of refills, the quantity, and the number of days for the order to remain active. If no action is taken on the order, it will expire or be discontinued.

The user can run the Authorized Absence Discharge Summary by ward group, ward, or by patient. If the user chooses to run this report by patient, the opportunity is given to select as many patients as desired, but only patients with <u>active</u> orders will print.

If the option by ward or ward groups is chosen, the user will be prompted for start and stop date. Entry of these dates is not required, but if a start and stop date is entered, a discharge summary will print only for those patients that have at least one order that will be active between those dates. If the user does not enter a start date, all patients with active orders will print (for the ward or ward group chosen). If a clinic visit has been scheduled, the date will print. If more than one has been scheduled, only the first one will print. It is recommended that this report be queued to print when user demand for the system is low.

For co-payment purposes, information related to the patient's service connection is shown on the first page of the form (for each patient). If the patient is a service-connected less than 50% veteran, the provider is given the opportunity to mark each non-supply item order as either SERVICE CONNECTED (SC) or NON-SERVICE CONNECTED (NSC).

Note: This report uses a four-digit year format.

### Example: Authorized Absence/Discharge Summary

AUTHORIZED ABSENCE/DISCHARGE ORDERS 09/19/2000 12:43 VAMC: REGION 5 (660) VA FORM: 10-7978M Page: 1 Effective Date: Instructions to the physician: A. A prescription blank (VA FORM 10-2577F) must be used for: 1. all class II narcotics 2. any medications marked as 'nonrenewable' 3. any new medications in addition to those entered on this form. B. If a medication is not to be continued, mark "TAKE NO ACTION". C. To continue a medication, you MUST: 1. enter directions, quantity, and refills 2. sign the order, enter your DEA number, and enter the date AND time. JPATIENT2,TWO Ward: 1 West PID: 000-00-0002 Room-Bed: A-6 PSJPATIENT2, TWO Ht(cm): _ DOB: 02/22/1942 (58) Team: * NF * Wt(kg): Last Admitted: 06/24/1998 Sex: MALE Discharged: 12/11/12 Dx: KDJF CrCL: <Not Found> BSA (m2): Allergies: CARAMEL, CN900, LOMEFLOXACIN, PENTAMIDINE, PENTAZOCINE, CHOCOLATE, NUTS, STRAWBERRIES, DUST NV Aller.: AMOXICILLIN, AMPICILLIN, TAPE, FISH, FLUPHENAZINE DECANOATE ADR: _____ *** THIS PATIENT HAS NON-VERIFIED ORDERS. *** AUTHORIZED ABSENCE <96 HOURS AUTHORIZED ABSENCE >96 HOURS NUMBER OF DAYS: _____ (NO REFILLS allowed on AA/PASS meds) ____ REGULAR DISCHARGE ____ OPT NSC ____ SC Service Connected: Disabilities: NONE STATED Next scheduled clinic visit: Schedule Cost Dose Cost per Medication Туре No. _____ 1 ACETAMINOPHEN 650 MG SUPP CONTINUOUS 0.088 Inpt Dose: 650MG RECTALLY QDAILY _ TAKE NO ACTION (PATIENT WILL NOT RECEIVE MEDICATION) Outpatient Directions: ____ Qty: _____ Refills: 0 1 2 3 4 5 6 7 8 9 10 11 Physician's Signature DEA # Date AND Time Enter RETURN to continue or '^' to exit: -----report continues-----

	AUTHORIZ V			SCHARGE 5 (660)			Page: 2	
VA FORM: 10-7978M PSJPATIENT2,TWO						02/22/1942		
No. Medication					S	chedule	Cost per	
2 BENZOYL PEROXIDE Inpt Dose: APPLY Special Instruct	10% GEL ( SMALL AMO	20Z) UNT TOP				ONTINUOUS		
TAKE NO ACTI	ON (PATIEN	T WILL	NOT RE	CEIVE M	EDICATI	ON )		
Outpatient Direc								
Qty: Refills	: 0 1 2	34	56	78	9 10	11		
Physician's Sign								
3 RANITIDINE 150MG Inpt Dose: 150MG	1					ONTINUOUS		
TAKE NO ACTI	ON (PATIEN	T WILL	NOT RE	CEIVE M	EDICATI	ON)		
Outpatient Direc	tions:							
Qty: Refills	: 0 1 2	34	56	78	9 10	11		
						te AND Time		
Physician's Sign	lature							
Physician's Sign 4 THEO-24 200MG Inpt Dose: 400MG Special Instruct	PO QID						0.086	
4 THEO-24 200MG Inpt Dose: 400MG Special Instruct TAKE NO ACTI	PO QID ions: TEST	ING DO T WILL			C	ONTINUOUS	0.086	
4 THEO-24 200MG Inpt Dose: 400MG Special Instruct TAKE NO ACTI Outpatient Direc	PO QID ions: TEST ON (PATIEN tions:	ING DO T WILL	NOT RE	CEIVE M	C EDICATI	ONTINUOUS	0.086	
4 THEO-24 200MG Inpt Dose: 400MG Special Instruct TAKE NO ACTI Outpatient Direc	PO QID ions: TEST ON (PATIEN tions:	ING DO T WILL	NOT RE	CEIVE M	C EDICATI	ONTINUOUS	0.086	
4 THEO-24 200MG Inpt Dose: 400MG Special Instruct TAKE NO ACTI Outpatient Direc Qty: Refills  Physician's Sign	PO QID Lions: TEST CON (PATIEN Stions: :: 0 1 2 Lature	ING DO T WILL 3 4	NOT RE	CEIVE M 7 8	C EDICATI 9 10 	ONTINUOUS ON) 11 te AND Time		
4 THEO-24 200MG Inpt Dose: 400MG Special Instruct TAKE NO ACTI Outpatient Direc Qty: Refills  Physician's Sign	PO QID Lions: TEST CON (PATIEN Ptions: :: 0 1 2 Hature	ING DO T WILL 3 4	NOT RE	CEIVE M 7 8	C EDICATI 9 10 	ONTINUOUS ON) 11 te AND Time		
4 THEO-24 200MG Inpt Dose: 400MG Special Instruct TAKE NO ACTI Outpatient Direc Qty: Refills Physician's Sign	PO QID ions: TEST ON (PATIEN tions: : 0 1 2 ature second	ING DO T WILL 3 4	NOT RE 5 6 	CEIVE M 7 8	EDICATI 9 10	ONTINUOUS ON) 11 te AND Time		
4 THEO-24 200MG Inpt Dose: 400MG Special Instruct TAKE NO ACTI Outpatient Direc Qty: Refills  Physician's Sign OTHER MEDICATION	; PO QID ions: TEST CON (PATIEN tions: :: 0 1 2 nature s:	ING DO T WILL 3 4	NOT RE	7 8	EDICATI 9 10 Da	ONTINUOUS ON) 11 te AND Time		
4 THEO-24 200MG Inpt Dose: 400MG Special Instruct TAKE NO ACTI Outpatient Direc Qty: Refills Physician's Sign OTHER MEDICATION 5 Medication: Outpatient Direc	; PO QID ions: TEST CON (PATIEN tions: :: 0 1 2 nature s:	ING DO T WILL 3 4	NOT RE 5 6 	CEIVE M 7 8	EDICATI 9 10Da	ONTINUOUS ON) 11 te AND Time		
4 THEO-24 200MG Inpt Dose: 400MG Special Instruct TAKE NO ACTI Outpatient Direc Qty: Refills Physician's Sign OTHER MEDICATION 5 Medication: Outpatient Direc	PO QID ions: TEST CON (PATIEN stions: ature s: 0 1 2 ature s: 0 1 2 ature s: 0 1 2 ature	ING DO T WILL 3 4 ======= 3 4	NOT RE 5 6 — DEA 5 6 — DEA	CEIVE M 7 8 # ======= 7 8	EDICATI 9 10 Da 9 10 9 10 9 10	ONTINUOUS ON) 11 te AND Time		
4 THEO-24 200MG Inpt Dose: 400MG Special Instruct TAKE NO ACTI Outpatient Direct Qty: Refills Physician's Sign OTHER MEDICATION 5 Medication: Outpatient Direct Qty: Refills 	PO QID ions: TEST CON (PATIEN tions: :: 0 1 2 dature ss: stions: :: 0 1 2	ING DO T WILL 3 4 ======= 3 4	NOT RE 5 6 — DEA 5 6 — DEA	CEIVE M 7 8 # ======= 7 8	EDICATI 9 10 Da 9 10 9 10 9 10	ONTINUOUS ON) 11 te AND Time 11 11		
4 THEO-24 200MG Inpt Dose: 400MG Special Instruct Outpatient Direct Qty: Refills Physician's Sign OTHER MEDICATION 5 Medication: Outpatient Direct Qty: Refills Physician's Sign	PO QID ions: TEST ON (PATIEN etions: : 0 1 2 ature S: etions: :: 0 1 2 ature ature	ING DO T WILL 3 4 	NOT RE 5 6 — DEA 5 6 — DEA	CEIVE M 7 8 # ======= 7 8	EDICATI 9 10 Da 9 10 9 10 9 10	ONTINUOUS ON) 11 te AND Time 11 11		
4 THEO-24 200MG Inpt Dose: 400MG Special Instruct 	: PO QID ions: TEST CON (PATIEN etions: :: 0 1 2 dature stions: :: 0 1 2 dature :: 0 1 2 dature :: 0 1 2 dature	ING DO T WILL 3 4 ======== 3 4	NOT RE 5 6 — DEA 5 6 — DEA 5 6	CEIVE M 7 8 . # 7 8 . # 7 8 . #	C EDICATI 9 10 Da 9 10 9 10 9 10 Da	ONTINUOUS ON) 11 te AND Time 11 te AND Time		
4 THEO-24 200MG Inpt Dose: 400MG Special Instruct TAKE NO ACTI Outpatient Direc Qty: Refills Physician's Sign OTHER MEDICATION 5 Medication: Outpatient Direc Qty: Refills  Physician's Sign 6 Medication: Outpatient Direc	<pre>S PO QID Lions: TEST CON (PATIEN etions:</pre>	ING DO T WILL 3 4 ======= 3 4  3 4	NOT RE 5 6 DEA 5 6 DEA 5 6 5 6	CEIVE M 7 8 	<pre></pre>	ONTINUOUS ON) 11 te AND Time 11 te AND Time		
4 THEO-24 200MG Inpt Dose: 400MG Special Instruct Outpatient Direct Qty: Refills Physician's Sign OTHER MEDICATION 5 Medication: Outpatient Direct Qty: Refills Physician's Sign 6 Medication: Outpatient Direct Qty: Refills	: PO QID ions: TEST CON (PATIEN tions:	ING DO T WILL 3 4 ======== 3 4 3 4	NOT RE 5 6 — DEA 5 6 — DEA 5 6 — DEA	CEIVE M 7 8 . # 7 8 . # 7 8 . # 7 8 . #	<pre></pre>	ONTINUOUS ON) 11 te AND Time 11 te AND Time 11 11 11 11 11		

AUTHORIZED ABSENCE/DISCHARGE INSTRUCTIONS 09/19/2000 12:43 VAMC: REGION 5 (660) VA FORM: 10-7978M Effective Date: PSJPATIENT2, TWO JPATIENT2,TWO Ward: 1 West PID: 000-00-0002 Room-Bed: A-6 Ward: 1 West Wt(kg): ____ Ht(cm): _____ (_____ DOB: 02/22/1942 (58) Team: * NF * Last Admitted: 06/24/1998 Sex: MALE Discharged: 12/11/12 Dx: KDJF CrCL: <Not Found> BSA (m2): Allergies: CARAMEL, CN900, LOMEFLOXACIN, PENTAMIDINE, PENTAZOCINE, CHOCOLATE, NUTS, STRAWBERRIES, DUST NV Aller.: AMOXICILLIN, AMPICILLIN, TAPE, FISH, FLUPHENAZINE DECANOATE ADR: _____ Next scheduled clinic visit: DIETARY INSTRUCTIONS: (Check One) ___ NO RESTRICTIONS ___ RESTRICTIONS (Specify) ___ ______ PHYSICAL ACTIVITY LIMITATIONS: (Check One) ___ NO RESTRICTIONS ___ RESTRICTIONS (Specify) _ SPECIAL INSTRUCTIONS: (list print information, handouts, or other instructions pertinent to patient's condition)_ _____ DIAGNOSES: _ Enter RETURN to continue or '^' to exit: <Enter> -----report continues-----

AUTHORIZED ABSENCE/DISCHARGE INSTRUCTIONS 09/19/2000 12:43 VAMC: REGION 5 (660) VA FORM: 10-7978M Effective Date: JPATIENT2,TWOWard: 1 WestPID: 000-00-0002Room-Bed: A-6 PSJPATIENT2, TWO Ht(cm): _____ (_____ Wt(kg): _____ (_____ ) DOB: 02/22/1942 (58) Team: * NF * Sex: MALE Last Admitted: 06/24/1998 Discharged: 12/11/12 Dx: KDJF CrCL: <Not Found> BSA (m2): Allergies: CARAMEL, CN900, LOMEFLOXACIN, PENTAMIDINE, PENTAZOCINE, CHOCOLATE, NUTS, STRAWBERRIES, DUST NV Aller.: AMOXICILLIN, AMPICILLIN, TAPE, FISH, FLUPHENAZINE DECANOATE ADR: Next scheduled clinic visit: Nurse's Signature Date AND Time Physician's Signature Date AND Time >>>>> I HAVE RECEIVED AND UNDERSTAND <<<<< >>>> MY DISCHARGE INSTRUCTIONS <<<<< Patient's Signature Date And Time 000-00-0002 02/22/1942 PSJPATIENT2, TWO

## 6.2.7. Extra Units Dispensed Report [PSJU EUDD]

The *Extra Units Dispensed Report* option allows the user to print a report showing the amounts, date dispensed, and the initials of the person who entered the dispensed drug. This can be printed by ward group, ward, or by patient. If the user chooses to select by ward, the administration teams may be specified. The default for the administration team is ALL and multiple administration teams may be entered. If selecting by ward or ward group, the profile may be sorted by patient name or room-bed.

#### Example: Extra Units Dispensed Report

Select Reports Menu Option: EXtra Units Dispensed Report Enter Start Date and Time: **T@1000** (SEP 19, 2000@10:00) Enter Ending Date and Time: T@2400 (SEP 19, 2000@24:00) Select by WARD GROUP (G), WARD (W), or PATIENT (P): Patient <Enter> Select PATIENT: **PSJPATIENT2,TWO** 2-22-42 000000002 YES ACTIVE DUTY Select another PATIENT: <Enter> Select output device: 0;80 TELNET this may take a while ... (you should QUEUE the Extra Units Dispensed report) EXTRA UNITS DISPENSED REPORT PAGE: 1 REPORT FROM: 09/19/00 10:00 TO: 09/19/00 24:00 PSJPATIENT2, TWO Room_Bed: A-6 000-00-0002 Ward: 1 West UNIT DATE DISP. DISPENSED BY DRUG NAME 3 09/19/00 12:54 MV ACETAMINOPHEN 650 MG SUPP 5 09/19/00 12:54 MV 8 BENZOYL PEROXIDE 10% GEL (20Z) 2 09/19/00 12:58 PM 2 3 09/19/00 12:54 MV RANITIDINE 150MG 3 09/19/00 12:58 PM 6 TOTAL FOR PSJPATIENT2, TWO..... 16 Press Return to continue...

# 6.2.8. Free Text Dosage Report [PSJU DOSAGE REPORT]

The *Free Text Dosage Report* option creates a report to track commonly ordered free text dosages over a date range. This report evaluates Unit Dose orders that were active during the specified dates against the DISPENSE DRUG file. If the applicable Possible Dosages or Local Possible Dosages do not match the Dosage Ordered, then this is considered a Free Text Dosage Entry and is contained in this report. This report includes the:

- Dispense Drug
- Free Text Dosage Entry
- Total number of occurrences of each Free Text Dosage Entry
- Number of occurrences by the Provider Name

Each entry in the Free Text Dosage Report consists of at least two lines of display. The first line shows the Dispense Drug name, followed by the drug internal entry number in parentheses. The first line continues with the Free Text Dosage Entry and the total number of occurrences of this entry. The second line shows the name of the Providers that used this Free Text Dosage Entry during the requested date range, and the number of times Providers used this free text dosage. Since all Providers are listed, multiple lines will be displayed.

Unit Dose orders that were active during the specified date range and have free text dosages are included in this report. The user is prompted to enter the "Beginning Date:" and an "Ending Date:" for the report to print. If no value is entered in either of the two prompts, the report will not print. The date range will be listed in the "Period:" section of the report header with the beginning date appearing as the first date and the ending date appearing as the second date.

**Note:** It is strongly recommended that this report be queued to print at a later time.

#### **Example: Free Text Dosage Report**

Select Reports Menu Option: FREE Text Dosage Report Beginning Date: T-100 (SEP 29, 2001) Ending Date: T (JAN 07, 2002) DEVICE: HOME// 0;80 NT/Cache virtual TELNET terminal Working - please wait.....

------ report follows------

#### Example: Free Text Dosage Report (continued)

	Page 1
Inpatient Free Text Dosage Entry Report Period: Sep 29, 2001 to Jan 07, 2002	
Drug Free Text Entry	Count
Provider:Count	
A-METHYL-PARA-TYROSINE CAPS,25 (5098) 100MG PSJPROVIDER,ONE:1	1
ACETAMINOPHEN 325MG C.T. (263) 1000MG PSJPROVIDER,TWO:1	1
100MG	2
PSJPROVIDER, THREE:1 PSJPROVIDER, FOUR:1	
100mg	1
PSJPROVIDER,FOUR:1	
300MG	1
PSJPROVIDER, TWO:1	_
325MG	7
PSJPROVIDER,ONE:1 PSJPROVIDER,TWO:4 PSJPROVIDER,FIVE:2	
Press Return to Continue or ^ to Exit:	

6.2.9. INpatient Stop Order Notices [PSJ EXP]

The *INpatient Stop Order Notices* option produces a list of patients' medication orders that are about to expire. Action must be taken (using VA FORM 10-1158) if these medications are to be re-ordered. This option will list both Unit Dose orders and IV orders. The user may choose to print All, which is the default, or either the Unit Dose or IV orders.

The next prompt allows the user to select by group (G), ward (W), clinic (C), or patient (P). When group is selected, a prompt to select by ward group (W) or clinic group (C) displays.

Start and stop dates will be prompted next.

Special Instructions for Unit Dose orders and Other Print Information for IV orders are listed on the report. IV orders are sorted by the Orderable Item of the first additive or solution in the order. The Orderable Item with each additive and solution is displayed along with the strength/volume specified. The schedule type for all IV orders is assumed to be continuous.

If the user chooses to print by ward, the selection to sort by administration teams is displayed. ALL teams, which is the default, multiple teams, or one administration team may be chosen.

#### **Example: Inpatient Stop Order Notices**

Select Reports Menu Option: INpatient Stop Order Notices Select by GROUP (G), WARD (W), CLINIC (C), or PATIENT (P): PATIENT <Enter> Select PATIENT: **PSJPATIENT2,TWO** 000-00-0002 02/22/42 1 West Enter start date: T (SEP 19, 2000) Enter stop date: **T+7** (SEP 26, 2000) List IV orders, Unit Dose orders, or All orders: ALL// <Enter> Select PRINT DEVICE: 0;80 TELNET ... this may take a few minutes... ...you really should QUEUE this report, if possible... Enter RETURN to continue or '^' to exit: **<Enter>** AS OF: 09/19/00 13:14 Page: 1 THE FOLLOWING MEDICATIONS WILL EXPIRE FROM 09/19/00 00:01 THROUGH 09/26/00 24:00 TO CONTINUE MEDICATIONS, PLEASE REORDER ON VA FORM 10-1158. PSJPATIENT2,TWO Ward: 1 West PID: 000-00-0002 Room-Bed: A-6 Ht(cm): _____ (____ DOB: 02/22/1942 (58) Team: * NF * Wt(kg): ( Last Admitted: 06/24/1998 Sex: MALE Dx: KDJF Discharged: 12/11/12 CrCL: <Not Found> BSA (m2): Allergies: CARAMEL, CN900, LOMEFLOXACIN, PENTAMIDINE, PENTAZOCINE, CHOCOLATE, NUTS, STRAWBERRIES, DUST NV Aller.: AMOXICILLIN, AMPICILLIN, TAPE, FISH, FLUPHENAZINE DECANOATE ADR: Medication ST Start Stop Status/Info Dosage Provider _____ AMPICILLIN 1 GM C 09/19 09/22/00 18:00 A in 0.45% NACL 100 ML QID PSJPROVIDER, ONE тv C 09/19 09/22/00 18:00 A PENTAMIDINE ISETHIONATE 1 MG in 0.45% NACL 1000 ML 8 MG/HR PSJPROVIDER, ONE IV 8 MG/HR@1 ACETAMINOPHEN 300/CODEINE 30 TAB C 09/16 09/22/00 22:00 A PSJPROVIDER, ONE Give: 2TABS PO QDAILY BENZOYL PEROXIDE GEL, TOP C 09/19 09/22/00 22:00 A Give: APPLY SMALL AMOUNT TOP QDAILY PSJPROVIDER ONE Special Instructions: TEST RANITIDINE TAB C 09/18 09/22/00 22:00 A Give: 150MG PO BID PSJPROVIDER, ONE C 09/18 09/22/00 22:00 A THEOPHYLLINE CAP, SA Give: 400MG PO QID PSJPROVIDER, ONE Special Instructions: TESTING 000-00-0002 1 West A-6 PSJPATTENT2.TWO

# 6.2.10. Medications Due Worksheet [PSJ MDWS]

The *Medications Due Worksheet* option creates a report that lists active medications (Unit Dose and IV) that are due within a selected 24-hour period. The user will be able to select by ward group, ward, or individual patients. If the user chooses to select by ward, the administration teams may be specified. The default for the administration team is ALL and multiple administration teams may be entered. If selecting by ward or ward group, the Medications Due Worksheet may be sorted by administration time, patient name, or room-bed. However, if the user chooses to select by patient, multiple patients can be entered.

**Note:** If you specify ^OTHER as the ward group, it will select orders for outpatients in clinics that allow inpatient medication orders.

For IV orders that have no schedule, the projected administration times will be calculated based on the order's volume, flow rate, and start time. An asterisk (*) will be printed for the administration times instead of the projected administration times.

If the MAR ORDER SELECTION DEFAULT prompt for the ward parameter is defined, the default will be displayed at the "Enter medication type(s):" prompt.

The default choice is 2 or Non-IV Medications only if:

- 1. The MAR ORDER SELECTION DEFAULT parameter was not defined.
- 2. Selection by Ward group.
- 3. Selected by patients and patients are from different wards.

The PRN medication orders will be printed if the user enters **YES** at the "Would you like to include PRN Medications (Y/N)? NO//" prompt. PRN orders will be listed after all continuous and one-time orders are printed.

### **Example: Medications Due Worksheet**

Select Reports Menu Option: MEDications Due Worksheet
Would you like to include PRN Medications (Y/N)? NO// YES
Enter Start Date and Time: <b>T@1000</b> (SEP 19, 2000@10:00)
Enter Ending Date and Time: <b>T@2400</b> (SEP 19, 2000@24:00)
Select by WARD GROUP (G), WARD (W), or PATIENT (P): <b>P</b> atient <b><enter></enter></b>
Select PATIENT: <b>PSJPATIENT2,TWO</b> 2-22-42 00000002 YES ACTIVE DUTY
Select another PATIENT: <b><enter></enter></b> Enter medication type(s): 2// <b>1</b> Select output device: <b>0;80</b> TELNET
report continues

#### **Example: Medications Due Worksheet (continued)**

MEDICATIONS DUE WORKSHEET For: PSJPATIENT2,TWO Page: 1 Report from: 09/19/00 10:00 to: 09/19/00 24:00 Report Date: 09/19/00 Continuous/One time Orders for: ALL MEDS For date: 09/19/00 12:00 09/18 | 09/18 12:00 | 09/22/00 22:00 PSJPATIENT2, TWO А-б 000-00-0002 RANITIDINE TAB 1 West Give: 150MG PO BID RN/LPN Init: _ 09/18 | 09/18 12:00 | 09/22/00 22:00 THEOPHYLLINE CAP, SA Give: 400MG PO QID TESTING RN/LPN Init: 09/19 | 09/19 12:00 | 09/22/00 18:00 * AMPICILLIN 1 GM in 0.45% NACL 1000 ML QID IV QID RN/LPN Init: _ 15:00 09/18 | 09/18 12:00 | 09/22/00 22:00 RANITIDINE TAB Give: 150MG PO BID RN/LPN Init: 09/18 | 09/18 12:00 | 09/22/00 22:00 THEOPHYLLINE CAP, SA Give: 400MG PO QID TESTING RN/LPN Init: ____ 20:00 09/18 | 09/18 12:00 | 09/22/00 22:00 RANITIDINE TAB Give: 150MG PO BID RN/LPN Init: 09/18 | 09/18 12:00 | 09/22/00 22:00 THEOPHYLLINE CAP, SA Give: 400MG PO QID TESTING RN/LPN Init: _

* Projected admin. times based on order's volume, flow rate, and start time.

Enter RETURN to continue or '^' to exit:

## 6.2.11. Patient Profile (Extended) [PSJ EXTP]

The *Patient Profile (Extended)* option creates a report to allow the viewing of all the orders on file for a patient. The user can view all of the orders that have not been purged or enter a date to start searching from.

Select Reports Menu Option: PATient Profile (Extended) Select PATIENT: PSJPATIENT1,ONE 000-00-0001 08/18/20 1 EAST Date to start searching from (optional): 083101 Select another PATIENT: <Enter> Show PROFILE only, EXPANDED VIEWS only, or BOTH: PROFILE// BOTH Show SHORT, LONG, or NO activity log? NO// SHORT Select PRINT DEVICE: <Enter> DECSERVER

INPATIENT MEDICATIONS 02/28/02 14:12 VAMC: ALBANY, NY (500) . . . . . . . . . . . . . . . . . . _ _ _ _ ( ) Allergies: No Allergy Assessment ADR: 1 MULTIVITAMINS 5 ML C 02/28/02 03/30/02 A in 0.9% SODIUM CHLORIDE 1000 ML Q8H 2 BACLOFEN TAB C 02/20/02 03/06/02 A Give: 10MG PO QDAILY PATIENT SPITS OUT MEDICINE PREDNISONE TAB 3 C 02/25/02 03/11/02 A Give: 5MG PO TU-TH-SA@09 4 RESERPINE TAB C 02/20/02 03/06/02 A Give: 1MG PO QDAILY 5 PANCREATIN CAP, ORAL O 02/21/02 03/23/02 A Give: 1 CAPSULE PO ONCE - - - - - - - - - N O N - A C T I V E -6 CEFTAZIDIME INJ ? ****** ******* N Give: 1 GM IV QDAILY 7 TRACE ELEMENTS INJ ? ****** ******* N Give: 1 ML IV QDAILY 8 in DEXTROSE 5% 1000 ML 1 ml/hr 9 CEFAZOLIN INJ -? ******* ******** P ? ****** ******* P Give: 1GM/1VIAL IVPB ONE TIME ? ****** ******* P 10 PENICILLIN INJ, SUSP Give: 600000UNT/1ML IM BID 11 PENICILLIN INJ, SUSP 2 ****** ******* D Give: 600000UNT/1ML IM QDAILY _ _ _ . 12 CEFAZOLIN 1 GM C 11/02/01 12/07/01 E in 5% DEXTROSE 1000 ML QID 13 zC2TESTDRUG 1 LITER in 5% DEXTROSE 1000 ML QDAILY C 12/14/01 12/21/01 E Enter RETURN to continue or '^' to exit: <Enter>

-----report continues-----

#### Example: Patient Profile (Extended) (continued)

Patient: PSJPATIENT1,ONE Status: ACTIVE Order number: 29 *(1) Additives: Type: PIGGYBACK MULTIVITAMINS 5 ML (2) Solutions: 0.9% SODIUM CHLORIDE 1000 ML *(4) Start: 02/28/02 13:56 Duration: (3) Infusion Rate: INFUSE OVER 8 HOURS. *(6) Stop: Us/SC, . Last Fill: ***** Stop: 03/30/02 24:00 *(5) Med Route: IV *(7) Schedule: QDAILY (8) Admin Times: 09-13-17-21 *(9) Provider: PSJPROVIDER,ONE [w] *(7) Quantity: 0 Cum. Doses: *(10)Orderable Item: MULTIVITAMINS INJ Instructions: (11) Other Print: (12) Remarks : Entry By: PSJPROVIDER, ONE Entry Date: 02/28/02 13:56 ACTIVITY LOG: REASON # DATE TIME USER 1 FEB 28,2002 13:58:30 VERIFY PSJPHARMACIST, ONE Comment: ORDER VERIFIED BY PHARMACIST -----Patient: PSJPATIENT1.ONE Status: ACTIVE Orderable Item: BACLOFEN TAB Instructions: Dosage Ordered: 10MG Duration: Start: 02/20/02 15:20 Med Route: ORAL (PO) Stop: 03/06/02 24:00 Schedule Type: CONTINUOUS Schedule: QDAILY Admin Times: 1440 Provider: PSJPROVIDER,ONE [w] Special Instructions: PATIENT SPITS OUT MEDICINE Units Units Intern U/D Disp'd Ret'd Date Units Units Inactive Dispense Drugs -----_____ 1 0 BACLOFEN 10MG TABS 0 Entry By: PSJPROVIDER, ONE Entry Date: 02/20/02 15:20 ACTIVITY LOG: # DATE TIME REASON USER _____ (THE ORDERABLE ITEM IS CURRENTLY LISTED AS INACTIVE.) Date: 02/20/02 15:20 User: PSJPHARMACIST,ONE Activity: ORDER ENTERED AS ACTIVE BY PHARMACIST ------Patient: PSJPATIENT1,ONE Status: ACTIVE Orderable Item: PREDNISONE TAB Instructions: Dosage Ordered: 5MG Start: 02/25/02 10:58 Duration: Stop: 03/11/02 24:00 Med Route: ORAL (PO) Schedule Type: CONTINUOUS Schedule: TU-TH-SA@09 Admin Times: 09 Provider: PSJPROVIDER,ONE [w] Units Units Inactive U/D Disp'd Ret'd Date Dispense Drugs ..... . . . . . . . . . _____ _ _ _ _ _ _ _ _ _ PREDNISONE 5MG TAB 1 0 0 Self Med: NO Entry By: PSJPROVIDER, ONE Entry Date: 02/25/02 10:58 ACTIVITY LOG: # DATE TIME REASON USER Date: 02/25/02 10:58 User: PSJPHARMACIST,ONE Activity: ORDER VERIFIED BY PHARMACIST

# 6.3. Align Labels (Unit Dose) [PSJU AL]

The *Align Labels (Unit Dose)* option allows the user to align the label stock on a printer so that Unit Dose order information will print within the physical boundaries of the label.

### Example: Align Labels (Unit Dose)

Select Unit Dose Medication	s Option: <b>ALIG</b> n L	abels	(Unit Dose)	
Select LABEL PRINTER: <ente< td=""><td>r&gt; TELNET</td><td></td><td></td><td></td></ente<>	r> TELNET			
\ FIRST LINE C	F LABEL	/		
<		>		
< LABEL BOUNDA	RIES	>		
<		>		
/LAST LINE OF	'LABEL	\		
XX/XX   XX/XX   XX/XX/XX ROOM-BED	XX:XX (PXXXX)	A T	PATIENT NAME	
DRUG NAME	SCHEDULE TYPE	DI	XXX-XX-XXXX	DOB (AGE)
TEAM				
DOSAGE ORDERED MED ROUTE	SCHEDULE	ММ	SEX DIAG	NOSIS
SPECIAL INSTRUCTIONS	i	ΙE	ACTIVITY DATE/TIM	E ACTIVITY
WS HSM NF RP	PH: RN:	N S	WARD GROUP	
WARD				

Are the labels aligned correctly? Yes// Y (Yes)

# 6.4. Label Print/Reprint [PSJU LABEL]

The *Label Print/Reprint* option allows the user to print new unprinted labels and/or reprint the latest label for any order containing a label record. When entering this option, the nurse will be informed if there are any unprinted new labels from auto-cancelled orders (i.e., due to ward or service transfers). The nurse will be shown a list of wards to choose from if these labels are to be printed at this time. The nurse can delete these auto-cancel labels; however, deletion will be for <u>all</u> of the labels.

Next, the nurse will be instructed if there are any unprinted new labels. The nurse can then decide whether to print them now or later.

The nurse can choose to print the labels for a group (G), ward (W), clinic (C), or patient (P). When group is selected, a prompt to select by ward group (W) or clinic group (C) displays. If ward, ward group, clinic, or clinic group is chosen, the label start date will be entered and the labels will print on the specified printer device. When the option to print by individual patient is chosen, an Inpatient Profile will be displayed and the nurse can then choose the labels from the displayed Unit Dose and IV orders to be printed on a specified printer.

# 7. Inquiries Option

All of the Inquiries Options are located under the *INQuiries Menu* option on the *Unit Dose Medications* menu.

# INQuiries Menu [PSJU INQMGR]

The *INQuiries Menu* option allows the user to view information concerning standard schedules and drugs. No information in this option can be edited, so there is no danger of disrupting the Unit Dose Medications module's operation. The *INQuiries Menu* contains the following sub-options:

### **Example: Inquiries Menu**

```
Select Unit Dose Medications Option: INQuiries Menu
Select INQuiries Menu Option: ?
Dispense Drug Look-Up
Standard Schedules
```

# 7.1. Dispense Drug Look-Up

### [PSJU INQ DRUG]

The *Dispense Drug Look-Up* option allows the user to see what drugs are in the DRUG file and any Unit Dose information pertaining to them.

At the "Select DRUG:" prompt, the nurse can answer with drug number, quick code, or VA drug class code (for IV, solution print name, or additive print name). Information about the selected drug will be displayed.

#### Example: Dispense Drug Look-Up

Select Unit Dose Medications Option: INQuiries Menu Select INQuiries Menu Option: DIspense Drug Look-Up Select DRUG: ASP ASPIRIN 10 GRAIN SUPPOSITORIES CN103 02-1 ASPIRIN 325MG CN103 N/F *90-DAY FILL* ASPIRIN 325MG E.C. CN103 *90-DAY FILL* 02-18-98 INPATIENT 1 

 1
 ASPIRIN 10 GRAIN SUPPOSITORIES
 CN101

 2
 ASPIRIN 325MG
 CN103
 N/F

 3
 ASPIRIN 325MG E.C.
 CN103
 *9

 4
 ASPIRIN 325MG E.C.
 U/D
 CN103
 %

 5
 ASPIRIN 325MG U/D
 CN103
 N,

 5
 ASPIRIN 325MG U/D
 CN103
 R

 Press
 <RETURN> to see more, '^' to exit this list, OR
 CH00SE 1-5:
 5

 CH00SE 1-5:
 5
 ASPIRIN 325MG U/D
 CN103

 N/F TAB FORMULARY ITEM A UNIT DOSE DRUG DAY (nD) or DOSE (nL) LIMIT: UNIT DOSE MED ROUTE: UNIT DOSE SCHEDULE TYPE: UNIT DOSE SCHEDULE: CORRESPONDING OUTPATIENT DRUG: ATC MNEMONIC: ATC CANISTER: WEST WING 12 SOUTH WING 12 JUNK ONE 12 TESSS 12 11;PS(57.5, 12 13;PS(57.5, 12 14;PS(57.5, 12 15;PS(57.5, 12 16;PS(57.5, 12 17;PS(57.5, 12 18;PS(57.5, 12 21;PS(57.5, 12 22; PS(57.5, 12

Select DRUG:

# 7.2. Standard Schedules

### [PSJU INQ STD SCHD]

It is extremely important for all users to know the method of schedule input. When the user enters a standard schedule, the system will echo back the corresponding Administration times.

At the "Select STANDARD SCHEDULE:" prompt, enter an administration schedule abbreviation to view information pertaining to that schedule. An explanation of the selected schedule will be displayed. To view a list of the available administration schedule abbreviations, enter a question mark (?) at the prompt "Select STANDARD SCHEDULE:".

#### **Example: Standard Schedules**

```
Select INQuiries Menu Option: STandard Schedules
Select STANDARD SCHEDULE: q4H 01-05-09-13-17-21
Schedule: Q4H Type: CONTINUOUS
Standard Admin Times: 01-05-09-13-17-21
Select STANDARD SCHEDULE:
```

# 8. CPRS Order Checks: How They Work

# 8.1. CPRS Order Checks Introduction

In CPRS, Order Checks occur by evaluating a requested order against existing patient data. Most order checks are processed via the CPRS Expert System. A few are processed within the Pharmacy, Allergy Tracking System, and Order Entry packages. Order Checks are a real-time process that occurs during the ordering session and is driven by responses entered by the ordering provider. Order Check messages are displayed interactively in the ordering session.

Order Checks review existing data and current events to produce a relevant message, which is presented to patient caregivers. Order Checks use the CPRS Expert System (OCX namespace), to define logical expressions for this evaluation and message creation. In addition to the expert system Order Checks have some hard-coded algorithms. For example, the drug-drug interaction order check is made via an entry point in the pharmacy package whereas Renal Functions for Patients Over 65 is defined as a rule in the CPRS Expert System.

# 8.2. Order Check Data Caching

Data caching was recently added to improve the speed of order checks. Before data caching, order checks could be slow because each order check retrieved data from the other VISTA packages—even if the order checks used the same data. With data caching, the first order check in an ordering session retrieves data from other VISTA packages, uses the data to evaluate whether it should display a warning, and then stores the retrieved data in the ^XTMP("OCXCACHE" global for five minutes. The order checks that occur in the next five minutes can use the cached data, if it is the appropriate data, instead of retrieving data from the other packages. After five minutes, the cached data expires, and order checks must retrieve new data from the VISTA packages.

For example, before data caching was implemented, if an order check took 3 seconds to retrieve data from other VISTA packages, and there were 12 order checks, clinicians might wait 36 seconds to sign orders. With data caching, the first order check might take 3 seconds to retrieve the data, but subsequent order checks could use the cache and might take only .03 seconds each. That would be 3.33 seconds compared to 36 seconds. The numbers in this example are for illustration only and do not reflect real system speed. However, data caching should speed up order checks.

To avoid using all available disk space for storing data from order checks, there are several ways to clear the ^XTMP("OCXCACHE" global. ORMTIME removes data from the global when it runs. The suggested frequency for running ORMTIME is every 30 minutes, but not every site runs it that frequently. Kernel clean up utilities also remove data from the cache when they run, which is usually every 24 hours. If needed, users that have access to the programmer's prompt can manually clear the cache from that prompt by using PURGE^OCXCACHE.

(This page included for two-sided copying.)

# 9. Error Messages

Error Level	Error Message	Reason	Why message is being displayed
System	No Enhanced Order Checks can be performed.	Vendor Database cannot be reached.	The connectivity to the vendor database has gone down. A MailMan message is sent to the G. PSS ORDER CHECKS mail group when the link goes down and when it comes back up.
System	No Enhanced Order Checks can be performed.	The connection to the vendor database has been disabled.	A user has executed the Enable/Disable Vendor Database Link [PSS ENABLE/DISABLE DB LINK] option and disabled the interface.
System	No Enhanced Order Checks can be performed	Vendor database updates are being processed	The vendor database (custom and standard data) is being updated using the DATUP (Data Update) process.
Drug	Enhanced Order Checks cannot be performed for Local or Local Outpatient Drug: <drug NAME&gt;</drug 	Drug not matched to NDF	The local drug being ordered/ or on profile has not been matched to NDF. Matching the drug to a VA Product will eliminate this message.
Drug	Order Checks could not be done for Drug: <drug name="">, please complete a manual check for Drug Interactions and Duplicate Therapy.</drug>		If this error message is displayed, it means that the VA product that the local drug being ordered/or on profile does not have a GCNSEQNO or in rare cases, the GCNSEQNO assigned to the VA Product does not match up with a GCNSEQNO in the vendor database.
Drug	Enhanced Order Checks cannot be performed for Orderable Item: <oi NAME&gt;</oi 	No active Dispense Drug found	Highly unlikely that this error would be seen. At the time the order check was being performed the orderable item did not have an active dispense drug associated.
Drug	Enhanced Order Checks cannot be performed for Orderable Item: <oi NAME&gt;</oi 	No active, marked for IV Fluid Order Entry IV Additive/Solution found	The orderable item associate with an IV Fluid order did not have an active IV Additive/IV Solution marked for IV fluid order entry use at the time the order check was executed. This is another error the user will probably not see.

# 9.1. Error Information

The text in the error message and reason column will be displayed to the user. The type of error is displayed in Column 1.

### There are three levels of error messages:

System	When such an error occurs, no drug interaction or duplicate therapy order checks will be performed. Other order checks that do not use the COTS database (FDB) will still be performed such as allergy/ADRs, duplicate drug (for outpatient only) and new CPRS order checks, etc.
Drug	The second error level is for the drug and no drug interaction/duplicate therapy order checks will be performed for a specific drug. When you are processing an order, you may see a drug level error for a drug that is on the profile. This indicates that a drug interaction or duplicate therapy order check will not be performed for the drug in the order you are processing against this profile drug. Profile drug errors will only be shown once per patient session. So if you process several more orders, you will not see the error again. However, if you exit the option and at some later time reselect this patient to process new orders or take action on any existing orders, you will be shown the profile drug error once again.
	If a drug level error occurs on the drug in the order you are processing, no profile drug errors will be displayed. No order checks (duplicate therapy or drug interaction) will occur for the processing drug (prospective drug). The only exception to this is when you are processing an IV order with multiple prospective drugs (i.e. multiple additives).

Order There is only one type of order level error for Drug Interactions and Duplicate Therapy Order checks that you will see. However, functionally it is treated as a drug level error and will be displayed with other drug level errors. Most of the order level errors that you will see will be generated when dosage order checks are performed.

# 10. Glossary

### **Action Prompts**

There are three types of Inpatient Medications "Action" prompts that occur during order entry: ListMan, Patient/Order, and Hidden action prompts.

ListMan Action Prompts	+	Next Screen
	-	Previous Screen
	UP	Up a Line
	DN	Down a Line
	>	Shift View to Right
	<	Shift View to Left
	FS	First screen
	LS	Last Screen
	GO	Go to Page
	RD	Re Display Screen
	PS	Print Screen
	PT	Print List
	SL	Search List
	Q	Quit
	ADPL	Auto Display (on/off)
Patient/Order Action Prompts	PU	Patient Record Updates
Patient/Order Action Prompts	PU DA	Patient Record Updates Detailed Allergy/ADR List
Patient/Order Action Prompts		-
Patient/Order Action Prompts	DA	Detailed Allergy/ADR List
Patient/Order Action Prompts	DA VP	Detailed Allergy/ADR List View Profile
Patient/Order Action Prompts	DA VP NO	Detailed Allergy/ADR List View Profile New Orders Entry
Patient/Order Action Prompts	DA VP NO IN PI SO	Detailed Allergy/ADR List View Profile New Orders Entry Intervention Menu Patient Information Select Order
Patient/Order Action Prompts	DA VP NO IN PI SO DC	Detailed Allergy/ADR List View Profile New Orders Entry Intervention Menu Patient Information Select Order Discontinue
Patient/Order Action Prompts	DA VP NO IN PI SO DC ED	Detailed Allergy/ADR List View Profile New Orders Entry Intervention Menu Patient Information Select Order Discontinue Edit
Patient/Order Action Prompts	DA VP NO IN PI SO DC ED FL	Detailed Allergy/ADR List View Profile New Orders Entry Intervention Menu Patient Information Select Order Discontinue Edit Flag
Patient/Order Action Prompts	DA VP NO IN PI SO DC ED FL VF	Detailed Allergy/ADR List View Profile New Orders Entry Intervention Menu Patient Information Select Order Discontinue Edit Flag Verify
Patient/Order Action Prompts	DA VP NO IN PI SO DC ED FL	Detailed Allergy/ADR List View Profile New Orders Entry Intervention Menu Patient Information Select Order Discontinue Edit Flag
Patient/Order Action Prompts	DA VP NO IN PI SO DC ED FL VF HD	Detailed Allergy/ADR List View Profile New Orders Entry Intervention Menu Patient Information Select Order Discontinue Edit Flag Verify Hold

### Patient/Order Action Prompts

(continued)	OC	On Call	
	NL	Print New IV Labels	
	RL	Reprint IV Labels	
	RC	Recycled IV	
	DT	Destroyed IV	
	CA	Cancelled IV	
Hidden Action Prompts	LBL	Label Patient/Report	
	JP	Jump to a Patient	
	OTH	Other Pharmacy Options	
	MAR	MAR Menu	
	DC	Speed Discontinue	
	RN	Speed Renew	
	SF	Speed Finish	
	SV	Speed Verify	
	CO	Сору	
	Ν	Mark Not to be Given	
	Ι	Mark Incomplete	
	DIN	Drug Restr/Guide	
	DA	Display Drug Allergies	
	OCI	Overrides/Interventions	
	СК	Check Interactions	
Active Order	•	Any order which has not expired or been discontinued. Active orders also include any orders that are on hold or on call.	
Activity Reason Log	order. The	The complete list of all activity related to a patient order. The log contains the action taken, the date of the action, and the user who took the action.	
Activity Ruler	The activity ruler provides a visual representation of the relationship between manufacturing times, doses due, and order start times. The intent is to provide the on-the-floor user with a means of tracking activity in the IV room and determining when to call for doses before the normal delivery. The activity ruler can be enabled or disabled under the <i>SIte Parameters (IV)</i> option.		

Additive	A drug that is added to an IV solution for the purpose of parenteral administration. An additive can be an electrolyte, a vitamin or other nutrient, or an antibiotic. Only an electrolyte or multivitamin type additives can be entered as IV fluid additives in CPRS.
ADMINISTRATION SCHEDULE File	File #51.1. This file contains administration schedule names and standard dosage administration times. The name is a common abbreviation for an administration schedule type (e.g., QID, Q4H, PRN). The administration time entered is in military time, with each time separated from the next by a dash, and times listed in ascending order.
Administering Teams	Nursing teams used in the administration of medication to the patients. There can be a number of teams assigned to take care of one ward, with specific rooms and beds assigned to each team.
Admixture	An admixture is a type of intravenously administered medication comprised of any number of additives (including zero) in one solution. It is given at a specified flow rate; when one bottle or bag is empty, another is hung.
APSP INTERVENTION File	File #9009032.4. This file is used to enter pharmacy interventions. Interventions in this file are records of occurrences where the pharmacist had to take some sort of action involving a particular prescription or order. A record would record the provider involved, why an intervention was necessary, what action was taken by the pharmacists, etc.
Average Unit Drug Cost	The total drug cost divided by the total number of units of measurement.
BSA	Body Surface Area. The Dubois formula is used to calculate the Body Surface Area using the following formula:
	BSA (m ² ) = $0.20247$ x Height (m) ^{0.725} x Weight (kg) ^{0.425}
	The equation is performed using the most recent patient height and weight values that are entered into the vitals package.
	The calculation is not intended to be a replacement for independent clinical judgment.

ВСМА	A VistA computer software package named Bar Code Medication Administration. This package validates medications against active orders prior to being administered to the patient.
Calc Start Date	Calculated Start Date. This is the date that would have been the default Start Date/Time for an order if no duration was received from CPRS. Due to the existence of a duration, the default Start Date/Time of the order becomes the <u>expected first dose</u> .
Calc Stop Date	Calculated Stop Date. This is the date that would have been the default Stop Date/Time for an order if no duration was received from CPRS. Due to the existence of a duration, the default Stop Date/Time of the order becomes the expected first dose plus the duration.
Chemotherapy	Chemotherapy is the treatment or prevention of cancer with chemical agents. The chemotherapy IV type administration can be a syringe, admixture, or a piggyback. Once the subtype (syringe, piggyback, etc.) is selected, the order entry follows the same procedure as the type that corresponds to the selected subtype (e.g., piggyback type of chemotherapy follows the same entry procedure as regular piggyback IV).
Chemotherapy "Admixture"	The Chemotherapy "Admixture" IV type follows the same order entry procedure as the regular admixture IV type. This type is in use when the level of toxicity of the chemotherapy drug is high and is to be administered continuously over an extended period of time (e.g., hours or days).
Chemotherapy "Piggyback"	The Chemotherapy "Piggyback" IV type follows the same order entry procedure as the regular piggyback IV type. This type of chemotherapy is in use when the chemotherapy drug does not have time constraints on how fast it must be infused into the patient. These types are normally administered over a 30 - 60 minute interval.
Chemotherapy "Syringe"	The Chemotherapy "Syringe" IV type follows the same order entry procedure as the regular syringe IV type. Its administration may be continuous or intermittent. The pharmacist selects this type when the level of toxicity of the chemotherapy drug is low and needs to be

	infused directly into the patient within a short time interval (usually 1-2 minutes).
Child Orders	One or more Inpatient Medication Orders that are associated within a Complex order and are linked together using the conjunctions AND and OR to create combinations of dosages, medication routes, administration schedules, and order durations.
Clinic Group	A clinic group is a combination of outpatient clinics that have been defined as a group within Inpatient Medications to facilitate processing of orders.
Complex Order	An order that is created from CPRS using the Complex order dialog and consists of one or more associated Inpatient Medication orders, known as "child" orders.
Continuous IV Order	Inpatient Medications IV order not having an administration schedule. This includes the following IV types: Hyperals, Admixtures, Non-Intermittent Syringe, and Non-Intermittent Syringe or Admixture Chemotherapy.
Continuous Syringe	A syringe type of IV that is administered continuously to the patient, similar to a hyperal IV type. This type of syringe is commonly used on outpatients and administered automatically by an infusion pump.
Coverage Times	The start and end of coverage period designates administration times covered by a manufacturing run. There must be a coverage period for all IV types: admixtures and primaries, piggybacks, hyperals, syringes, and chemotherapy. For one type, admixtures for example, the user might define two coverage periods; one from 1200 to 0259 and another from 0300 to 1159 (this would mean that the user has two manufacturing times for admixtures).
CPRS	A VistA computer software package called Computerized Patient Record Systems. CPRS is an application in VistA that allows the user to enter all necessary orders for a patient in different packages from a single application. All pending orders that appear in the Unit Dose and IV modules are initially entered through the CPRS package.

CrCL	Creatinine Clearance. The CrCL value which displays in the pharmacy header is identical to the CrCL value calculated in CPRS. The formula approved by the CPRS Clinical Workgroup is the following:
	Modified Cockcroft-Gault equation using Adjusted Body Weight in kg (if ht > 60in)
	This calculation is not intended to be a replacement for independent clinical judgment.
Critical Drug-Drug Interaction	One of two types of drug-drug interactions identified by order checks. The other type is a "significant" drug- drug interaction
Cumulative Doses	The number of IV doses actually administered, which equals the total number of bags dispensed less any recycled, destroyed, or cancelled bags.
DATUP	Data Update (DATUP). Functionality that allows the Pharmacy Enterprise Customization System (PECS) to send out VA custom and standard commercial-off-the- shelf (COTS) vendor database changes to update the production and pre-production centralized MOCHA databases at Austin and Philadelphia.
Default Answer	The most common answer, predefined by the system to save time and keystrokes for the user. The default answer appears before the two slash marks (//) and can be selected by the user by pressing <b><enter< b="">&gt;.</enter<></b>
Dispense Drug	The Dispense Drug is pulled from the DRUG file (#50) and usually has the strength attached to it (e.g., Acetaminophen 325 mg). Usually, the name alone without a strength attached is the Orderable Item name.
<b>Delivery Times</b>	The time(s) when IV orders are delivered to the wards.
Dosage Ordered	After the user has selected the drug during order entry, the dosage ordered prompt is displayed.
DRUG ELECTROLYTES file	File #50.4. This file contains the names of anions/cations, and their concentration units.
DRUG file	File #50. This file holds the information related to each drug that can be used to fill a prescription.

Duration	The length of time between the Start Date/Time and Stop Date/Time for an Inpatient Medications order. Th default duration for the order can be specified by an ordering clinician in CPRS by using the Complex Dose tab in the Inpatient Medications ordering dialog.	
Electrolyte	An additive that disassociates into ions (charged particles) when placed in solution.	
Entry By	The name of the user who entered the Unit Dose or IV order into the computer.	
Hospital Supplied Self Med	Self medication, which is to be supplied by the Medica Center's pharmacy. Hospital supplied self med is only prompted for if the user answers Yes to the SELF MED: prompt during order entry.	
Hyperalimentation (Hyperal)	Long term feeding of a protein-carbohydrate solution. Electrolytes, fats, trace elements, and vitamins can be added. Since this solution generally provides all necessary nutrients, it is commonly referred to as Total Parenteral Nutrition (TPN). A hyperal is composed of many additives in two or more solutions. When the labels print, they show the individual electrolytes in the hyperal order.	
Infusion Rate	The designated rate of flow of IV fluids into the patien	ıt.
INPATIENT USER PARAMETERS file	File #53.45. This file is used to tailor various aspects of the Inpatient Medications package with regards to specific users. This file also contains fields that are use as temporary storage of data during order entry/edit.	ed
INPATIENT WARD PARAMETERS file	File #59.6. This file is used to tailor various aspects of the Inpatient Medications package with regards to specific wards.	
Intermittent Syringe	A syringe type of IV that is administered periodically t the patient according to an administration schedule.	to
Internal Order Number	The number on the top left corner of the label of an IV bag in brackets ([]). This number can be used to speed up the entry of returns and destroyed IV bags.	
IV ADDITIVES file	File #52.6. This file contains drugs that are used as additives in the IV room. Data entered includes drug generic name, print name, drug information, synonym(s), dispensing units, cost per unit, days for IV	V
January 2005	Inpatient Medications V. 5.0 12 Nurse's User Manual	29

	order, usual IV schedule, administration times, electrolytes, and quick code information.
IV CATEGORY file	File #50.2. This file allows the user to create categories of drugs in order to run "tailor-made" IV cost reports for specific user-defined categories of drugs. The user can group drugs into categories.
IV Duration	The duration of an order may be entered in CPRS at the IV DURATION OR TOTAL VOLUME field in the IV Fluids order dialog. The duration may be specified in terms of volume (liters or milliliters), or time (hours or days). Inpatient Medications uses this value to calculate a default stop date/time for the order at the time the order is finished.
IV Label Action	A prompt, requesting action on an IV label, in the form of "Action ()", where the valid codes are shown in the parentheses. The following codes are valid: P – Print a specified number of labels now. B – Bypass any more actions. S – Suspend a specified number of labels for the IV room to print on demand.
IV Room Name	The name identifying an IV distribution area.
IV SOLUTIONS file	File #52.7. This file contains drugs that are used as primary solutions in the IV room. The solution must already exist in the DRUG file (#50) to be selected. Data in this file includes: drug generic name, print name, status, drug information, synonym(s), volume, and electrolytes.
IV STATS file	File #50.8. This file contains information concerning the IV workload of the pharmacy. This file is updated each time the <i>COmpile IV Statistics</i> option is run and the data stored is used as the basis for the AMIS (IV) report.
IV STATS file Label Device	the IV workload of the pharmacy. This file is updated each time the <i>COmpile IV Statistics</i> option is run and the data stored is used as the basis for the AMIS (IV)

manufacturing list will be run and IV orders prepared. This field in the SIte Parameters (IV) option (IV ROOM file (#59.5)) is for documentation only and do not affect IV processing.MEDICATION ADMINISTERING TEAM fileFile #57.7. This file contains wards, the teams used in the administration of medication to that ward, and the rooms/beds assigned to that team.MEDICATION INSTRUCTION fileFile #51. This file is used by Outpatient Pharmacy and Unit Dose Special Instructions. (Not used by IV Other Print Info.) It contains the medication instruction nam expansion, and intended use.MEDICATION ROUTES fileFile #51.2. This file contains medication route names. The user can enter an abbreviation for each route to be used at their site. The abbreviation will most likely be the Latin abbreviation for the term.Medication Routes/ AbbreviationsRoute by which medication is administered (e.g., oral). The MEDICATION ROUTES file (#51.2) contains the routes and abbreviations, which are selected by each VAMC. The abbreviation cannot be longer than five characters to fit on labels and the MAR. The user can add new routes and abbreviations as appropriate.Non-Formulary DrugsThe medications that are defined as commercially available drug products not included in the VA Natior Formulary.Non-VA MedsTerm that encompasses any Over-the-Counter (OTC) medications, Herbal supplements, Veterans Health Administration (VHA) prescribed medications but purchased by the patient at an outside pharmacy, and	LVP	Large Volume Parenteral — Admixture. A solution intended for continuous parenteral infusion, administered as a vehicle for additive(s) or for the pharmacological effect of the solution itself. It is comprised of any number of additives, including zero, in one solution. An LVP runs continuously, with another bag hung when one bottle or bag is empty.
TEAM filethe administration of medication to that ward, and the rooms/beds assigned to that team.MEDICATION INSTRUCTION fileFile #51. This file is used by Outpatient Pharmacy and Unit Dose Special Instructions. (Not used by IV Other Print Info.) It contains the medication instruction name expansion, and intended use.MEDICATION ROUTES fileFile #51.2. This file contains medication route names. The user can enter an abbreviation for each route to be used at their site. The abbreviation will most likely be the Latin abbreviation for the term.Medication Routes/ AbbreviationsRoute by which medication is administered (e.g., oral). The MEDICATION ROUTES file (#51.2) contains the routes and abbreviations, which are selected by each VAMC. The abbreviation cannot be longer than five characters to fit on labels and the MAR. The user can add new routes and abbreviations as appropriate.Non-Formulary DrugsThe medications that are defined as commercially available drug products not included in the VA Nation Formulary.Non-VA MedsTerm that encompasses any Over-the-Counter (OTC) medications, Herbal supplements, Veterans Health Administration (VHA) prescribed medications but 	Manufacturing Times	ROOM file (#59.5)) is for documentation only and does
Unit Dose Special Instructions. (Not used by IV Other Print Info.) It contains the medication instruction nam expansion, and intended use.MEDICATION ROUTES fileFile #51.2. This file contains medication route names. The user can enter an abbreviation for each route to be used at their site. The abbreviation will most likely be the Latin abbreviation for the term.Medication Routes/ AbbreviationsRoute by which medication is administered (e.g., oral). The MEDICATION ROUTES file (#51.2) contains the routes and abbreviations, which are selected by each VAMC. The abbreviation cannot be longer than five characters to fit on labels and the MAR. The user can add new routes and abbreviations as appropriate.Non-Formulary DrugsThe medications that are defined as commercially available drug products not included in the VA Nation Formulary.Non-VA MedsTerm that encompasses any Over-the-Counter (OTC) medications, Herbal supplements, Veterans Health Administration (VHA) prescribed medications but purchased by the patient at an outside pharmacy, and		,
Medication Routes/Route by which medication is administered (e.g., oral). The MEDICATION ROUTES file (#51.2) contains the routes and abbreviations, which are selected by each VAMC. The abbreviation cannot be longer than five characters to fit on labels and the MAR. The user can add new routes and abbreviations as appropriate.Non-Formulary DrugsThe medications that are defined as commercially available drug products not included in the VA Nation Formulary.Non-VA MedsTerm that encompasses any Over-the-Counter (OTC) medications, Herbal supplements, Veterans Health Administration (VHA) prescribed medications but purchased by the patient at an outside pharmacy, and	MEDICATION INSTRUCTION file	File #51. This file is used by Outpatient Pharmacy and Unit Dose Special Instructions. (Not used by IV Other Print Info.) It contains the medication instruction name, expansion, and intended use.
Abbreviations(e.g., oral). The MEDICATION ROUTES file (#51.2) contains the routes and abbreviations, which are selected by each VAMC. The abbreviation cannot be longer than five characters to fit on labels and the MAR. The user can add new routes and abbreviations as appropriate.Non-Formulary DrugsThe medications that are defined as commercially available drug products not included in the VA Nation Formulary.Non-VA MedsTerm that encompasses any Over-the-Counter (OTC) medications, Herbal supplements, Veterans Health Administration (VHA) prescribed medications but 	MEDICATION ROUTES file	File #51.2. This file contains medication route names. The user can enter an abbreviation for each route to be used at their site. The abbreviation will most likely be the Latin abbreviation for the term.
Non-VA MedsTerm that encompasses any Over-the-Counter (OTC) medications, Herbal supplements, Veterans Health Administration (VHA) prescribed medications but purchased by the patient at an outside pharmacy, and		(e.g., oral). The MEDICATION ROUTES file (#51.2) contains the routes and abbreviations, which are selected by each VAMC. The abbreviation cannot be longer than five characters to fit on labels and the MAR. The user can add new routes and abbreviations
medications, Herbal supplements, Veterans Health Administration (VHA) prescribed medications but purchased by the patient at an outside pharmacy, and	Non-Formulary Drugs	available drug products not included in the VA National
medications prescribed by providers outside VHA. Al Non-VA Meds must be documented in patients' medical records.	Non-VA Meds	medications, Herbal supplements, Veterans Health Administration (VHA) prescribed medications but purchased by the patient at an outside pharmacy, and medications prescribed by providers outside VHA. All Non-VA Meds must be documented in patients'

Non-Verified Orders	Any order that has been entered in the Unit Dose or IV module that has not been verified (made active) by a nurse and/or pharmacist. Ward staff may not verify a non-verified order.
Orderable Item	An Orderable Item name has no strength attached to it (e.g., Acetaminophen). The name with a strength attached to it is the Dispense Drug name (e.g., Acetaminophen 325mg).
Order Check	Order checks (drug-allergy/ADR interactions, drug- drug, duplicate drug, and duplicate drug class) are performed when a new medication order is placed through either the CPRS or Inpatient Medications applications. They are also performed when medication orders are renewed, when Orderable Items are edited, or during the finishing process in Inpatient Medications. This functionality will ensure the user is alerted to possible adverse drug reactions and will reduce the possibility of a medication error.
Order Sets	An Order Set is a set of N pre-written orders. (N indicates the number of orders in an Order Set is variable.) Order Sets are used to expedite order entry for drugs that are dispensed to all patients in certain medical practices and procedures.
Order View	Computer option that allows the user to view detailed information related to one specific order of a patient. The order view provides basic patient information and identification of the order variables.
Parenteral	Introduced by means other than the digestive track.
Patient Profile	A listing of a patient's active and non-active Unit Dose and IV orders. The patient profile also includes basic patient information, including the patient's name, social security number, date of birth, diagnosis, ward location, date of admission, reactions, and any pertinent remarks.
PECS	Pharmacy Enterprise Customization System. A Graphical User Interface (GUI) web-based application used to research, update, maintain, and report VA customizations of the commercial-off-the-shelf (COTS) vendor database used to perform Pharmacy order checks such as drug-drug interactions, duplicate therapy, and dosing.

Pending Order	A pending order is one that has been entered by a provider through CPRS without Pharmacy or Nursing finishing the order. Once Pharmacy or Nursing has finished and verified the order, it will become active.
PEPS	Pharmacy Enterprise Product System. A re-engineering of pharmacy data and its management practices developed to use a commercial off-the-shelf (COTS) drug database, currently First DataBank (FDB) Drug Information Framework (DIF), to provide the latest identification and safety information on medications.
Pharmacist Intervention	A recommendation provided by a pharmacist through the Inpatient Medications system's Intervention process acknowledging the existence of a critical drug-drug interaction and/or allergy/ADR interaction, and providing justification for its existence. There are two ways an intervention can be created, either via the Intervention Menu, or in response to Order Checks.
PHARMACY SYSTEM file	File #59.7. This file contains data that pertains to the entire Pharmacy system of a medical center, and not to any one site or division.
Piggyback	Small volume parenteral solution for intermittent infusion. A piggyback is comprised of any number of additives, including zero, and one solution; the mixture is made in a small bag. The piggyback is given on a schedule (e.g., Q6H). Once the medication flows in, the piggyback is removed; another is not hung until the administration schedule calls for it.
Possible Dosages	Dosages that have a numeric dosage and numeric dispense units per dose appropriate for administration. For a drug to have possible dosages, it must be a single ingredient product that is matched to the VA PRODUCT file (#50.68). The VA PRODUCT file (#50.68) entry must have a numeric strength and the dosage form/unit combination must be such that a numeric strength combined with the unit can be an appropriate dosage selection.
Pre-Exchange Units	The number of actual units required for this order until the next cart exchange.

Primary Solution	A solution, usually an LVP, administered as a vehicle for additive(s) or for the pharmacological effect of the solution itself. Infusion is generally continuous. An LVP or piggyback has only one solution (primary solution). A hyperal can have one or more solutions.
Print Name	Drug generic name as it is to appear on pertinent IV output, such as labels and reports. Volume or Strength is not part of the print name.
Print Name{2}	Field used to record the additives contained in a commercially purchased premixed solution.
Profile	The patient profile shows a patient's orders. The Long profile includes all the patient's orders, sorted by status: active, non-verified, pending, and non-active. The Short profile will exclude the patient's discontinued and expired orders.
Prompt	A point at which the system questions the user and waits for a response.
Provider	Another term for the physician/clinician involved in the prescription of an IV or Unit Dose order for a patient.
Provider Override Reason	A reason supplied by a provider through the CPRS system, acknowledging a critical drug-drug interaction and/or allergy/ADR interaction and providing justification for its existence.
PSJI MGR	The name of the <i>key</i> that allows access to the supervisor functions necessary to run the IV medications software. Usually given to the Inpatient Medications package coordinator.
PSJI PHARM TECH	The name of the <i>key</i> that must be assigned to pharmacy technicians using the IV module. This key allows the technician to finish IV orders, but not verify them.
PSJI PURGE	The <i>key</i> that must be assigned to individuals allowed to purge expired IV orders. This person will most likely be the IV application coordinator.
PSJI RNFINISH	The name of the <i>key</i> that is given to a user to allow the finishing of IV orders. This user must also be a holder of the PSJ RNURSE key.

PSJI USR1	The <i>primary menu option</i> that may be assigned to nurses.	
PSJI USR2	The <i>primary menu option</i> that may be assigned to technicians.	
PSJU MGR	The name of the <i>primary menu</i> and of the <i>key</i> that must be assigned to the pharmacy package coordinators and supervisors using the Unit Dose Medications module.	
PSJU PL	The name of the <i>key</i> that must be assigned to anyone using the Pick List options.	
PSJ PHARM TECH	The name of the <i>key</i> that must be assigned to pharmacy technicians using the Unit Dose Medications module.	
PSJ RNFINISH	The name of the <i>key</i> that is given to a user to allow the finishing of a Unit Dose order. This user must also be a holder of the PSJ RNURSE key.	
PSJ RNURSE	The name of the <i>key</i> that must be assigned to nurses using the Unit Dose Medications module.	
PSJ RPHARM	The name of the <i>key</i> that must be assigned to a pharmacist to use the Unit Dose Medications module. If the package coordinator is also a pharmacist he/she must also be given this key.	
Quick Code	An abbreviated form of the drug generic name (from one to ten characters) for IV orders. One of the three drug fields on which lookup is done to locate a drug. Print name and synonym are the other two. Use of quick codes will speed up order entry, etc.	
Report Device	The device, identified by the user, on which computer- generated reports selected by the user will be printed.	
Schedule	The frequency of administration of a medication (e.g., QID, QDAILY, QAM, STAT, Q4H).	
Schedule Type	Codes include: <b>O</b> - one time (i.e., STAT - only once), <b>P</b> - PRN (as needed; no set administration times). <b>C</b> - continuous (given continuously for the life of the order; usually with set administration times). <b>R</b> - fill on request (used for items that are not automatically put in the cart - but are filled on the nurse's request. These can be multidose items (e.g., eye wash, kept for use by one patient and is filled on request when the supply is	
January 2005 In	patient Medications V. 5.0 135	5

Nurse's User Manual

	exhausted)). And <b>OC</b> - on call (one time with no specific time to be given, i.e., 1/2 hour before surgery).
Scheduled IV Order	Inpatient Medications IV order having an administration schedule. This includes the following IV Types: IV Piggyback, Intermittent Syringe, IV Piggyback Chemotherapy, and Intermittent Syringe Chemotherapy.
Self Med	Medication that is to be administered by the patient to himself.
Standard Schedule	Standard medication administration schedules stored in the ADMINISTRATION SCHEDULE file (#51.1).
Start Date/Time	The date and time an order is to begin.
Status	A - active, E - expired, R - renewed (or reinstated), D - discontinued, H - on hold, I - incomplete, or N - non-verified, U - unreleased, P - pending, O - on call, DE - discontinued edit, RE - reinstated, DR - discontinued renewal.
Stop Date/Time	The date and time an order is to expire.
Stop Date/Time Stop Order Notices	The date and time an order is to expire. A list of patient medications that are about to expire and may require action.
-	A list of patient medications that are about to expire and
Stop Order Notices	<ul><li>A list of patient medications that are about to expire and may require action.</li><li>Type of IV that uses a syringe rather than a bottle or bag. The method of infusion for a syringe-type IV may</li></ul>
Stop Order Notices Syringe	A list of patient medications that are about to expire and may require action. Type of IV that uses a syringe rather than a bottle or bag. The method of infusion for a syringe-type IV may be continuous or intermittent. The syringe size is the capacity or volume of a particular syringe. The size of a syringe is usually

VA Drug Class Code	A drug classification system used by VA that separates drugs into different categories based upon their characteristics. IV cost reports can be run for VA Drug Class Codes.
VDL	Virtual Due List. This is a Graphical User Interface (GUI) application used by the nurses when administering medications.
Ward Group	A ward group indicates inpatient nursing units (wards) that have been defined as a group within Inpatient Medications to facilitate processing of orders.
WARD GROUP file	File #57.5. This file contains the name of the ward group, and the wards included in that group. The grouping is necessary for the pick list to be run for specific carts and ward groups.
Ward Group Name	A field in the WARD GROUP file (#57.5) used to assign an arbitrary name to a group of wards for the pick list and medication cart.
WARD LOCATION file	File #42. This file contains all of the facility ward locations and their related data, i.e., Operating beds, Bed section, etc. The wards are created/edited using the <i>Ward Definition</i> option of the ADT module.

(This page included for two-sided copying.)

# 11. Index

## 1

14 Day MAR Report, 92, 93 14 Day MAR Report Example, 94

### 2

24 Hour MAR Report, 79, 80, 87 24 Hour MAR Report Example, 81

#### 7

7 Day MAR Report, 86, 87, 88 7 Day MAR Report Example, 88

# Α

Abbreviated Order Entry, 18, 20 Action Area, 6, 13, c, e, 17, 43, 44 Action Profile #1 Report, 98 Action Profile #1 Report Example, 99 Action Profile #2 Report Example, 101 Activity Log, 45, 48, 51, 59, 66, 70 Activity Log Example, 59 Additive, 28, 29, 30, 65, 73, 117, 126, 129, 132, 135 Administration Schedule, 31, 49, 126 Administration Team, 79, 86, 92, 98 Administration Time, 64 Administration Times, 31, 47, 65, 79, 86, 92 Admixture, 28, 30, 126, 127, 128, 132 Adverse Reaction Tracking (ART) Package, b Align Labels (Unit Dose), 116 Align Labels (Unit Dose) Example, 116 Asterisk, 43, 47, 48 Auto-Verify, 49

## В

BCMA, 1, 31, 43 BCMA Virtual Due List (VDL), 49

## С

Check Drug Interactions, 73a Chemotherapy, 28, 127, 128 Clinic, 14, 16, 79, 86, 92, 116 Clinic Group, 14, 16, 79, 86, 92, 116 Clinic Location, 33 Clinic Orders, 74f Complex Orders, 56 Active Complex Order, 41 Non-Verified Complex Order, c Pending Complex Order, c CPRS, 1, 14, 25, 31, 33, 43, 49, 51, 61, 65, 66, 72, 126, 129, 134 CPRS Med Order, 32 CPRS Order Checks Introduction, 119 CPRS Order Checks: How They Work, 119 Critical Drug-Drug Interactions, 35, 127 CWAD Indicator, 5, 6

## D

Default Start Date Calculation Default Start Date Calculation = NOW, 98 Default Stop Date, 17, 18, 32, 76 Default Stop Date/Time, 32 Detailed Allergy/ADR List, b, 123 Discontinue All of a Patient's Orders, 68 Discontinue an Order, 45 Discontinue an Order Example, 45 Discontinuing a Pending Renewal, 58 Dispense Drug, 18, 21, 28, 29, 30, 47, 48, 50, 51, 65, 66, 73, 129, 133 Dispense Drug Look-Up, 117 Dispense Drug Look-Up Example, 118 Dispense Log, 59 DONE Order, 32 Dosage Ordered, 18, 21, a, 21, 48, 129 Drug File, 18, 66, 117 Drug Prompt, 18 Drug Text Indicator, 21, 28, 30

## Ε

Edit an Order, 47 Edit an Order Example, 47, 48 Edit Inpatient User Parameters, c, 75 Edit Patient's Default Stop Date, 76 Enter/Edit Allergy/ADR Data, b Error Information, 122 Error Messages, 121 Expected First Dose, 65

## F

Finish an Order, 61 Finish an Order With a Duration Example, 63 Finish an Order Without a Duration Example, 61 Flag an Order, 66 Flag an Order Example, 67 Free Text Dosage, 109 Free Text Dosage Report Example, 110

# G

Glossary, 123

## Η

Header Area, 6 Hidden Actions, 4, 7, 8 History Log, 47, 59 Hold, 3, 13, e, 35, 51, 52, 68, 69, 124 Hold All of a Patient's Orders, 68 Hold All of a Patient's Orders Example, 68 Hold an Order, 51 Hold an Order Example, 51 Take All of a Patient's Orders Off of Hold Example, 69 Hyperal, 28, 30, 128, 130, 135

## I

Infusion Rate, 30 Inpatient Medication Orders for Outpatients, 32, 86, 92, 98 Inpatient Narrative, 17 Inpatient Order Entry, 3, 6, 7, 11, 13, e, 18, 28, 40, 66 Inpatient Order Entry Example, e Inpatient Profile, 70, 116 Inpatient Profile Example, 71 Inpatient Stop Order Notices Example, 111 Inpatient User Parameters File, c, 49 Inpatient Ward Parameters, 25, 32 Inquiries Menu, 117 Inquiries Menu Example, 117 Intermittent Syringe, 31 Intervention, 35, 126 Intervention Menu, 35, 123 Delete an Intervention Example, 37 Edit an Intervention Example, 36 New Intervention Example, 35 Print an Intervention Example, 38 View an Intervention Example, 37, 38, 67 Introduction, 1 **IRMS**, 28 IV Additives, 33, 130 IV Duration, 131 IV Flag, 66 IV Room, e, 32, 70, 125, 130, 131 IV Solution, 30, 126 IV Type, 28, 30, 32, 33

## L

Label Print/Reprint, 116 Large Volume Parenteral (LVP), 28, 132 List Area, 6 List Manager, 5, 6, 7, 17, 44 Local Possible Dosages, 21, 131 Local Possible Dosages Example, 22

#### Μ

Maintenance Options, 75 Medication Administration Records (MARs), 1 Medication Routes, 31, 66, 132 Menu Option, 3 Menu Tree, vii Message Window, 6, 47

## Ν

Nature of Order, 20, 25, 33 New Order Entry, 18 New IV Order Entry Example, 34 New Unit Dose Order Entry Example, 26 Non-Formulary Status, 21, 29, 30, 47, 50, 51, 65 Non-Verified Order, 6 Non-Verified/Pending Orders, 11, 14, 17, 18, 40 Non-Verified/Pending Orders Example, 14

# 0

OCXCACHE, 119 Order Actions, 44 Order check data caching, 119 OCXCACHE, 119 XTMP, 119 Order Check, 19, 72, 73 Drug-Allergy Interactions, 19, 72, 73 Drug-Drug Interactions, 19, 72, 73 Duplicate Class, 18, 72, 73 Duplicate Drug, 72, 73 Order Check Data Caching, 119 Overrides/Interventions (OCI), 20 Order Entry, 9, 11, 13, 18, 69 Order Locks, 11 Order Options, 11 Order Set, 18, 20 Orderable Item, 18, 21, 28, 29, 30, 31, 47, 48, 50, 51, 65, 76, 129, 133 Orientation, 3 Other Print Info. 31. 32

## Ρ

Parenteral, 28, 126, 132, 134 Patient Action, 13, c, e, 17 Patient Actions, 17 Patient Information, 6, 13, e, 41, 123 Patient Information Example, 41, 42 Patient Information Screen Example, 13, e Patient Lock, 11, 18 Patient Record Update, 17 Patient Record Update Example, 17 Pharmacist Intervention, 10, 20, 48, 53, 60a, 74k Pharmacy - Edit Clinic Med Orders Start Date/Time, 74m Pick List, 1, 49, 136, 138 Piggyback, 28, 30, 31, 127, 128, 134, 135 Possible Dosages, 21, 131, 134 Possible Dosages Example, 21 Priority 6, 14, 40 Provider, 20, 25 Provider Comments, 32 Provider Override Reason, 134 PSJ RNFINISH Key, 16, c, 61, 66 PSJ RNURSE Key, 3, c, 136 PSJ RPHARM Key, 35 PSJI RNFINISH Key, 16, d, 61 PSJU PL Key, 76

Inpatient Medications V. 5.0 Nurse's User Manual

## Q

Quick Code, 28, 117, 130

## R

Regular Order Entry, 18 Renew an Order, 53 Active Orders, 53 Complex Orders, 56 Discontinued Orders, 54 Expired Continuous IV Orders, 55 Expired Scheduled IV Orders, 55 Expired Unit Dose Orders, 54 Viewing Renewed Orders, 57 Requested Start Date/Time, 62, 65 Requested Stop Date/Time, 62 Revision History, i

# S

Schedule, 31, 87, 88, 93, 118, 130, 134 Screen Prompts, 3 Screen Title, 5, 6 Select Action, 6, 7, 13, c, e Select Allergy, b Select Order, a, 42, 123 Select Order Example, 42, 43 Self Med, 25 Short Profile Example, 17 Solution, 28, 30, 65, 73, 117, 126, 129, 130, 131, 132, 134, 135, 138 Speed Actions, 67 Speed Discontinue, 124 Speed Finish, 124 Speed Renew, 124 Speed Verify, 124 Speed Discontinue, 67 Speed Finish, 61, 67 Speed Renew, 67 Speed Verify, 67 Standard Schedules, 118

Standard Schedules Example, 118 Start Date/Time, 32, 45, 48, 137 Stop Date/Time, 25, 32, 34, 45, 47, 48, 59, 61, 137 Syringe, 28, 127, 128, 130, 137

# Т

Table of Contents, v Topic Oriented Section, vii

## U

Unit Dose Medications, 3, 11, 13, 75, 117 Unit Dose Order Entry Profile, 9 Units Per Dose, 21

## V

VA Drug Class Code, 117 VA FORM 10-1158, 99, 102 VA FORM 10-2970, 87 VA FORM 10-5568d, 87 VDL, 31, 49, 138 Verify an Order, 49 Verify an Order Example, 50 View Profile, 13, e, 40, 123 View Profile Example, 40 *VISTA*, 18, 129 Volume, 28

## W

Ward, 16, 70, 79, 98, 116 Ward Group, 14, 16, 70, 79, 86, 92, 98, 116, 138 Ward Group Sort ^OTHER, 16, 98 Ward Stock, 88, 93

# Χ

XTMP, 119

(This page included for two-sided copying.)